

EXECUTIVE SUMMARY

CIOWADOT 2022



WHAT IS AVIATION'S IMPACT?

The lowa DOT prepared the 2022 Aviation Economic Impact Report to better understand how the aviation system works and the importance of the aviation industry to the state's economy. Businesses and individuals rely on aviation to move them quickly and to deliver a variety of specialized aviation services that keep lowa competitive. Aerospace businesses provide services and products that are crucial to the state and national economies. This summary highlights some of the many important uses of aviation throughout the state and identifies aviation's quantitative and qualitative benefits to residents and businesses.

THE BIG ANSWER

Aviation in Iowa has an impact of \$6.4 billion in total annual economic activity. Economic activity is the sum of payroll and spending by organizations linked to aviation. Annual economic activity can be thought of as dollars flowing into the state's economy as a result of aviation activity. This figure includes businesses located on and off airports, construction activity, and visitor spending.

Nearly **41,000 total job impacts** are supported by aviation activities in Iowa. These jobs span across major industries that are the foundation of Iowa's economy.

In addition to economic impacts, aviation activity generates **\$124 million** in tax revenue annually, contributing to the financial well-being of state and local governments.





WHAT DOES AVIATION INCLUDE?

Many kinds of uses and activities contribute to aviation's impact on the Iowa economy. "Aviation" includes any entity that is either directly involved in aviation, aviation services, or those that rely on and benefit from the presence of aviation services. Activity at airports can include anything from commercial passenger and air cargo flights, to pilot instruction and aircraft maintenance, to military aviation activities. These, plus other forms of aviation, add up to **SIGNIFICANT** economic impacts.

FACTS & FIGURES

lowa provides a high quality of life to its residents and offers a friendly business climate. This fact is influenced by a myriad of factors - aviation being a major one. Accessibility to aviation creates timesavings, economic efficiencies, and most 3,000+ AIRCRAFT importantly, enables human connections. Aviation is an important transportation asset 5,700+ PILOTS and one worth investing in.

250+ ON-AIRPORT BUSINESSES

\$105M ANNUAL CAPITAL SPENDING

1 MILLION+ ANNUAL VISITORS

16 AIR AMBULANCE BASES

400+ AG AIRCRAFT

20+ AEROSPACE BUSINESSES

\$425M VISITOR SPENDING

25+ AIRLINE NONSTOPS



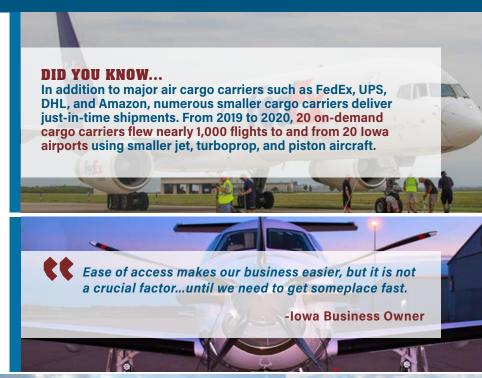



AVIATION SUPPORTS GROWTH OF IOWA'S BUSINESSES

GAINING EFFICIENCY WITH AVIATION ACCESSIBILITY

Aviation is a tool that contributes to the efficiency and success of many companies in Iowa. Beyond jobs directly related to aviation, businesses are able to boost productivity through the use of general aviation, commercial aviation, and air cargo services.

In addition to the **41,000 total job impacts** supported by aviation activity, it is estimated that there are **166,000** lowa-based employees that fly commercially each year. These employees are estimated to generate **\$10 billion** in annual payroll and **\$25 billion** in annual economic activity. It is important to note that these jobs are not entirely aviation dependent, but that aviation helps these employees and their companies be more efficient and successful.







AVIATION IS CRUCIAL FOR IOWA BUSINESSES, HOSPITALS, AGRICULTURE, & MORE

BUSINESS AVIATION

Vermeer Corporation in Pella relies upon aviation to conduct business and maintain its machinery at client sites around the country. The time-savings and efficiency realized from using aircraft near its facility makes the costs associated with general aviation well worth it.

When a piece of Vermeer equipment located across the country needs emergency maintenance, mechanics are sent directly to the site in the morning and can be back at home the same day. This capability keeps clients happy, generates business, and illustrates the value that Vermeer places on its employees' time and importance to the company.



AIR AMBULANCE

University of Iowa Hospitals and Clinics (UIHC) operates three air ambulance facilities around the state. Through its sites in Iowa City, Waterloo, and Dubuque, UIHC serves Iowa with 24/7 access to one of the most renowned hospital systems in the state.

UIHC bases facilitate emergency medical response missions as well as patient transport activity. With three helicopters in its fleet, UIHC has accessibility to remote locations, busy urban areas, and everywhere in between to serve lowa's residents and visitors with around the clock care. The total annual economic impact associated with air ambulance operations in lowa is estimated at \$449 million.

AERIAL APPLICATION


Agriculture is one of the pillars of Iowa's economy and aviation has an important role in maintaining that status. Agricultural sprayers based at Iowa airports, private facilities, or out-of-state airports use Iowa airports to refuel and restock to keep Iowa's farms healthy and productive throughout the growing season.

Over 5 million acres are sprayed by aircraft on an annual basis in Iowa, enhancing farm productivity and crop yields across the state. It is estimated that agricultural aviation contributes \$373 million to the state's economy each year as a result of increased crop productivity.





DIVERSE ACTIVITY AT AIRPORTS ACROSS THE STATE



CENTRAL IOWA

Des Moines International Airport (DSM) is the largest commercial service airport in Iowa. Legacy and low-cost carriers offer service to destinations around the U.S., connecting Iowans for business and leisure travel. Major businesses, like Meredith and Principal that employ over 7,000 people in Iowa, own and operate general aviation aircraft from the airport. Air cargo carriers including FedEx, UPS, and Amazon also operate at the airport. Finally, the airport has significant military, general aviation, control tower, rental car, and vehicle parking operations.

WESTERN IOWA

Council Bluffs Municipal Airport (CBF) is a busy general aviation airport serving the Omaha metropolitan area's population of over one million. The fixed-base operator, Revv Aviation, is a regional brand that is a do-it-all aviation business providing charter, maintenance, flight instruction, and aircraft rental to users of all ability. The airport is also home to lowa Western Community College's aircraft maintenance program, which is preparing the next generation of aircraft mechanics to meet the need for skills that are in high demand. Airport stakeholders seek to further diversify its user-base and are continuing to invest in hangar development and other opportunities to improve airport facilities and services.





EASTERN IOWA

lowa City Municipal Airport (IOW) is a major asset for this high-profile college town. The airport's fixed-base operator, Jet Air, provides critical flight services for medical patients and organ transplants. The University of Iowa maintains a presence at the airport through its healthcare provider, UIHC, as well as through the Operator Performance Laboratory, a research and flight test facility that is at the cutting edge of technology innovations. Throughout the year, and especially on fall game days, the airport is a hub of aircraft activity.



DOING IT ALL: FIXED BASE OPERATORS



Aircraft Maintenance

When an aircraft is in need of a repair, annual inspection, or overhaul, lowa's FBOs are there to help get pilots back in the air.



Charter

Charter services offered by FBOs assist businesses, athletic teams, and even medical professionals get to where they need to be; on-time, anytime.



Flight Instruction

Flight instruction for prospective pilots or pilots seeking ratings/endorsements are available through many FBOs. The future pilot population is fostered through education and instruction offered at lowa airports.



Aircraft Rental

Owning an aircraft may be out of reach for some pilots. Aircraft rentals are available through FBOs for training, travel, and recreational flying, providing an affordable and accessible alternative to aircraft ownership.



FBOs Across the State

REPUTABLE BRANDS

National and regional FBO brands that are well-known and highly regarded among the pilot community call numerous lowa airports home.

EXTENSIVE AVAILABILITY

Often serving as the first impression of a community, Iowa's FBOs provide crucial services at **58 airports** around the state. These businesses offer important amenities for the general aviation community.



IOWA AT THE LEADING EDGE





AEROSPACE

Aerospace and aviation manufacturing businesses are located around the state and offer avionics, aircraft parts, and specialized repair.





MILITARY

Six military installations with aviation activity are located at airports in Boone, Davenport, Des Moines, Fort Dodge, Sioux City, and Waterloo.





AIR CARGO

Over 93,000 tons of cargo is shipped by air annually through Des Moines and Cedar Rapids.





PUBLIC SAFETY

Aircraft are used to support traffic enforcement, search and resue, natural disaster response, major events, and emergency relays.





INVESTING IN OUR AIRPORTS

IMPROVEMENTS KEEP IOWA COMPETITIVE FOR THE FUTURE

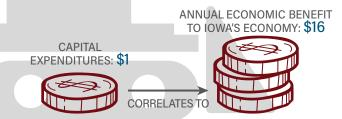
The FAA, state, and local governments contribute to capital projects annually that range from pavement maintenance, to equipment purchases, to building improvements. Major private investments are often made possible with capital investment initiated by the airports. Examples include projects such as new cargo buildings for FedEx and UPS at Des Moines International and Eastern Iowa as well as those needed to support business aviation activity.



(\$)

RETURN ON CAPITAL INVESTMENT

Funding for capital expenditures from local governments helps leverage millions of dollars from the FAA and State of Iowa each year. Government financial assistance for airport projects also helps generate private investment, which averages approximately \$10 million annually.



\$1 OF CAPITAL
EXPENDITURES AT
AIRPORTS CORRELATES
TO \$16 OF ANNUAL
ECONOMIC BENEFIT TO
THE STATE ECONOMY





AIRPORT ACTIVITY ALSO GENERATES STATE AND LOCAL TAX REVENUES

In addition to economic impacts, aviation activities are important contributors to state and local tax revenues. They generate significant taxable events and employee income tax payments.

INCOME TAXES

- Employees of airports and business tenants
- Capital investmentsupported employees
- Visitor spendingsupported employees

SALES/USE TAX

- Spending by business tenants
- Capital investment spending
- Visitor spending
- Aircraft use tax

FEES

- Aircraft registration
- Aviation fuel tax



BENEFITS COME IN THE FORM OF:



INCOME TAX ON EMPLOYEES OF...



AIRPORTS & BUSINESSES \$11.4M





VISITOR INDUSTRY \$5.9M



\$115M ANNUAL SALES AND **INCOME TAX**

REVENUE



SALES TAX ON SPENDING BY...



BUSINESSES \$19,2M



CONSTRUCTION \$700,000



\$43.7M



EMPLOYEES \$33.3M





When these taxable events are considered, it's estimated that airports and airport-supported activities contribute \$115 million in annual state and local tax revenues. It is important to note that this estimate is based only on direct economic impacts identified in this analysis, not indirect/induced impacts.

In addition to the above tax benefits, aviation activities generate over \$9 million in tax revenues from fuel sales, aircraft registration, and aircraft sales.

AVIATION FUEL TAX

AIRCRAFT REGISTRATION **FEES**

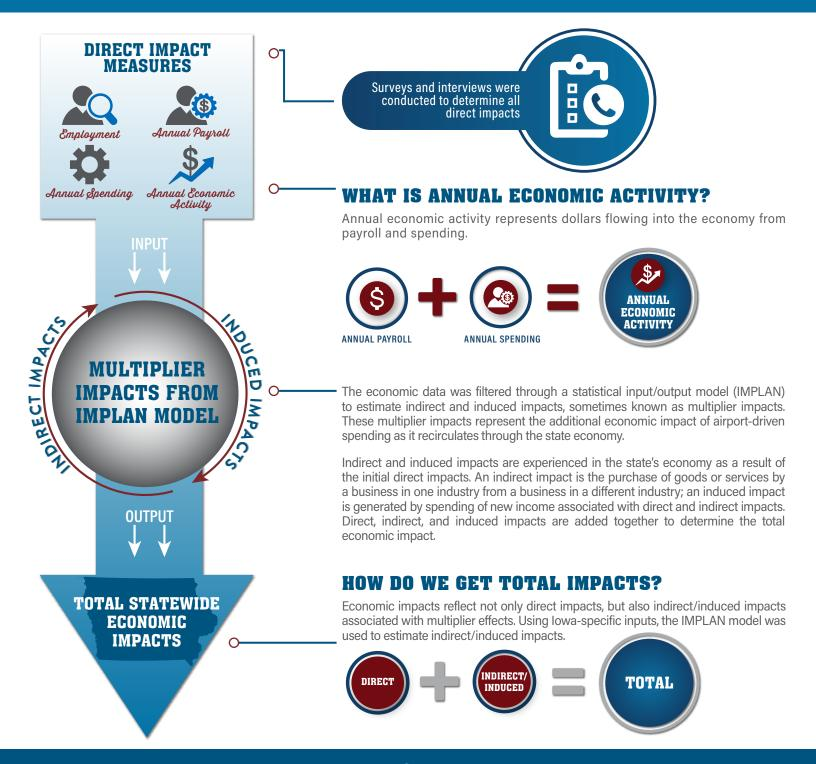
\$5.8M **USE TAX**

TOGETHER ALL AVIATION-RELATED TAXES IN IOWA COMBINE FOR OVER \$124 MILLION IN TAX REVENUE.



ESTIMATING ECONOMIC IMPACTS: A BOTTOM-UP APPROACH

Good data is necessary to form the foundation of an accurate economic impact study. All lowa airports and their business tenants were contacted as part of extensive study outreach. Outreach included airport visits, phone interviews, online surveys, email correspondence and research. Extensive follow-up and fact checking was conducted to ensure data validity each step of the way. An in-depth evaluation of aerospace and other aviation-centric businesses in lowa was also conducted to estimate off-airport impacts.






SUMMARIZING IOWA AVIATION ECONOMIC IMPACTS

THE AVERAGE ON-AIRPORT JOB HAS A SALARY OF \$62,400 COMPARED TO THE AVERAGE STATEWIDE SALARY OF \$51.100*

Iowa's airports and aviation businesses generate nearly four percent of the state gross domestic product. This economic activity is directly and indirectly tied to general aviation aircraft activity, commercial flights, capital investment, and aviation-related business enterprises that are located all throughout the state. The pie chart illustrates the general categories of aviation-related businesses at Iowa airports.



^{*}May 2021 Bureau of Labor Statistics, Iowa Mean Salary, All Occupations

**Business Aviation includes Corporate Flight Departments and Charter. Government includes Military, TSA, FAA, and State Agencies.

	IMPACT GROUPINGS	DIRECT JOBS	TOTAL JOB IMPACTS	TOTAL PAYROLL	TOTAL ANNUAL ECONOMIC ACTIVITY
	ON-AIRPORT ACTIVITY MANAGEMENT & BUSINESS TENANTS	4,400	6,800	\$362M	\$859M
	ANNUAL CONSTRUCTION INVESTMENT FEDERAL, STATE, LOCAL & PRIVATE PROJECTS	520	1,000	\$38M	\$181M
STATEWIDE ECONOMIC IMPACTS BY ACTIVITY	VISITOR SPENDING COMMERCIAL & GENERAL AVIATION VISITORS	7,200	9,400	\$290M	\$697M
GROUP	AEROSPACE & AVIATION COMPANIES BUSINESSES LOCATED OFF-AIRPORT	11,900	23,700	\$1.4B	\$4.6B
79	TOTAL	24,000	41,000	\$2.1B	\$6.4B



City	Airport Name	FAA ID	Direct On- Airport Jobs*	Total Job Impacts**	Total Payroll	Total Spending	Total Annua Economic Activity
COMMERCIA	L SERVICE AIRPORTS						
Burlington	Southeast Iowa Regional	BRL	23	113	\$4,119,300	\$7,878,500	\$11,997,800
Cedar Rapids	Eastern Iowa	CID	586	3,731	\$129,293,400	\$192,670,600	\$321,964,000
Des Moines	Des Moines International	DSM	1,715	8,487	\$321,192,000	\$430,747,200	\$751,939,200
Dubuque	Dubuque Regional	DBQ	135	455	\$21,145,300	\$33,034,000	\$54,179,300
ort Dodge	Fort Dodge Regional	FOD	97	200	\$10,801,200	\$76,408,100	\$87,209,30
Mason City	Mason City Municipal	MCW	45	158	\$6,054,600	\$7,612,100	\$13,666,70
Sioux City	Sioux Gateway/Brig Gen Bud Day Field	SUX	717	1,192	\$73,443,500	\$78,245,900	\$151,689,40
Naterloo	Waterloo Regional	ALO	145	341	\$18,728,400	\$19,114,200	\$37,842,60
NHANCED S	SERVICE AIRPORTS						
Ames	Ames Municipal	AMW	20	94	\$3,011,900	\$4,874,300	\$7,886,20
Ankeny	Ankeny Regional	IKV	91	256	\$11,150,100	\$34,781,600	\$45,931,70
Carroll	Carroll Municipal - Arthur N. Neu	CIN	16	39	\$1,827,300	\$2,804,000	\$4,631,30
Clinton	Clinton Municipal	CWI	5	37	\$1,227,700	\$2,125,800	\$3,353,50
Council Bluffs	Council Bluffs Municipal	CBF	72	208	\$8,188,700	\$13,609,700	\$21,798,40
Davenport	Davenport Municipal	DVN	64	144	\$6,954,700	\$10,127,200	\$17,081,90
airfield	Fairfield Municipal	FFL	4	19	\$801,200	\$1,532,700	\$2,333,90
ndependence	Independence Municipal - James H Connell Field	IIB	8	18	\$653,400	\$1,585,400	\$2,238,80
owa City	Iowa City Municipal	IOW	77	241	\$9,192,800	\$14,373,500	\$23,566,30
Keokuk	Keokuk Municipal	EOK	4	11	\$430,700	\$1,291,000	\$1,721,70
Marshalltown	Marshalltown Municipal	MIW	11	50	\$1,696,500	\$3,428,200	\$5,124,70
Muscatine	Muscatine Municipal	MUT	8	41	\$1,550,200	\$2,982,300	\$4,532,50
Newton	Newton Municipal-Earl Johnson Field	TNU	19	53	\$2,051,900	\$3,843,000	\$5,894,90
Ottumwa	Ottumwa Regional	OTM	14	71	\$2,922,200	\$6,762,200	\$9,684,40
Sioux County	Sioux County Regional	SXK	26	90	\$3,319,500	\$7,807,800	\$11,127,30
Spencer	Spencer Municipal	SPW	18	57	\$2,180,600	\$4,995,200	\$7,175,80
SENERAL SE	RVICE AIRPORTS						
Algona	Algona Municipal	AXA	10	34	\$1,743,500	\$3,491,800	\$5,235,30
Atlantic	Atlantic Municipal	AIO	6	16	\$646,100	\$1,488,600	\$2,134,70
Boone	Boone Municipal	BNW	140	193	\$9,471,000	\$2,979,000	\$12,450,00
Centerville	Centerville Municipal	TVK	2	10	\$337,900	\$856,400	\$1,194,30
Charles City	Northeast Iowa Regional	CCY	10	30	\$1,174,500	\$2,711,400	\$3,885,90
Cherokee	Cherokee County Regional	CKP	1	11	\$391,700	\$896,200	\$1,287,90
Creston	Creston Municipal	CSQ	4	25	\$804,700	\$2,965,900	\$3,770,60
Decorah	Decorah Municipal	DEH	21	49	\$2,513,700	\$5,531,500	\$8,045,20
Denison	Denison Municipal	DNS	9	24	\$1,063,100	\$2,032,600	\$3,095,70
Estherville	Estherville Municipal	EST	7	17	\$774,800	\$1,280,500	\$2,055,30
orest City	Forest City Municipal	FXY	3	11	\$415,100	\$820,500	\$1,235,60
Grinnell	Grinnell Regional	GGI	4	18	\$1,016,400	\$1,716,900	\$2,733,30
Hampton	Hampton Municipal	HPT	2	6	\$206,700	\$408,200	\$614,90



	CT REPORT 2022 •	FAA	Direct On-	Total Job		Total	Total Annual Economic
City	Airport Name	ID	Airport Jobs*	Impacts**	Total Payroll	Spending	Activity
Harlan	Harlan Municipal	HNR	1	7	\$260,200	\$669,600	\$929,800
Iowa Falls	Iowa Falls Municipal	IFA	4	21	\$891,900	\$2,624,200	\$3,516,100
Knoxville	Knoxville Municipal	OXV	11	35	\$1,482,900	\$2,744,400	\$4,227,300
Le Mars	Le Mars Municipal	LRJ	5	26	\$1,139,200	\$2,792,600	\$3,931,800
Monticello	Monticello Regional	MXO	6	20	\$640,200	\$1,110,800	\$1,751,000
Mount Pleasant	Mount Pleasant Municipal	MPZ	5	21	\$780,700	\$2,434,200	\$3,214,900
Oelwein	Oelwein Municipal	OLZ	5	14	\$563,000	\$1,033,000	\$1,596,000
Osceola	Osceola Municipal	175	1	3	\$100,500	\$397,000	\$497,500
Oskaloosa	Oskaloosa Municipal	OOA	5	13	\$543,400	\$1,162,700	\$1,706,100
Pella	Pella Municipal	PEA	23	60	\$2,990,900	\$3,921,500	\$6,912,400
Perry	Perry Municipal	PRO	10	36	\$1,553,800	\$4,411,500	\$5,965,300
Red Oak	Red Oak Municipal	RDK	10	24	\$1,016,000	\$2,089,300	\$3,105,300
Sheldon	Sheldon Regional	SHL	5	15	\$548,600	\$1,171,100	\$1,719,700
Shenandoah	Shenandoah Municipal	SDA	4	10	\$345,600	\$1,384,100	\$1,729,700
Storm Lake	Storm Lake Municipal	SLB	8	27	\$1,159,600	\$1,701,200	\$2,860,800
Vinton	Vinton Veterans Memorial Airpark	VTI	4	11	\$304,600	\$441,300	\$745,900
Washington	Washington Municipal	AWG	3	18	\$662,000	\$1,377,400	\$2,039,400
Webster City	Webster City Municipal	EBS	13	35	\$1,464,700	\$3,189,800	\$4,654,500
BASIC SERV	ICE AIRPORTS						
Belle Plaine	Belle Plaine Municipal - Mansfield Tippie	TZT	1	2	\$122,900	\$259,400	\$382,300
Bloomfield	Bloomfield Municipal	4K6	2	7	\$235,900	\$612,700	\$848,600
Chariton	Chariton Municipal	CNC	<1	<1	\$60,500	\$204,400	\$264,900
Clarinda	Clarinda Municipal - Schenck Field	ICL	1	5	\$189,100	\$465,100	\$654,200
Clarion	Clarion Municipal	CAV	< 1	8	\$273,900	\$735,400	\$1,009,300
Emmetsburg	Emmetsburg Municipal	EGQ	<1	<1	\$7,400	\$123,000	\$130,400
Fort Madison	Fort Madison Municipal	FSW	3	5	\$330,500	\$661,900	\$992,400
Greenfield	Greenfield Municipal	GFZ	< 1	3	\$112,500	\$296,000	\$408,500
Jefferson	Jefferson Municipal	EFW	2	12	\$417,400	\$1,573,600	\$1,991,000
Lamoni	Lamoni Municipal	LWD	11	27	\$1,275,700	\$2,368,300	\$3,644,000
Manchester	Manchester Municipal	C27	<1	<1	\$48,200	\$193,600	\$241,800
Marion	Marion	C17	10	26	\$1,006,700	\$1,914,600	\$2,921,300
Pocahontas	Pocahontas Municipal	РОН	7	19	\$777,300	\$1,472,400	\$2,249,700
Rock Rapids	Rock Rapids Municipal	RRQ	4	9	\$377,400	\$823,500	\$1,200,900
Sac City	Sac City Municipal	SKI	1	2	\$109,000	\$211,100	\$320,100
Sibley	Sibley Municipal	ISB	2	5	\$196,700	\$436,600	\$633,300
Waverly	Waverly Municipal	C25	7	27	\$947,300	\$2,049,100	\$2,996,400
West Union	West Union Municipal - George L Scott	3Y2	<1	<1	\$56,900	\$182,100	\$239,000
Winterset	Winterset Municipal	3Y3	10	23	\$789,600	\$1,240,600	\$2,030,200

*Direct On-Airport Jobs = Airport sponsor and business tenant employees. **Total Job Impacts = All aviation-generated employees including construction, visitor-supported, and multiplier effects.



	FAA	Direct On-	Total Job		Total	Total Annual Economic
Airport Name	ID	Airport Jobs*	Impacts**	Total Payroll	Spending	Activity
SERVICE AIRPORTS						
Ackley Municipal	4C7	< 1	<1	\$19,300	\$20,700	\$40,000
Albia Municipal	4C8	<1	<1	\$15,600	\$39,300	\$54,900
Allison Municipal	K98	3	5	\$238,600	\$10,600	\$249,200
Amana	C11	5	10	\$656,700	\$284,300	\$941,000
Anita Municipal-Kevin Burke Memorial Field	Y43	<1	<1	\$9,700	\$7,500	\$17,200
Audubon County	ADU	12	26	\$1,314,900	\$1,697,500	\$3,012,400
Bedford Municipal	Y46	< 1	<1	\$13,800	\$21,800	\$35,600
Belmond Municipal	Y48	1	2	\$102,600	\$166,100	\$268,700
Corning Municipal	CRZ	< 1	<1	\$17,800	\$39,600	\$57,400
Cresco Municipal - Ellen Church Field	CJJ	<1	<1	\$7,900	\$27,000	\$34,900
Dyersville Area	IA8	< 1	<1	\$4,900	\$30,900	\$35,800
ve Eagle Grove Municipal	EAG	<1	<1	\$21,300	\$41,800	\$63,100
Eldora	27P	< 1	<1	\$9,200	\$22,800	\$32,000
Elkader	127	<1	<1	\$21,800	\$15,600	\$37,400
enter Grundy Center Municipal	6K7	< 1	<1	\$7,500	\$8,900	\$16,400
enter Guthrie County Regional	GCT	<1	8	\$303,800	\$1,057,800	\$1,361,600
t Humboldt Municipal	0K7	1	4	\$197,700	\$500,800	\$698,500
Ida Grove Municipal	IDG	<1	<1	\$6,700	\$31,100	\$37,800
ua Keosauqua Municipal	6K9	1	2	\$98,500	\$76,500	\$175,000
Lake Mills Municipal	0Y6	<1	<1	\$16,300	\$39,000	\$55,300
d Larchwood - Zangger Vintage Airpark	2VA	< 1	<1	\$18,300	\$56,000	\$74,300
Mapleton - James G Whiting Memorial Field	MEY	1	3	\$135,700	\$288,200	\$423,900
ta Maquoketa Municipal	OQW	< 1	<1	\$37,100	\$176,600	\$213,700
Milford Municipal - Fuller	4D8	1	3	\$170,700	\$302,600	\$473,300
Monona Municipal	7C3	< 1	<1	\$9,400	\$13,100	\$22,500
na Montezuma Sig Field	7C5	<1	<1	\$7,100	\$23,300	\$30,400
r Mount Ayr Municipal - Judge Lewis Field	1Y3	< 1	<1	\$25,000	\$133,000	\$158,000
npton New Hampton Municipal	1Y5	<1	1	\$72,100	\$184,100	\$256,200
nd Northwood Municipal	5D2	<1	<1	\$12,000	\$19,900	\$31,900
Osage Municipal	D02	<1	<1	\$18,000	\$24,800	\$42,800
Paullina Municipal	1Y9	< 1	<1	\$8,600	\$20,200	\$28,800
Peltz Field	8Y8	1	2	\$78,600	\$99,300	\$177,900
City Rockwell City Municipal	2Y4	< 1	<1	\$38,500	\$115,600	\$154,100
e Spirit Lake Municipal	0F3	< 1	2	\$86,200	\$205,100	\$291,300
Sully Municipal	8C2	< 1	<1	\$9,300	\$12,900	\$22,200
Tipton Municipal - Mathews Memorial	8C4	<1	1	\$53,200	\$236,900	\$290,100
Toledo Municipal	8C5	< 1	<1	\$7,700	\$6,100	\$13,800
Traer Municipal	8C6	2	4	\$197,300	\$335,900	\$533,200
Waukon Municipal	Y01	< 1	<1	\$12,000	\$42,700	\$54,700
Woodbine Municipal	3Y4	<1	<1	\$11,100	\$20,600	\$31,700
Traer Municipal Waukon Municipal Woodbine Municipa		8C6 Y01 I 3Y4	8C6 2 Y01 <1 I 3Y4 <1	8C6 2 4 Y01 <1 <1 I 3Y4 <1 <1	8C6 2 4 \$197,300 Y01 <1 <1 \$12,000 I 3Y4 <1 <1 \$11,100	8C6 2 4 \$197,300 \$335,900 Y01 <1





CAN TAKE YOU

ANYWHERE

IOWA AIRPORTS SUPPORT GENERAL AVIATION CONNECTIVITY TO MANY DESTINATIONS
THROUGHOUT THE UNITED STATES AND BEYOND.
A ONE YEAR SNAPSHOT OF FAA FLIGHT RECORDS SHOWN ON THE MAP BELOW DEMONSTRATES THE REACH OF IOWA AIRPORTS AND IS A VISUALIZATION OF ECONOMIC ACTIVITY.

