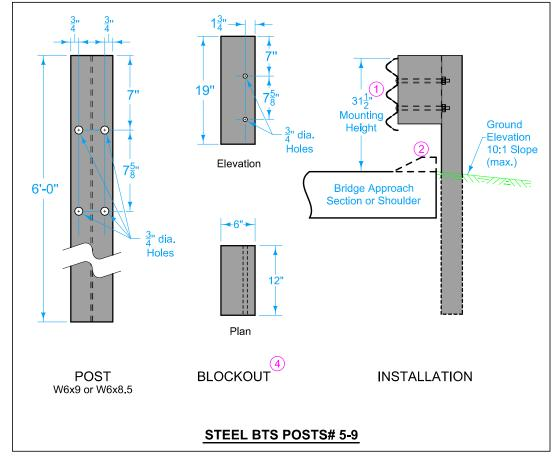
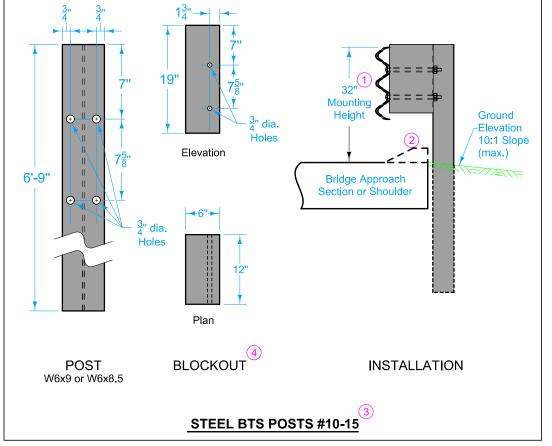
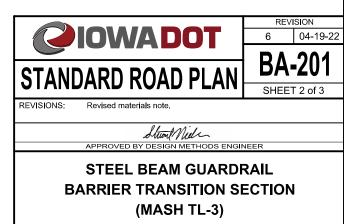
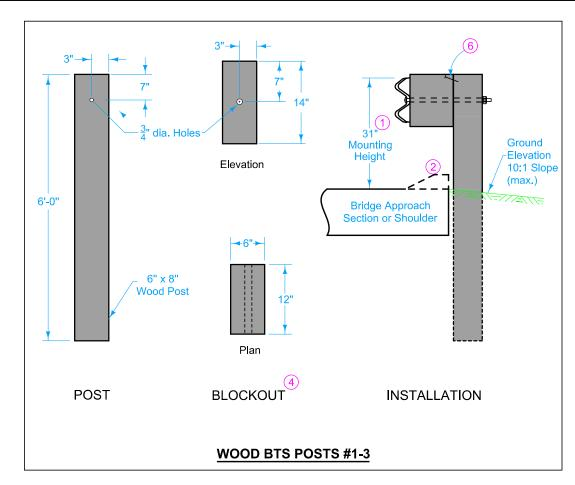


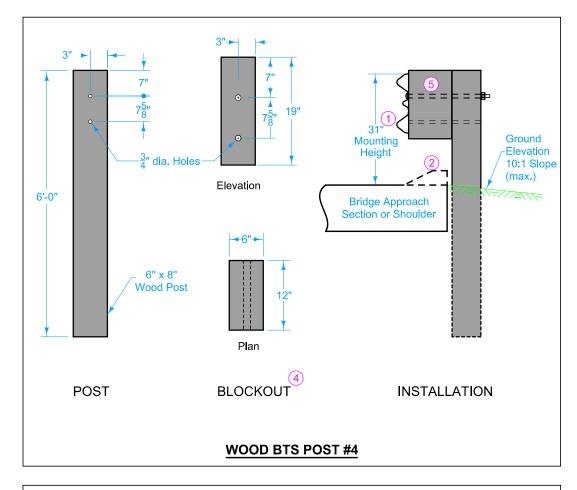
- ① Guardrail mounting height at barrier connection is 32 inches. Transition guardrail mounting height down to 31 inches at BTS Post #3.
- 2 Possible 4 inch sloped curb. See project plans.
- 3 Depending on end anchor type, BTS Post #15 may be eliminated or modified. See BA-202.
- Wood or composite only. Steel blockouts will not be allowed.
- 5 Place bolt in top hole only.











- 1 Guardrail mounting height at barrier connection is 32 inches. Transition guardrail mounting height down to 31 inches at BTS Post #3.
- 2 Possible 4 inch sloped curb. See project plans.
- ③ Depending on end anchor type, BTS Post #15 may be eliminated or modified. See BA-202.
- Wood or composite only. Steel blockouts will not be allowed.
- 5 Place bolt in top hole only.
- 6 16d nail to prevent blockout rotation.

