

















This page intentionally left blank.



# **Iowa Statewide Transportation Improvement Program**

Index		Appendix
Introduction		Map – District Planner's Areas of Responsibility - MPO
Iowa DOT Programming Process		Map - Large Urban, Small Urban and Regional Transit S
Local Sponsor Programming Process		Advance Construction Conversion Candidates
Federal Transit Administration Programming Pro	ocess 6	List of 2024 Authorized Projects
Financial Analysis		List of 2024 Let Swap Projects
Public Participation	11	Tribal Transportation Improvement Program – Iowa
Changing an Approved STIP	12	Eastern Federal Lands Highway Division TIP – Iowa
FHWA and FTA Programs	FHWA FTA	
Statewide Projects	15338	FHWA and FTA Programs
Ames MPO (AAMPO)	23 339	RPA 17 (Chariton Valley)
Cedar Rapids MPO (Corridor MPO)	28345	RPA 18 (MAPA RPA)
Council Bluffs MPO (MAPA)	39347	
Davenport MPO (Bi-State)	46348	
Des Moines MPO (DMAMPO)	54350	
Dubuque MPO (DMATS)		
Iowa City MPO (MPOJC)	77355	
Sioux City MPO (SIMPCO)	84363	
Waterloo MPO (INRCOG)		
RPA 1 (Upper Explorerland)	98371	
RPA 2 (NIACOG)	112373	
RPA 3 (NW IA PI & Dev)	378	
RPA 4 (Siouxland Regional)	143382	
RPA 5 (MIDAS)	384	
RPA 6 (Region 6)	169 386	
RPA 7 (IA Northland)		Disclaimer
RPA 8 (ECIA)	198 388	Louis DOT ensures nendiscrimination and equal employ
RPA 9 (Bi-State)		Iowa DOT ensures nondiscrimination and equal employ and activities in accordance with Title VI and Title VII of
RPA 10 (ECICOG)		1964 and other nondiscrimination statutes. If you need
RPA 11 (CIRTPA)		special assistance for persons with disabilities or limited
RPA 12 (Region XII COG)		contact lowa DOT Civil Rights at 515-239-1111 or by en
RPA 13 (SWIPCO)		civil.rights@iowadot.us.
RPA 14 (ATURA)	417	Civil.rights@iowadot.us.

Map – District Planner's Areas of Responsibility - MPO and RPA	42
Map - Large Urban, Small Urban and Regional Transit Systems	42
Advance Construction Conversion Candidates	42
List of 2024 Authorized Projects	43
List of 2024 Let Swap Projects	50
Tribal Transportation Improvement Program – Iowa	51
Eastern Federal Lands Highway Division TIP – Iowa	54

FHWA and FTA Programs	<b>FHWA</b>	FT <i>P</i>
RPA 17 (Chariton Valley)	313	425
RPA 18 (MAPA RPA)	324	N/A

yment in all programs f the Civil Rights Act of ed more information or ed English proficiency, mail at



#### Introduction

The 2025-2028 Iowa Statewide Transportation Improvement Program (STIP) has been developed in conformance with the guidelines prescribed by Title 23 and Title 49, United States Code. The STIP is generated to provide the Federal Highway Administration (FHWA) and Federal Transit Administration (FTA) a listing of all projects that are candidates for federal aid from the FHWA and FTA for the four federal fiscal years (FFY) 2025-2028. FHWA and FTA approved Iowa's 2025-2028 STIP on September 23, 2024.

The STIP has been produced based on the current federal transportation bill, the Infrastructure Investment and Jobs Act (IIJA), which was signed into law on November 15, 2021. Under the IIJA, FHWA federal funding programs include the National Highway Performance Program (NHPP), National Highway Freight Program (NHFP), Surface Transportation Block Grant Program (STBG), Transportation Alternatives Set-Aside (TAP), Congestion Mitigation and Air Quality Improvement Program (CMAQ), Highway Safety Improvement Program (HSIP), Railway-Highway Crossings, Metropolitan Planning, Bridge Formula Program, Carbon Reduction, and Promoting Resilient Operations for Transformative, Efficient, and Cost-Saving Transportation (PROTECT).

Documents evidencing the Iowa Department of Transportation's authority to act concerning matters related to transportation, federal aid expenditures, and approvals of metropolitan planning organizations' (MPOs) transportation improvements programs (TIPs) have been provided in past STIPs and can be provided again upon request.

The projects identified in the STIP are the result of statewide and regional efforts conducted by the Iowa DOT and each of Iowa's Regional Planning Affiliations (RPAs) and MPOs. Projects are arranged according to whether the proposed funding is FHWA or FTA based. Projects are further sorted according to the MPO or RPA in which they reside and the individual program by which they are funded. Each entry shows the expected total project cost, federal aid participation, and an item number to facilitate FHWA and FTA reporting.

In addition to projects with a unique location and sorted according to the process noted above, some proposed obligations are identified under a broader category of statewide improvements. These entries are subject to alternate project selection processes and are separated and listed first.

Examples of statewide programming entries include the DOT's Railroad Highway program, the Highway Safety Improvement Program Secondary, Emergency Relief projects, and State Planning and Research funding, among others.

Some projects are identified that have no federal aid proposed. These projects have stood the test of lowa's statewide and local public participation processes and are candidates for federal aid if additional funds become available or if project schedules require deferral of candidates presently identified for federal participation. However, all projects included in the STIP, regardless of funding source, are expected to be accomplished in the federal fiscal year (FFY) indicated in the STIP.

Inclusion of a project in the STIP does not guarantee funding eligibility for the project. Eligibility for federal aid and swap will be determined on a case-by-case basis when project authorization is requested from the FHWA or FTA or during project development and letting.

## **Iowa DOT Programming Process**

The Iowa DOT's programming process is transparent, aligns available tools and plans, and incorporates appropriate and extensive stakeholder input. The major procedural steps include problem statement development, scoping, project advancement, project prioritization, program synthesis, and final programming. It is important to note that this process is also governed by Iowa's long range transportation planning documents. As such, projects programmed in the Five-Year Program are consistent with Iowa's long-range State Transportation Plan – Iowa in Motion 2050, and several other planning documents, as discussed below. A copy of the State Transportation Plan can be found at: https://iowadot.gov/iowainmotion/iowa-in-motion-home

The IIJA continued the provisions for performance-based planning and programming (PBPP) that were established in the 2012 federal reauthorization act, Moving Ahead for Progress in the 21<sup>st</sup> Century (MAP-21). Iowa in Motion 2050 includes the most recently established statewide targets, which have been set for federally-required measures in the areas of safety (all roads), pavement condition (Interstate and non-Interstate National Highway System (NHS)), bridge condition (NHS), system reliability (Interstate and non-Interstate



NHS), freight movement (Interstate), and transit asset management (group targets for small urban and rural transit systems). The FHWA measures are also known as PM1 (safety), PM2 (pavement condition and bridge condition), and PM3 (system reliability and freight movement).

Additional background on performance measures and targets, links to lowa DOT performance-based plans, and current lowa DOT performance targets are available at <a href="https://iowadot.gov/systems\_planning/planning/federal-performance-management-and-asset-management">https://iowadot.gov/systems\_planning/planning/federal-performance-management-and-asset-management</a>. Discussion below provides an overview of the various performance-based plans and target-setting processes, and their connection to the investments included in the STIP.

lowa in Motion 2050 (also known as the statewide long-range transportation plan, or SLRTP) established the following vision for lowa DOT: "A safe and efficient multimodal transportation system that enables the social and economic well-being of all lowans, provides enhanced access and mobility for people and freight, and accommodates the unique needs of urban and rural areas in a sustainable manner." The plan has a strong emphasis on stewardship and rightsizing, and identifies four system objectives as key components for the department to consider in decision-making frameworks:

- Safety: The transportation system is safe to use and minimizes incidents, crashes, injuries, and fatalities.
- Sustainability: The transportation system is available and in good condition, meeting the needs of today and preparing for the future.
- Accessibility: Users can readily access the transportation system and services without unnecessary barriers.
- Flow: The transportation system reliably and efficiently moves people and goods while minimizing user delays and costs.

The system objectives have clear ties to the PBPP framework, as progress towards the targets set for FHWA and FTA measures correlates to progress towards achieving the system objectives.

In the overall planning and programming process, the SLRTP, along with the Transportation Asset Management Plan (TAMP), lowa's Interstate Investment Plan (I3P), and other system and modal plans, plays a role in helping to focus attention and priorities based on system needs, risks, and strategies. These broader planning efforts help guide the planning and project development

process that ultimately leads to the specific investments identified in the Five-Year Program for lowa DOT projects and the four-year STIP that includes all projects that are candidates for federal aid from the FHWA and FTA.

The SLRTP includes analysis of needs/risks and strategies for the various modes of transportation in the state. For highways, this includes ten different analysis layers. This statewide, corridor level analysis is linked to improved performance outcomes, including for the required federal measures, as these analyses help inform the prioritization, programming, and development of projects. The following discussion focuses on the SLRTP analysis layers and other statewide plans that help inform strategies and projects that lead to investments that help make progress in the various performance areas. While the analysis layers and plans are discussed here in relation to the performance area they relate most directly to, strategies and projects often have benefits across multiple performance areas and system objectives.

# PM1 - Safety

Three SLRTP analysis layers and associated strategies relate most directly to safety.

- The safety analysis identified locations with the greatest potential for crash reduction (PCR) through a statewide analysis that calculated the PCR by examining the predicted numbers of crashes based on the roadway and traffic environment.
- The bicyclist analysis identified locations considered to be higher risk for bicyclists based on a statewide analysis that developed composite scores for locations by considering several roadway factors related to the likelihood for risks to bicyclists.
- The pedestrian analysis identified locations considered to be higher risk for pedestrians based on a statewide analysis that developed composite scores for locations by considering several roadway factors related to the likelihood for risks to pedestrians.

Safety is explicitly addressed through the Strategic Highway Safety Plan (SHSP), which identifies the types of strategies to implement to help address safety emphasis areas. The SHSP includes engineering strategies to help address issues with lane departure crashes and to improve intersections. These improvements are being implemented as appropriate throughout the State's highway system. Strategies to help prevent lane departures include the



installation of countermeasures such as centerline rumble strips, shoulder/edgeline rumble strips, curve delineation, shoulder treatments, and median cable barriers. Strategies to help improve intersections include implementing innovative improvements such as roundabouts, reduced conflict intersections, diverging diamond interchanges, and offset turn lanes; traffic signal modifications; intersection lighting; and bicycle/pedestrian intersection improvements.

Working in partnership with local agencies, investments have been identified and programmed which will construct effective countermeasures to reduce traffic fatalities and serious injuries. Projects chosen for HSIP investment are based on crash history, roadway characteristics, and the existence of an infrastructure countermeasures that can address the types of crashes present. The lowa DOT continues to utilize a systemic safety improvement process rather than relying on "hot spot" safety improvements. The HSIP program of projects included in the STIP has been produced based on the strategies contained in the SHSP and the lowa DOT's safety performance measure target setting process. The target setting process involved lowa DOT, the lowa Department of Public Safety, and MPOs. Safety projects are programmed to help meet the desired program outcomes documented in the SHSP, and to make progress towards PM1 targets.

# PM2 - Pavement and bridge condition

Two SLRTP analysis layers and associated strategies relate most directly to pavement and bridge condition.

- The pavement condition analysis identified candidate condition improvement locations by using the Infrastructure Condition Evaluation (ICE) tool, which provides a composite rating based on the most recent infrastructure condition and performance data.
- The bridge condition analysis identified candidate condition improvement locations by using the bridge condition index (BCI), which is calculated based on structural adequacy and safety; serviceability and functional obsolescence; essentiality for public use; and special vulnerabilities.

Iowa DOT's TAMP describes the way pavements and bridges are managed, including discussion of the life cycle planning processes that are undertaken for pavements and bridges, identification of current and projected performance

gaps, prioritization of risks to managing the system and identification of mitigation strategies, and discussion of investment strategies used to determine specific projects. While the TAMP does not identify projects or dictate investment decisions, it helps ensure that the investments in the Five-Year Program and STIP are consistent with lowa DOT's longer-term vision by connecting system- and network-level planning to specific project programming. The I3P also helps guide projects on the Interstate system, by identifying investments to maintain the system's high level of service in terms of safety and overall pavement and bridge condition while addressing identified capacity issues.

Pavement and bridge projects are identified and programmed in the STIP in a manner that is consistent with the strategies identified in the TAMP and the target-setting process. Pavement and bridge target setting involved internal DOT working group and coordination with MPOs. The target-setting methodology used current and historical condition and funding data to forecast future conditions. Asset management focuses on performing the right treatment at the right time to optimize investments and outcomes. The TAMP discusses the major investment categories that the Commission allocates funding through. Once the Commission approves the funding for these categories, lowa DOT recommends the allocation of the funds to specific projects using the processes described in the TAMP. The TAMP includes a 10-year forecast of funding for pavement and bridge stewardship projects, and funding amounts in the STIP generally align with this forecast.

The lowa DOT strives to maintain the bridge inventory in a condition that provides safe and efficient movement of people and freight. Bridges are managed by using a bridge management process with forecasting capabilities to better identify future needs across the entire inventory. The ability to predict bridge needs beyond a short-term time horizon improves the ability to make better decisions today and predict what funding needs are necessary for a stable bridge inventory. Bridge projects are programmed to help meet the desired program outcomes documented in the TAMP, which include making progress towards PM2 targets and maintaining a minimum condition level for the NHS.

The Iowa DOT works to provide a safe, serviceable, and sustainable roadway system through the use of its pavement management system. The pavement management system assists program administrators in the selection of



economical options for pavement decisions for the construction, reconstruction, rehabilitation, preservation, and maintenance of pavements. The pavement management system is used to model and predict future pavements conditions based on various funding levels. This analysis helps determine the level of funding necessary to maintain the pavement system in a state of good repair. Pavement projects are programmed to help meet the desired program outcomes documented in the TAMP, which include making progress towards PM2 targets and maintaining a minimum condition level for the Interstate system.

# PM3 – System reliability and freight movement

Five SLRTP analysis layers and associated strategies relate most directly to system reliability and freight movement.

- The bottleneck analysis identified candidate bottleneck improvement locations through a system screening that used traffic speed data to identify segments categorized as bottlenecks due to recurring traffic slow-downs.
- The Super-2 analysis identified candidate statewide corridors where Super-2 improvements would enhance operations and complement the state's multilane highway network.
- The capacity analysis identified candidate capacity improvement locations through analysis of volume-to-capacity (V/C) conditions based on the statewide travel demand model, MPO travel demand models, and traffic forecasts completed for studies and projects.
- The operations analysis identified corridors considered to be higher risk from an operations perspective by using the Infrastructure Condition Evaluation for Operations (ICE-OPS) tool, which is a system screening tool that quantifies the relative risk to the safe and reliable operation of the system.
- The flood resiliency analysis identified corridors vulnerable to a 100year flood event by using a resiliency metric that includes robustness, redundancy, and criticality components.

For the Interstate system specifically, the I3P identifies what portions of that system may require capacity improvements and helps guide the management of that system. There are two other statewide planning efforts that relate specifically to system reliability and freight movement and help identify strategies and projects to improve these items. These include the

Transportation Systems Management and Operations (TSMO) planning framework and the State Freight Plan (SFP).

System reliability can be enhanced through TSMO planning efforts, which have increased significantly over the past decade. The aim of TSMO is to proactively manage the performance of the state's transportation system, particularly by managing or mitigating congestion and incidents. Iowa DOT's TSMO Plan, individual Service Layer Plans, and regional studies for Integrated Corridor Management have included projects and activities that will continue to advance the use of TSMO strategies in the state and improve operations of the highway system.

Freight movements for all modes are addressed in the SFP, which includes a detailed analysis and prioritization of freight bottlenecks, a freight improvement plan, and a freight investment plan. Bottlenecks are locations that should be considered for further study and possibly for future improvements. A detailed analysis was performed to prioritize the bottlenecks based on their value to the overall system, traffic and infrastructure condition, and travel time performance. State projects identified in the freight investment plan and programmed in the STIP are highly-ranked freight bottlenecks.

The SFP also identifies several strategies that help direct investments made in the STIP. These include:

- Target investment to address mobility issues that impact freight movements.
- Target investment in the Iowa Multimodal Freight Network (IMFN) at a level that reflects the importance of this system for moving freight.
- Right-size the highway system and apply cost-effective solutions to locations with existing and anticipated issues.
- Enhance planning and asset management practices for the IMFN by utilizing designs and treatments that are compatible with significant freight movements.

System reliability and freight target-setting involved an internal DOT working group and coordination with MPOs. The target-setting methodology used current and historical data on condition and funding to forecast future condition. Operations-related improvements are programmed to help meet



the desired outcomes documented in the SLRTP, I3P, SFP, and TSMO-related plans, and to continue making progress towards PM3 targets.

Related to asset management and system resilience, 23 CFR Part 667 requires a periodic evaluation of public roads that have been impacted two or more times since 1997 by a natural or man-made disaster resulting in an emergency or disaster declared by the Governor or the President and had permanent repairs completed using Federal funds. Any such locations that are targeted for projects to be completed with Federal funds would need to consider reasonable alternatives that could:

- 1) Reduce the need for Federal funds to be expended on emergency repair and reconstruction activities;
- 2) Better protect public safety and health and the human and natural environment; and
- 3) Meet transportation needs as described in the relevant and applicable Federal, State, local, and tribal plans and programs.

lowa DOT completed this evaluation in November 2020 and identified six state-owned locations and two locally-owned locations that appear to meet the review requirements. With the identification of these eight locations, lowa DOT will continue to utilize its Project Prioritization and Scoping tool to review these locations in the event a project is being developed within one of the eight identified areas. Iowa DOT will also work with the local asset owners to further review these locations and ensure compliance with the regulations in the event of a project in an identified area. Iowa DOT will continue to monitor all identified damage locations for future ER events and communicate within the department and with other system owners whenever new locations are found to meet the requirements set forth in regulation.

The culmination of the DOT efforts outlined above is the approval of the DOT Five-Year Program. This document, approved by the Iowa Transportation Commission, incorporates a five-year plan for transportation investments on the highway system and includes various other modal programs. The current Iowa DOT Five-Year Program can be found at:

https://iowadot.gov/program management/Five-Year-Program

# **Local Sponsor Programming Processes**

Projects included in the STIP, but not located on the primary system, are identified and programmed through lowa's regional transportation planning process. In February 2018, Iowa's Transportation Commission approved a Federal Aid Swap policy that allows certain locally sponsored projects to swap targeted federal aid dollars for state Primary Road Fund (PRF) dollars. That policy was revised by the Commission in July 2022 to reflect changes made in the new IIJA transportation bill. As part of IIJA implementation lowa's Swap policy is more limited. Swap funded projects have been included in the STIP document to provide a comprehensive listing of transportation improvements funded through the state of lowa's federal aid apportionments and PRF dollars.

lowa's 18 RPAs and 9 MPOs annually receive targets of federal STBG and TAP funding for which they are responsible for programming. These organizations provide input to the STIP by conducting regional transportation planning efforts including project selection for targeted STBG/Swap funding. Projects identified by each agency are local priorities and are consistent with each agency's long-range transportation plan.

In addition to the STBG/Swap funded projects noted above, the STIP also includes county and city bridge projects funded with federal aid and Swap funding. Federal aid and Swap funds are targeted directly to Iowa's 99 counties for investment in secondary road bridge infrastructure. The Iowa DOT also administers a city bridge program which makes federal aid and Swap funding available for investment in municipal bridge projects. City and county bridge projects funded with FHWA or Swap funding are included in MPO and RPA TIPs and carried forward to the STIP.

A number of additional grant programs are administered by the Iowa DOT which target FHWA and Swap funding to locally sponsored projects. Funding available to local sponsors includes Carbon Reduction, CMAQ, NHFP, HSIP, and Recreational Trails. The projects selected for funding as part of these grant programs are programmed in MPO and RPA TIPs and included in the STIP.



# **Federal Transit Administration Programming Process**

In addition to the FHWA program of projects outlined above, the draft STIP includes all projects for which Federal Transit Administration (FTA) funding may be utilized. The transit portion of the STIP was developed by Iowa's MPOs and RPAs in cooperation with the state's large urban, small urban, and regional transit systems.

Public transit capital projects included in the STIP align with the transit asset management (TAM) planning and target setting processes undertaken by the lowa DOT, transit agencies, and MPOs. The lowa DOT establishes a group TAM plan and group targets for all small urban and rural providers while large urban providers establish their own TAM plans and targets. Investments are made in alignment with TAM plans with the intent of keeping the state's public transit vehicles and facilities in a state of good repair and meeting transit asset management targets. The lowa DOT allocates funding for transit rollingstock in accordance with the Public Transit Management System process. In addition, the lowa DOT awards public transit infrastructure grants in accordance with the project priorities established in lowa Code chapter 924. Additional state and federal funding sources that can be used by transit agencies for vehicle and facility improvements are outlined in the funding chapter of the Transit Manager's Handbook. Individual transit agencies determine the use of these sources for capital and operating expenses based on their local needs.

Public transit projects included in the STIP align with the transit safety planning and target setting processes undertaken by the transit agencies and MPOs. While the Iowa DOT provided assistance with the development of initial Public Transportation Agency Safety Plans (PTASPs), each large urban transit provider is responsible for implementing its PTASP, which includes transit safety targets. Investments are made in alignment with PTASPs with the intent of keeping the state's public transit operations, vehicles, and facilities safe and meeting transit safety targets. State and federal funding sources that can be used by transit agencies for operations, vehicles, and facility improvements are outlined in the funding chapter of the Transit Manager's Handbook. Individual transit agencies determine the use of these sources for capital and operating expenses based on their local needs.

## **Financial Analysis**

The STIP identifies federal aid candidates for roadway, transit, and alternative investments for four federal fiscal years. The amount of FHWA funding considered available for the various apportionment (formula) categories are based on projected apportionments for the upcoming four-year period. For the purpose of fiscally constraining the STIP, FFY 2025-2028 federal aid apportionments have been based on FHWA notification of IIJA apportionments to lowa. Some projects identified for funding from demonstration or other allocation (nonformula) programs are also included in the STIP. These other categories of funds have been programmed within amounts expected to be available from nonformula sources in the year programmed.

The table on page 8 shows proposed FHWA funding by appropriation code and year. Although the programmed amounts may exceed annual apportionments funds carried over from earlier years cover any annual deficits. The table also details estimated advance construction (AC) candidate projects and AC conversions. Additional information regarding the lowa DOT's use of the AC provision is provided later in the Financial Analysis section of the STIP. The programmed amounts shown in the fiscal constraint table express project costs in year of expenditure (YOE) dollars. The costs were adjusted to account for inflation by individual project sponsors.

The AC provision is an important aspect of Iowa DOT's cash flow management process that cannot be used effectively without the ability to authorize federal aid candidates and costs that exceed the baseline annual federal aid apportionments. The Iowa DOT maintains a "backlog" of AC projects to optimize federal aid as it relates to DOT funding strategies and revenue streams. This is done so the department can accomplish full recovery of obligation authority at an accelerated rate by converting AC projects against new apportionments for work substantially completed, and accomplishing new projects under the AC umbrella. Furthermore, the use of the AC provision offers the department additional security in ensure all federal aid obligation limitation will be obligated in the FFY it becomes available.

The State of Iowa plans to continue this strategy by requesting authorization of many of the federal aid projects identified in the STIP as AC candidates and converting previous AC candidates for reimbursement on completed contracts.



A listing of authorized AC candidates is maintained by the FHWA and the lowa DOT and is included in the appendix.

Although federal funds do provide a portion of the funding available for the highway construction program they are not the largest funding component for the Iowa DOT. Federal aid funds are an even smaller portion of local governments' transportation budgets in Iowa. The table on page 9 demonstrates total nonfederal aid revenues estimated to be available for transportation investments within the four-year STIP period. In addition, the STIP includes information illustrating estimated operations and maintenance costs associated with management of the federal aid system. These amounts are shown on page 10. A comparison of the two tables demonstrates that state and local governments have sufficient nonfederal aid revenues available to cover the estimated cost of maintaining and operating the federal aid system. Furthermore, the state and local transportation revenues documented on page 9 demonstrate that the Iowa DOT and local project sponsors of federal aid projects have sufficient local funding to meet federal aid matching requirements.

Several projects have been identified in the STIP that are not fully funded. These projects are candidates for other funding and those funding opportunities will be pursued to fully fund the project and keep them on schedule. Underfunded amounts are identified in the "Grant App" funding row of the STIP highway project list.

The transit program identified in the STIP reflects most transit activities in the state of lowa. The amount available for FTA programs is based on expected allocations that will not be determined until after FFY 2025 has begun. Projected revenues used for programming (shown in the following table) are based on recent experience. Unlike FHWA programs, whereby the lowa DOT is sponsor for a significant portion of the proposed expenditures, sponsors for transit activities are local governments and/or the service providers. Although some state funds are distributed to support transit activities, administration of the various programs occurs at the local level. Because costs related to transit capital and operating costs are relatively stable, it is unlikely reduced funding levels can be offset by any potential reductions in project costs. If available funds are less than projected, projects will be deferred or additional nonfederal shares will become the responsibility of the local sponsors. If funding is available beyond levels identified, additional expenditures may be rescheduled

from the 2025 proposals. As during previous programming periods, a revised program will be submitted to the FTA if actual allocations differ significantly from current estimates.

# 2025-2028 Statewide Transportation Improvement Program Estimated Program Summary

	Funding				
Funding Source Name	Source	FY 2025	FY 2026	FY 2027	FY 2028
Metropolitan Planning Program	5303	\$172,210	\$172,210	\$172,210	\$172,210
State Diamains and Because	5304	¢22.222	¢22.222	¢22.222	¢22.222
State Planning and Research	5304	\$33,223	\$33,223	\$33,223	\$33,223
Urbanized Area Formula Program	5307	\$43,481,926	\$30,950,285	\$38,660,380	\$37,330,750
Special Needs Program	5310	\$8,001,290	\$2,631,908	\$2,674,527	\$2,724,518
		, -, ,	, , , , , , , , , , , , , , , , , , , ,	, , , , , ,	. , , , -
Nonurbanized Area Formula Program	5311	\$18,754,771	\$5,587,793	\$5,667,988	\$5,750,474
New Freedom Program	5317		\$86,360		
Alternative Analysis Program	5339	\$149,481,442	\$53,745,078	\$26,172,025	\$25,299,566
American Rescue Plan	ARPA	\$675,000	\$255,000		
Coronavirus Aid, Relief, and			, ,		
Economic Security	CARES	\$1,100,000			
Carbon Reduction Program	CRP	\$160,000	\$1,800,000	\$1,800,000	
Iowa Clean Air Attainment Program	ICAAP	\$77,105			
State Infrastructure Grant Program	PTIG	\$2,233,600			
		·			
State Aid Program	STA	\$17,829,765	\$9,740,299	\$9,910,701	\$10,457,988
Surface Transportation Block Grant					
Program	STBG	\$2,706,875	\$1,427,000	\$1,500,000	\$1,812,000

The above information, when considered with the financial information contained on page 8, demonstrates that the 2025-2028 lowa STIP is fiscally constrained given currently programmed federal aid amounts, estimated AC conversions, balances of contract authority, and estimated apportionments through FFY 2028.

# 2025-2028 STATEWIDE TRANSPORTATION IMPROVEMENT PROGRAM FHWA PROGRAM FEDERAL-AID SUMMARY (x \$1000)

March   Marc		APPROX UNOBLIG BALANCE	EST 2025	APPROX UNOBLIG	EST 2025 FEDERAL-AID	EST 2026	EST 2026 FEDERAL-AID	EST 2027	EST 2027 FEDERAL-AID	EST 2028	EST 2028 FEDERAL-AID
Table Continue Program (1908) 180,010 180,010 180,010 180,010 180,010 180,010 180,010 180,010 180,010 180,010 180,010 180,010 180,010 180,010 180,010 180,010 180,010 180,010 180,010 180,010 180,010 180,010 180,010 180,010 180,010 180,010 180,010 180,010 180,010 180,010 180,010 180,010 180,010 180,010 180,010 180,010 180,010 180,010 180,010 180,010 180,010 180,010 180,010 180,010 180,010 180,010 180,010 180,010 180,010 180,010 180,010 180,010 180,010 180,010 180,010 180,010 180,010 180,010 180,010 180,010 180,010 180,010 180,010 180,010 180,010 180,010 180,010 180,010 180,010 180,010 180,010 180,010 180,010 180,010 180,010 180,010 180,010 180,010 180,010 180,010 180,010 180,010 180,010 180,010 180,010 180,010 180,010 180,010 180,010 180,010 180,010 180,010 180,010 180,010 180,010 180,010 180,010 180,010 180,010 180,010 180,010 180,010 180,010 180,010 180,010 180,010 180,010 180,010 180,010 180,010 180,010 180,010 180,010 180,010 180,010 180,010 180,010 180,010 180,010 180,010 180,010 180,010 180,010 180,010 180,010 180,010 180,010 180,010 180,010 180,010 180,010 180,010 180,010 180,010 180,010 180,010 180,010 180,010 180,010 180,010 180,010 180,010 180,010 180,010 180,010 180,010 180,010 180,010 180,010 180,010 180,010 180,010 180,010 180,010 180,010 180,010 180,010 180,010 180,010 180,010 180,010 180,010 180,010 180,010 180,010 180,010 180,010 180,010 180,010 180,010 180,010 180,010 180,010 180,010 180,010 180,010 180,010 180,010 180,010 180,010 180,010 180,010 180,010 180,010 180,010 180,010 180,010 180,010 180,010 180,010 180,010 180,010 180,010 180,010 180,010 180,010 180,010 180,010 180,010 180,010 180,010 180,010 180,010 180,010 180,010 180,010 180,010 180,010 180,010 180,010 180,010 180,010 180,010 180,010 180,010 180,010 180,010 180,010 180,010 180,010 180,010 180,010 180,010 180,010 180,010 180,010 180,010 180,010 180,010 180,010 180,010 180,010 180,010 180,010 180,010 180,010 180,010 180,010 180,010 180,010 180,010 180,010 180,010 180,010 180,010 180,010 180,010 180,010 180,010 180,010 180,010 180,010										APPORTIONMENT	AUTHORIZATIONS
Page											
Tages of the September (July)											173,484.8
April											34,650.0
Secretary											12,883.0
1969   Part											2,832.4 0.0
11-10-11-11-11-11-11-11-11-11-11-11-11-1											123,165.2
Stander Highway   1,469-3   1,220   2,141-3   00   3,722   00   0,722   00   0,722   00   0,722   00   0,722   00   0,722   0,725   0,725   0,725   0,725   0,725   0,725   0,725   0,725   0,725   0,725   0,725   0,725   0,725   0,725   0,725   0,725   0,725   0,725   0,725   0,725   0,725   0,725   0,725   0,725   0,725   0,725   0,725   0,725   0,725   0,725   0,725   0,725   0,725   0,725   0,725   0,725   0,725   0,725   0,725   0,725   0,725   0,725   0,725   0,725   0,725   0,725   0,725   0,725   0,725   0,725   0,725   0,725   0,725   0,725   0,725   0,725   0,725   0,725   0,725   0,725   0,725   0,725   0,725   0,725   0,725   0,725   0,725   0,725   0,725   0,725   0,725   0,725   0,725   0,725   0,725   0,725   0,725   0,725   0,725   0,725   0,725   0,725   0,725   0,725   0,725   0,725   0,725   0,725   0,725   0,725   0,725   0,725   0,725   0,725   0,725   0,725   0,725   0,725   0,725   0,725   0,725   0,725   0,725   0,725   0,725   0,725   0,725   0,725   0,725   0,725   0,725   0,725   0,725   0,725   0,725   0,725   0,725   0,725   0,725   0,725   0,725   0,725   0,725   0,725   0,725   0,725   0,725   0,725   0,725   0,725   0,725   0,725   0,725   0,725   0,725   0,725   0,725   0,725   0,725   0,725   0,725   0,725   0,725   0,725   0,725   0,725   0,725   0,725   0,725   0,725   0,725   0,725   0,725   0,725   0,725   0,725   0,725   0,725   0,725   0,725   0,725   0,725   0,725   0,725   0,725   0,725   0,725   0,725   0,725   0,725   0,725   0,725   0,725   0,725   0,725   0,725   0,725   0,725   0,725   0,725   0,725   0,725   0,725   0,725   0,725   0,725   0,725   0,725   0,725   0,725   0,725   0,725   0,725   0,725   0,725   0,725   0,725   0,725   0,725   0,725   0,725   0,725   0,725   0,725   0,725   0,725   0,725   0,725   0,725   0,725   0,725   0,725   0,725   0,725   0,725   0,725   0,725   0,725   0,725   0,725   0,725   0,725   0,725   0,725   0,725   0,725   0,725   0,725   0,725   0,725   0,725   0,725   0,725   0,725   0,725   0,725   0,725   0,725   0,725   0,725   0,											13,993.8
TRIC Languaged											
TRIGS 5-2006  1											0.0
Time											22,271.7
1986 - S. 1986 -											18,721.3
TRO Off Speeds bridge (Francher to STBO Finel   76.9   1.220   1.230   1.230   1.230   1.230   1.230   1.230   1.230   1.230   1.230   1.230   1.230   1.230   1.230   1.230   1.230   1.230   1.230   1.230   1.230   1.230   1.230   1.230   1.230   1.230   1.230   1.230   1.230   1.230   1.230   1.230   1.230   1.230   1.230   1.230   1.230   1.230   1.230   1.230   1.230   1.230   1.230   1.230   1.230   1.230   1.230   1.230   1.230   1.230   1.230   1.230   1.230   1.230   1.230   1.230   1.230   1.230   1.230   1.230   1.230   1.230   1.230   1.230   1.230   1.230   1.230   1.230   1.230   1.230   1.230   1.230   1.230   1.230   1.230   1.230   1.230   1.230   1.230   1.230   1.230   1.230   1.230   1.230   1.230   1.230   1.230   1.230   1.230   1.230   1.230   1.230   1.230   1.230   1.230   1.230   1.230   1.230   1.230   1.230   1.230   1.230   1.230   1.230   1.230   1.230   1.230   1.230   1.230   1.230   1.230   1.230   1.230   1.230   1.230   1.230   1.230   1.230   1.230   1.230   1.230   1.230   1.230   1.230   1.230   1.230   1.230   1.230   1.230   1.230   1.230   1.230   1.230   1.230   1.230   1.230   1.230   1.230   1.230   1.230   1.230   1.230   1.230   1.230   1.230   1.230   1.230   1.230   1.230   1.230   1.230   1.230   1.230   1.230   1.230   1.230   1.230   1.230   1.230   1.230   1.230   1.230   1.230   1.230   1.230   1.230   1.230   1.230   1.230   1.230   1.230   1.230   1.230   1.230   1.230   1.230   1.230   1.230   1.230   1.230   1.230   1.230   1.230   1.230   1.230   1.230   1.230   1.230   1.230   1.230   1.230   1.230   1.230   1.230   1.230   1.230   1.230   1.230   1.230   1.230   1.230   1.230   1.230   1.230   1.230   1.230   1.230   1.230   1.230   1.230   1.230   1.230   1.230   1.230   1.230   1.230   1.230   1.230   1.230   1.230   1.230   1.230   1.230   1.230   1.230   1.230   1.230   1.230   1.230   1.230   1.230   1.230   1.230   1.230   1.230   1.230   1.230   1.230   1.230   1.230   1.230   1.230   1.230   1.230   1.230   1.230   1.230   1.230   1.230   1.230											11,348.0
## Professional Control of Contro											34,847.6
Procession   1,200											11,196.0
## 599-0986											34,915.4
190-14-9999. 1.2033 1.203 1.203 1.203 1.203 1.203 1.203 1.203 1.203 1.203 1.203 1.203 1.203 1.203 1.203 1.203 1.203 1.203 1.203 1.203 1.203 1.203 1.203 1.203 1.203 1.203 1.203 1.203 1.203 1.203 1.203 1.203 1.203 1.203 1.203 1.203 1.203 1.203 1.203 1.203 1.203 1.203 1.203 1.203 1.203 1.203 1.203 1.203 1.203 1.203 1.203 1.203 1.203 1.203 1.203 1.203 1.203 1.203 1.203 1.203 1.203 1.203 1.203 1.203 1.203 1.203 1.203 1.203 1.203 1.203 1.203 1.203 1.203 1.203 1.203 1.203 1.203 1.203 1.203 1.203 1.203 1.203 1.203 1.203 1.203 1.203 1.203 1.203 1.203 1.203 1.203 1.203 1.203 1.203 1.203 1.203 1.203 1.203 1.203 1.203 1.203 1.203 1.203 1.203 1.203 1.203 1.203 1.203 1.203 1.203 1.203 1.203 1.203 1.203 1.203 1.203 1.203 1.203 1.203 1.203 1.203 1.203 1.203 1.203 1.203 1.203 1.203 1.203 1.203 1.203 1.203 1.203 1.203 1.203 1.203 1.203 1.203 1.203 1.203 1.203 1.203 1.203 1.203 1.203 1.203 1.203 1.203 1.203 1.203 1.203 1.203 1.203 1.203 1.203 1.203 1.203 1.203 1.203 1.203 1.203 1.203 1.203 1.203 1.203 1.203 1.203 1.203 1.203 1.203 1.203 1.203 1.203 1.203 1.203 1.203 1.203 1.203 1.203 1.203 1.203 1.203 1.203 1.203 1.203 1.203 1.203 1.203 1.203 1.203 1.203 1.203 1.203 1.203 1.203 1.203 1.203 1.203 1.203 1.203 1.203 1.203 1.203 1.203 1.203 1.203 1.203 1.203 1.203 1.203 1.203 1.203 1.203 1.203 1.203 1.203 1.203 1.203 1.203 1.203 1.203 1.203 1.203 1.203 1.203 1.203 1.203 1.203 1.203 1.203 1.203 1.203 1.203 1.203 1.203 1.203 1.203 1.203 1.203 1.203 1.203 1.203 1.203 1.203 1.203 1.203 1.203 1.203 1.203 1.203 1.203 1.203 1.203 1.203 1.203 1.203 1.203 1.203 1.203 1.203 1.203 1.203 1.203 1.203 1.203 1.203 1.203 1.203 1.203 1.203 1.203 1.203 1.203 1.203 1.203 1.203 1.203 1.203 1.203 1.203 1.203 1.203 1.203 1.203 1.203 1.203 1.203 1.203 1.203 1.203 1.203 1.203 1.203 1.203 1.203 1.203 1.203 1.203 1.203 1.203 1.203 1.203 1.203 1.203 1.203 1.203 1.203 1.203 1.203 1.203 1.203 1.203 1.203 1.203 1.203 1.203 1.203 1.203 1.203 1.203 1.203 1.203 1.203 1.203 1.203 1.203 1.203 1.203 1.203 1.203 1.203 1.203 1.203 1.203 1.203 1.203 1.203 1.203 1.203 1.20										2,480.1	3,265.6
AP SES  11.8771 3.9195 7.9666 11.9614 3.9020 11.160 3.902.0 7.200 3.902.0 7.00 7.004 7.004 7.004 7.005 4.006 7.004 7.005 7.005 7.005 7.005 7.005 7.005 7.005 7.005 7.005 7.005 7.005 7.005 7.005 7.005 7.005 7.005 7.005 7.005 7.005 7.005 7.005 7.005 7.005 7.005 7.005 7.005 7.005 7.005 7.005 7.005 7.005 7.005 7.005 7.005 7.005 7.005 7.005 7.005 7.005 7.005 7.005 7.005 7.005 7.005 7.005 7.005 7.005 7.005 7.005 7.005 7.005 7.005 7.005 7.005 7.005 7.005 7.005 7.005 7.005 7.005 7.005 7.005 7.005 7.005 7.005 7.005 7.005 7.005 7.005 7.005 7.005 7.005 7.005 7.005 7.005 7.005 7.005 7.005 7.005 7.005 7.005 7.005 7.005 7.005 7.005 7.005 7.005 7.005 7.005 7.005 7.005 7.005 7.005 7.005 7.005 7.005 7.005 7.005 7.005 7.005 7.005 7.005 7.005 7.005 7.005 7.005 7.005 7.005 7.005 7.005 7.005 7.005 7.005 7.005 7.005 7.005 7.005 7.005 7.005 7.005 7.005 7.005 7.005 7.005 7.005 7.005 7.005 7.005 7.005 7.005 7.005 7.005 7.005 7.005 7.005 7.005 7.005 7.005 7.005 7.005 7.005 7.005 7.005 7.005 7.005 7.005 7.005 7.005 7.005 7.005 7.005 7.005 7.005 7.005 7.005 7.005 7.005 7.005 7.005 7.005 7.005 7.005 7.005 7.005 7.005 7.005 7.005 7.005 7.005 7.005 7.005 7.005 7.005 7.005 7.005 7.005 7.005 7.005 7.005 7.005 7.005 7.005 7.005 7.005 7.005 7.005 7.005 7.005 7.005 7.005 7.005 7.005 7.005 7.005 7.005 7.005 7.005 7.005 7.005 7.005 7.005 7.005 7.005 7.005 7.005 7.005 7.005 7.005 7.005 7.005 7.005 7.005 7.005 7.005 7.005 7.005 7.005 7.005 7.005 7.005 7.005 7.005 7.005 7.005 7.005 7.005 7.005 7.005 7.005 7.005 7.005 7.005 7.005 7.005 7.005 7.005 7.005 7.005 7.005 7.005 7.005 7.005 7.005 7.005 7.005 7.005 7.005 7.005 7.005 7.005 7.005 7.005 7.005 7.005 7.005 7.005 7.005 7.005 7.005 7.005 7.005 7.005 7.005 7.005 7.005 7.005 7.005 7.005 7.005 7.005 7.005 7.005 7.005 7.005 7.005 7.005 7.005 7.005 7.005 7.005 7.005 7.005 7.005 7.005 7.005 7.005 7.005 7.005 7.005 7.005 7.005 7.005 7.005 7.005 7.005 7.005 7.005 7.005 7.005 7.005 7.005 7.005 7.005 7.005 7.005 7.005 7.005 7.005 7.005 7.005 7.005 7.005 7.005 7.005 7.005 7.005 7.005 7.005 7.005 7.005 7.005 7.005										2,136.4	486.0
AF Inter							1,385.7			1,859.6	0.0
1.25	AP <5k	13,827.1	3,819.5	17,646.6	11,961.4	3,902.0	1,116.0	3,902.0	720.0	3,902.0	2,800.0
										7,211.9	5,000.0
arbon Reduction 59-2004										1,375.0	1,374.0
aimon Reciption S. 49,999 (a)         4,965 (b)         1,961 (b)         6,917 (b)         0         2,000 (b)         0         2,000 (b)         0         2,000 (b)         4,000 (b)         (b)         1,000 (b)         1,	Carbon Reduction Urbanized	3,488.2		6,103.7	0.0	2,667.8	0.0	2,667.8	0.0	2,667.8	0.0
Cambon Reduction 5 49,9998	Carbon Reduction 50-200k	6,334.1	2,253.1	8,587.2	1,725.1	2,298.2	1,032.9	2,298.2	1,502.0	2,298.2	2,559.3
Part										2,000.4	0.0
Author   Peculiar										4,197.4	0.0
## WATER CF (Framer to \$180 Fee)										6,011.3	6,004.0
Alternal Highway Freight Program   41-8   17,725.0   18,140.8   17,725.0   18,080.0   18,080.0   18,080.0   18,080.0   18,080.0   18,080.0   18,080.0   18,080.0   18,080.0   18,080.0   18,080.0   18,080.0   18,080.0   18,080.0   18,080.0   18,080.0   18,080.0   18,080.0   18,080.0   18,080.0   18,080.0   18,080.0   18,080.0   18,080.0   18,080.0   18,080.0   18,080.0   18,080.0   18,080.0   18,080.0   18,080.0   18,080.0   18,080.0   18,080.0   18,080.0   18,080.0   18,080.0   18,080.0   18,080.0   18,080.0   18,080.0   18,080.0   18,080.0   18,080.0   18,080.0   18,080.0   18,080.0   18,080.0   18,080.0   18,080.0   18,080.0   18,080.0   18,080.0   18,080.0   18,080.0   18,080.0   18,080.0   18,080.0   18,080.0   18,080.0   18,080.0   18,080.0   18,080.0   18,080.0   18,080.0   18,080.0   18,080.0   18,080.0   18,080.0   18,080.0   18,080.0   18,080.0   18,080.0   18,080.0   18,080.0   18,080.0   18,080.0   18,080.0   18,080.0   18,080.0   18,080.0   18,080.0   18,080.0   18,080.0   18,080.0   18,080.0   18,080.0   18,080.0   18,080.0   18,080.0   18,080.0   18,080.0   18,080.0   18,080.0   18,080.0   18,080.0   18,080.0   18,080.0   18,080.0   18,080.0   18,080.0   18,080.0   18,080.0   18,080.0   18,080.0   18,080.0   18,080.0   18,080.0   18,080.0   18,080.0   18,080.0   18,080.0   18,080.0   18,080.0   18,080.0   18,080.0   18,080.0   18,080.0   18,080.0   18,080.0   18,080.0   18,080.0   18,080.0   18,080.0   18,080.0   18,080.0   18,080.0   18,080.0   18,080.0   18,080.0   18,080.0   18,080.0   18,080.0   18,080.0   18,080.0   18,080.0   18,080.0   18,080.0   18,080.0   18,080.0   18,080.0   18,080.0   18,080.0   18,080.0   18,080.0   18,080.0   18,080.0   18,080.0   18,080.0   18,080.0   18,080.0   18,080.0   18,080.0   18,080.0   18,080.0   18,080.0   18,080.0   18,080.0   18,080.0   18,080.0   18,080.0   18,080.0   18,080.0   18,080.0   18,080.0   18,080.0   18,080.0   18,080.0   18,080.0   18,080.0   18,080.0   18,080.0   18,080.0   18,080.0   18,080.0   18,080.0   18,080.0   18,080.0   18,080.0										19,529.0	9,700.3
Fix and SHTS											18,080.0
10,942.6   10,942.6   10,942.6   10,942.6   10,942.6   10,942.6   10,942.6   10,942.6   10,942.6   10,942.6   10,942.6   10,942.6   10,942.6   10,942.6   10,942.6   10,942.6   10,942.6   10,942.6   10,942.6   10,942.6   10,942.6   10,942.6   10,942.6   10,942.6   10,942.6   10,942.6   10,942.6   10,942.6   10,942.6   10,942.6   10,942.6   10,942.6   10,942.6   10,942.6   10,942.6   10,942.6   10,942.6   10,942.6   10,942.6   10,942.6   10,942.6   10,942.6   10,942.6   10,942.6   10,942.6   10,942.6   10,942.6   10,942.6   10,942.6   10,942.6   10,942.6   10,942.6   10,942.6   10,942.6   10,942.6   10,942.6   10,942.6   10,942.6   10,942.6   10,942.6   10,942.6   10,942.6   10,942.6   10,942.6   10,942.6   10,942.6   10,942.6   10,942.6   10,942.6   10,942.6   10,942.6   10,942.6   10,942.6   10,942.6   10,942.6   10,942.6   10,942.6   10,942.6   10,942.6   10,942.6   10,942.6   10,942.6   10,942.6   10,942.6   10,942.6   10,942.6   10,942.6   10,942.6   10,942.6   10,942.6   10,942.6   10,942.6   10,942.6   10,942.6   10,942.6   10,942.6   10,942.6   10,942.6   10,942.6   10,942.6   10,942.6   10,942.6   10,942.6   10,942.6   10,942.6   10,942.6   10,942.6   10,942.6   10,942.6   10,942.6   10,942.6   10,942.6   10,942.6   10,942.6   10,942.6   10,942.6   10,942.6   10,942.6   10,942.6   10,942.6   10,942.6   10,942.6   10,942.6   10,942.6   10,942.6   10,942.6   10,942.6   10,942.6   10,942.6   10,942.6   10,942.6   10,942.6   10,942.6   10,942.6   10,942.6   10,942.6   10,942.6   10,942.6   10,942.6   10,942.6   10,942.6   10,942.6   10,942.6   10,942.6   10,942.6   10,942.6   10,942.6   10,942.6   10,942.6   10,942.6   10,942.6   10,942.6   10,942.6   10,942.6   10,942.6   10,942.6   10,942.6   10,942.6   10,942.6   10,942.6   10,942.6   10,942.6   10,942.6   10,942.6   10,942.6   10,942.6   10,942.6   10,942.6   10,942.6   10,942.6   10,942.6   10,942.6   10,942.6   10,942.6   10,942.6   10,942.6   10,942.6   10,942.6   10,942.6   10,942.6   10,942.6   10,942.6   10,942.6   10,942.6   10,942.6   10,942.6										0.0	0.0
Page											10,942.6
		28,300.7								809,124.0	554,521.0
Pemonstration Funds											
mergency Relef											
Injustry											3,700.0
										0.0	0.0
Autonal Highway Performance Program   12,9926   13,190.5   13,190.5   13,190.5   13,190.5   13,190.5   13,190.5   13,190.5   13,190.5   13,190.5   13,190.5   13,190.5   13,190.5   13,190.5   13,190.5   13,190.5   13,190.5   13,190.5   13,190.5   13,190.5   13,190.5   13,190.5   13,190.5   13,190.5   13,190.5   13,190.5   13,190.5   13,190.5   13,190.5   13,190.5   13,190.5   13,190.5   13,190.5   13,190.5   13,190.5   13,190.5   13,190.5   13,190.5   13,190.5   13,190.5   13,190.5   13,190.5   13,190.5   13,190.5   13,190.5   13,190.5   13,190.5   13,190.5   13,190.5   13,190.5   13,190.5   13,190.5   13,190.5   13,190.5   13,190.5   13,190.5   13,190.5   13,190.5   13,190.5   13,190.5   13,190.5   13,190.5   13,190.5   13,190.5   13,190.5   13,190.5   13,190.5   13,190.5   13,190.5   13,190.5   13,190.5   13,190.5   13,190.5   13,190.5   13,190.5   13,190.5   13,190.5   13,190.5   13,190.5   13,190.5   13,190.5   13,190.5   13,190.5   13,190.5   13,190.5   13,190.5   13,190.5   13,190.5   13,190.5   13,190.5   13,190.5   13,190.5   13,190.5   13,190.5   13,190.5   13,190.5   13,190.5   13,190.5   13,190.5   13,190.5   13,190.5   13,190.5   13,190.5   13,190.5   13,190.5   13,190.5   13,190.5   13,190.5   13,190.5   13,190.5   13,190.5   13,190.5   13,190.5   13,190.5   13,190.5   13,190.5   13,190.5   13,190.5   13,190.5   13,190.5   13,190.5   13,190.5   13,190.5   13,190.5   13,190.5   13,190.5   13,190.5   13,190.5   13,190.5   13,190.5   13,190.5   13,190.5   13,190.5   13,190.5   13,190.5   13,190.5   13,190.5   13,190.5   13,190.5   13,190.5   13,190.5   13,190.5   13,190.5   13,190.5   13,190.5   13,190.5   13,190.5   13,190.5   13,190.5   13,190.5   13,190.5   13,190.5   13,190.5   13,190.5   13,190.5   13,190.5   13,190.5   13,190.5   13,190.5   13,190.5   13,190.5   13,190.5   13,190.5   13,190.5   13,190.5   13,190.5   13,190.5   13,190.5   13,190.5   13,190.5   13,190.5   13,190.5   13,190.5   13,190.5   13,190.5   13,190.5   13,190.5   13,190.5   13,190.5   13,190.5   13,190.5   13,190.5   13,19		65,438.9	0.0	65,438.9		0.0		0.0		0.0	0.0 <b>3,700.0</b>
Salinoad Highway   S.790.5   S.790	National Highway Performance Program										296,560.7
1,750,4   1,750,4   1,750,5   1,750,5   1,750,5   1,750,5   1,750,5   1,750,5   1,750,5   1,750,5   1,750,5   1,750,5   1,750,5   1,750,5   1,750,5   1,750,5   1,750,5   1,750,5   1,750,5   1,750,5   1,750,5   1,750,5   1,750,5   1,750,5   1,750,5   1,750,5   1,750,5   1,750,5   1,750,5   1,750,5   1,750,5   1,750,5   1,750,5   1,750,5   1,750,5   1,750,5   1,750,5   1,750,5   1,750,5   1,750,5   1,750,5   1,750,5   1,750,5   1,750,5   1,750,5   1,750,5   1,750,5   1,750,5   1,750,5   1,750,5   1,750,5   1,750,5   1,750,5   1,750,5   1,750,5   1,750,5   1,750,5   1,750,5   1,750,5   1,750,5   1,750,5   1,750,5   1,750,5   1,750,5   1,750,5   1,750,5   1,750,5   1,750,5   1,750,5   1,750,5   1,750,5   1,750,5   1,750,5   1,750,5   1,750,5   1,750,5   1,750,5   1,750,5   1,750,5   1,750,5   1,750,5   1,750,5   1,750,5   1,750,5   1,750,5   1,750,5   1,750,5   1,750,5   1,750,5   1,750,5   1,750,5   1,750,5   1,750,5   1,750,5   1,750,5   1,750,5   1,750,5   1,750,5   1,750,5   1,750,5   1,750,5   1,750,5   1,750,5   1,750,5   1,750,5   1,750,5   1,750,5   1,750,5   1,750,5   1,750,5   1,750,5   1,750,5   1,750,5   1,750,5   1,750,5   1,750,5   1,750,5   1,750,5   1,750,5   1,750,5   1,750,5   1,750,5   1,750,5   1,750,5   1,750,5   1,750,5   1,750,5   1,750,5   1,750,5   1,750,5   1,750,5   1,750,5   1,750,5   1,750,5   1,750,5   1,750,5   1,750,5   1,750,5   1,750,5   1,750,5   1,750,5   1,750,5   1,750,5   1,750,5   1,750,5   1,750,5   1,750,5   1,750,5   1,750,5   1,750,5   1,750,5   1,750,5   1,750,5   1,750,5   1,750,5   1,750,5   1,750,5   1,750,5   1,750,5   1,750,5   1,750,5   1,750,5   1,750,5   1,750,5   1,750,5   1,750,5   1,750,5   1,750,5   1,750,5   1,750,5   1,750,5   1,750,5   1,750,5   1,750,5   1,750,5   1,750,5   1,750,5   1,750,5   1,750,5   1,750,5   1,750,5   1,750,5   1,750,5   1,750,5   1,750,5   1,750,5   1,750,5   1,750,5   1,750,5   1,750,5   1,750,5   1,750,5   1,750,5   1,750,5   1,750,5   1,750,5   1,750,5   1,750,5   1,750,5   1,750,5   1,750,5   1,750,5   1,750,5   1,750,5   1,7											13,190.5
Refige Formula Program											5,790.5
Machane Conversion											26,288.0
Advance Construction Conversion  National Highway Performance Program											0.0 <b>341,829.7</b>
National Highway Performance Program   182,600.0   217,800.0   201,500.0					310,022.7		327,030.7		304,334.3		512,02517
12,929.6   13,190.5   13,190.5   13,190.5   13,190.5   13,190.5   13,190.5   13,190.5   13,190.5   13,190.5   13,190.5   13,190.5   13,190.5   13,190.5   13,190.5   13,190.5   13,190.5   13,190.5   13,190.5   13,190.5   13,190.5   13,190.5   13,190.5   13,190.5   13,190.5   13,190.5   13,190.5   13,190.5   13,190.5   13,190.5   13,190.5   13,190.5   13,190.5   13,190.5   13,190.5   13,190.5   13,190.5   13,190.5   13,190.5   13,190.5   13,190.5   13,190.5   13,190.5   13,190.5   13,190.5   13,190.5   13,190.5   13,190.5   13,190.5   13,190.5   13,190.5   13,190.5   13,190.5   13,190.5   13,190.5   13,190.5   13,190.5   13,190.5   13,190.5   13,190.5   13,190.5   13,190.5   13,190.5   13,190.5   13,190.5   13,190.5   13,190.5   13,190.5   13,190.5   13,190.5   13,190.5   13,190.5   13,190.5   13,190.5   13,190.5   13,190.5   13,190.5   13,190.5   13,190.5   13,190.5   13,190.5   13,190.5   13,190.5   13,190.5   13,190.5   13,190.5   13,190.5   13,190.5   13,190.5   13,190.5   13,190.5   13,190.5   13,190.5   13,190.5   13,190.5   13,190.5   13,190.5   13,190.5   13,190.5   13,190.5   13,190.5   13,190.5   13,190.5   13,190.5   13,190.5   13,190.5   13,190.5   13,190.5   13,190.5   13,190.5   13,190.5   13,190.5   13,190.5   13,190.5   13,190.5   13,190.5   13,190.5   13,190.5   13,190.5   13,190.5   13,190.5   13,190.5   13,190.5   13,190.5   13,190.5   13,190.5   13,190.5   13,190.5   13,190.5   13,190.5   13,190.5   13,190.5   13,190.5   13,190.5   13,190.5   13,190.5   13,190.5   13,190.5   13,190.5   13,190.5   13,190.5   13,190.5   13,190.5   13,190.5   13,190.5   13,190.5   13,190.5   13,190.5   13,190.5   13,190.5   13,190.5   13,190.5   13,190.5   13,190.5   13,190.5   13,190.5   13,190.5   13,190.5   13,190.5   13,190.5   13,190.5   13,190.5   13,190.5   13,190.5   13,190.5   13,190.5   13,190.5   13,190.5   13,190.5   13,190.5   13,190.5   13,190.5   13,190.5   13,190.5   13,190.5   13,190.5   13,190.5   13,190.5   13,190.5   13,190.5   13,190.5   13,190.5   13,190.5   13,190.5   13,190.5   13,190.5											
S,790.5   S,790.6   S,790.6   S,790.6   S,790.6   S,790.6   S,790.6   S,790.6   S,790.7   S,79											223,800.0
STBG Flex   0.0   20,000.0   27,166.4   Bridge Formula Program   201,320.1   268,781.0   257,309.9											13,190.5
Program   Formula Program   Formula Program   Formula Program   Formula Funds   Formula Fund											5,790.5
Total Apportioned Funds         795,304.6         809,124.0         809,124.0           Total Authorized Formula Funds & AC Conversions         795,348.6         809,124.0         809,124.0           Program         Appropriation Codes         Frogram         Program         Appropriation Codes           National Highway Performance Program (Highway Performance Program (Y01)/Y002         Y00,1/Y002         TAP 5-49,999K         Y307           Highway Safety Improvement Program (Y30         TAP 5-20,00K         Y306           Congestion Mitigation Air Quality         Y400         TAP 5-8         M303/M3E3/Z303/Z3E3/Y308           Metropolitan Planning         Z55E/Z550/Y550/Y570/H560/L56E/M560/M56E/Z56E/Z56E/Z56E/Z56E/Z56E/Z56E/Z56E/Z	STBG Flex										11,750.4
Total Authorized Formula Funds & AC Conversions											0.0
Program	Total Total				201,320.1		268,781.0		257,309.9		254,531.4
National Highway Performance Program Vi001/Vi002 TAP 5-49,999K Y307 Y306 Congestion Mitigation Air Quality Y400 TAP 50-200K Y306 Metropolitan Planning Y450 Statewide Planning Z55E/Z55O/Y55O/Y570/H560/L566/M560/M56E/Z56E/Z56O/Y560 Recreational Trails Program Y110/Y113/Y114 Carbon Reduction Urbanized W501 Relige Formula Program Off-System Y120/Y123/Y124 Carbon Reduction 50-200K Y607 STBG Urbanized Y230 Carbon Reduction S-200K Y607 STBG Urbanized Y230 Carbon Reduction S-50K Y608 STBG 5-49,999K Y230 Carbon Reduction S-50K Y608 STBG 5-50,909K Y236 Carbon Reduction Flex Y608 STBG 5-50,900K Y236 RECREATION REDUCTION Flex Y230 Carbon Reduction S-50K Y608 STBG 5-50,900K Y236 RECREATION REDUCTION Flex Y608 STBG 5-50 SOK Y608 STBG 5-50 SOK Y236 RECREATION REDUCTION Flex Y600 STBG 5-50 SOK Y608 STBG 5-50 SOK Y236 RECREATION REDUCTION Flex Y600 STBG 5-50 SOK Y608 STBG 5-50 SOK Y238 RECREATION Flex Y240 National Highway Freight Program Y400/U10/LU1E/LU1R/LU20/LU2E/LU3R/LU30/LU3E/LU3R/L25E		is			795,249.2		809,106.8		809,077.5		<b>809,124.0</b> <b>809,052.4</b> 71.6
Highway Safety Improvement Program			Appropriation Codes				gram		Appropriation Codes		
Congestion Mitigation Air Quality         Y400         TAP < K         M303/M382/7303/23E3/Y308           Metropolitan Planning         Y450         TAP Flex         Z300/Y300/M302/M3E2/Z3E2/Z302           Statewide Planning         Z55E/Z550/Y550/Y550/H560/L560/L56E/M560/M56E/Z56E/Z560/Y560         Recreational Trails Program         Y940           Sridge Formula Program         Y110/Y113/Y114         Carbon Reduction Urbanized         Y601           Saliroad Highway         M540/M54E/Z540/Y540/Z55E/Z550         Carbon Reduction 5-DX0K         Y607           STBG Urbanized         Y230         Carbon Reduction S-K         Y608           STBG 5-49,999 K         Y237         Carbon Reduction Flex         Y600           STBG 5-500 K         Y236         PROTECT         Y800/Y810           STBG 5-5K         Y238         National Highway Freight Program         Z460/Y460           STBG Flex W         Z33/Y233         TE and SRTS         HJ03/ULU1E/LU1R/LU20/LU2E/LU2R/LU30/LU3E/LU3R/L225           STBG Flex W         Y240         Demostration Funds         H660/Q920/HY10/HY20/LY10/HY20/LY30/RA06/Y928/Y926/K603,											
Metropolitan Planning											
Interwide Planning         Z55E/Z550/Y550/Y550/H560/L560/L560/L560/M56E/Z56E/Z560/Y560         Recreational Trails Program         Y940           Irridge Formula Program         Y110/Y113/Y114         Carbon Reduction Urbanized         Y601           Irridge Formula Program Off-System         Y120/Y123/Y124         Carbon Reduction 52-ODK         Y606           Ialiroad Highway         MS40/MS4E/ZS40/YS40/ZS5E/ZS50         Carbon Reduction 5-S0K         Y607           TBG 5-49.999K         Y230         Carbon Reduction SK         Y600           TBG 5-9.200K         Y236         PROTECT         Y800/Y810           TBG 5-SK         Y238         National Highway Freight Program         Z460/Y460           TBG 6 Flosystem Bridge         Z233/Y233         TE and SRTS         HU30/LU12/LU12/LU12/LU2P/LU30/LU3E/LU3R/L236/Y603,           TBG Flex         Y240         Demonstration Funds         H660/920/HY10/HY20/LY30/RA06/Y928/Y926/Y603,											
ridge Formula Program     Y110/Y113/Y114     Carbon Reduction Urbanized     Y601       ridge Formula Program Off-System     Y120/Y123/Y124     Carbon Reduction 50-200K     Y606       aliroad Highway     M540/M54E/Z540/Y540/Z55E/Z550     Carbon Reduction 5-50K     Y607       TBG Urbanized     Y230     Carbon Reduction SK     Y608       TBG 5-49,999K     Y237     Carbon Reduction Flex     Y600       TBG 5-200K     Y236     PROTECT     Y800/Y810       TBG 5-5K     Y238     National Highway Freight Program     Z460/Y460       TBG Off-System Bridge     Z33/Y233     TE and SRTS     HU30/LU10/LU1E/LU1R/LU20/LU2E/LU2R/LU30/LU3E/LU3R/L22E       TBG Flex     Y240     Demonstration Funds     H660/Q320/HY10/HY20/LY30/RA06/Y928/Y926/Y603,									2/23E2/Z302		
Iding         Formula Program Off-System         Y120/Y123/Y124         Carbon Reduction 50-200K         Y606           Idial road Highway         M540/MS4E/Z540/YS40/Z55E/Z550         Carbon Reduction 5-50K         Y607           TBG Urbanized         Y230         Carbon Reduction SK         Y608           TBG 5-49,999K         Y237         Carbon Reduction Flex         Y600           TBG 50-200K         Y236         PROTECT         Y800/Y810           TBG 5K         Y238         National Highway Freight Program         Z460/Y460           TBG Off-System Bridge         Z233/Y233         TE and SRTS         HU30/U10/LU1E/LU1R/LU20/LU2E/LU3R/LU30/LU3E/LU3R/L226           TBG Flex         Y240         Demonstration Funds         H660/Q920/HY120/HY20/LY10/HY20/LY30/RA06/Y928/Y926/Y603,			560/L560/L56E/M560/N	156E/Z56E/Z560/Y560							
Iailroad Highway         MS40/MS4E/ZS40/YS40/ZS5E/ZS50         Carbon Reduction 5-50K         Y607           TBG Urbanized         Y230         Carbon Reduction ≤K         Y608           TBG 5-49,999K         Y237         Carbon Reduction Flex         Y600           TBG 50-200K         Y236         PROTECT         Y800/Y810           TBG ≤K         Y238         National Highway Freight Program         Z460/Y460           TBG Off-System Bridge         Z233/Y233         TE and SRTS         HU30/LU10/LU1E/LU1R/LU20/LU2E/LU2R/LU30/LU3E/LU3R/L226           TBG Flex         Y240         Demonstration Funds         H660/9220/HY10/HY10/HY20/LY10/LY20/LY30/RA06/Y928/Y926/Y603,											
TBG Urbanized         Carbon Reduction < SK         Y608           TBG 54-9,999 K         Y237         Carbon Reduction Flex         Y600           TBG 54-000 K         Y236         PROTECT         Y800/Y810           TBG < SK	ridge Formula Program Off-System										
TBG 5-49,999K         Y237         Carbon Reduction Flex         Y600           TBG 50-200K         Y236         PROTECT         Y800/Y810           TBG >6VS         Y28         National Highway Freight Program         Z460/Y460           TBG Off-System Bridge         Z233/Y233         TE and SRTS         HJ30/LU10/LU1E/LU1R/LU20/LU2E/LU2R/LU30/LU3E/LU3R/LU3F/LU3F/LU3F/LU3F/LU3F/LU3F/LU3F/LU3F		MS40/MS4E/ZS40/YS40/Z	ZS5E/ZS50				IK .	Y607			
TBG 50-200K         Y236         PROTECT         Y800/Y810           TBG 55-200K         Y238         National Highway Freight Program         Z460/Y460           TBG OFF-System Bridge         Z233/Y233         TE and SRTS         HU30/U10/LU1E/LU1R/LU20/LU2E/LU2R/LU30/LU3E/LU3R/L228           TBG Flex         Y240         Demonstration Funds         H660/Q920/HY10/HY20/LY10/LY20/LY30/RA06/Y928/Y926/Y603,		Y230				Carbon Reduction <5K		Y608			
TBG 50-200K         Y236         PROTECT         Y800/Y810           TBG 55-200K         Y238         National Highway Freight Program         Z460/Y460           TBG OFF-System Bridge         Z233/Y233         TE and SRTS         HU30/U10/LU1E/LU1R/LU20/LU2E/LU2R/LU30/LU3E/LU3R/L228           TBG Flex         Y240         Demonstration Funds         H660/Q920/HY10/HY20/LY10/LY20/LY30/RA06/Y928/Y926/Y603,	TBG 5-49,999K	Y237				Carbon Reduction Flex		Y600			
TBG <sk< th="">         Y238         National Highway Freight Program         Z460/Y460         Z460/Y460         H030/LU12/LU28/LU38/LU38/LU38/LU38/LU38/LU38/LU38/LU3</sk<>	TBG 50-200K	Y236				PROTECT		Y800/Y810			
TTBG Off-System Bridge Z233/Y233 TE and SRTS HU30/LU10/LU1E/LU1R/LU20/LU2E/LU2R/LU36/LU3F/LU3F/LU3F/LU3F/LU3F/LU3F/LU3F/LU3F							ht Program				
TBG Flex Y240 Demonstration Funds H660/Q920/HY10/HY20/LY10/LY20/LY30/RA06/Y928/Y926/Y603,									R/LU20/LU2E/H12R/H130	/LU3E/LU3R/I 22F/I 22R	
IAP Urbanized 7301/73F1/Y301 Emergency Relief FR01/FR03/FR14	TAP Urbanized	Z301/Z3E1/Y301				Emergency Relief		ER01/ER03/ER14	.,,,,	,	
National Electric Vehicle Infrastructure Y134 Highway Infrastructure Program Z920/2908/Y909							Program				



# FORECASTED NON-FEDERAL AID REVENUES

AGENCY	2025	2026	2027	2028
RPA 1	\$73,468,397	\$74,937,765	\$76,436,520	\$77,965,251
RPA 2	\$111,614,224	\$116,078,793	\$120,721,945	\$125,550,822
RPA 3	\$126,653,488	\$131,719,628	\$136,988,413	\$142,467,949
RPA 4	\$66,117,634	\$68,762,340	\$71,512,833	\$74,373,347
RPA 5	\$83,446,180	\$85,115,104	\$86,817,406	\$88,553,754
RPA 6	\$79,566,082	\$81,157,404	\$82,780,552	\$84,436,163
RPA 7	\$88,238,607	\$90,003,379	\$91,803,446	\$93,639,515
RPA 8	\$84,260,844	\$85,946,060	\$87,664,982	\$89,418,281
RPA 9	\$40,262,192	\$42,073,990	\$43,967,320	\$45,945,849
RPA 10	\$139,496,614	\$145,076,478	\$150,879,538	\$156,914,719
RPA 11	\$144,258,423	\$147,143,592	\$150,086,464	\$153,088,193
RPA 12	\$62,409,399	\$63,657,587	\$64,930,739	\$66,229,353
RPA 13	\$38,768,473	\$39,543,842	\$40,334,719	\$41,141,414
RPA 14	\$41,729,692	\$43,408,879	\$45,134,827	\$46,940,230
RPA 15	\$59,328,015	\$60,514,575	\$61,724,867	\$62,959,364
RPA 16	\$76,119,562	\$78,403,149	\$80,755,244	\$83,177,901
RPA 17	\$48,116,920	\$49,079,258	\$50,060,843	\$51,062,060
RPA 18	\$60,138,560	\$61,341,332	\$62,568,158	\$63,189,521
Ames MPO	\$38,432,256	\$42,383,393	\$44,078,729	\$45,841,878
Cedar Rapids MPO	\$193,206,485	\$199,002,680	\$204,972,760	\$211,121,943
Council Bluffs MPO	\$18,956,470	\$19,335,599	\$19,722,311	\$20,116,758
Davenport MPO	\$98,985,227	\$102,944,637	\$107,064,422	\$111,344,919
Des Moines MPO	\$444,930,689	\$462,727,917	\$481,237,033	\$500,486,515
Dubuque MPO	\$27,888,869	\$28,446,646	\$29,015,579	\$29,595,890
Iowa City MPO	\$66,411,337	\$69,067,790	\$71,830,502	\$74,703,722
Sioux City MPO	\$62,867,274	\$65,381,965	\$67,997,244	\$70,717,134
Waterloo MPO	\$59,779,608	\$60,975,200	\$62,194,704	\$63,438,598
Iowa DOT	\$928,900,000	\$934,800,000	\$941,000,000	\$947,100,000
Total Statewide	\$3,364,351,520	\$3,449,028,982	\$3,534,282,099	\$3,621,521,043



### FORECASTED OPERATIONS AND MAINTENANCE EXPENDITURES ON FEDERAL AID SYSTEM

AGENCY	2025	2026	2027	2028
RPA 1	\$15,656,897	\$16,283,173	\$16,934,500	\$17,611,880
RPA 2	\$20,927,934	\$21,765,051	\$22,635,653	\$23,541,080
RPA 3	\$24,112,651	\$25,077,157	\$26,080,243	\$27,123,453
RPA 4	\$13,195,569	\$13,723,392	\$14,272,328	\$14,843,221
RPA 5	\$15,264,660	\$15,875,246	\$16,510,256	\$17,170,666
RPA 6	\$15,571,513	\$16,194,374	\$16,842,149	\$17,515,835
RPA 7	\$17,564,134	\$18,266,700	\$18,997,368	\$19,757,262
RPA 8	\$15,128,073	\$15,733,196	\$16,362,524	\$17,017,024
RPA 9	\$8,249,375	\$8,620,597	\$9,008,524	\$9,413,908
RPA 10	\$26,783,090	\$27,854,413	\$28,968,590	\$30,127,333
RPA 11	\$31,539,684	\$32,801,272	\$34,113,322	\$35,477,855
RPA 12	\$13,793,001	\$14,344,721	\$14,918,510	\$15,515,250
RPA 13	\$8,712,203	\$9,060,691	\$9,423,118	\$9,800,043
RPA 14	\$8,174,020	\$8,500,981	\$8,841,020	\$9,194,660
RPA 15	\$14,151,991	\$14,717,071	\$15,306,794	\$15,919,065
RPA 16	\$13,182,690	\$13,578,170	\$13,985,516	\$14,405,081
RPA 17	\$14,255,518	\$14,825,740	\$15,418,769	\$16,035,520
RPA 18	\$15,509,155	\$15,865,865	\$16,230,780	\$16,604,088
Ames MPO	\$3,893,991	\$4,049,751	\$4,211,741	\$4,380,211
Cedar Rapids MPO	\$12,886,673	\$13,273,272	\$13,671,471	\$14,081,615
Council Bluffs MPO	\$2,581,237	\$2,658,674	\$2,738,434	\$2,820,587
Davenport MPO	\$5,867,226	\$6,101,915	\$6,345,992	\$6,599,832
Des Moines MPO	\$26,800,240	\$27,872,249	\$28,987,139	\$30,146,625
Dubuque MPO	\$3,702,482	\$3,850,582	\$4,004,605	\$4,164,789
Iowa City MPO	\$4,057,424	\$4,219,721	\$4,388,510	\$4,564,050
Sioux City MPO	\$5,504,931	\$5,725,128	\$5,954,133	\$6,192,298
Waterloo MPO	\$5,563,807	\$5,786,359	\$6,017,814	\$6,258,526
Iowa DOT	\$378,800,000	\$390,800,000	\$402,900,000	\$415,100,000
Total Statewide	\$741,430,170	\$767,425,460	\$794,069,804	\$821,381,757



# **Public Participation**

lowa's public involvement procedures for federal aid candidates and other investments encourage public participation in development of transportation policy and project selection. Development of the state's transportation policy is the responsibility of the lowa Transportation Commission, a citizen board appointed by the governor. Development of the state's Five-Year Program is subject to the review and approval of the lowa Transportation Commission. Public meetings provide opportunities for public input directly to the lowa Transportation Commission on, at a minimum, a monthly basis. lowa Transportation Commission meetings are periodically held in locations outside the lowa DOT's central complex to solicit input concerning its programming decisions. The department also maintains planning, field services coordination, and local systems staff at district offices to facilitate public involvement on a daily basis.

As noted earlier, the Iowa DOT develops projects based on an overall investment strategy consistent with the state's long-range plan. Some programs are intended to address specific aspects of the transportation systems, like highway safety or rail crossing signalization. Many projects and programs are developed to address transportation needs within an investment strategy that focuses portions of available funds toward economic development, maintenance and repairs, or system improvements. Many aspects of the programs, such as the railroad crossing improvements, clean air efforts, some bridge replacements, and highway safety have specific selection/ranking processes that have been adopted by the Iowa DOT to guide commitments of funds. Safety is always a foremost consideration.

The approximately 114,000 miles of public roads in Iowa are managed by various government agencies. The Iowa DOT holds jurisdiction over those portions of the system designated the Primary Road System (approximately 9,000 miles), which includes interstates. Other rural roadways are the responsibility of the county governments (approximately 90,000 miles). Cities and towns generally retain jurisdiction over roadways within their corporate limits (approximately 14,000 miles). Roadways on federal properties are under jurisdiction of the respective federal agencies, just as those at state-owned facilities are under the jurisdiction of the various state agencies. Similarly, transit programs are administered by governmental agencies, generally on a city or regional basis.

Selection of projects funded by the FHWA and FTA occur at several levels, all subject to public participation requirements. Local programs are coordinated by MPOs in cities with populations greater than 50,000, and by similar organizations representing the "rural" areas called RPAs. In most situations, projects are initiated by sponsors within the MPO/RPA that are directly responsible for revenues required to match federal aid, providing future maintenance and other support, and accomplishing activities that are not selected for federal aid participation. Maps showing locations of the MPOs and RPAs, transit systems, and lowa DOT district planners are provided in this document.

Cities, counties, transit services, and interested individuals assist MPOs and RPAs in developing local improvement programs and transportation services. Each planning organization held public forums to consider FHWA and FTA investments within their areas for the years 2025 through 2028. Written comments and emails could also be submitted. Each group considered proposed expenditures and developed priorities for their area. All are also encouraged to review proposals for improvements on the state system and could propose modifications to programmed projects or identify candidates for future consideration. Subsequently, each MPO and RPA generated a draft TIP, held public meetings to record comments concerning the proposed program, and submitted the final TIP to the Iowa DOT for integration into the draft STIP.

The Iowa DOT has also implemented public involvement procedures specific to the STIP. After compiling information contained in the Five-Year Program and MPO/RPA TIPs, an electronic copy of the draft STIP was distributed for public review through placement on the Iowa DOT's website. Additionally, an Iowa DOT news release was distributed notifying the median and public of the STIP availability. Finally, a public input meeting to solicit comments concerning the draft STIP from a statewide perspective was held virtually on August 21, 2024.

All comments received by the Iowa DOT from STIP or other public participation activities that relate to state-level programming are provided to the Iowa Transportation Commission for consideration during development of the next Iowa TIP. A compilation of all public comments concerning the Iowa DOT's program will be available during review of the proposed TIP. Comments regarding projects generated at the local level will be used by the respective MPOs and RPAs during development of future TIPs.



# **Changing an Approved STIP**

Revisions are defined as changes to a TIP/STIP that occur between scheduled annual updates. There are two types of changes that occur under the umbrella of revision. The first is a major revision or "amendment." The second is a minor revision or "administrative modification." The lowa DOT requires that each MPO or RPA adopt these definitions and thresholds, at a minimum, when determining an amendment vs. an administrative modification.

#### **Amendment**

An amendment is a revision that involves a major change to a project included in the TIP/STIP. This includes an addition or deletion of a project, a major change in the amount of programmed federal aid, or a major change in design concept or scope such as a changing of project termini.

#### **Administrative Modification**

A minor revision to a TIP or STIP is an administrative modification. It includes minor changes or project phase costs, minor changes to funding sources of previously included projects, and minor changes to project or project phase initiation dates.

#### Amendment vs. Administrative Modification

There are four main components that can be used to determine whether a project change constitutes an amendment or an administrative modification. They include the following.

**Project costs:** Determination will be made based on the percentage change or dollar amount of change in federal aid. Projects in which the federal aid has been increased by more than 30 percent or total federal aid increases by \$2 million or more will require an amendment. Anything less can be processed as an administrative modification.

**Schedule changes:** Changes in schedules to projects that are included in the first four years of the TIP/STIP will be considered administrative

modifications. Projects that are added or deleted from the TIP/STIP will be processed as amendments.

**Funding sources:** Additional federal funding sources to a project will require an amendment. Changes to funding from one source to another will require an administrative modification.

**Scope changes:** Changing project termini will be processed as an amendment. Other examples of changes that require amendment are changing the type of work from an overlay to reconstruction or changing the number of through lanes.

## **Procedural Requirements for Revisions**

Amendments are considered major revisions and therefore have more procedural requirements. Requirements for approving an amendment to the STIP include an opportunity for public input, policy board approval of locally sponsored project amendments, and a redemonstration of fiscal constraint of the STIP. Public involvement for all locally sponsored project amendments will occur at the MPO and RPA level.

Statewide public review for Iowa DOT project amendments takes place prior to approval of the amendment in the STIP. Iowa DOT sponsored projects within an MPO must go through the MPO's adopted amendment process, which includes public review and approval by the appropriate boards and committees. When possible, Iowa DOT amendments within an RPA also go through the RPA's adopted amendment process. However, this is not required, and in some instances Iowa DOT amendments in RPAs are approved based solely on the statewide public review performed by the Iowa DOT.

Administrative modifications have simplified procedures that allow more flexibility in the processing of changes. Each RPA and MPO is allowed to approve administrative modifications by seeking board approval or the planning agency may make minor changes administratively if the process to do so has been documented and approved by the appropriate technical and policy boards. Redemonstration of STIP fiscal constraint may be necessary for certain administrative modifications.



## Fiscal Constraint - Revisions

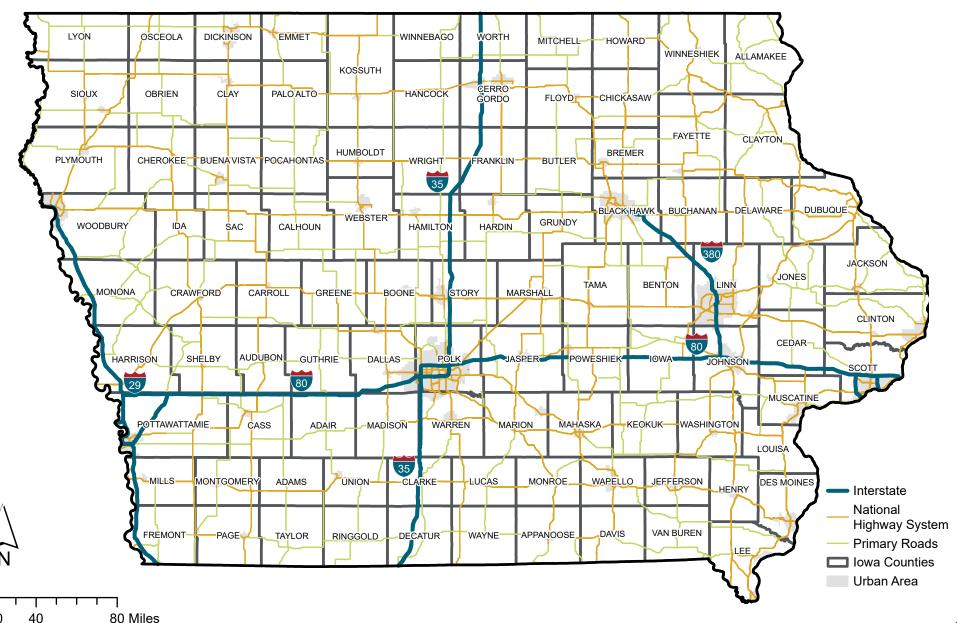
In order to maintain fiscal constraint of the STIP document most revisions to the STIP that add a new project or increases a project's federal aid amount will require that a corresponding change be made to another programming entry to ensure that the STIP remains fiscally constrained. This requirement pertains to both administrative modifications and amendments to the STIP and is the responsibility of local project sponsors and local planning agencies for locally administered federal aid project.



# FEDERAL HIGHWAY ADMINISTRATION PROGRAMS

# **Iowa Department of Transportation**

800 Lincoln Way, Ames, IA 50010 Phone: 515-239-1197 | www.iowadot.gov



# RPA 0 / Statewide

Project ID	Project Number	Approval Level		2025	2026	2027	2028	Totals
Sponsor	Location	<b>Letting Date</b>						
STIP ID	Work Codes							
CMAQ				·				
25540	STP-A-000T()22-00	FHWA Approved	Total		\$5,000,000	\$5,000,000	\$5,000,000	\$15,000,000
Iowa Department of	Iowa Clean Air Attainment Program		Federal Aid		\$4,000,000	\$4,000,000	\$4,000,000	\$12,000,000
Transportation	Miscellaneous		Regional					
			Swap					
CRP							'	
23405	CRP-000T()8P-00	FHWA Approved	Total	\$3,800,000	\$3,800,000	\$3,800,000	\$3,800,000	\$15,200,000
Iowa Department of	Bus Replacement: Large Urban and Rural Areas		Federal Aid	\$3,000,000	\$3,000,000	\$3,000,000	\$3,000,000	\$12,000,000
Transportation	Transit Investments		Regional					
25479			Swap					
ER				'			-	
15055	ER-000T()58-00	FHWA Approved	Total	\$157,362				\$157,362
Iowa Department of	Statewide Emergency Relief Program (Projects to		Federal Aid	\$157,362				\$157,362
Transportation 25482	be Determined) Miscellaneous	-	Regional					
25462	Miscellarieous		Swap					
Grant				·				
55015	HDP-000-T()3C-00	FHWA Approved	Total	\$30,950,000				\$30,950,000
Iowa Department of	Rebuilding Bridges: Building Blocks of Economic		Federal Aid	\$24,760,000				\$24,760,000
Transportation	and Community Progress		Regional					
25483	Bridge Replacement		Swap					
HSIP				<u>.                                      </u>			<u> </u>	
25371	HSIP-000T()2H-00	FHWA Approved	Total	\$2,000,000	\$2,000,000	\$2,000,000	\$2,000,000	\$8,000,000
Iowa Department of	Statewide Interstate Guardrail Repair		Federal Aid	\$1,800,000	\$1,800,000	\$1,800,000	\$1,800,000	\$7,200,000
Transportation 25484	Guardrail Repair		Regional					
25484			Swap					

Project ID	Project Number	Approval Level		2025	2026	2027	2028	Totals
Sponsor	Location	<b>Letting Date</b>						
STIP ID	Work Codes							
HSIP								
8109	HSIP-000T()2H-00	FHWA Approved	Total	\$500,000	\$500,000	\$500,000	\$500,000	\$2,000,000
Iowa Department of Transportation	Statewide Railroad Crossings		Federal Aid	\$450,000	\$450,000	\$450,000	\$450,000	\$1,800,000
25485	Miscellaneous		Regional					
23403	RRP-000T()48-00		Swap					
16	RRP-000T()48-00	FHWA Approved	Total	\$6,433,926	\$6,433,926	\$6,433,926	\$6,433,926	\$25,735,704
Iowa Department of Transportation	Railroad Highway Crossing and Surface Repair Programs		Federal Aid	\$5,790,534	\$5,790,534	\$5,790,534	\$5,790,534	\$23,162,136
25486	Pavement Rehab, Railroad Signals	_	Regional					
25460	Favernent Renab, Railload Signals		Swap					
15169	HSIP-000T()2H-00	FHWA Approved	Total		\$34,000,000	\$35,000,000	\$36,000,000	\$105,000,000
Iowa Department of Transportation	Statewide Safety Specific - Projects incl. centerline rumble strips, intersection		Federal Aid		\$30,600,000	\$31,500,000	\$32,400,000	\$94,500,000
Transportation	improvements, and pavement markings		Regional					
	Pave, Traffic Signals, Pavement Markings		Swap					
MISC								
13250	MISC-000T()XX-00	FHWA Approved	Total	\$2,500,000	\$2,500,000	\$2,500,000	\$2,500,000	\$10,000,000
Iowa Department of	Allocated Funds: Research, Tech, Min Bus,		Federal Aid	\$2,000,000	\$2,000,000	\$2,000,000	\$2,000,000	\$8,000,000
Transportation	Seatbelt, Use Tax, Inv, NCPD, Etc.	_	Regional					
25492	Miscellaneous		Swap					
54892	NEVI-000T()XX-00	FHWA Approved	Total	\$49,386,599	\$13,678,198	\$13,678,198	\$13,678,198	\$90,421,193
Iowa Department of	lowa National Electric Vehicle Infrastructure		Federal Aid	\$39,509,279	\$10,942,559	\$10,942,559	\$10,942,559	\$72,336,956
Transportation 25493	(NEVI) Program Implementation: Various Locations Statewide		Regional					
20 <del>4</del> 30	Miscellaneous	-	Swap					

Project ID	Project Number	Approval Level		2025	2026	2027	2028	Totals
Sponsor	Location	Letting Date						
STIP ID	Work Codes							
NHPP				<u> </u>	·			
16883	IM-000T()13-00	FHWA Approved	Total	\$1,800,000	\$1,800,000	\$1,800,000	\$1,800,000	\$7,200,000
Iowa Department of	Statewide Interstate Lighting		Federal Aid	\$1,620,000	\$1,620,000	\$1,620,000	\$1,620,000	\$6,480,000
Transportation	Lighting		Regional					
25494			Swap					
16884	IM-000T()13-00	FHWA Approved	Total	\$1,000,000	\$1,000,000	\$1,000,000	\$1,000,000	\$4,000,000
Iowa Department of	Statewide Interstate Signing		Federal Aid	\$900,000	\$900,000	\$900,000	\$900,000	\$3,600,000
Transportation	Traffic Signs		Regional					
25511			Swap					
55818	IM-000T()13-00	FHWA Approved	Total		\$15,000,000	\$15,000,000	\$15,000,000	\$45,000,000
Iowa Department of	Statewide Interstate Pavement Rehabilitation		Federal Aid		\$12,000,000	\$12,000,000	\$12,000,000	\$36,000,000
Transportation	Pavement Rehab		Regional					
			Swap					
13745	NHSX-000T()3H-00	FHWA Approved	Total		\$155,000,000	\$200,000,000	\$210,000,000	\$565,000,000
Iowa Department of	Non-Interstate Pavement Modernization		Federal Aid		\$94,000,000	\$130,000,000	\$138,000,000	\$362,000,000
Transportation	Pavement Rehab		Regional					
			Swap					
PRF								
38343	IMN-000T()0E-00	FHWA Approved	Total	\$9,500,000	\$9,500,000	\$14,500,000	\$14,500,000	\$48,000,000
Iowa Department of	Statewide Interstate Pavement Maintenance		Federal Aid					
Transportation	Pavement Rehab		Regional					
25512			Swap					
16885	NHSN-000T()2R-00	FHWA Approved	Total	\$9,800,000	\$9,900,000	\$10,000,000	\$10,100,000	\$39,800,000
Iowa Department of	Statewide Interstate Rest Area and Scale		Federal Aid					
Transportation	Contract Support and Building Repair		Regional					

Regional

Swap

25573

Rest Area Improvement

Project ID	Project Number	Approval	2025	2026	2027	2028	Totals
Sponsor	Location	Level					
STIP ID	Work Codes	Letting Date					
DDE							

#### PRF

52614	STPN-000T()2J-00	FHWA Approved	Total	\$5,750,000	\$5,750,000	\$5,750,000	\$5,750,000	\$23,000,000
lowa Department of	Statewide ITS		Federal Aid					
Transportation	Traffic Signs		Regional					
25574			Swap					
8114	STPN-000T()2J-00	FHWA Approved	Total	\$37,350,000	\$37,850,000	\$38,350,000	\$43,500,000	\$157,050,000
Iowa Department of	Statewide Contract Maintenance		Federal Aid					
Transportation	Miscellaneous		Regional					
25575			Swap					
8112	STPN-000T()2J-00	FHWA Approved	Total	\$6,000,000	\$6,000,000	\$6,000,000	\$6,000,000	\$24,000,000
Iowa Department of	Emergency - Contingency - U-STEP/C-STEP -		Federal Aid					
Transportation	TJ Reserve		Regional					
25583	Miscellaneous		Swap					
33936	STPN-000T()2J-00	FHWA Approved	Total	\$4,500,000	\$5,000,000	\$5,500,000	\$6,000,000	\$21,000,000
Iowa Department of	Americans With Disabilities Act		Federal Aid					
Transportation	Miscellaneous		Regional					
25584			Swap					
14	STPN-000T()2J-00	FHWA Approved	Total	\$2,250,000	\$2,500,000	\$2,500,000	\$2,500,000	\$9,750,000
Iowa Department of Transportation	Cooperative City/County/State Highway Research		Federal Aid					
25585	Miscellaneous		Regional Swap					
45526	STPN-000T()2J-00	FHWA Approved	Total	\$30,000,000	\$30,000,000	\$30,000,000	\$30,000,000	\$120,000,000
Iowa Department of	Post Letting Project Cost		Federal Aid					
Transportation	Miscellaneous		Regional					
25586			Swap					
3	STPN-000T()2J-00	FHWA Approved	Total	\$64,000,000	\$64,000,000	\$64,000,000	\$64,000,000	\$256,000,000
Iowa Department of	Statewide Consultant Services		Federal Aid					
Transportation	Outside Services Engineering		Regional					
25587			Swap					

Project ID	Project Number	Approval Level		2025	2026	2027	2028	Totals
Sponsor	Location	Letting Date						
STIP ID	Work Codes							
PRF					<u>'</u>	<u> </u>	·	
13428	STPN-000T()2J-00	FHWA Approved	Total	\$2,500,000	\$2,500,000	\$2,500,000	\$2,500,000	\$10,000,000
Iowa Department of	Statewide Roadside Improvement		Federal Aid					
Transportation	Landscaping		Regional					
25607			Swap					
8113	STPN-000T()2J-00	FHWA Approved	Total	\$5,000,000	\$5,000,000	\$5,000,000	\$5,000,000	\$20,000,000
Iowa Department of	Statewide Traffic Control Devices and Signs		Federal Aid					
Transportation	Traffic Signs		Regional					
25609			Swap					
52793	STPN-000T()2J-00	FHWA Approved	Total	\$12,450,000	\$12,450,000	\$12,450,000	\$12,450,000	\$49,800,000
Iowa Department of	Statewide Operations		Federal Aid					
Transportation	Traffic Operations (other)		Regional					
25610			Swap					
54815	STPN-000T()2J-00	FHWA Approved	Total	\$15,000,000	\$15,000,000	\$15,000,000	\$15,000,000	\$60,000,000
Iowa Department of	Winter Operations Materials		Federal Aid					
Transportation	Miscellaneous		Regional					
25611			Swap					
55846	STPN-000T()2J-00	FHWA Approved	Total	\$1,500,000	\$1,500,000	\$1,500,000	\$1,500,000	\$6,000,000
Iowa Department of	Summer Infrastructure Rehabilitation Materials		Federal Aid					
Transportation	Miscellaneous		Regional					
25622			Swap					
55847	STPN-000T()2J-00	FHWA Approved	Total	\$5,700,000	\$7,700,000	\$7,700,000	\$7,700,000	\$28,800,000
Iowa Department of	Pavement Marking Materials		Federal Aid					
Transportation	Miscellaneous		Regional					
25623			Swap					
RTP		I	Спар					
52817	NRT-000T(281)9G-00	FHWA Approved	Total	\$280,000				\$280,000
Iowa State	Snowmobile Trail Grooming Equipment Purchase		Federal Aid	\$224,000				\$224,000
Snowmobile Association	(ISSA)		Regional					
25433	Ped/Bike Miscellaneous		Swap					
2J <del>4</del> JJ			mp					

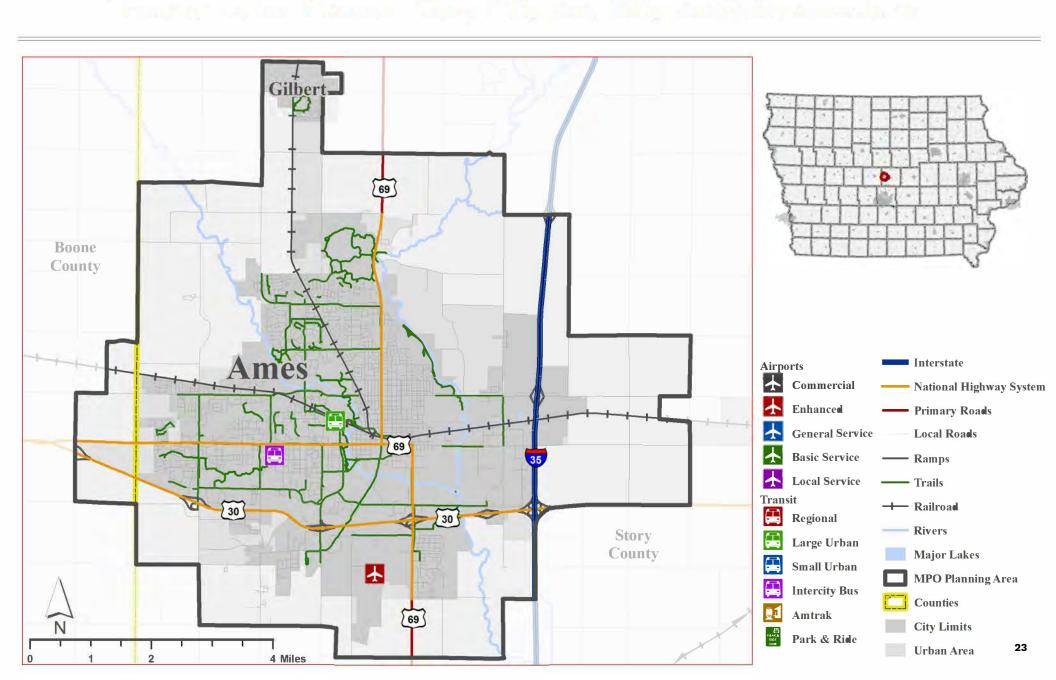
Project ID	Project Number	Approval Level		2025	2026	2027	2028	Totals
Sponsor	Location	Letting Date						
STIP ID	Work Codes							
RTP				·				
55791	NRT-000T(356)9G-00	FHWA Approved	Total	\$7,500				\$7,500
Iowa Department of	Support for FY2025 Iowa Bicycle Summit		Federal Aid	\$6,000				\$6,000
Transportation	Ped/Bike Miscellaneous		Regional					
25432			Swap					
40058	NRT-000T()9G-00	FHWA Approved	Total		\$1,717,704	\$1,717,704	\$1,717,704	\$5,153,112
Iowa Department of	Federal Recreational Trails Program		Federal Aid		\$1,374,000	\$1,374,000	\$1,374,000	\$4,122,000
Transportation	Miscellaneous		Regional					
			Swap					
SPR			-					
22190	SPR-000T()8H-00	FHWA Approved	Total	\$16,162,000	\$16,488,110	\$16,488,110	\$16,488,110	\$65,626,330
Iowa Department of	of SPR; Technology Transfer; DOT Co-op/Intern		Federal Aid	\$12,929,600	\$13,190,488	\$13,190,488	\$13,190,488	\$52,501,064
Transportation	Program; Management Systems. Snooper Trucks.		Regional					
25612	Miscellaneous		Swap					
STBG								
8119	STP-000T()2C-00	FHWA Approved	Total	\$360,000	\$360,000	\$360,000	\$360,000	\$1,440,000
Iowa Department of	Prevocational Training, OJTSS, and DBE Support		Federal Aid	\$288,000	\$288,000	\$288,000	\$288,000	\$1,152,000
Transportation	Services		Regional					
25616	Miscellaneous		Swap					
8252	STP-000T()2C-00	FHWA Approved	Total	\$1,300,000	\$1,300,000	\$1,300,000	\$1,300,000	\$5,200,000
Iowa Department of	Construction Industry Training Program		Federal Aid	\$1,040,000	\$1,040,000	\$1,040,000	\$1,040,000	\$4,160,000
Transportation	Miscellaneous		Regional					
25617			Swap					
54808	STP-000T()ST-00	FHWA Approved	Total	\$3,750,000	\$3,750,000	\$3,750,000	\$3,750,000	\$15,000,000
Iowa Department of	Iowa DOT Intern Program		Federal Aid	\$3,000,000	\$3,000,000	\$3,000,000	\$3,000,000	\$12,000,000
Transportation	Work Not Assigned		Regional					
25618			Swap					

Project ID	Project Number	Approval Level		2025	2026	2027	2028	Totals
Sponsor	Location	Letting Date						
STIP ID	Work Codes							
STBG								
54809	STP-000T()ST-00	FHWA Approved	Total	\$200,000	\$200,000	\$200,000	\$200,000	\$800,000
Iowa Department of	Snooper Truck Replacement		Federal Aid	\$160,000	\$160,000	\$160,000	\$160,000	\$640,000
Transportation	Work Not Assigned		Regional					
25620			Swap					
9662	TAP-R-000T()8T-00	FHWA Approved	Total	\$500,000	\$500,000	\$500,000	\$500,000	\$2,000,000
Iowa Department of	Scenic Byways Program		Federal Aid	\$400,000	\$400,000	\$400,000	\$400,000	\$1,600,000
Transportation	Miscellaneous		Regional					
25621			Swap					
SWAP-HSIP		'		-	'		'	
39497	HSIP-SWAP-000T()SJ-00	DOT Approved	Total		\$5,000,000	\$5,000,000	\$5,000,000	\$15,000,000
Iowa Department of	Statewide HSIP Local Program		Federal Aid					
Transportation	Miscellaneous		Regional					
			Swap		\$5,000,000	\$5,000,000	\$5,000,000	\$15,000,000
TAP		'		-	'		'	
50978	TAP-R-000T()8T-00	FHWA Approved	Total	\$322,635				\$322,635
Iowa Department of	Iowa Safe Routes to School Partnership		Federal Aid	\$258,108				\$258,108
Transportation	Miscellaneous		Regional					
25639			Swap					
DOT Note: Statewide	TAP	I						
25541	TAP-R-000T()8T-00	FHWA Approved	Total		\$6,250,000	\$6,250,000	\$6,250,000	\$18,750,000
Iowa Department of	Statewide Transportation Alternatives Program		Federal Aid		\$5,000,000	\$5,000,000	\$5,000,000	\$15,000,000
Transportation	Miscellaneous		Regional					
			Swap					

# Ames Area Metropolitan Planning Organization

515 Clark Avenue, P.O. Box 811, Ames, IA 50010

Phone: 515-239-5165 | www.cityofames.org



**2025 Transportation Improvement Program** To locate project in print listing:
1. Look under funding program - i.e Map key: o/ - Road or Bridge work Gilbert STBG, TAP, etc. 5186-5771 Funding program ("STBG") and TPMS ID number ("5771") 2. Locate county in which project sits
3. Find the TPMS number - e.g. "10238" Ames NHPP - 48634

# MPO 22 / AAMPO

Project ID	Project Number	Approval Level		2025	2026	2027	2028	Totals
Sponsor	Location	<b>Letting Date</b>						
STIP ID	Work Codes							
CMAQ								
53507	STP-A-0155(713)86-85	FHWA Approved	Total	\$1,901,600				\$1,901,600
Ames	In the city of Ames, Fourth Phase Deployment	3/18/2025	Federal Aid	\$1,521,280				\$1,521,280
25075	Ames Traffic Signal Master Plan		Regional					
	Traffic Signals		Swap					
CRP				<u>'</u>	·		<u>'</u>	
55529	CRP-0155()8P-85	FHWA Approved	Total		\$2,500,000			\$2,500,000
Ames	In the city of Ames, Fifth Phase Deployment Ames		Federal Aid		\$700,000			\$700,000
	Traffic Signal Master Plan		Regional		\$700,000			\$700,000
	Traffic Signals		Swap					
55530	CRP-0155()8P-85	FHWA Approved	Total			\$1,200,000		\$1,200,000
Ames	In the city of Ames, Sixth Phase Deployment		Federal Aid			\$235,000		\$235,000
	Ames Traffic Signal Master Plan		Regional			\$235,000		\$235,000
	Traffic Signals		Swap					
NHPP				'	'	'	'	
48634	NHSX-030()3H-85	FHWA Approved	Total		\$16,199,000	\$14,052,000	\$436,000	\$30,687,000
Iowa Department of	US 30: South Skunk River from S Duff Ave to S		Federal Aid		\$12,959,200	\$11,241,600	\$348,800	\$24,549,600
Transportation 25674	Dayton Ave in Ames		Regional					
25074	Grade and Pave, Bridge Replacement, Culvert New		Swap					
PL				<u>'</u>	·	·	<u>'</u>	
34214	RGPL-PA22(RTP)PL-85	FHWA Approved	Total	\$164,198	\$166,926	\$166,926	\$166,926	\$664,976
MPO 22 / AAMPO	Trans Planning		Federal Aid	\$131,358	\$133,541	\$133,541	\$133,541	\$531,981
25002	Trans Planning		Regional					
			Swap					

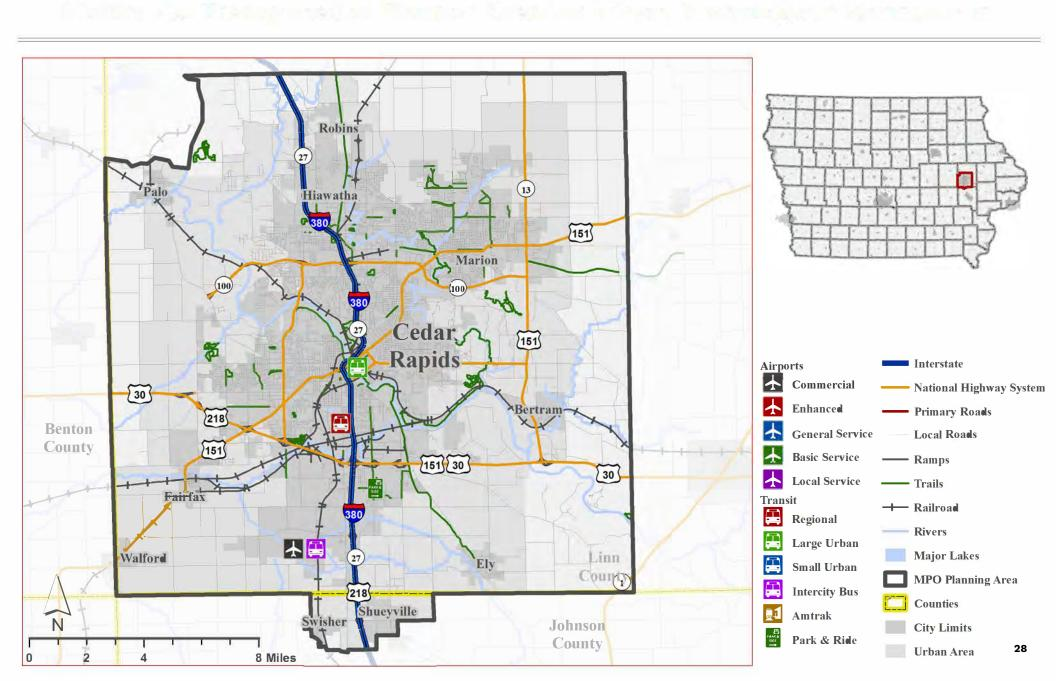
Project ID	Project Number	Approval Level		2025	2026	2027	2028	Totals
Sponsor	Location	Letting Date						
STIP ID	Work Codes							
PRF								
38248	NHSN-030()2R-85	FHWA Approved	Total	\$358,000				\$358,000
Iowa Department of Transportation	US 30: 0.5 mi E of I-35 to E of 590th Ave		Federal Aid					
25392	Erosion Control		Regional					
25392			Swap					
STBG								
52479	RGPL-PA22()ST-85	FHWA Approved	Total	\$187,500				\$187,500
MPO 22 / AAMPO	MPO Planning Activities: 2050 MTP, Transit System		Federal Aid	\$150,000				\$150,000
25058			Regional	\$150,000				\$150,000
	Trans Planning		Swap					
48396	RGTR-0155()ST-85	FHWA Approved	Total	\$850,000				\$850,000
MPO 22 / AAMPO	CyRide: Vehicle Replacement		Federal Aid	\$377,050				\$377,050
25038	Transit Investments		Regional	\$377,050				\$377,050
			Swap					
48397	STP-U-0155(712)70-85	FHWA Approved	Total	\$3,880,000				\$3,880,000
Ames	In the city of Ames, On S 16TH ST, from University	2/18/2025	Federal Aid	\$2,814,000				\$2,814,000
25039	Blvd to Apple Pl		Regional	\$2,814,000				\$2,814,000
	Pavement Widening		Swap					
53509	STP-U-0155(714)70-85	FHWA Approved	Total	\$2,362,500				\$2,362,500
Ames	In the city of Ames, On HYLAND AVE, from Lincoln	2/18/2025	Federal Aid	\$1,890,000				\$1,890,000
25076	Way 0.8 miles to Ontario St		Regional	\$1,890,000				\$1,890,000
	Grade and Pave		Swap					

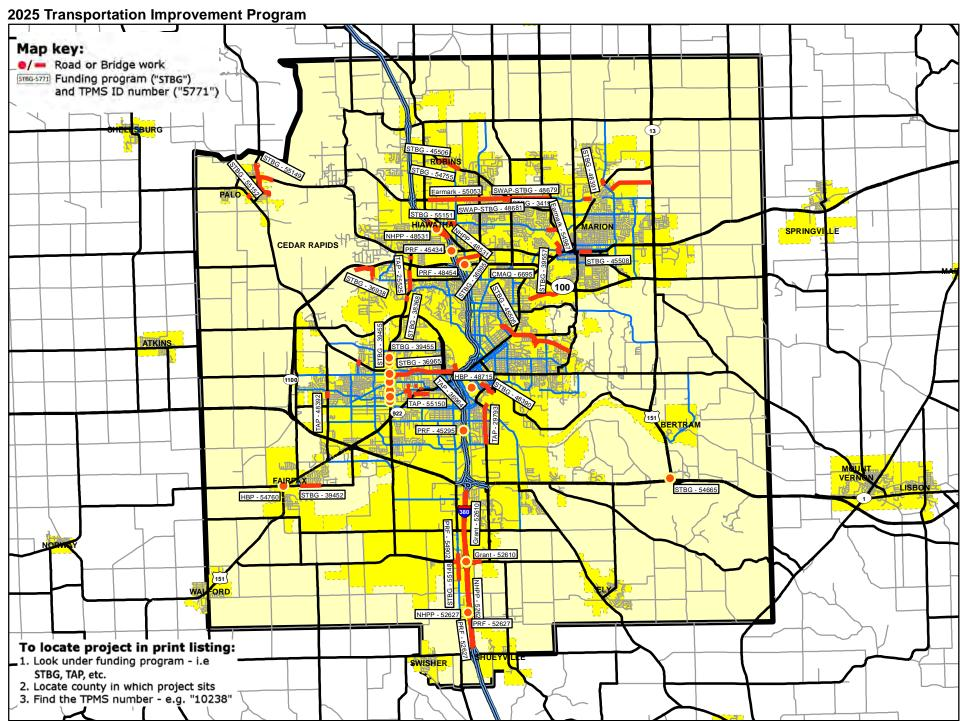
Project ID	Project Number	Approval Level		2025	2026	2027	2028	Totals
Sponsor	Location	Letting Date						
STIP ID	Work Codes	_						
STBG								
52480	RGTR-0155()ST-85	FHWA Approved	Total		\$908,960			\$908,960
MPO 22 / AAMPO	CyRide: Vehicle Replacement		Federal Aid		\$377,050			\$377,050
	Transit Investments		Regional		\$377,050			\$377,050
			Swap					
52481	STP-U-0155()70-85	FHWA Approved	Total		\$1,960,000			\$1,960,000
Ames	In the city of Ames, On Bloomington Rd, from		Federal Aid		\$1,400,000			\$1,400,000
	George Washington Carver Ave to Eisenhower Av		Regional		\$1,400,000			\$1,400,000
	Grade and Pave		Swap					
53499	RGTR-0155()ST-85	FHWA Approved	Total			\$1,061,228		\$1,061,228
MPO 22 / AAMPO	CyRide: Vehicle Replacement		Federal Aid			\$377,050		\$377,050
	Transit Investments		Regional			\$377,050		\$377,050
			Swap					
53508	STP-U-0155()70-85	FHWA Approved	Total			\$3,000,000		\$3,000,000
Ames	In the city of Ames, On E LINCOLN WAY, from S		Federal Aid			\$2,400,000		\$2,400,000
	Duff Ave 0.7 miles to S Skunk River		Regional			\$2,400,000		\$2,400,000
	Grade and Pave		Swap					
55531	RGTR-0155()ST-85	FHWA Approved	Total				\$1,303,222	\$1,303,222
MPO 22 / AAMPO	CyRide: Vehicle Replacement		Federal Aid				\$400,000	\$400,000
	Transit Investments		Regional				\$400,000	\$400,000
			Swap					
55532	STP-U-0155()70-85	FHWA Approved	Total				\$2,250,000	\$2,250,000
Ames	In the city of Ames, On DUFF AVE, from 6th St 0.5		Federal Aid				\$1,800,000	\$1,800,000
	mile to 13th St & E 13TH ST from Dayton Ave 0.2 mile to McCormick Ave		Regional				\$1,800,000	\$1,800,000
	Grade and Pave		Swap					
TAP	1	1						
52482	TAP-U-0155()8I-85	FHWA Approved	Total		\$650,000			\$650,000
Ames	In the city of Ames, Along S Dayton Ave, from Isaac		Federal Aid		\$520,000			\$520,000
	Newton Dr to E Lincoln Way		Regional		\$520,000			\$520,000
	Ped/Bike Grade & amp; Pave		Swap					

# **Corridor Metropolitan Planning Organization**

101 First Street SE, Cedar Rapids, IA 52401

Phone: 319-286-5041 | www.corridormpo.com





**MPO-23 - Corridor Metropolitan Planning Organization** 

# MPO 23 / CMPO

Project ID	Project Number	Approval Level		2025	2026	2027	2028	Totals
Sponsor	Location	<b>Letting Date</b>						
STIP ID	Work Codes							
CMAQ				·				
6695	STP-A-1187(652)22-57	FHWA Approved	Total	\$197,000				\$197,000
Cedar Rapids	In the City of Cedar Rapids, COLLINS RD: C AVE	1/21/2026	Federal Aid	\$157,000				\$157,000
25096	INTERSECTION		Regional					
	Pavement Widening		Swap					
PA Note: FA will be	used for advanced right-of-way acquisition.	1		'	<u> </u>	'	'	
DOT Note: Total gra	ant amount of \$1,400,000. \$1,243,078.57 already autnori	zed.						
CRP								
54774	CRP-PA23()8P-57	FHWA Approved	Total			\$1,269,000		\$1,269,000
MPO 23 / CMPO	2 Heavy Duty Buses (35-39 ft.) Replace buses 2145		Federal Aid			\$1,015,000		\$1,015,000
	& 2451		Regional			\$1,015,000		\$1,015,000
	Transit Investments		Swap					
PA Note: Replacing	buses: 2453, 2454	I.	•				l l	
54775	CRP-PA23()8P-57	FHWA Approved	Total			\$316,000		\$316,000
MPO 23 / CMPO	Medium Duty Bus (29-32 ft.) replace bus #2880		Federal Aid			\$252,000		\$252,000
	Transit Investments		Regional			\$252,000		\$252,000
			Swap					
PA Note: Replacing	bus: 2880		_				I	
55567	CRP-PA23()8P-57	FHWA Approved	Total				\$332,000	\$332,000
MPO 23 / CMPO	Replacing 30-foot medium-duty LIFTS bus		Federal Aid				\$265,000	\$265,000
	Transit Investments		Regional				\$265,000	\$265,000
			Swap					
PA Note: Replacing	bus: 2881			<u> </u>				
Earmark								
54987	HDP-4775(646)71-57	FHWA Approved	Total	\$8,750,000				\$8,750,000
Marion	In the city of Marion, Alburnett Road Extension	2/18/2025	Federal Aid	\$7,000,000				\$7,000,000
25171	Grade and Pave, Pavement Rehab, Bridge New,		Regional					
23171	Traffic Signals		regional					

Project ID	Project Number	Approval Level		2025	2026	2027	2028	Totals
Sponsor	Location	Letting Date						
STIP ID	Work Codes							
Earmark								
55053	HDP-PA23(001)71-57	FHWA Approved	Total	\$6,250,000				\$6,250,000
MPO 23 / CMPO	Tower Terrace Road Corridor (Phase 7		Federal Aid	\$5,000,000				\$5,000,000
25170	Improvements)	_	Regional					
	Right of Way, Preliminary Engineering		Swap					
НВР				<u>'</u>		'		
48715	BRM-1187(818)8N-57	FHWA Approved	Total	\$1,000,000				\$1,000,000
Cedar Rapids	In the city of Cedar Rapids, On 8TH AVE SW, Over	10/20/2026	Federal Aid	\$800,000				\$800,000
25111	CEDAR RIVER, S28 T83 R07		Regional					
	Bridge Replacement - Other		Swap	\$200,000				\$200,000
PA Note: Funding sp	olit: HBP-SWAP - \$200,000, HBP - \$800,000	<u>'</u>					'	
54760	BRM-2462(602)8N-57	FHWA Approved	Total	\$1,500,000				\$1,500,000
Fairfax	In the city of Fairfax, On FM E-66, Over Oscar	9/16/2025	Federal Aid	\$1,200,000				\$1,200,000
25087	Creek, S9 T82 R08	_	Regional					
	Bridge New		Swap	\$300,000				\$300,000
PA Note: Funding sp	olit: BHP-SWAP - \$1,200,000, HBP - \$300,000	<u>'</u>					'	
HSIP								
55643	IHSIPX-380()08-57	FHWA Approved	Total	\$460,000				\$460,000
Iowa Department of	I 380: In Cedar Rapids and Hiawatha, from US 30 to		Federal Aid	\$414,000				\$414,000
Transportation	Boyson Rd	_	Regional					
25398	Pave		Swan					

Swap

Project ID	Project Number	Approval Level		2025	2026	2027	2028	Totals
Sponsor	Location	Letting Date						
STIP ID	Work Codes							
NHPP				·				
48531	IM-380()13-57	FHWA Approved	Total	\$24,022,000				\$24,022,000
Iowa Department of	I 380: Boyson Rd Interchange in Hiawatha		Federal Aid	\$21,619,800				\$21,619,800
Transportation	Pave		Regional					
25396			Swap					
55690	NHSX-151()3H-57	FHWA Approved	Total	\$2,600,000				\$2,600,000
Iowa Department of	US 151: US 30 to Mt Vernon Rd (SB)		Federal Aid	\$2,080,000				\$2,080,000
Transportation	Pave		Regional					
25395			Swap					
55650	IMX-380()02-57	FHWA Approved	Total				\$12,919,000	\$12,919,000
Iowa Department of	I 380: 1.4 mi N of County Home Rd to 1.35 mi N of		Federal Aid				\$11,627,100	\$11,627,100
Transportation	Co Rd W36		Regional					
	Pave		Swap					
PL			-					
17107	RGPL-PA23()PL-57	FHWA Approved	Total	\$481,038	\$487,970	\$487,970	\$487,970	\$1,944,948
MPO 23 / CMPO	MPO: Planning Funds		Federal Aid	\$384,830	\$390,376	\$390,376	\$390,376	\$1,555,958
25019	Trans Planning		Regional					
			Swap					
PRF			-					
48454	BRFN-100()39-57	FHWA Approved	Total	\$1,416,000				\$1,416,000
Iowa Department of	IA 100: Center Point Rd 0.2 mi E of I-380		Federal Aid					
Transportation	Bridge Deck Overlay		Regional					
25397			Swap					

Project ID	Project Number	Approval Level		2025	2026	2027	2028	Totals
Sponsor	Location	Letting Date						
STIP ID	Work Codes							
PRF								
52627	IMN-380()0E-57	FHWA Approved	Total	\$4,523,000				\$4,523,000
Iowa Department of Transportation	I 380: Southbound Rest Area approx 1.4 mi N of Co Rd F12		Federal Aid					
25394	Pave, Lighting, Traffic Signs		Swap					
54902	STPN-1187()2J-57	FHWA Approved	Total	\$8,000,000				\$8,000,000
Cedar Rapids	In the city of Cedar Rapids, Rd Rehab & Traffic		Federal Aid					
25185	Signals on WRIGHT BROTHERS BLVD SW, 6th St SW, Earhart Ln SW		Regional					
	Pavement Rehab, Traffic Signals		Swap					
STBG					'	'	'	
36958	RGTR-PA23()ST-57	FHWA Approved	Total	\$394,000				\$394,000
MPO 23 / CMPO	In the City of Marion bus stop improvements located		Federal Aid	\$315,000				\$315,000
25018	on non-local roads.		Regional	\$315,000				\$315,000
	Transit Investments		Swap					
45503	RGTR-PA23()ST-57	FHWA Approved	Total	\$1,096,000				\$1,096,000
MPO 23 / CMPO	CR Transit Route 5 two Heavy-Duty (35' diesel) Bus		Federal Aid	\$876,000				\$876,000
25032	Replacements	FHWA Approved  Total  Federal A  Regional  Swap	Regional	\$876,000				\$876,000
	Transit Investments		Swap					
PA Note: Replacing b	us numbers 2451 and 2452					'		
45504	RGTR-PA23()ST-57	FHWA Approved	Total	\$273,000				\$273,000
MPO 23 / CMPO	Linn County LIFTS Bus 2024		Federal Aid	\$218,000				\$218,000
25033	Transit Investments		Regional	\$218,000				\$218,000
			Swap					
PA Note: Replacing b	us number 2876 Funding split: STBG - \$189,000, CRP -	\$29,000			'	'		
52346	STP-S-C057(166)5E-57	FHWA Approved	Total	\$1,658,600				\$1,658,600
Linn County	On Covington Rd at Stoney Point Rd/Rogers Rd	3/17/2026	Federal Aid	\$1,326,880				\$1,326,880
25455	intersection		Regional	\$1,326,880				\$1,326,880
	Grade and Pave		Swap					

Project ID	Project Number	Approval Level		2025	2026	2027	2028	Totals
Sponsor	Location	<b>Letting Date</b>						
STIP ID	Work Codes							
STBG				<u>'</u>				
34199	STP-U-1187(785)70-57	FHWA Approved	Total	\$2,303,000				\$2,303,000
Cedar Rapids	In the city of Cedar Rapids, On the proposed Tower	8/19/2025	Federal Aid	\$836,000				\$836,000
25099	Terrace rd, construct Tower Terrace from C Ave to Sumerset Ave		Regional	\$836,000				\$836,000
	Grade and Pave, Sanitary Sewer, Ped/Bike Grade & Samp; Pave		Swap					
36995	STP-U-1187(796)70-57	FHWA Approved	Total	\$2,093,000				\$2,093,000
Cedar Rapids	In the city of Cedar Rapids, from Council St NE alng	2/18/2025	Federal Aid	\$1,674,000				\$1,674,000
25097	railway to 51st St & the CVNT Trail near Hwy 100		Regional	\$1,674,000				\$1,674,000
	Ped/Bike ROW, Ped/Bike Grade & Drave, Ped/Bike Miscellaneous		Swap					
45505	TAP-U-1187()8I-57	FHWA Approved	Total	\$2,828,000				\$2,828,000
Cedar Rapids	In the city of Cedar Rapids, On Cottage Grove Ave		Federal Aid	\$1,207,000				\$1,207,000
25034	SE, from CeMar Trail SE to East Post Road  Ped/Rike ROW Ped/Rike Grade & Amp: Pave		Regional	\$1,207,000				\$1,207,000
	Ped/Bike ROW, Ped/Bike Grade & Drave		Swap					
36965	TAP-U-1187(801)8I-57	FHWA Approved	Total	\$2,052,000				\$2,052,000
Cedar Rapids	In the city of Cedar Rapids, Frm Midway Dr along	5/20/2025	Federal Aid	\$1,467,000				\$1,467,000
25095	Vinton Ditch to E Ave alg E Ave to Vinton Dth, to & alg F Ave to 13 St		Regional	\$1,467,000				\$1,467,000
	Ped/Bike Grade & Ped/Bike Structures		Swap					
39455	TAP-U-1187(823)8I-57	FHWA Approved	Total	\$554,000				\$554,000
Cedar Rapids	In the city of Cedar Rapids, Sidewalk, transit	11/21/2023	Federal Aid	\$325,000				\$325,000
25116	improvements west side of Edgewood Road NW from 12th Ave NW to O Ave NW		Regional	\$325,000				\$325,000
	Ped/Bike Grade & Drug Pave, Transit Investments		Swap					
39557	TAP-U-4775(639)8I-57	FHWA Approved	Total	\$2,938,000				\$2,938,000
Marion	In the city of Marion, From City Limits E under Hwy	1/22/2025	Federal Aid	\$2,350,000				\$2,350,000
25103	100 Bridge over Indian Creek to Grand Ave spur		Regional	\$2,350,000				\$2,350,000
	Ped/Bike ROW, Ped/Bike Grade & Drawe, Ped/Bike Structures		Swap					
48391	TAP-U-4775(645)8I-57	FHWA Approved	Total	\$1,421,000				\$1,421,000
Marion	In the city of Marion, Lucore Rd sidepath connection	8/19/2025	Federal Aid	\$706,000				\$706,000
25131	on E side, build ped bridge over Indian Creek, to Indian Creek Rd		Regional	\$706,000				\$706,000
	Ped/Bike Grade & Ped/Bike Structures	-	Swap					

Project ID	Project Number	Approval Level		2025	2026	2027	2028	Totals
Sponsor	Location	Letting Date						
STIP ID	Work Codes							
STBG				'	1	'	1	
55564	TAP-U-C057()8I-57	FHWA Approved	Total	\$1,600,000				\$1,600,000
Linn County	Along Hwy 100 from Covington Road to Cedar River		Federal Aid	\$1,280,000				\$1,280,000
Conservation Board	Ped/Bike Grade & Pave		Regional	\$1,280,000				\$1,280,000
25169			Swap					
PA Note: Funding spl	it: STBG - \$832,000, CRP - \$448,000	ı	-					
36938	TAP-U-C057(141)8I-57	FHWA Approved	Total	\$2,350,000				\$2,350,000
Linn County	42nd ST N along Preserve Ln to Rock Island	11/19/2024	Federal Aid	\$1,880,000				\$1,880,000
Conservation Board	Preserve along abandoned rail aprox 250' E of Cedar River		Regional	\$1,880,000				\$1,880,000
25108	Ped/Bike ROW, Ped/Bike Grade & Pave, Ped/Bike Structures		Swap					
PA Note: Funding spl	it: STBG - \$726,000, TAP - \$1,154,000				'			
48404	RGTR-PA23()ST-57	FHWA Approved	Total		\$287,000			\$287,000
MPO 23 / CMPO	Purchase 1 medium-duty 33' replacement ADA paratransit service bus.		Federal Aid		\$230,000			\$230,000
	Transit Investments		Regional		\$230,000			\$230,000
	Transic investments		Swap					
PA Note: Funding spl	it: STBG - \$148,000, CRP - \$82,000 Replace bus: 287	7						
48405	RGTR-PA23()ST-57	FHWA Approved	Total		\$1,151,000			\$1,151,000
MPO 23 / CMPO	CR Transit two Heavy-Duty (35' diesel) Bus Replacements		Federal Aid		\$872,000			\$872,000
	Transit Investments		Regional		\$872,000			\$872,000
	Transit investments		Swap					
PA Note: Funding spl	it: STBG - \$815,000, CRP - \$336,000 Replacing buses:	2445, 2442				·		
52744	RGTR-PA23()ST-57	FHWA Approved	Total		\$1,190,000			\$1,190,000
MPO 23 / CMPO	2 Heavy Duty Buses (35-39 ft.) Replace buses 2443		Federal Aid		\$966,000			\$966,000
	& 2444		Regional		\$966,000			\$966,000
	Transit Investments		Swap					
PA Note: Funding spl	it: STBG - \$892,000, CRP - \$74,000 Replacing buses:	2443, 2444						
52745	RGTR-PA23()ST-57	FHWA Approved	Total		\$301,000			\$301,000
MPO 23 / CMPO	Medium Duty Bus (29-32 ft.) replace bus #2879		Federal Aid		\$240,000			\$240,000
	Transit Investments		Regional		\$240,000			\$240,000
			Swap					
PA Note: Funding spl	it: STBG - \$172,000, CRP - \$68,000 Replace bus: 2879	I.						

Project ID	Project Number	Approval Level	2025	2026	2027	2028	Totals
Sponsor	Location	<b>Letting Date</b>					
STIP ID	Work Codes						

55148	STP-1187()2C-57	FHWA Approved	Total	\$4,209,000		\$4,209,000
Long Grove	In the city of Cedar Rapids, On 6TH ST SW		Federal Aid	\$3,367,000		\$3,367,000
	Between Capitol DR SW and Commerce Park DR SW		Regional	\$3,367,000		\$3,367,000
	PCC Pavement - Grade and Replace		Swap			
48390	TAP-U-1187(830)8I-57	FHWA Approved	Total	\$1,793,000		\$1,793,000
Cedar Rapids	In the city of Cedar Rapids, 0.80 miles of paved	3/18/2025	Federal Aid	\$1,434,000		\$1,434,000
	trail/sdwk between 7th Ave SE and Cedar River Trail along old RR grade		Regional	\$1,434,000		\$1,434,000
	Ped/Bike Grade & amp; Pave		Swap			
54665	BRF-151()38-57	FHWA Approved	Total		\$1,418,000	\$1,418,000
Iowa Department of	US 151: At the N US 30 Interchange (SB)		Federal Aid		\$1,134,400	\$1,134,400
Transportation	Bridge Deck Overlay		Regional			
			Swap			
55151	STP-U-3432(613)70-57	FHWA Approved	Total		\$1,593,000	\$1,593,000
Hiawatha	In the city of Hiawatha, On BOYSON RD between	9/16/2025	Federal Aid		\$1,274,000	\$1,274,000
	Hawkeye Drive and Robins Road		Regional		\$1,274,000	\$1,274,000
	PCC Pavement - Grade and Replace		Swap			
45508	STP-U-4775(643)70-57	FHWA Approved	Total		\$6,445,000	\$6,445,000
Marion	In the city of Marion, On 7th Ave, from 12th ST E to	12/15/2026	Federal Aid		\$4,929,000	\$4,929,000
	22nd St		Regional		\$4,929,000	\$4,929,000
	PCC Pavement - Replace		Swap			
55152	STP-U-5887(601)70-57	FHWA Approved	Total		\$330,000	\$330,000
Palo	In the city of Palo, Bridges on 1ST ST and	11/16/2027	Federal Aid		\$264,000	\$264,000
	Covington RD		Regional		\$264,000	\$264,000
	Bridge Rehabilitation		Swap			

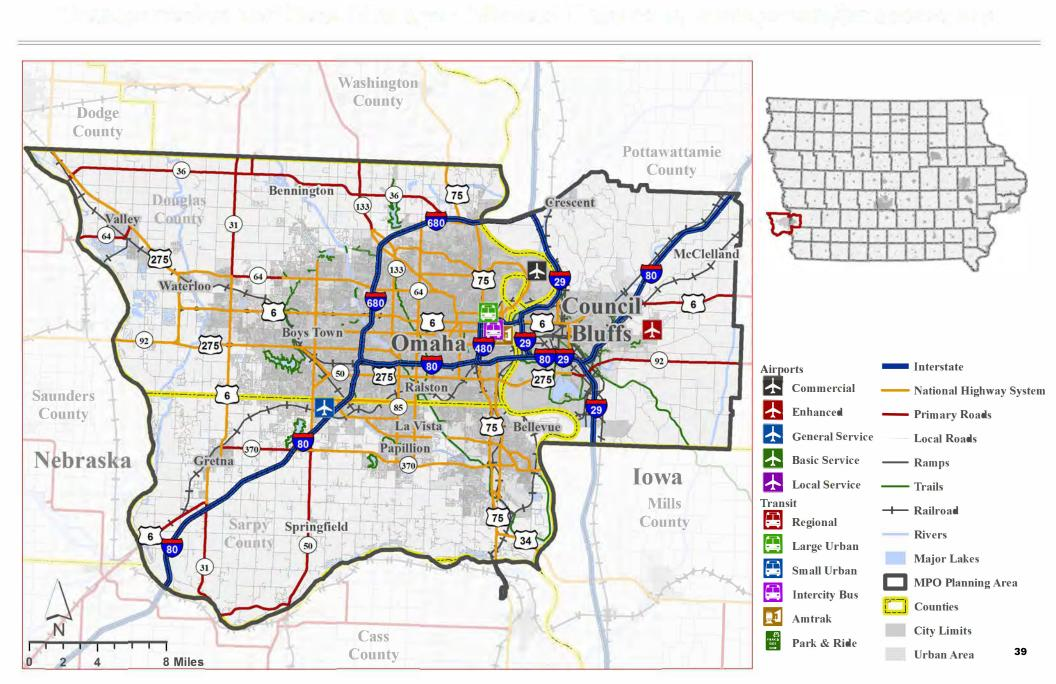
Project ID	Project Number	Approval Level		2025	2026	2027	2028	Totals
Sponsor	Location	Letting Date						
STIP ID	Work Codes	_						
STBG					1	1		
55149	TAP-U-5887()8I-57	FHWA Approved	Total			\$2,957,000		\$2,957,000
Palo	In the city of Palo, S Palo Marsh Rd frm Marsh		Federal Aid			\$2,366,000		\$2,366,000
	Prkng to Blairs Ferry RD, E on Blairs Ferry RD, S thrgh Palo		Regional			\$2,366,000		\$2,366,000
	Ped/Bike Grade & Dave, Ped/Bike Structures		Swap					
55566	RGTR-PA23()ST-57	FHWA Approved	Total				\$1,332,000	\$1,332,000
MPO 23 / CMPO	CR Transit two Heavy-Duty (35' diesel) Bus Replacements		Federal Aid				\$1,065,000	\$1,065,000
	Transit Investments		Regional				\$1,065,000	\$1,065,000
			Swap					
	plit: STBG - \$827,000, CRP - \$238,000 Replacing buses	1						
55563	STP-U-1187()27-57	FHWA Approved	Total				\$1,624,000	\$1,624,000
Cedar Rapids	In the city of Cedar Rapids, On 6TH AVE SW from 6th Ave SW to 1st Ave SW		Federal Aid				\$1,299,000 \$1,299,000	\$1,299,000 \$1,299,000
	PCC Pavement - Replace		Regional Swap				Ψ1,299,000	\$1,299,000
54755	STP-U-6520()70-57	FHWA Approved	Total				\$4,370,000	\$4,370,000
Robins	In the city of Robins, On WEST MAIN ST from Tullymore Dr to N Robinwood DR		Federal Aid				\$3,450,000	\$3,450,000
	PCC Pavement - Grade and Replace		Regional				\$3,450,000	\$3,450,000
	roc ravellient - Grade and Replace		Swap					
55565	TAP-U-1187()8I-57	FHWA Approved	Total				\$512,000	\$512,000
Cedar Rapids	In the city of Cedar Rapids, from City Limits to Tate		Federal Aid				\$412,000	\$412,000
	Cummins Park, Mt Trahsmore, and 42nd St to Blairs Ferry		Regional				\$412,000	\$412,000
	Ped/Bike Paving		Swap					
45506	TAP-U-6520()8I-57	FHWA Approved	Total				\$1,075,000	\$1,075,000
Robins	In the city of Robins, On W MAIN ST fr CV Nature		Federal Aid				\$860,000	\$860,000
	Trl to Tullymore Dr Ped/Bike Grading		Regional				\$860,000	\$860,000
	Tourbine ordaing		Swap					
PA Note: Project ha	as \$28,000 TAP and \$832,000 STBG							
TAP								
55150	TAP-U-1187()8I-57	FHWA Approved	Total	\$637,000				\$637,000
Cedar Rapids	dar Rapids In the city of Cedar Rapids, Sdwlk on Burch Ave, 1st		Federal Aid	\$419,000				\$419,000
25139	Ave SW, Cleveland St SW, 10th St SW, 10th Ave SW, 8th Ave SW		Regional	\$419,000				\$419,000
	PCC Sidewalk/Trail		Swap					

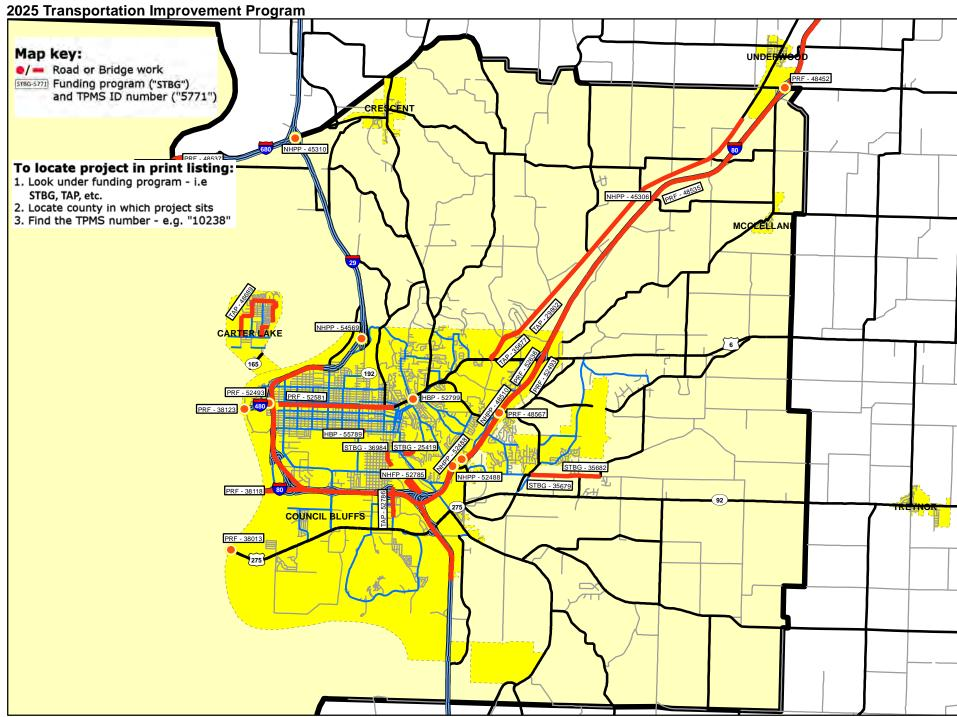
Project ID	Project Number	Approval Level		2025	2026	2027	2028	Totals
Sponsor	Location	<b>Letting Date</b>						
STIP ID	Work Codes							
TAP								
25525	TAP-U-1187(793)8I-57	FHWA Approved	Total	\$3,200,000				\$3,200,000
Cedar Rapids	In the city of Cedar Rapids, EDGEWOOD RD NE;	2/18/2025	Federal Aid	\$2,560,000				\$2,560,000
25098	Glass Rd NE to N Rvr Blvd NE; Crss Point Blvd NE to Twn Cntr Way NE		Regional	\$2,560,000				\$2,560,000
	Ped/Bike Grade & Ped/Bike Structures		Swap					
PA Note: Project h	as \$1,569,000 in STBG (was \$1,317,000 before \$160,000	added 1/2023 and	\$92,000 added 6/2	024) and \$991,00	0 in STBG-TAP			
36964	TAP-U-1187()8I-57	FHWA Approved	Total				\$2,262,000	\$2,262,000
Cedar Rapids	In the city of Cedar Rapids, F Ave NW from 13th St		Federal Aid				\$1,800,000	\$1,800,000
	NW to the Cedar River; Along the River N to I Ave NW & S to 1st Ave W		Regional				\$1,800,000	\$1,800,000
	Ped/Bike Grade & Pave		Swap					
PA Note: Project in	ncludes TAP \$56K and STBG \$1,744K							

## **Metropolitan Area Planning Agency**

2222 Cuming Street, Omaha, NE 68102

Phone: 402-444-6866 | www.mapacog.org





## MPO 24 / MAPA

Project ID	Project Number	Approval Level		2025	2026	2027	2028	Totals
Sponsor	Location	Letting Date						
STIP ID	Work Codes							
HBP								
55789	BRM-1642(689)8N-78	FHWA Approved	Total	\$1,500,000				\$1,500,000
Council Bluffs	In the city of Council Bluffs, On 9TH AVE, Over	2/18/2025	Federal Aid	\$1,500,000				\$1,500,000
25657	Indian Creek		Regional					
			Swap					
NHPP								
55703	IMX-029()02-78	FHWA Approved	Total		\$2,800,000			\$2,800,000
Iowa Department of	I 29: S of IA 192 to 0.74 mi N of 235th St – Various		Federal Aid		\$2,520,000			\$2,520,000
Transportation	Locations		Regional					
	Pave		Swap					
48510	IMX-080()02-78	FHWA Approved	Total		\$2,272,000			\$2,272,000
Iowa Department of	I 80: US 6 to 2.2 mi E of US 6		Federal Aid		\$2,044,800			\$2,044,800
Transportation	Pavement Rehab		Regional					
			Swap					
54569	IMX-029()02-78	FHWA Approved	Total			\$6,992,000		\$6,992,000
Iowa Department of	I 29: At the IA 192 Interchange in Council Bluffs		Federal Aid			\$6,292,800		\$6,292,800
Transportation	(NB)		Regional					
	Pave		Swap					
55736	IMX-029()02-78	FHWA Approved	Total				\$2,280,000	\$2,280,000
Iowa Department of	I 29: 0.6 mi N of NCL Council Bluffs to 1.1 mi S of		Federal Aid				\$2,052,000	\$2,052,000
Transportation	I-680 (SB)		Regional					
	Pave		Swap					
55737	IMX-029()02-78	FHWA Approved	Total				\$4,667,000	\$4,667,000
Iowa Department of	I 29: 0.9 mi S of Co Rd L19 to S of I-880 (SB)		Federal Aid				\$4,200,300	\$4,200,300
Transportation	Pave		Regional					
			Swap					

Project ID	Project Number	Approval Level		2025	2026	2027	2028	Totals
Sponsor	Location	Letting Date						
STIP ID	Work Codes							
PL								
29733	RGPL-PA24()PL-78	FHWA Approved	Total	\$180,218	\$180,218	\$180,218	\$180,218	\$720,872
MPO 24 / MAPA	UZA of Pottawattamie County including the City of		Federal Aid	\$144,174	\$144,174	\$144,174	\$144,174	\$576,696
25003	Council Bluffs		Regional					
	Trans Planning		Swap					
PRF				·				
38013	BRFN-275()39-78	FHWA Approved	Total	\$57,000	\$57,000	\$57,000	\$57,000	\$228,000
Iowa Department of Transportation	US 275: Missouri River in Council Bluffs (State Share)		Federal Aid					
25351	Bridge Cleaning		Regional					
25551	Bridge Clearing		Swap					
52636	IMN-029()0E-78	FHWA Approved	Total	\$351,000				\$351,000
Iowa Department of Transportation	l 29: I-29/80/480 Interstates In Council Bluffs (CBIS) State Share		Federal Aid					
25418	Traffic Signs		Regional					
	-		Swap					
52488	IMN-029()0E-78	FHWA Approved	Total	\$727,000	\$276,000			\$1,003,000
Iowa Department of Transportation	I 29: Madison Ave Interchange in Council Bluffs		Federal Aid					
25420	Bridge Painting, Landscaping		Regional					
25420			Swap					
48452	IMN-080()0E-78	FHWA Approved	Total	\$924,000				\$924,000
Iowa Department of	I 80: Co Rd G30 Interchange		Federal Aid					
Transportation	Bridge Deck Overlay		Regional					
25416			Swap					
48567	IMN-080()0E-78	FHWA Approved	Total	\$1,030,000				\$1,030,000
Iowa Department of	I 80: McPherson Ave 1.6 mi W of US 6 (WB)		Federal Aid					
Transportation	Bridge Deck Overlay	•	Regional					
25417			Swap					

Project ID	Project Number	Approval Level	2025	2026	2027	2028	Totals
Sponsor	Location	<b>Letting Date</b>					
STIP ID	Work Codes						

38118	IMN-080()0E-78	FHWA Approved	Total	\$42,000	\$42,000	\$42,000	\$42,000	\$168,000
Iowa Department of	I 80: Missouri River in Council Bluffs (State Share)		Federal Aid					
Transportation	Bridge Cleaning		Regional					
25419			Swap					
55732	IMN-080()0E-78	FHWA Approved	Total	\$700,000				\$700,000
Iowa Department of	I 80: US 6 Interchange		Federal Aid					
Transportation	Pave		Regional					
25423			Swap					
38123	IMN-480()0E-78	FHWA Approved	Total	\$30,000	\$30,000	\$30,000	\$30,000	\$120,000
Iowa Department of	I 480: Missouri River in Council Bluffs (State Share)		Federal Aid					
Transportation	Bridge Cleaning		Regional					
25421			Swap					
38124	IMN-680()0E-78	FHWA Approved	Total	\$48,000	\$48,000	\$48,000	\$48,000	\$192,000
Iowa Department of	I 680: Missouri River in Council Bluffs (State Share)		Federal Aid					
Transportation	Bridge Cleaning		Regional					
25422			Swap					
52581	STPN-006()2J-78	FHWA Approved	Total	\$5,000,000	\$5,000,000			\$10,000,000
Iowa Department of	US 6: 6th St to 0.22 mi E of I-80 in Council Bluffs		Federal Aid					
Transportation	Pavement Rehab		Regional					
25350			Swap					
48537	STPN-680()2J-78	FHWA Approved	Total	\$194,000				\$194,000
Iowa Department of	I 680: Missouri River 3.1 mi W of I-29		Federal Aid					
Transportation	Traffic Signs		Regional					
25349			Swap					
55733	IMN-680()0E-78	FHWA Approved	Total		\$1,530,000			\$1,530,000
Iowa Department of	I 680: Missouri River 3.1 mi W of I-29 (EB/WB)		Federal Aid					
Transportation	Pave		Regional					
			Swap					

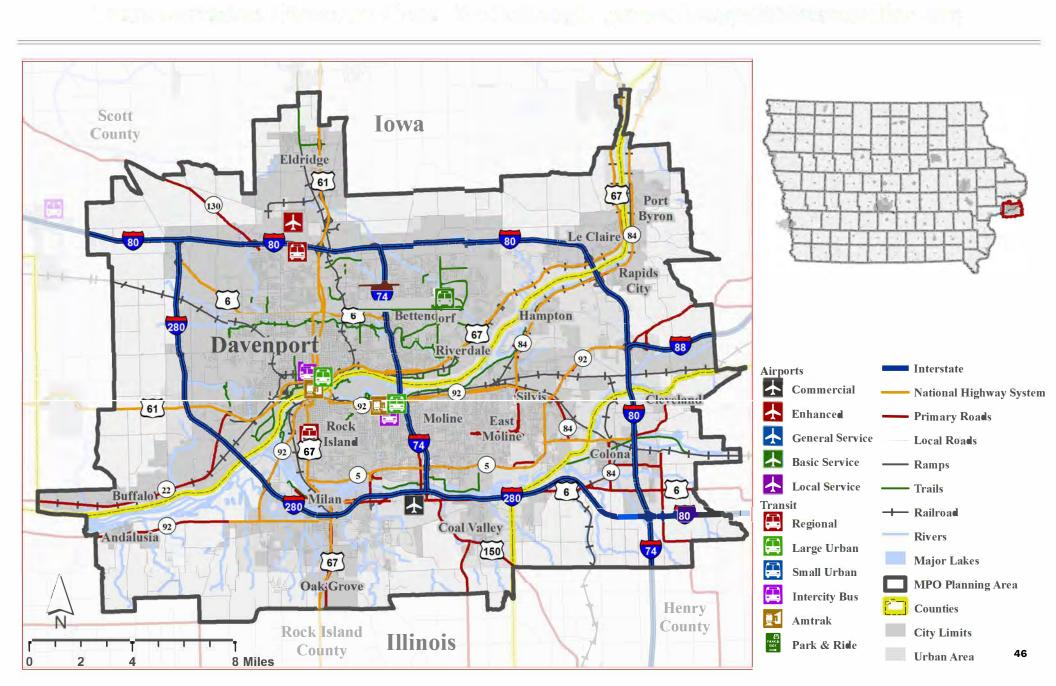
Project ID	Project Number	Approval Level		2025	2026	2027	2028	Totals
Sponsor	Location	Letting Date						
STIP ID	Work Codes							
STBG								
55865	RGPL-1642()ST-78	FHWA Approved	Total	\$437,500				\$437,500
MPO 24 / MAPA	In the city of Council Bluffs, A PEL study covering		Federal Aid	\$350,000				\$350,000
25648	the area shown on the map.		Regional	\$350,000				\$350,000
			Swap					
25419	STP-U-1642(690)70-78	FHWA Approved	Total	\$3,006,000				\$3,006,000
Council Bluffs	In the city of Council Bluffs, On W Graham Ave,	1/22/2025	Federal Aid	\$2,405,000				\$2,405,000
25035	from High Street to Fairmount Ave		Regional	\$2,405,000				\$2,405,000
	Grade and Pave, Sanitary Sewer		Swap					
36984	STP-U-1642()27-78	FHWA Approved	Total			\$5,660,000		\$5,660,000
Council Bluffs	In the city of Council Bluffs, On Hwy 192, from 21st Avenue North 1972 Feet to 16th Avenue		Federal Aid			\$4,528,000		\$4,528,000
	Grade and Pave, Sanitary Sewer		Regional			\$4,528,000		\$4,528,000
	Grade and Fave, Samary Sewer		Swap					
34125	STP-1642()2C-78	FHWA Approved	Total				\$5,683,000	\$5,683,000
Council Bluffs	In the city of Council Bluffs, On N 16TH ST, from Avenue G 1 miles to Nash Blvd		Federal Aid				\$4,546,000	\$4,546,000
	Pavement Rehab, Sanitary Sewer		Regional				\$4,546,000	\$4,546,000
	T avenient Kenas, Santary Sewer		Swap					
TAP								
29802	TAP-T-C078(206)8V-78	FHWA Approved	Total	\$298,700				\$298,700
Pottawattamie	On Railroad Ave, from Kanesville Boulevard N to	7/15/2025	Federal Aid	\$238,700				\$238,700
County Conservation Board			Regional	\$238,700				\$238,700
25106	Ped/Bike ROW, Ped/Bike Grade & Dave		Swap					
52786	TAP-T-1642()8V-78	FHWA Approved	Total		\$100,000	\$901,690		\$1,001,690
Council Bluffs	In the city of Council Bluffs, On IA 192 N, Over WB		Federal Aid		\$90,000	\$721,350		\$811,350
	I-80 I-29		Regional		\$90,000	\$721,350		\$811,350
	Ped/Bike Grade & Development Pave, Ped/Bike		Swap					

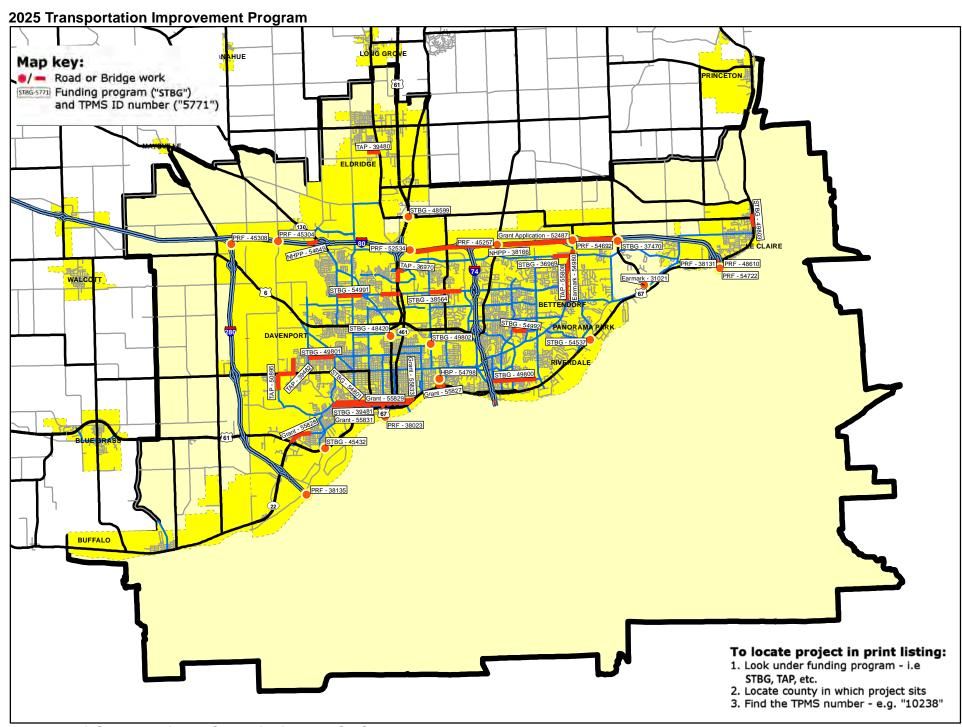
Project ID	Project Number	Approval Level		2025	2026	2027	2028	Totals
Sponsor	Location	Letting Date						
STIP ID	Work Codes							
TAP								
35677	TAP-T-1642(681)8V-78	FHWA Approved	Total		\$1,662,500			\$1,662,500
Council Bluffs	In the city of Council Bluffs, On Railroad Ave, from	11/18/2025	Federal Aid		\$1,330,000			\$1,330,000
	Kanesville Blvd N 1.03 Miles to Council Bluffs Corporate Limits		Regional		\$1,330,000			\$1,330,000
	Ped/Bike Grade & Drave		Swap					

## **Bi-State Regional Commission**

1504 Third Avenue, P.O. Box 3368, Rock Island, IL 61204-3368

Phone: 309-793-6300 | www.bistateonline.org





MPO-25 Bi-State Regional Commission -- BSRC

## MPO 25 / BSRC

Project ID	Project Number	Approval Level		2025	2026	2027	2028	Totals
Sponsor	Location	Letting Date						
STIP ID	Work Codes							
Earmark		<u>'</u>		<u>'</u>		'	'	
55810	HDP-4252(606)71-82	FHWA Approved	Total	\$7,683,000				\$7,683,000
Le Claire	In the city of Le Claire, Reconstruction of	8/19/2025	Federal Aid	\$3,000,000				\$3,000,000
25548	WISCONSIN ST, from Cody Road to 15th Street	_	Regional					
	PCC Pavement - Grade and Replace		Swap					
DOT Note: 2024 H	P CDS, DEMO ID: IA264							
Grant								
55910	HDP-1827()3C-82	FHWA Approved	Total	\$16,399,250				\$16,399,250
Davenport	In the city of Davenport, Protecting Access to		Federal Aid	\$13,119,400				\$13,119,400
25672	Riverfront Transportation	_	Regional					
	Flood Plain Mitigation		Swap					
НВР				'				
55806	BRM-1827()8N-82	FHWA Approved	Total	\$1,980,000				\$1,980,000
Davenport	In the city of Davenport, On EASTERN AVE, Over		Federal Aid	\$1,200,000				\$1,200,000
25546	GOOSE CREEK, S18 T78 R04E	_	Regional					
25546	GOOSE CREEK, S18 T78 R04E  Bridge Replacement	_	Regional Swap	\$300,000				\$300,000
25546 54798		FHWA Approved		\$300,000 \$2,000,000				\$300,000
54798	BROS-1827()8J-82 In the city of Davenport, On E 13TH ST, Over	FHWA Approved	Swap					
54798 Davenport	BROS-1827()8J-82 In the city of Davenport, On E 13TH ST, Over EAST 11TH STREET, S30 T78 R04E	FHWA Approved	Swap Total	\$2,000,000				\$2,000,000
	BROS-1827()8J-82 In the city of Davenport, On E 13TH ST, Over	FHWA Approved	Swap Total Federal Aid	\$2,000,000				\$2,000,000
54798 Davenport	BROS-1827()8J-82 In the city of Davenport, On E 13TH ST, Over EAST 11TH STREET, S30 T78 R04E	FHWA Approved	Swap Total Federal Aid Regional	\$2,000,000				\$2,000,000
54798 Davenport 25090	BROS-1827()8J-82 In the city of Davenport, On E 13TH ST, Over EAST 11TH STREET, S30 T78 R04E	FHWA Approved	Swap Total Federal Aid Regional	\$2,000,000			\$50,000,000	\$2,000,000
54798 Davenport 25090  NHPP 48610 Iowa Department o	Bridge Replacement  BROS-1827()8J-82 In the city of Davenport, On E 13TH ST, Over EAST 11TH STREET, S30 T78 R04E Bridge Replacement  IM-080()13-82		Swap Total Federal Aid Regional Swap	<b>\$2,000,000</b> \$1,500,000			<b>\$50,000,000</b> \$45,000,000	\$2,000,000 \$1,500,000
54798 Davenport 25090 NHPP	Bridge Replacement  BROS-1827()8J-82 In the city of Davenport, On E 13TH ST, Over EAST 11TH STREET, S30 T78 R04E Bridge Replacement  IM-080()13-82		Swap Total Federal Aid Regional Swap Total	\$2,000,000 \$1,500,000 \$10,000				\$2,000,000 \$1,500,000 \$50,010,000

Project ID	Project Number	Approval Level		2025	2026	2027	2028	Totals
Sponsor	Location	Letting Date						
STIP ID	Work Codes							
NHPP								
38166	IMX-080()02-82	FHWA Approved	Total	\$9,316,000				\$9,316,000
Iowa Department of Transportation	I 80: E of IA 130 in Davenport to Co Rd Z30 (EB)		Federal Aid	\$8,384,400				\$8,384,400
25320	Pavement Rehab		Regional					
			Swap					
52487	IM-NHS-080()03-82	FHWA Approved	Total		\$61,229,000		\$260,000	\$61,489,000
Iowa Department of Transportation	I 80: 1 mi W of Middle Rd to 1 mi E of Middle Rd in Bettendorf		Federal Aid		\$22,155,300		\$221,000	\$22,376,300
Transportation	Pave		Regional					
	Pave		Swap					
			Grant App		\$36,612,000			\$36,612,000
55632	IMX-074()02-82	FHWA Approved	Total				\$3,370,000	\$3,370,000
Iowa Department of Transportation	I 74: At the US 6 Interchange 2.6 mi E of I-80 (EB/WB)		Federal Aid				\$3,033,000	\$3,033,000
Tansportation	Pave		Regional					
	Pave		Swap					
PL								
16066	RGPL-PA25()PL-82	FHWA Approved	Total	\$383,404	\$387,367	\$387,367	\$387,367	\$1,545,505
MPO 25 / BSRC	Quad Cities Urbanized Area		Federal Aid	\$306,723	\$309,894	\$309,894	\$309,894	\$1,236,405
25023	Trans Planning		Regional					
			Swap					
PRF				-	<u> </u>			
38023	BRFN-067()39-82	FHWA Approved	Total	\$35,000	\$35,000	\$35,000	\$35,000	\$140,000
Iowa Department of	US 67: Mississippi River in Davenport (State		Federal Aid					
Transportation 25407	Share) Bridge Cleaning		Regional					

Swap

25407

Bridge Cleaning

Project ID	Project Number	Approval Level	2025	2026	2027	2028	Totals
Sponsor	Location	<b>Letting Date</b>					
STIP ID	Work Codes						

38129	IMN-074()0E-82	FHWA Approved	Total	\$75,000	\$75,000	\$75,000	\$75,000	\$300,000
Iowa Department of	I 74: Mississippi River in Bettendorf (State Share)		Federal Aid					
Transportation	Bridge Cleaning		Regional					
25411			Swap					
54681	IMN-074()0E-82	FHWA Approved	Total	\$732,000				\$732,000
Iowa Department of Transportation	I 74: Mississippi River in Bettendorf		Federal Aid					
25414	Pave		Regional					
25414			Swap					
55746	IMN-074()0E-82	FHWA Approved	Total	\$250,000				\$250,000
Iowa Department of	I 74: Not Yet Identified		Federal Aid					
Transportation 25415	Wetland Mitigation		Regional					
25415			Swap					
38131	IMN-080()0E-82	FHWA Approved	Total	\$100,000	\$100,000	\$100,000	\$100,000	\$400,000
Iowa Department of	I 80: Mississippi River in Le Claire (State Share)		Federal Aid					
Transportation	Bridge Cleaning		Regional					
25410			Swap					
54692	IMN-080()0E-82	FHWA Approved	Total	\$226,000				\$226,000
Iowa Department of	I 80: Mitigation - Middle Rd Interchange		Federal Aid					
Transportation	Pave		Regional					
25412			Swap					
38135	IMN-280()0E-82	FHWA Approved	Total	\$40,000	\$40,000	\$40,000	\$40,000	\$160,000
Iowa Department of	I 280: Mississippi River in Davenport (State Share)		Federal Aid					
Transportation	Bridge Cleaning		Regional					
25413			Swap					

Project ID	Project Number	Approval Level	2025	2026	2027	2028	Totals
Sponsor	Location	<b>Letting Date</b>					
STIP ID	Work Codes						
	·						

52534	IMN-080()0E-82	FHWA Approved	Total	\$4,719,0	0		\$4,719,000
Iowa Department of	I 80: IMRL RR 0.4 mi E of US 61		Federal Aid				
Transportation	Bridge Rehabilitation		Regional				
			Swap				
55747	NHSN-067()2R-82	FHWA Approved	Total			\$1,500,000	\$1,500,000
Iowa Department of	US 67: Approx 1.5 mi S of I-80 to N of 218th St		Federal Aid				
Transportation	Pave		Regional				
			Swap				

48420	BRF-461()38-82	FHWA Approved	Total	\$3,930,000	\$3,930,000
Iowa Department of Transportation	IA 461: Duck Creek 0.3 mi S of US 6 in Davenport (SB)		Federal Aid	\$3,144,000	\$3,144,000
· · · · · · · · · · · · · · · · · · ·	_   ` '		Regional		
25409	Bridge Replacement, Right of Way		Swap		
49800	STP-U-0587(645)70-82	FHWA Approved	Total	\$2,450,000	\$2,450,000
Bettendorf	In the city of Bettendorf, On Central Avenue, from	1/21/2026	Federal Aid	\$1,837,500	\$1,837,500
25069	14th Street E 1.44 miles to 150 ft. W of Pius Lane		Regional	\$1,837,500	\$1,837,500
	Grade and Pave		Swap		
49801	STP-U-1827()70-82	FHWA Approved	Total	\$3,709,676	\$3,709,676
Davenport	In the city of Davenport, On W Central Park		Federal Aid	\$2,782,257	\$2,782,257
25070	Avenue, from Lincoln Ave W .87 miles to Fairmount St		Regional	\$2,782,257	\$2,782,257
	Grade and Pave		Swap		
49802	STP-U-1827()70-82	FHWA Approved	Total	\$2,720,946	\$2,720,946
Davenport	In the city of Davenport, On EASTERN AVE, Over		Federal Aid	\$2,040,710	\$2,040,710
25071	DUCK CREEK, S19 T78 R04E		Regional	\$2,040,710	\$2,040,710
	Bridge Replacement		Swap		
49803	STP-U-4252(604)70-82	FHWA Approved	Total	\$5,016,125	\$5,016,125
Le Claire	In the city of Le Claire, On US 67, from Ewing St N	1/22/2025	Federal Aid	\$3,762,094	\$3,762,094
25128	to Chestnut St		Regional	\$3,762,094	\$3,762,094
	Grade and Pave, Landscaping, Lighting, PCC Sidewalk/Trail		Swap		

Project ID	Project Number	Approval Level	2025	2026	2027	2028	Totals
Sponsor	Location	<b>Letting Date</b>					
STIP ID	Work Codes						

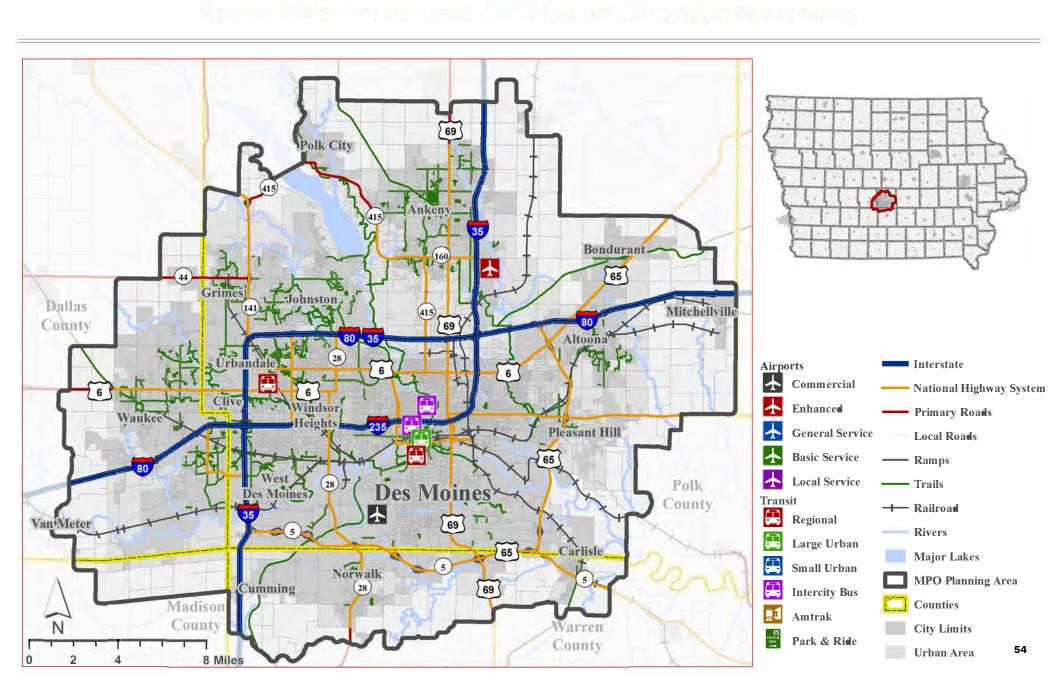
48599	BRF-061()38-82	FHWA Approved	Total	\$1,505,000			\$1,505,000
lowa Department of	US 61: 210th St 1.1 mi N of I-80 (Ramp)		Federal Aid	\$1,204,000			\$1,204,000
Transportation	Bridge Rehabilitation, Right of Way		Regional				
			Swap				
54992	STP-U-0587()70-82	FHWA Approved	Total	\$3,282,595			\$3,282,595
Bettendorf	In the city of Bettendorf, On MAPLECREST RD,		Federal Aid	\$2,013,467			\$2,013,467
	from 18th St to 29th St		Regional	\$2,013,467			\$2,013,467
	PCC Pavement - Grade and Replace		Swap				
54537	BRF-067()38-82	FHWA Approved	Total		\$1,092,000		\$1,092,000
Iowa Department of	US 67: Crow Creek 5.2 mi S of I-80 in Bettendorf		Federal Aid		\$873,600		\$873,600
Transportation	Pave		Regional				
			Swap				
54807	RGPL-PA25()ST-82	FHWA Approved	Total		\$77,000		\$77,000
MPO 25 / BSRC	Pavement Condition Data Collection for Iowa Quad Cites Urbanized Area		Federal Aid		\$77,000		\$77,000
	Pavement Planing		Regional		\$77,000		\$77,000
	r avenient rianning		Swap				
55686	BRF-061()38-82	FHWA Approved	Total			\$7,320,000	\$7,320,000
Iowa Department of	US 61: 210th St 1.1 mi N of I-80 (NB/SB)		Federal Aid			\$5,856,000	\$5,856,000
Transportation	Pave		Regional				
			Swap				
55685	BRF-061()38-82	FHWA Approved	Total			\$3,740,000	\$3,740,000
lowa Department of	US 61: DME RR 0.8 mi N of I-80 (NB/SB)		Federal Aid			\$2,992,000	\$2,992,000
Transportation	Pave		Regional				
			Swap				
54991	STP-U-1827()70-82	FHWA Approved	Total			\$10,991,428	\$10,991,428
Davenport	In the city of Davenport, On West 53rd, Brady St to		Federal Aid			\$8,133,657	\$8,133,657
	Welcome Way, Welcome Way to Candlelight Creek, NW Blvd to Pine St		Regional			\$8,133,657	\$8,133,657
	PCC Pavement - Grade and Replace		Swap				

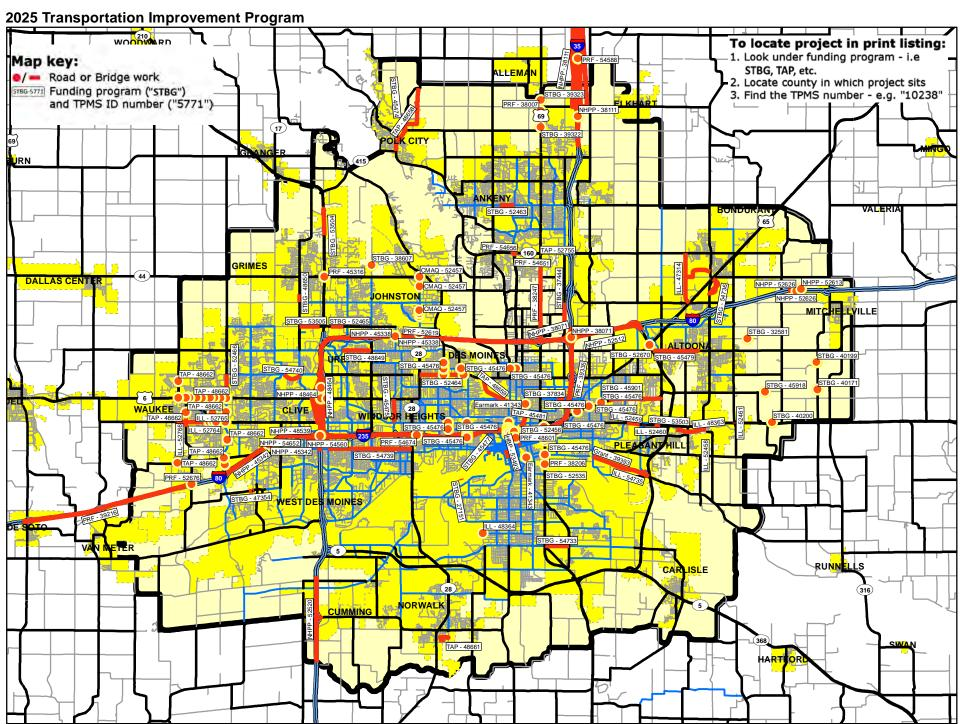
Project ID	Project Number	Approval Level		2025	2026	2027	2028	Totals
Sponsor	Location	Letting Date						
STIP ID	Work Codes							
TAP				<u> </u>	·	<u> </u>		
55809	TAP-R-4252()8T-82	FHWA Approved	Total	\$1,268,542				\$1,268,542
Le Claire	In the city of Le Claire, On US 67 N, from Eagle		Federal Aid	\$1,014,833				\$1,014,833
25547	Ridge Road to May Street		Regional					
	Ped/Bike Development		Swap					
PA Note: Statewi	ide TAP - \$1,014,833				· ·		-	
55808	TAP-U-0587()8I-82	FHWA Approved	Total	\$1,053,000				\$1,053,000
Bettendorf	In the city of Bettendorf, On MIDDLE RD, from		Federal Aid	\$526,500				\$526,500
25634	Hopewell to Forest Grove		Regional	\$526,500				\$526,500
	Ped/Bike Development		Swap					
50895	TAP-U-1827()8I-82	FHWA Approved	Total	\$692,937				\$692,937
Davenport	In the city of Davenport, On WISCONSIN AVE, from	5/20/2025	Federal Aid	\$554,350				\$554,350
25091	Locust Street S to 11th Street		Regional	\$554,350				\$554,350
	Ped/Bike Grade & Drave		Swap					
55814	TAP-R-4252()8T-82	FHWA Approved	Total		\$1,119,360			\$1,119,360
Le Claire	In the city of Le Claire, Pedestrian Trail and Bridge		Federal Aid		\$671,616			\$671,616
	on the West Side of 35th St, from 195th St to Wisconsin St		Regional		\$671,616			\$671,616
	Ped/Bike Development		Swap					
55816	TAP-U-1827()8I-82	FHWA Approved	Total				\$2,168,898	\$2,168,898
Davenport	In the city of Davenport, On Goosecreek Trail, from		Federal Aid				\$1,093,625	\$1,093,625
	Kimberly Rd to 39th St		Regional				\$1,093,625	\$1,093,625
	Ped/Bike Development		Swap					

# Des Moines Area Metropolitan Planning Organization

420 Watson Powell Jr. Parkway, Suite 200, Des Moines, IA 50309

Phone: 515-334-0075 | www.dmampo.org





MPO-26 - Des Moines Metropolitan Planning Organization -- DMAMPO

## MPO 26 / DMAMPO

Project ID	Project Number	Approval Level		2025	2026	2027	2028	Totals
Sponsor	Location	<b>Letting Date</b>						
STIP ID	Work Codes	-						
CMAQ								
52457	STP-A-3827(619)86-77	FHWA Approved	Total	\$776,840				\$776,840
Johnston	In the city of Johnston, Merle Hay Road Corridor	10/15/2024	Federal Aid	\$621,470				\$621,470
25628	Traffic Signal Improvements	-	Regional					
	Traffic Signals		Swap					
55795	STP-A-8260()22-77	FHWA Approved	Total	\$915,000				\$915,000
West Des Moines	In the city of West Des Moines, Traffic System		Federal Aid	\$732,000				\$732,000
25439	Vehicle Detection Improvement Project-Phase 3	_	Regional					
	Work Not Assigned		Swap					
55857	STP-A-PA26()86-77	FHWA Approved	Total	\$50,000				\$50,000
MPO 26 / DMAMPO	DART - Technology and Ridership Promotion		Federal Aid	\$40,000				\$40,000
25635	Work Not Assigned		Regional					
			Swap					
Earmark	1		-				ı	
53274	HDP-C077(227-II)6B-77	FHWA Approved	Total	\$20,000,000				\$20,000,000
Polk County	On NE Broadway Ave between HWY 69 & NE 22nd		Federal Aid	\$5,000,000				\$5,000,000
25498	Street	_	Regional					
	Pavement Rehab/Widen, RR Crossing		Swap					
Grant								
25169	HDP-1945(411)71-77	FHWA Approved	Total	\$58,000,000				\$58,000,000
Des Moines	In the city of Des Moines, SE Connector: From SE	1/22/2025	Federal Aid	\$45,284,000				\$45,284,000
25669	30th to US 65	_	Regional	\$11,284,000				\$11,284,000
	Pavement Rehab/Widen, Bridge New, Ped/Bike Miscellaneous		Swap					
DA Note: Deceived a	\$34 million INFRA grant		•					

Project ID	Project Number	Approval Level		2025	2026	2027	2028	Totals
Sponsor	Location	Letting Date						
STIP ID	Work Codes							
НВР								
53493	BRM-1945(869)8N-77	FHWA Approved	Total	\$1,500,000				\$1,500,000
Des Moines	In the city of Des Moines, SW 9TH ST over Cherry	1/22/2025	Federal Aid	\$1,200,000				\$1,200,000
25130	St, RR, MLK Parkway		Regional					
	Bridge Replacement		Swap	\$300,000				\$300,000
37251	BROS-C077()8J-77	FHWA Approved	Total		\$1,250,000			\$1,250,000
Polk County	On NE 162ND AVE, Over INDIAN CREEK, E Of NE		Federal Aid		\$1,250,000			\$1,250,000
	104TH ST		Regional					
	Bridge Replacement		Swap					
44946	BROS-C077(BR1271)5F-77	FHWA Approved	Total		\$450,000			\$450,000
Polk County	On NE 150TH AVE 0.25 MI W of NE 72 St,		Federal Aid		\$450,000			\$450,000
	Bridge Replacement		Regional					
			Swap					
54736	BRM-0747(616)8N-77	FHWA Approved	Total			\$19,525,000		\$19,525,000
Bondurant	In the city of Bondurant, On Grant St S, Highway 65	1/20/2027	Federal Aid			\$3,150,000		\$3,150,000
	south to approximately 1500 FT north of 32nd Street SW.		Regional			\$1,250,000		\$1,250,000
	Work Not Assigned		Swap			\$300,000		\$300,000
PA Note: Includes	s TAP, Statewide TAP, STBG. Also includes BRIC grant fur	nding.			-	<u> </u>	'	
53270	BROS-C077(BR 39)8J-77	FHWA Approved	Total			\$500,000		\$500,000
Polk County	On NW 166TH AVE, Over LITTLE CREEK, S5 T81		Federal Aid			\$500,000		\$500,000
	R25		Regional					
	Bridge Replacement		Swap					

Project ID	Project Number	Approval Level		2025	2026	2027	2028	Totals
Sponsor	Location	<b>Letting Date</b>						
STIP ID	Work Codes							
HSIP								
55709	HSIPX-415()3L-77	FHWA Approved	Total	\$2,400,000				\$2,400,000
Iowa Department of	IA 415: NW Beaver Drive Intersection		Federal Aid	\$2,160,000				\$2,160,000
Transportation	Pave		Regional					
25391			Swap					
ILL				·				
47314	ILL-0747()93-77	FHWA Approved	Total	\$26,988,205				\$26,988,205
Bondurant	In the city of Bondurant, extension of Grant St and		Federal Aid					
25047	10th St, widening of NE 64th St from NE 78th to S HWY 65		Regional					
	Grade and Pave, Pavement Widening, Bridge New, Ped/Bike Miscellaneous		Swap					
48363	ILL-6102()93-77	FHWA Approved	Total	\$6,215,200				\$6,215,200
Pleasant Hill	In the city of Pleasant Hill, design and construction		Federal Aid					
25048	of Martha L Miller Dr NE 60th to NE 70th		Regional					
	Grade and Pave, Outside Services Engineering		Swap					
52458	ILL-6102()93-77	FHWA Approved	Total	\$5,500,000				\$5,500,000
Pleasant Hill	In the city of Pleasant Hill, On SE 68TH ST		Federal Aid					
25056	Ped/Bike Structures		Regional					
			Swap					
52764	ILL-8177()93-25	FHWA Approved	Total	\$22,000,000				\$22,000,000
Waukee	In the city of Waukee, from Gray Ave to 2300 ft S of		Federal Aid					
25066	University Ave and from Warrior Ln to 10th St		Regional					
	Grade and Pave, Pave		Swap					
52765	ILL-8177()93-25	FHWA Approved	Total	\$8,000,000				\$8,000,000
Waukee	In the city of Waukee, On UNIVERSITY AVE		Federal Aid					
25067	Grade and Pave, Recreational Trail		Regional					
			Swap					
55862	ILL-8177()93-77	FHWA Approved	Total	\$3,700,000				\$3,700,000
Waukee	In the city of Waukee, on US HWY 6 at it's		Federal Aid					
25638	intersection with 10th Street/NW 10th Street		Regional					
	Work Not Assigned		Swap					

Project ID	Project Number	Approval Level		2025	2026	2027	2028	Totals
Sponsor	Location	Letting Date						
STIP ID	Work Codes							
ILL								
48364	ILL-DMIA()94-77	FHWA Approved	Total	\$14,299,058				\$14,299,058
Des Moines	In the Des Moines International Airport, the		Federal Aid					
International Airport 25049	second and third phases of Cowles Drive reconstruction		Regional					
25049	Grade and Pave, Ped/Bike Miscellaneous	-	Swap					
52459	ILL-6102()93-77	FHWA Approved	Total		\$2,000,000			\$2,000,000
Pleasant Hill	In the city of Pleasant Hill, On IA 163 E, Over		Federal Aid					
	FOUR MILE CREEK	-	Regional					
	Recreational Trail		Swap					
52460	ILL-6102()93-77	FHWA Approved	Total		\$900,000			\$900,000
Pleasant Hill	In the city of Pleasant Hill, pedestrian crossing at University Ave and Hickory Blvd		Federal Aid					
	Ped/Bike Miscellaneous	-	Regional					
	reu/bike iviiscellatieous		Swap					
52461	ILL-6102()93-77	FHWA Approved	Total		\$1,800,000			\$1,800,000
Pleasant Hill	In the city of Pleasant Hill, On NE 80TH ST		Federal Aid					
	Ped/Bike Miscellaneous		Regional					
			Swap					
52766	ILL-8177()93-25	FHWA Approved	Total		\$15,000,000			\$15,000,000
Waukee	In the city of Waukee, On 10TH ST, from		Federal Aid					
	University Ave to R22/Ute Ave Grade and Pave	-	Regional					
	Grade and Pave		Swap					
NHPP				'	'	'		
48464	IM-080()13-77	FHWA Approved	Total	\$80,062,000	\$31,474,000			\$111,536,000
Iowa Department of	I 80: University Ave to N of Douglas Ave		Federal Aid	\$72,055,800	\$28,326,600			\$100,382,400
Transportation	Grade and Pave, Bridge Replacement, Bridge	-	Regional					
25387	Widening		Swap					
DOT Note: Will use 2	2026 NHFP funds.		-					
52512	IM-NHS-035()03-77	FHWA Approved	Total	\$27,069,000	\$23,146,000	\$26,057,000	\$314,000	\$76,586,000
Iowa Department of	I 35: I-35/235 Interchange NE of Des Moines to		Federal Aid	\$23,008,650	\$19,674,100	\$22,148,450	\$266,900	\$65,098,100
Transportation	US 65 Grade and Pave, Pavement Rehab, Bridge	-	Regional					
25384	Replacement		Swap					

Project ID	Project Number	Approval Level		2025	2026	2027	2028	Totals
Sponsor	Location	<b>Letting Date</b>						
STIP ID	Work Codes							
NHPP								
54652	IMX-080-3()02-77	FHWA Approved	Total	\$2,401,703				\$2,401,703
Iowa Department of Transportation	I 80: EB I-80 Aux Lanes at W I-35/235 Interchange		Federal Aid	\$2,161,533				\$2,161,533
25664	PCC Pavement - Grade and New		Regional Swap					
45342	NHS-080()19-25	FHWA Approved	Total	\$20,397,862	\$24,232,000	\$195,000		\$44,824,862
Iowa Department of Transportation	I 80: W of Grand Prairie Pkwy to E of Jordan Creek Pkwy		Federal Aid	\$18,358,076	\$19,385,600	\$156,000		\$37,899,676
25390	Grade and Pave, Bridge Replacement, Traffic Signs		Regional Swap					
55769	NHSX-069()3H-77	FHWA Approved	Total	\$1,750,000				\$1,750,000
Iowa Department of	US 69: 1st Street to NE 18th Street in Ankeny		Federal Aid	\$1,400,000				\$1,400,000
Transportation	Pave		Regional					
25388			Swap					
54560	IM-035()13-77	FHWA Approved	Total		\$500,000	\$108,392,000	\$5,100,000	\$113,992,000
Iowa Department of Transportation	I 35: SW I-35/80/235 Interchange in West Des Moines		Federal Aid		\$450,000	\$35,757,000	\$4,590,000	\$40,797,000
·	Grade and Pave, Bridge New, Traffic Signs	-	Regional					
			Swap			\$68,662,000		\$68,662,000
			Grant App			\$00,002,000		\$00,002,000
DOT Note: Will use N	IHFP in 2027							
38111	IM-NHS-035()03-77	FHWA Approved	Total		\$53,499,000	\$1,246,000		\$54,745,000
Iowa Department of Transportation	I 35: N of NE 36th St in Ankeny to N of 315th St	_	Federal Aid		\$45,474,150	\$1,059,100		\$46,533,250
Transportation	Grade and Pave, Erosion Control, Traffic Signs		Regional					
			Swap					
48539	IMX-080()02-77	FHWA Approved	Total		\$835,000			\$835,000
Iowa Department of	I 80: WB I-80 Ramp at W I-35/235 Interchange		Federal Aid		\$751,500			\$751,500
Transportation	Grade and Pave		Regional					
			Swap					
52520	IM-NHS-035()03-91	FHWA Approved	Total			\$33,979,000		\$33,979,000
Iowa Department of	I 35: 1.8 miles S of Co Rd G14 to 0.25 mi N of		Federal Aid			\$28,882,150		\$28,882,150
Transportation	Adams St (NB)	_	Regional					
	Grade and Pave, Traffic Signs		Swap					

Project ID	Project Number	Approval Level		2025	2026	2027	2028	Totals
Sponsor	Location	<b>Letting Date</b>						
STIP ID	Work Codes							
NHPP								
52626	IMX-080()02-77	FHWA Approved	Total				\$382,000	\$382,000
Iowa Department of	180: Mitchellville Rest Area 1.4 mi W of Co Rd S27		Federal Aid				\$343,800	\$343,800
Transportation	(EB)		Regional					
	Pave		Swap					
PL							·	
38361	RGPL-PA26()PL-77	FHWA Approved	Total	\$1,266,138	\$1,308,803	\$1,308,803	\$1,308,803	\$5,192,547
MPO 26 / DMAMPO	MPO Planning Funding		Federal Aid	\$1,012,910	\$1,047,042	\$1,047,042	\$1,047,042	\$4,154,036
25009	Miscellaneous		Regional					
			Swap					
PRF				'				
54588	IMN-035()0E-77	FHWA Approved	Total	\$131,000				\$131,000
Iowa Department of	I 35: Mitigation for Polk - Story I-35		Federal Aid					
Transportation	Wetland Mitigation	•	Regional					
25383			Swap					
38071	IMN-035()0E-77	FHWA Approved	Total	\$465,000				\$465,000
Iowa Department of	I 35: I-80/235 Interchange NE Of Des Moines		Federal Aid					
Transportation	Erosion Control		Regional					
25386			Swap					
39335	IMN-235()0E-77	FHWA Approved	Total	\$125,000		\$137,000	\$250,000	\$512,000
Iowa Department of	I 235: SW I-35/80 Interchange to NE I-35/80		Federal Aid					
Transportation 25385	Interchange		Regional					
25305	Landscaping		Swap					
48601	IMN-235()0E-77	FHWA Approved	Total	\$2,140,000				\$2,140,000
Iowa Department of Transportation	I 235: E 6th St, E 9th St, E 12th St, and US 69 in Des Moines		Federal Aid					
25389	Bridge Painting		Regional Swap					
52676	IMN-080()0E-25	FHWA Approved	Total		\$1,408,000			\$1,408,000
Iowa Department of	I 80: Co Rd R22 (Ute Ave) Interchange		Federal Aid					
Transportation	Bridge Rehabilitation		Regional					
			Swap					

Project ID	Project Number	Approval Level	2025	2026	2027	2028	Totals
Sponsor	Location	<b>Letting Date</b>					
STIP ID	Work Codes						

38206	NHSN-069()2R-77	FHWA Approved	Total	\$47,000	\$1,760,000		\$1,807,000
Iowa Department of	US 69: DM River to N of Maury Ave in Des Moines		Federal Aid				
Transportation	(State Share)		Regional				
	Pavement Widening, Traffic Signals, Right of Way		Swap				
55637	IMN-080()0E-77	FHWA Approved	Total			\$5,125,000	\$5,125,000
Iowa Department of Transportation	I 80: Mitchellville Rest Area 1.4 mi W of Co Rd S27		Federal Aid				
Transportation	(EB)		Regional				
	Pave		Swap				

45512	RGPL-PA26()ST-00	FHWA Approved	Total	\$425,000				\$425,000
MPO 26 / DMAMPO	Pavement data collection		Federal Aid	\$340,000				\$340,000
25072	Miscellaneous		Regional	\$340,000				\$340,000
			Swap					
27146	RGPL-PA26()ST-77	FHWA Approved	Total	\$445,000	\$35,000			\$480,000
MPO 26 / DMAMPO	Multimodal planning activities to reduce SOV trips,		Federal Aid	\$355,000	\$28,000			\$383,000
25008	and maintaining mode choice for MPOs travel demand model		Regional	\$355,000	\$28,000			\$383,000
	Miscellaneous, Ped/Bike Miscellaneous, Transit Investments	-	Swap					
22143	RGTR-PA26()ST-00	FHWA Approved	Total	\$2,820,000	\$1,827,000	\$1,900,000	\$2,190,000	\$8,737,000
MPO 26 / DMAMPO	DART: Vehicle Purchase		Federal Aid	\$1,300,000	\$1,427,000	\$1,500,000	\$1,750,000	\$5,977,000
25063	Transit Investments		Regional	\$1,300,000	\$1,427,000	\$1,500,000	\$1,750,000	\$5,977,000
			Swap					
40174	STP-S-C077(186)5E-77	FHWA Approved	Total	\$750,000				\$750,000
Polk County	On SE 6TH AVE, from SE 92 St to SE Camp Dr.	3/18/2025	Federal Aid	\$460,000				\$460,000
25496	Pavement Rehab		Regional	\$460,000				\$460,000
			Swap					

Project ID	Project Number	Approval Level		2025	2026	2027	2028	Totals
Sponsor	Location	Letting Date						
STIP ID	Work Codes							
STBG								
25071	STD S C077(246) 7M 77	EHWA Approved	Total	\$550 000				<b>\$550,000</b>

35971	STP-S-C077(246)7M-77	FHWA Approved	Total	\$550,000	\$550,000
Polk County	On NE 38TH ST, Over DRAINAGE DITCH, S9 T80	3/18/2025	Federal Aid	\$350,000	\$350,000
25495	R23		Regional	\$350,000	\$350,000
	Bridge Replacement		Swap		
40199	STP-S-C077(247)7M-77	FHWA Approved	Total	\$1,000,000	\$1,000,000
Polk County	On NE DEVOTIE DR, Over CAMP CREEK, W of NE	2/18/2025	Federal Aid	\$550,000	\$550,000
25497	108TH ST		Regional	\$550,000	\$550,000
	Bridge Replacement		Swap		
52464	STP-U-1945()70-77	FHWA Approved	Total	\$10,500,000	\$10,500,000
Des Moines	In the city of Des Moines, On Douglas Avenue, from		Federal Aid	\$4,500,000	\$4,500,000
25057	Lower Beaver Road to Merle Hay Road		Regional	\$4,500,000	\$4,500,000
	Pavement Rehab		Swap		
37834	STP-U-1945(859)70-77	FHWA Approved	Total	\$6,600,000	\$6,600,000
Des Moines	In the city of Des Moines, Guthrie Avenue Viaduct	2/18/2025	Federal Aid	\$2,000,000	\$2,000,000
25102	Rehabilitation		Regional	\$2,000,000	\$2,000,000
	Pavement Rehab		Swap		
48651	STP-U-1945(877)70-77	FHWA Approved	Total	\$1,500,000	\$1,500,000
Des Moines	In the city of Des Moines, ITS Upgrade Phase 5	4/15/2025	Federal Aid	\$500,000	\$500,000
25044	Traffic Signals		Regional	\$500,000	\$500,000
			Swap		
48650	STP-U-3125(619)70-25	FHWA Approved	Total	\$7,040,000	\$7,040,000
Grimes	In the city of Grimes, S11th to 19th Street, SE 19th St	8/19/2025	Federal Aid	\$500,000	\$500,000
25043	from S James St to 200' west of Jacob St		Regional	\$500,000	\$500,000
	Pavement Rehab/Widen, Traffic Signals, Ped/Bike Grade & Drave		Swap		
55568	STP-U-6102(617)70-77	FHWA Approved	Total	\$1,777,000	\$1,777,000
Pleasant Hill	In the city of Pleasant Hill, In Pleasnant Hill, University	7/15/2025	Federal Aid	\$500,000	\$500,000
25174	Ave and Shadyview Blvd intersection improvements		Regional	\$500,000	\$500,000
	Work Not Assigned		Swap		

Project ID	Project Number	Approval Level	2025	2026	2027	2028	Totals
Sponsor	Location	<b>Letting Date</b>					
STIP ID	Work Codes						

45474	STP-U-6170(606)70-77	FHWA Approved	Total	\$2,226,651		\$2,226,	,651
Polk City	In the city of Polk City, On E NORTHSIDE DR, Over	2/18/2025	Federal Aid	\$1,164,651		\$1,164,	,651
25124	BIG CREEK, S36 T81 R25		Regional	\$1,164,651		\$1,164,	,651
	Pavement Rehab/Widen, Ped/Bike Grade & Description   Pave		Swap				
48649	STP-U-7875(654)70-77	FHWA Approved	Total	\$1,850,000		\$1,850,	,000
Urbandale	In the city of Urbandale, Meredith Dr from 86th to	1/22/2025	Federal Aid	\$500,000		\$500,	,000
25042	104th St		Regional	\$500,000		\$500,	,000
	Pavement Rehab, Ped/Bike Grade & Drave		Swap				
27151	TAP-T-1945()8V-77	FHWA Approved	Total	\$425,000		\$425,	,000
Des Moines	In the city of Des Moines, Bill Riley Trail Bridge,		Federal Aid	\$100,000		\$100,	,000
25013	Over Raccoon River		Regional	\$100,000		\$100,	,000
	Ped/Bike Structures		Swap				
52670	BRF-065()38-77	FHWA Approved	Total		\$1,813,000	\$1,813,	,000
Iowa Department of	US 65: US 6 Interchange 1.0 mi S of I-80		Federal Aid		\$1,450,400	\$1,450,	,400
Transportation	Bridge Deck Overlay		Regional				
			Swap				
39323	BRF-069()38-77	FHWA Approved	Total		\$2,156,000	\$2,156,	,000
Iowa Department of	US 69: Fourmile Creek 0.3 mi N of Co Rd F22		Federal Aid		\$1,724,800	\$1,724,	,800
Transportation	Bridge Replacement		Regional				
			Swap				
37444	STP-S-C077(233)5E-77	FHWA Approved	Total		\$3,700,000	\$3,700,	,000
Polk County	On NE 22nd St, from NE 54 Ave to NE 62 Ave	8/19/2025	Federal Aid		\$1,750,000	\$1,750,	,000
	Pavement Rehab/Widen		Regional		\$1,750,000	\$1,750,	,000
			Swap				
38607	STP-S-C077(245)7M-77	FHWA Approved	Total		\$1,455,000	\$1,455,	,000
Polk County	On NW 86 St, Over LITTLE BEAVER CREEK,	9/16/2025	Federal Aid		\$600,000	\$600,	,000
	approx. 0.50 MI N of NW 70TH AVE		Regional		\$600,000	\$600,	,000
	Bridge Replacement		Swap				

Project ID	Project Number	Approval Level	2025	2026	2027	2028	Totals
Sponsor	Location	<b>Letting Date</b>					
STIP ID	Work Codes						

40200	STP-S-C077(BR6721)7M-77	FHWA Approved	Total	\$1,450,000	\$1,450,000
Polk County	On NE 12TH AVE, Over MUD CREEK, approx. 0.50		Federal Aid	\$600,000	\$600,000
	Mi E of NE 88 ST		Regional	\$600,000	\$600,000
	Bridge Replacement		Swap		
53273	STP-S-C077(NE 112)5E-77	FHWA Approved	Total	\$625,000	\$625,000
Polk County	On NE 112 ST, from NE 134 AVE S to HWY 65		Federal Aid	\$500,000	\$500,000
	HMA Pavement - Replace		Regional	\$500,000	\$500,000
			Swap		
55841	STP-U-0132()70-77	FHWA Approved	Total	\$625,000	\$625,000
Altoona	In the city of Altoona, Eastern Polk County I-80		Federal Aid	\$250,000	\$250,000
	Interchange Planning & Environmental Linkages Study		Regional	\$250,000	\$250,000
	Work Not Assigned		Swap		
55576	STP-U-0132(628)70-77	FHWA Approved	Total	\$9,807,500	\$9,807,500
Altoona	In the city of Altoona, On Adventureland Drive, West	12/16/2025	Federal Aid	\$700,000	\$700,000
	of 17th Avenue NW to East of 5th Avenue NW		Regional	\$700,000	\$700,000
	Work Not Assigned		Swap		
52463	STP-U-0187(653)70-77	FHWA Approved	Total	\$8,250,000	\$8,250,000
Ankeny	In the city of Ankeny, West 1st Street from Greenwood Street to State Street	11/18/2025	Federal Aid	\$2,846,500	\$2,846,500
			Regional	\$2,846,500	\$2,846,500
	Pavement Rehab/Widen		Swap		
52455	STP-U-1945()70-77	FHWA Approved	Total	\$3,000,000	\$3,000,000
Des Moines	In the city of Des Moines, Intelligent transportation		Federal Aid	\$1,500,000	\$1,500,000
	systems upgrade, phase 6		Regional	\$1,500,000	\$1,500,000
	Traffic Signals		Swap		
52456	STP-U-1945()70-77	FHWA Approved	Total	\$4,000,000	\$4,000,000
Des Moines	In the city of Des Moines, University Ave bridge		Federal Aid	\$3,000,000	\$3,000,000
	rehabilitation over the Des Moines River		Regional	\$3,000,000	\$3,000,000
	Bridge Rehabilitation		Swap		

Project ID	Project Number	Approval Level	2025	2026	2027	2028	Totals
Sponsor	Location	<b>Letting Date</b>					
STIP ID	Work Codes						

52465	STP-U-3125()70-77	FHWA Approved	Total	\$5,191,000		\$5,191,000
Grimes	In the city of Grimes, SE Destination Drive to		Federal Aid	\$500,000		\$500,000
	Northpark Drive		Regional	\$500,000		\$500,000
	Pavement Rehab		Swap			
52466	STP-U-8177(627)70-25	FHWA Approved	Total	\$20,450,000		\$20,450,000
Waukee	In the city of Waukee, Reconstruction of the	1/21/2026	Federal Aid	\$1,350,000		\$1,350,000
	intersection of Alice's Road and Douglas Parkway Unknown Pavement - Replace, Pavement Widening		Regional	\$1,350,000		\$1,350,000
	Offiction Pavement - Replace, Pavement widening		Swap			
54739	STP-U-8260()70-77	FHWA Approved	Total	\$10,000,000		\$10,000,000
West Des Moines	In the city of West Des Moines, On Ashworth Road,		Federal Aid	\$4,501,500		\$4,501,500
	from 1st Street to 50th Street Grade and Pave		Regional	\$4,501,500		\$4,501,500
			Swap			
52535	BRF-069()38-77	FHWA Approved	Total		\$20,681,000	\$20,681,000
Iowa Department of Transportation	US 69: Des Moines River 1.4 mi S of I-235 in Des Moines		Federal Aid		\$16,544,800	\$16,544,800
Transportation	Bridge Replacement, Right of Way		Regional			
			Swap			
45918	STP-S-C077(BR6668)7M-77	FHWA Approved	Total		\$1,050,000	\$1,050,000
Polk County	On NE 27th Ave E of NE 88th St, Over MUD		Federal Aid		\$650,000	\$650,000
	CREEK, S28 T79 R22  Bridge Replacement		Regional		\$650,000	\$650,000
	Bridge Replacement		Swap			
45477	STP-U-1945()70-77	FHWA Approved	Total		\$8,000,000	\$8,000,000
Des Moines	In the city of Des Moines, On FLEUR DR, Over RACCOON AND RR, S8 T78 R24		Federal Aid		\$4,100,000	\$4,100,000
	Bridge Rehabilitation		Regional		\$4,100,000	\$4,100,000
	Bridge Rendomation		Swap			
54734	STP-U-1945()70-77	FHWA Approved	Total		\$2,000,000	\$2,000,000
Des Moines	In the city of Des Moines, Traffic Signal Timing		Federal Aid		\$1,000,000	\$1,000,000
	Phase 7		Regional		\$1,000,000	\$1,000,000
	ITS Infrastructure		Swap			

Project ID Sponsor	Project Number Location	Approval Level		2025	2026	2027	2028	Totals
		<b>Letting Date</b>						
STIP ID	Work Codes							
STBG								
54733	STP-U-1945(878)70-77	FHWA Approved	Total			\$10,600,000		\$10,600,000
Des Moines	In the city of Des Moines, East Army Post Road from Se 14th St to Indianola Ave	9/21/2027	Federal Aid			\$5,200,000		\$5,200,000
	Grade and Pave		Regional			\$5,200,000		\$5,200,000
53505	STP-U-3125()70-77	FHWA Approved	Swap Total			\$7,354,000		\$7,354,000
Grimes	In the city of Grimes, On SE 37thg St, S. James Street to SE Gateway Drive	Tittititiproved	Federal Aid			\$400,000		\$400,000
	Work Not Assigned		Regional Swap			\$400,000		\$400,000
53503	STP-U-6102()70-77	FHWA Approved	Total			\$1,163,000		\$1,163,000
Pleasant Hill	In the city of Pleasant Hill, University Ave and Sherrylynn Blvd Intersection Improvements		Federal Aid			\$500,000		\$500,000 \$500,000
	Work Not Assigned		Regional Swap			\$500,000		\$500,000
54740	STP-U-7875()70-77	FHWA Approved	Total			\$1,200,000		\$1,200,000
Urbandale	In the city of Urbandale, On Douglas Parkway, from 128th St to Timberline Creek		Federal Aid			\$500,000		\$500,000
	Work Not Assigned		Regional Swap			\$500,000		\$500,000
55843	STP-U-7875()70-77	FHWA Approved	Total			\$750,000		\$750,000
Urbandale	In the city of Urbandale, On Hickman Road, 100th Street to 111th Street		Federal Aid			\$400,000		\$400,000
	Ped/Bike Miscellaneous		Regional Swap			\$400,000		\$400,000
37250	STP-S-C077(BR1270)5A-77	FHWA Approved	Total				\$900,000	\$900,000
Polk County	On NE 150TH AVE, Over BRANCH, SKUNK RIVER, S13 T81 R23		Federal Aid				\$700,000	\$700,000
	Bridge Replacement		Regional Swap				\$700,000	\$700,000
55575	STP-U-0187()70-77	FHWA Approved	Total				\$16,850,000	\$16,850,000
Ankeny	In the city of Ankeny, On NE 18TH ST, NE Delaware		Federal Aid				\$250,000	\$250,000
	Ave to east of NE Frisk Dr Bridge New		Regional				\$250,000	\$250,000
	bridge ivew		Swan					

Swap

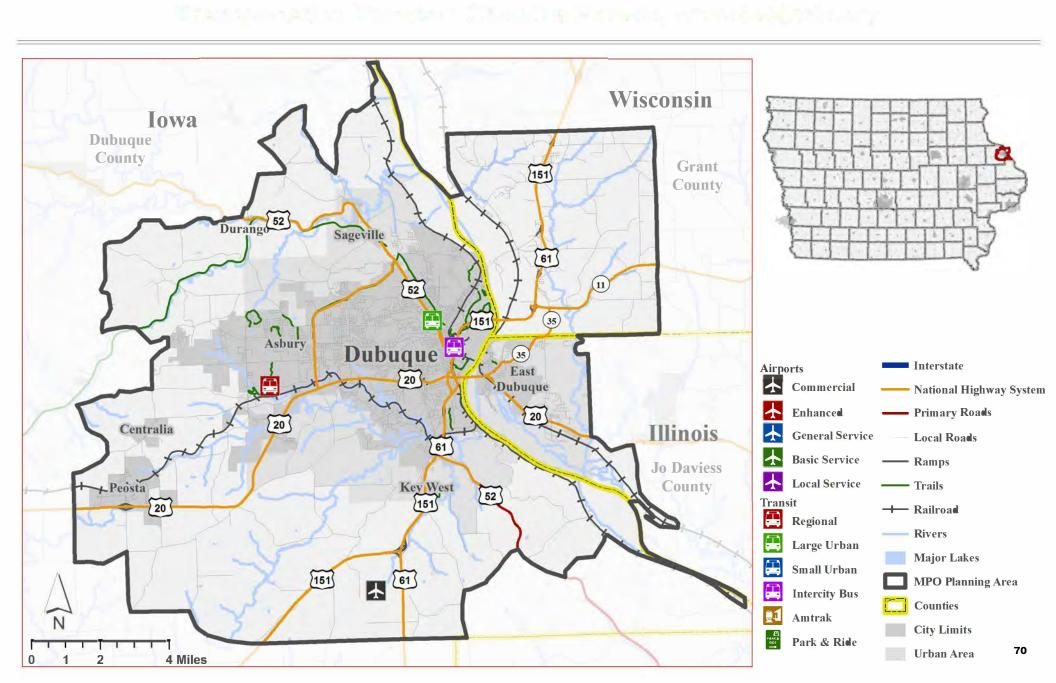
Project ID Sponsor STIP ID	Project Number Location	Approval Level		2025	2026	2027	2028	Totals
		Letting Date						
	Work Codes							
STBG								
55578	STP-U-1425()70-77	FHWA Approved	Total				\$9,700,000	\$9,700,000
Clive	In the city of Clive, On NE Alice's Road North of		Federal Aid				\$500,000	\$500,000
	Douglas Parkway to north of Berkshire Parkway		Regional				\$500,000	\$500,000
	Work Not Assigned		Swap					
55837	STP-U-1945()70-77	FHWA Approved	Total				\$12,500,000	\$12,500,000
Des Moines	In the city of Des Moines, Traffic Signal Timing		Federal Aid				\$1,000,000	\$1,000,000
	Phase 8		Regional				\$1,000,000	\$1,000,000
	ITS Infrastructure		Swap					
53504	STP-U-3827()70-77	FHWA Approved	Total				\$16,500,000	\$16,500,000
Johnston	In the city of Johnston, Towner Drive Interchange		Federal Aid				\$2,400,000	\$2,400,000
	Work Not Assigned		Regional				\$2,400,000	\$2,400,000
			Swap					
55842	STP-U-7875()70-77	FHWA Approved	Total				\$1,900,000	\$1,900,000
Urbandale	In the city of Urbandale, On 128TH ST - Hickman		Federal Aid				\$1,000,000	\$1,000,000
	Rd to Douglas Parkway		Regional				\$1,000,000	\$1,000,000
	Work Not Assigned		Swap					
55844	STP-U-8477()70-77	FHWA Approved	Total				\$17,685,700	\$17,685,700
Windsor Heights	In the city of Windsor Heights, On 73RD ST - Center		Federal Aid				\$700,000	\$700,000
	Street to University Avenue		Regional				\$700,000	\$700,000
	Work Not Assigned		Swap					
TAP		1	-	-				
45481	TAP-T-1945(866)8V-77	FHWA Approved	Total	\$1,565,000				\$1,565,000
Des Moines	In the city of Des Moines, from W River Dr to 2nd	11/19/2024	Federal Aid	\$1,000,000				\$1,000,000
25121	Ave, a multi-use trail along the Des Moines River		Regional	\$500,000				\$500,000
	Ped/Bike Grade & Ded/Bike Miscellaneous		Swap					
48661	TAP-T-5587(607)8V-77	FHWA Approved	Total	\$125,000				\$125,000
Norwalk	In the city of Norwalk, sidewalk infill gaps on Elm	5/19/2026	Federal Aid	\$100,000				\$100,000
25046	Ave, Lewis Ave, Main Street		Regional	\$100,000				\$100,000
	Ped/Bike Grade & Drave		Swap					

Project ID	Project Number	Approval Level		2025	2026	2027	2028	Totals
Sponsor	Location	<b>Letting Date</b>						
STIP ID	Work Codes							
TAP								
48658	TAP-T-C077()8V-77	FHWA Approved	Total	\$2,990,095				\$2,990,095
Polk County Conservation Board	In Polk County, a multiuse trail connection from Polk City to High Trestle Trail		Federal Aid	\$632,095				\$632,095
25045	Ped/Bike Grade & Dave, Ped/Bike		Regional	\$632,095				\$632,095
	Miscellaneous		Swap					
55894	TAP-U-6170()8I-77	FHWA Approved	Total	\$3,558,000				\$3,558,000
Polk City	In the city of Polk City, On S 3RD ST		Federal Aid	\$567,905				\$567,905
25659	Work Not Assigned		Regional	\$567,905				\$567,905
			Swap					
48659	TAP-T-1945(868)8V-77	FHWA Approved	Total		\$2,800,000			\$2,800,000
Des Moines	In the city of Des Moines, multiuse trail connection from Franklin to Inter-Urban and Trestle to Trestle Trail	11/18/2025	Federal Aid		\$1,600,000			\$1,600,000
			Regional		\$1,300,000			\$1,300,000
	Ped/Bike Grade & Ped/Bike Miscellaneous		Swap					
PA Note: Includes FR	T funding.							
52755	TAP-T-0187()8V-77	FHWA Approved	Total				\$4,100,000	\$4,100,000
Ankeny	In the city of Ankeny, On Oralabor Gateway Trail,		Federal Aid				\$1,720,000	\$1,720,000
	across Ankeny Boulevard intersection Ped/Bike Structures		Regional				\$1,720,000	\$1,720,000
			Swap					
55839	TAP-T-1945()8V-77	FHWA Approved	Total				\$1,000,000	\$1,000,000
Des Moines	In the city of Des Moines, On 6th Avenue -		Federal Aid				\$452,000	\$452,000
	Hickman Rd to Euclid Avenue Work Not Assigned		Regional				\$452,000	\$452,000
			Swap					

### **Dubuque Metropolitan Area Transportation Study**

7600 Commerce Park, Dubuque, IA 52002

Phone: 563-556-4166 | www.eciatrans.org



2025 Transportation Improvement Program To locate project in print listing: Map key: 1. Look under funding program - i.e STBG, TAP, etc. o/ - Road or Bridge work 2. Locate county in which project sits
3. Find the TPMS number - e.g. "10238" [518G-5771] Funding program ("STBG") and TPMS ID number ("5771") SHERRILL RICKARDSVILL STBG - 54705 TAP - 48403 DURANGO **DUBUQUE** PRF - 37926 STBG - 53030 CENTRALIA

MPO-27 - Dubuque Metropolitan Area Transportation Study -- DMATS

#### MPO 27 / DMATS

Project ID	Project Number	Approval Level		2025	2026	2027	2028	Totals
Sponsor	Location	Letting Date						
STIP ID	Work Codes							
CRP								
54890	CRP-2100()8P-31	FHWA Approved	Total	\$1,218,581	\$4,919			\$1,223,500
Dubuque	In the city of Dubuque, In the City of Dubuque.		Federal Aid	\$754,865	\$3,935			\$758,800
25637	Study and implement traffic management systems.		Regional	\$166,800				\$166,800
	Work Not Assigned, ITS Equipment, ITS Infrastructure, ITS Integration		Swap					
NHPP								
52609	NHSX-003()3H-31	FHWA Approved	Total	\$22,981,000		\$436,000		\$23,417,000
Iowa Department of	IA 3: 0.7 mi N of Boy Scout Rd to S of Co Rd C9Y in		Federal Aid	\$18,384,800		\$348,800		\$18,733,600
Transportation	Sageville		Regional					
25372	Grade and Pave, Culvert New, Erosion Control		Swap					
55588	NHSX-020()3H-31	FHWA Approved	Total	\$2,702,523				\$2,702,523
Iowa Department of	US 20: Swiss Valley to Old Highway Rd		Federal Aid	\$2,240,535				\$2,240,535
Transportation	HMA Resurfacing, HMA Paved Shoulder - New		Regional					
25373			Swap					
PL				'		<u>'</u>	'	
13239	RGPL-PA27()PL-31	FHWA Approved	Total	\$172,981	\$174,371	\$174,371	\$174,371	\$696,094
MPO 27 / DMATS	MPO Planning: Transportation Planning in DMATS		Federal Aid	\$138,385	\$139,497	\$139,497	\$139,497	\$556,876
25005	area		Regional					
	Trans Planning		Swap					
PRF								
54581	BRFN-003()39-31	FHWA Approved	Total	\$80,000				\$80,000
Iowa Department of	IA 3: Rooster Lane 0.1 mi N of Northwest Arterial		Federal Aid					
Transportation	Bridge Removal		Regional					
25264			Swap					

Project ID	Project Number	Approval Level	2025	2026	2027	2028	Totals
Sponsor	Location	<b>Letting Date</b>					
STIP ID	Work Codes						

#### PRF

37926	BRFN-020()39-31	FHWA Approved	Total	\$70,000	\$70,000	\$70,000	\$70,000	\$280,000
Iowa Department of	US 20: Mississippi River in Dubuque (State Share)		Federal Aid					
Transportation	Bridge Cleaning		Regional					
25376			Swap					
52643	BRFN-061()39-31	FHWA Approved	Total	\$60,000	\$60,000	\$60,000	\$60,000	\$240,000
Iowa Department of	US 61: Peosta Channel 0.2 mi N of E 11th St in		Federal Aid					
Transportation	Dubuque		Regional					
25374	Bridge Cleaning		Swap					
37930	BRFN-061()39-31	FHWA Approved	Total	\$20,000	\$20,000	\$20,000	\$20,000	\$80,000
Iowa Department of	US 61: Mississippi River in Dubuque (State Share)		Federal Aid					
Transportation	Bridge Cleaning		Regional					
25375			Swap					
55589	NHSN-003()2R-31	FHWA Approved	Total		\$200,000			\$200,000
Iowa Department of	IA 3: 0.15 mi E of Midway Rd		Federal Aid					
Transportation	Pave		Regional					
			Swap					
48600	BRFN-061()39-31	FHWA Approved	Total			\$1,000,000		\$1,000,000
lowa Department of	US 61: Mississippi River in Dubuque (State Share)		Federal Aid					
Transportation	Bridge Painting		Regional					
			Swap					

Project ID	Project Number	Approval Level		2025	2026	2027	2028	Totals
Sponsor	Location	Letting Date						
STIP ID	Work Codes							
STBG								
53030	STP-S-C031(121)5E-31	FHWA Approved	Total	\$2,450,000				\$2,450,000
Dubuque County	On Old Highway Rd, from Y21 E 4.9 mi to Cousins	8/20/2024	Federal Aid	\$1,960,000				\$1,960,000
25154	Road		Regional	\$1,960,000				\$1,960,000
	HMA Resurfacing		Swap					
54749	STP-U-0252(606)70-31	FHWA Approved	Total	\$1,875,000				\$1,875,000
Asbury	In the city of Asbury, On ASBURY RD, from Hales	12/16/2025	Federal Aid	\$1,500,000				\$1,500,000
25083	Mill Rd E to Radford rd S20 T89 R02E		Regional	\$1,500,000				\$1,500,000
	Unknown Pavement - Grade and Replace		Swap					
36994	STP-U-2100(707)70-31	FHWA Approved	Total	\$500,000				\$500,000
Dubuque	In the city of Dubuque, On Asbury Rd		Federal Aid	\$400,000				\$400,000
25007	Improvements, from St. Ambrose St. to Carter Rd		Regional	\$400,000				\$400,000
	Traffic Signals		Swap					
48627	BRF-020()38-31	FHWA Approved	Total		\$7,282,000			\$7,282,000
Iowa Department of Transportation	US 20: Catfish Cr & CC RR E of NW Arterial in Dubuque (WB)		Federal Aid		\$5,825,600			\$5,825,600
Transportation	Bridge Replacement, Traffic Signs, Right of Way		Regional					
	Bridge Replacement, Trailic Signs, Right of Way		Swap					
52694	BRF-020()38-31	FHWA Approved	Total		\$7,500,000			\$7,500,000
Iowa Department of	US 20: Mississippi River in Dubuque		Federal Aid		\$6,000,000			\$6,000,000
Transportation	Bridge Rehabilitation		Regional					
			Swap					
54705	BRF-003()38-31	FHWA Approved	Total			\$740,000		\$740,000
Iowa Department of	IA 3: N Fork Little Maquoketa River 0.1 mi E of Boy Scout Rd		Federal Aid			\$592,000		\$592,000
Transportation			Regional					
	Bridge Deck Overlay		Swap					
52697	BRF-061()38-31	FHWA Approved	Total			\$8,517,000		\$8,517,000
Iowa Department of	US 61: Mississippi River in Dubuque		Federal Aid			\$6,813,600		\$6,813,600
Transportation	Bridge Rehabilitation		Regional					
			Swap					

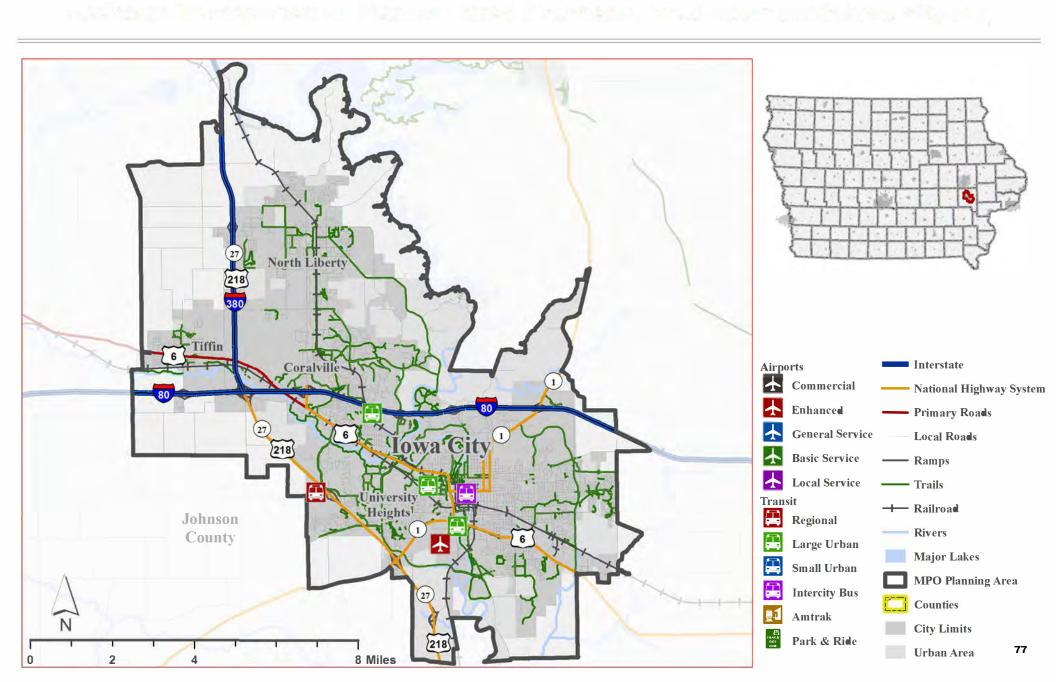
Project ID	Project Number	Approval Level		2025	2026	2027	2028	Totals
Sponsor	Location	<b>Letting Date</b>						
STIP ID	Work Codes							
STBG								
55045	STP-S-C031()5E-31	FHWA Approved	Total			\$1,400,000		\$1,400,000
Dubuque County	On D31, from 0.7 MI North of Swiss Valley Rd NE		Federal Aid			\$1,120,000		\$1,120,000
	3.4 miles to Edval Ln, except US52 overpass and approach pavement		Regional			\$1,120,000		\$1,120,000
	HMA Resurfacing		Swap					
54993	STP-U-2100()70-31	FHWA Approved	Total			\$11,445,748		\$11,445,748
Dubuque	In the city of Dubuque, Construction on 14th Street,		Federal Aid			\$9,156,598		\$9,156,598
	16th Street and Elm Street corridor.		Regional			\$9,156,598		\$9,156,598
	PCC Pavement - New, PCC Pavement - Replace		Swap					
55750	BRF-061()38-31	FHWA Approved	Total				\$4,370,000	\$4,370,000
Iowa Department of	US 61: Over 4th, 5th, and White St 0.6 mi N of US		Federal Aid				\$3,496,000	\$3,496,000
Transportation	20 in Dubuque		Regional					
	Pave		Swap					
51002	STP-S-C031()5E-31	FHWA Approved	Total				\$2,200,000	\$2,200,000
Dubuque County	On D41, from Hwy 151 E to Hwy 61		Federal Aid				\$1,760,000	\$1,760,000
	HMA Resurfacing		Regional				\$1,760,000	\$1,760,000
			Swap					
55801	STP-U-2100()27-31	FHWA Approved	Total				\$781,948	\$781,948
Dubuque	In the city of Dubuque, On NW ARTERIAL, Over		Federal Aid				\$781,948	\$781,948
	OVER CC RR & CATFISH CK, S28 T89 R02E		Regional				\$781,948	\$781,948
	Work Not Assigned		Swap					
TAP						'	'	
55803	TAP-U-2100()8I-31	FHWA Approved	Total	\$268,236				\$268,236
Dubuque	In the city of Dubuque, From solar field through,		Federal Aid	\$214,589				\$214,589
25447	Pine st, 9th street, 10th street to 11th street		Regional	\$214,589				\$214,589
	Alternate Paved Sidewalk/Trail Types		Swap					
48403	TAP-U-C031(115)8I-31	FHWA Approved	Total	\$625,000				\$625,000
Dubuque County	On Heritage Trail, from Rupp Hollow Rd W 4 miles	12/16/2025	Federal Aid	\$500,000				\$500,000
Conservation Board	to Burtons Furnace Rd		Regional	\$500,000				\$500,000
25119	Pave		Swap					

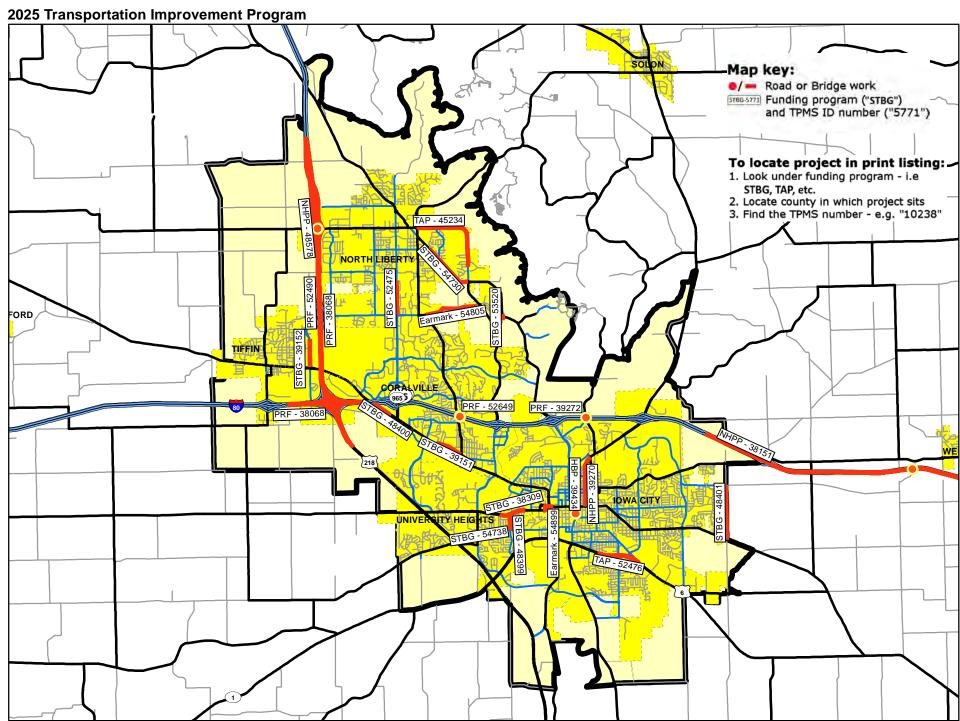
Project ID	Project Number	Approval Level		2025	2026	2027	2028	Totals
Sponsor	Location	<b>Letting Date</b>						
STIP ID	Work Codes							
TAP								
55802	TAP-R-0252()8T-31	FHWA Approved	Total		\$525,000			\$525,000
Asbury	In the city of Asbury, Asbury West Trail, from Cloie		Federal Aid		\$250,000			\$250,000
	Creek Trail to Osage Dr through Forest Hillr Dr and Seipple Rd		Regional		\$250,000			\$250,000
	Alternate Paved Sidewalk/Trail Types		Swap					

## Metropolitan Planning Organization of Johnson County

410 East Washington Street, Iowa City, IA 52240

Phone: 319-356-5230 | www.mpojc.org





MPO-28 - Metropolitan Planning Organization of Johnson County

#### MPO 28 / MPOJC

	Project Number	Approval Level		2025	2026	2027	2028	Totals
Sponsor	Location	<b>Letting Date</b>						
STIP ID	Work Codes							
Earmark								
52836	EDP-3715()7Y-52	FHWA Approved	Total	\$36,706,517				\$36,706,517
Iowa City	In the city of Iowa City, New transit maintenance/bus		Federal Aid	\$750,000				\$750,000
25077	storage facility.		Regional					
	Building - New		Swap					
DOT Note: Project in	ncludes 2022 congressionally designated spending of \$7	50,000 and \$19,000	,000 in FTA 5339	funding	I			
54805	HDP-1557()71-52	FHWA Approved	Total	\$18,000,000				\$18,000,000
Coralville	In the city of Coralville, and North Liberty, on		Federal Aid	\$2,500,000				\$2,500,000
25092	FOREVERGREEN RD from 12th Avenue to North Liberty Road (1st Avenue)		Regional					
	PCC Pavement - New		Swap					
Grant								
55815	LIDD 0745(074) 74 50	ELDA/A Ammunicad		0000 000				<b>\$600.000</b>
	HDP-3715(671)71-52	FHWA Approved	Total	\$600,000				\$600,000
Iowa City	HDP-3715(671)71-52  In the city of lowa City, Burlington Street/Highway 1  Bridge Improvements Planning Study	FHWA Approved	Federal Aid	<b>\$600,000</b> \$300,000				\$600,000 \$300,000
	In the city of Iowa City, Burlington Street/Highway 1	FHWA Approved	Federal Aid Regional					
Iowa City	In the city of Iowa City, Burlington Street/Highway 1 Bridge Improvements Planning Study	FHWA Approved	Federal Aid					
lowa City 25561	In the city of Iowa City, Burlington Street/Highway 1 Bridge Improvements Planning Study	FHWA Approved	Federal Aid Regional					
lowa City 25561	In the city of Iowa City, Burlington Street/Highway 1 Bridge Improvements Planning Study	FHWA Approved	Federal Aid Regional			\$477,000		
lowa City 25561 NHPP 38151 Iowa Department of	In the city of Iowa City, Burlington Street/Highway 1 Bridge Improvements Planning Study Planning Study - Feasibility		Federal Aid Regional Swap	\$300,000		<b>\$477,000</b> \$405,450		\$300,000
lowa City 25561 NHPP 38151 lowa Department of Transportation	In the city of Iowa City, Burlington Street/Highway 1 Bridge Improvements Planning Study Planning Study - Feasibility  IM-NHS-080()03-52 I 80: 1.5 mi E of IA 1 to 0.9 mi E of Co Rd X30 Grade and Pave, Bridge Replacement, Culvert		Federal Aid Regional Swap	\$300,000 \$37,445,000				\$300,000 \$37,922,000
lowa City 25561 NHPP 38151 Iowa Department of	In the city of Iowa City, Burlington Street/Highway 1 Bridge Improvements Planning Study Planning Study - Feasibility  IM-NHS-080()03-52 I 80: 1.5 mi E of IA 1 to 0.9 mi E of Co Rd X30		Federal Aid Regional Swap Total Federal Aid	\$300,000 \$37,445,000				\$300,000 \$37,922,000
lowa City 25561 NHPP 38151 lowa Department of Transportation 25426	In the city of Iowa City, Burlington Street/Highway 1 Bridge Improvements Planning Study Planning Study - Feasibility  IM-NHS-080()03-52 I 80: 1.5 mi E of IA 1 to 0.9 mi E of Co Rd X30 Grade and Pave, Bridge Replacement, Culvert Extension		Federal Aid Regional Swap Total Federal Aid Regional	\$300,000 \$37,445,000				\$300,000 \$37,922,000
lowa City 25561 NHPP 38151 lowa Department of Transportation	In the city of Iowa City, Burlington Street/Highway 1 Bridge Improvements Planning Study Planning Study - Feasibility  IM-NHS-080()03-52 I 80: 1.5 mi E of IA 1 to 0.9 mi E of Co Rd X30 Grade and Pave, Bridge Replacement, Culvert Extension		Federal Aid Regional Swap Total Federal Aid Regional	\$300,000 \$37,445,000	\$17,463,000			\$300,000 \$37,922,000
lowa City 25561  NHPP 38151 lowa Department of Transportation 25426  DOT Note: Will use 2 48578 lowa Department of	In the city of Iowa City, Burlington Street/Highway 1 Bridge Improvements Planning Study Planning Study - Feasibility  IM-NHS-080()03-52 I 80: 1.5 mi E of IA 1 to 0.9 mi E of Co Rd X30 Grade and Pave, Bridge Replacement, Culvert Extension	FHWA Approved	Federal Aid Regional Swap  Total Federal Aid Regional Swap	\$300,000 \$37,445,000 \$31,828,250	<b>\$17,463,000</b> \$14,843,550	\$405,450		\$300,000 \$37,922,000 \$32,233,700
Iowa City 25561  NHPP 38151 Iowa Department of Transportation 25426  DOT Note: Will use 2	In the city of Iowa City, Burlington Street/Highway 1 Bridge Improvements Planning Study Planning Study - Feasibility  IM-NHS-080()03-52 I 80: 1.5 mi E of IA 1 to 0.9 mi E of Co Rd X30 Grade and Pave, Bridge Replacement, Culvert Extension  2025 NHFP IM-NHS-380()03-52	FHWA Approved	Federal Aid Regional Swap  Total Federal Aid Regional Swap  Total	\$300,000 \$37,445,000 \$31,828,250 \$35,288,000		\$405,450 \$119,000		\$300,000 \$37,922,000 \$32,233,700 \$52,870,000

Project ID	Project Number	Approval Level		2025	2026	2027	2028	Totals
Sponsor	Location	Letting Date						
STIP ID	Work Codes							
PL								
39689	RGPL-PA28()PL-52	FHWA Approved	Total	\$298,438	\$307,768	\$307,768	\$307,768	\$1,221,742
MPO 28 / MPOJC	JCCOG: METROPOLITAN PLANNING PL FUNDS		Federal Aid	\$238,750	\$246,214	\$246,214	\$246,214	\$977,392
25025	Trans Planning		Regional					
			Swap					
PRF					·	<u>'</u>		
39272	IMN-080()0E-52	FHWA Approved	Total	\$348,000				\$348,000
Iowa Department of	I 80: Prairie du Chien Rd NE 1.3 mi W of IA 1		Federal Aid					
Transportation	Bridge Deck Overlay		Regional					
25428			Swap					
52649	IMN-080()0E-52	FHWA Approved	Total		\$2,433,000			\$2,433,000
Iowa Department of	I 80: CIC Railway 3.0 mi E of I-380 (EB/WB)		Federal Aid					
Transportation	Bridge Deck Overlay		Regional					
			Swap					
38068	IMN-080()0E-52	FHWA Approved	Total		\$328,000			\$328,000
Iowa Department of	I 80: I-380/US 218 Interchange near Iowa City (State		Federal Aid					
Transportation	Share)		Regional					
	Landscaping		Swap					
39270	NHSN-001()2R-52	FHWA Approved	Total		\$5,748,000			\$5,748,000
Iowa Department of	IA 1: E Burlington St to N Governor St (SB) (State		Federal Aid					
Transportation	Share)		Regional					
	Grade and Pave		Swap					

Project ID	Project Number	Approval Level		2025	2026	2027	2028	Totals
Sponsor	Location	<b>Letting Date</b>						
STIP ID	Work Codes							
STBG								
48400	STP-U-1557()70-52	FHWA Approved	Total	\$6,000,000				\$6,000,000
Coralville	In the city of Coralville, On US 6 E, Over from Just		Federal Aid	\$864,560				\$864,560
25079	west of Lowes W to I-80 bridge	-	Regional	\$864,560				\$864,560
	Pavement Rehab/Widen, Lighting, Traffic Signals		Swap					
45232	STP-U-3715()70-52	FHWA Approved	Total	\$14,181,200				\$14,181,200
Iowa City	In the city of Iowa City, on Dodge Street, from		Federal Aid	\$3,750,000				\$3,750,000
25570	Burlington Street north to Governor Street.		Regional	\$3,750,000				\$3,750,000
	Pavement Rehab		Swap					
48401	STP-U-3715(672)70-52	FHWA Approved	Total	\$11,000,000				\$11,000,000
Iowa City	In the city of Iowa City, On Taft Avenue, from Lower	11/18/2025	Federal Aid	\$3,500,000				\$3,500,000
25080	West Branch Road S to American Legion Road		Regional	\$3,500,000				\$3,500,000
	Grade and Pave, Ped/Bike Development		Swap					
39152	STP-U-7662(615)70-52	FHWA Approved	Total	\$7,836,000				\$7,836,000
Tiffin	In the city of Tiffin, On North Park Road, from	12/17/2024	Federal Aid	\$1,200,000				\$1,200,000
25123	Highway 6, north to Aster Drive	_	Regional	\$1,200,000				\$1,200,000
	PCC Pavement - Grade and New, PCC Sidewalk/Trail, Ped/Bike Miscellaneous		Swap					
48399	STP-U-7855()70-52	FHWA Approved	Total	\$481,000				\$481,000
University Heights	In the city of University Heights, On Sunset Street,		Federal Aid	\$115,440				\$115,440
25081	from Melrose Ave S to Benton Street		Regional	\$115,440				\$115,440
	Pavement Rehab, Ped/Bike Development		Swap					
38309	STP-U-7855(608)70-52	FHWA Approved	Total	\$1,549,936				\$1,549,936
University Heights	In the city of University Heights, On Melrose	12/16/2025	Federal Aid	\$730,000				\$730,000
25024	Avenue, from Sunset Street east to east city limits		Regional	\$730,000				\$730,000
	Pavement Rehab, Lighting, Pavement Markings		Swap					,
52475	STP-U-5557()70-52	FHWA Approved	Total		\$5,800,000			\$5,800,000
North Liberty	In the city of North Liberty, reconstruct Ranshaw	pprovou	Federal Aid		\$2,900,000			\$2,900,000
	Way (Hwy 965) from Hawkeye Dr south to		Regional		\$2,900,000		\$48: \$11! \$11! \$1,54! \$73( \$730 \$5,800 \$2,900	\$2,900,000
	Forevergreen Rd	-	Swap					. ,,
	Pavement Rehab/Widen, Landscaping, Ped/Bike Structures		Jwap					

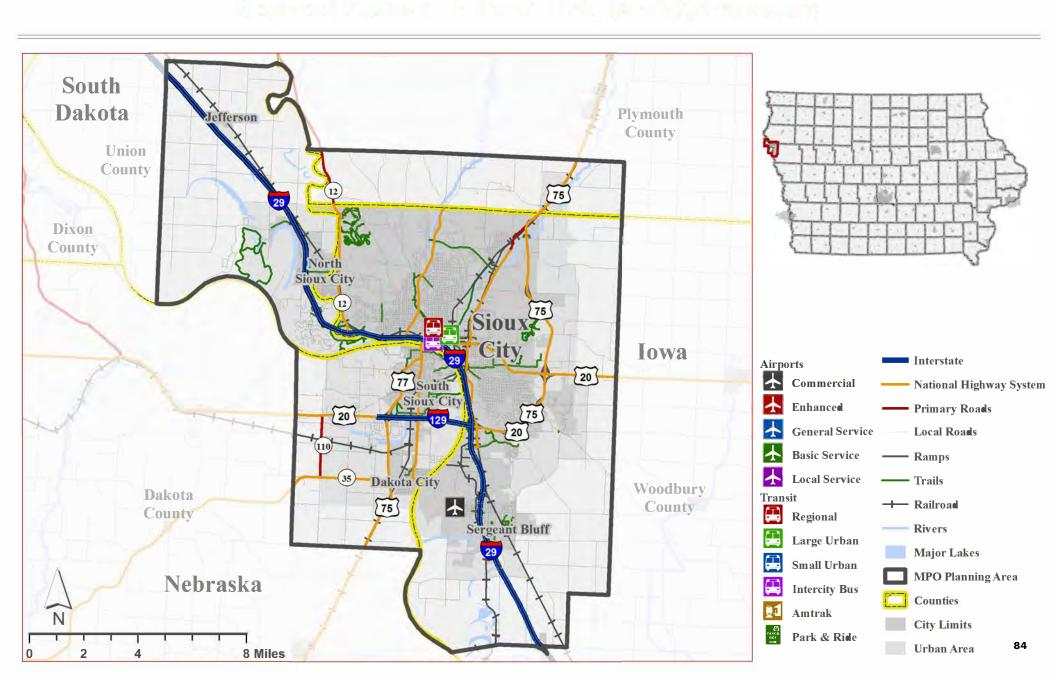
Project ID	Project Number	Approval Level		2025	2026	2027	2028	Totals
Sponsor	Location	Letting Date						
STIP ID	Work Codes							
STBG					·			
55713	STP-006()2C-52	FHWA Approved	Total			\$3,195,000		\$3,195,000
Iowa Department of	US 6: In Tiffin, Grant St to Park Rd		Federal Aid			\$2,556,000		\$2,556,000
Transportation	Pave		Regional					
			Swap					
53520	STP-U-1557()70-52	FHWA Approved	Total			\$2,645,000		\$2,645,000
Coralville	In the city of Coralville, Construct a roundabout at		Federal Aid			\$675,000		\$675,000
	Dubuque St NE, Rustic Ridge Rd NE & Forevergreen Rd.		Regional			\$675,000		\$675,000
	Miscellaneous		Swap					
54730	STP-U-5557()70-52	FHWA Approved	Total			\$4,480,000		\$4,480,000
North Liberty	In the city of North Liberty, Reconstruct/rehab S		Federal Aid			\$1,100,000		\$1,100,000
	Dubuque St from south of E Zeller St to roundabout at North Liberty Rd		Regional			\$1,100,000		\$1,100,000
	Pavement Rehab		Swap					
54738	STP-U-7855()70-52	FHWA Approved	Total			\$470,000		\$470,000
University Heights	In the city of University Heights, continuing		Federal Aid			\$225,000		\$225,000
	preventative maintenance on Melrose Ave and Sunset St		Regional			\$225,000		\$225,000
	Miscellaneous		Swap					
55774	BRF-006()38-52	FHWA Approved	Total				\$9,258,000	\$9,258,000
Iowa Department of	US 6: Iowa River 0.2 mi E of E Jct IA 1 in Iowa City		Federal Aid				\$7,406,400	\$7,406,400
Transportation	Bridge New, Right of Way		Regional					
			Swap					
55805	STP-U-3715()27-52	FHWA Approved	Total				\$29,400,000	\$29,400,000
Iowa City	In the city of Iowa City, on BURLINGTON ST/Hwy		Federal Aid				\$7,300,000	\$7,300,000
	1, replace bridges, reconstruct roadways & rehab/replace ped overpass		Regional				\$7,300,000	\$7,300,000
	Bridge-Unspecified, Bridge Replacement		Swap					
TAP	· · · · · · · · · · · · ·			l				
45234	TAP-U-5557(623)8I-52	FHWA Approved	Total	\$1,252,000				\$1,252,000
North Liberty	In the city of North Liberty, on N Liberty Rd Trail	2/18/2025 Fe	Federal Aid	\$648,118				\$648,118
25654	along E Penn St and N Liberty Rd from E of Hodge St to N of Osage Ln		Regional	\$648,118				\$648,118
	Pave		Swap					

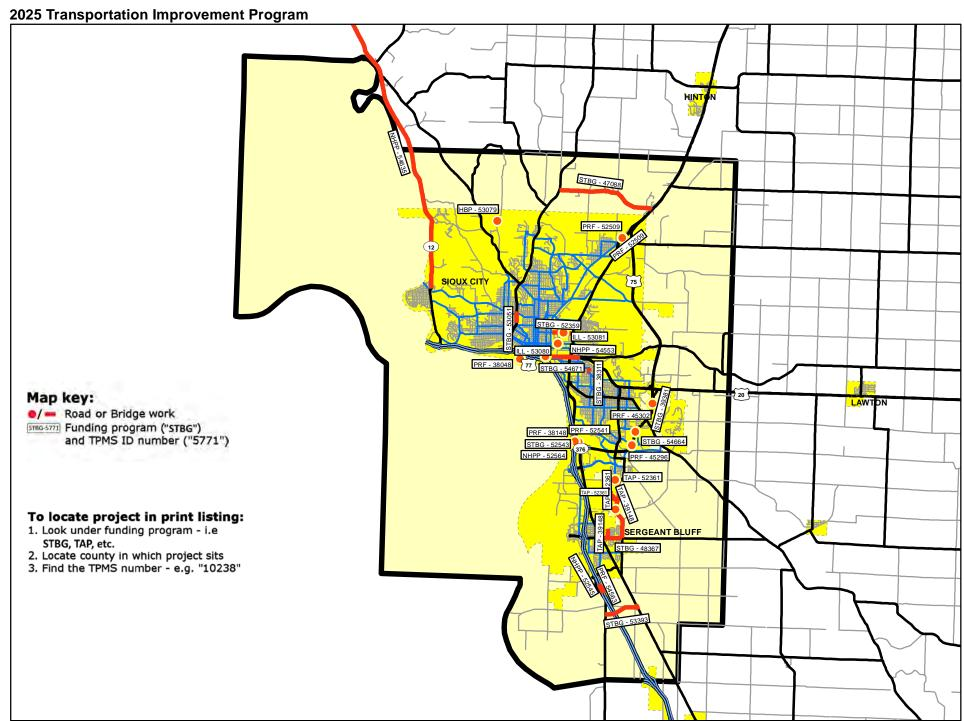
Project ID	Project Number	Approval Level		2025	2026	2027	2028	Totals
Sponsor	Location	Letting Date						
STIP ID	Work Codes							
TAP								
52476	TAP-U-3715()8I-52	FHWA Approved	Total		\$1,040,000			\$1,040,000
Iowa City	In the city of Iowa City, On HWY 6, from Broadway		Federal Aid		\$520,000			\$520,000
	Street to Fairmeadows Boulevard		Regional		\$520,000			\$520,000
	Ped/Bike Grade & Drave		Swap					

## Siouxland Interstate Metropolitan Planning Council

6401 Gordon Drive, P.O. Box 1077, Sioux City, IA 51105

Phone: 712-279-6286 | www.simpco.org





MPO-29 - Siouxland Interstate Metropolitan Planning Council -- SIMPCO

#### MPO 29 / SIMPCO

Project ID	Project Number	Approval Level		2025	2026	2027	2028	Totals
Sponsor	Location	Letting Date						
STIP ID	Work Codes							
CRP				<u> </u>		<u> </u>		
55558	CRP-7057()8P-97	FHWA Approved	Total	\$683,760				\$683,760
Sioux City	In the city of Sioux City, from 2nd street along Pierce		Federal Aid	\$500,000				\$500,000
25167	St to trail south of Gordon Dr.		Regional	\$500,000				\$500,000
	Ped/Bike Grade & Pave		Swap					
55561	CRP-7057()8P-97	FHWA Approved	Total	\$199,750				\$199,750
Sioux City	In the city of Sioux City, Transit Maintenance Garage		Federal Aid	\$160,000				\$160,000
25168	Electrification Project		Regional	\$160,000				\$160,000
	Transit Investments		Swap					
55557	CRP-7057()8P-97	FHWA Approved	Total				\$1,481,480	\$1,481,480
Sioux City	In the city of Sioux City, from 3rd St along Bacon		Federal Aid				\$672,300	\$672,300
	Creek Channel to Lewis & Clark Trail north of I-29		Regional				\$672,300	\$672,300
	Ped/Bike Grade & Pave		Swap					
55559	CRP-7057()8P-97	FHWA Approved	Total				\$475,000	\$475,000
Sioux City	In the city of Sioux City, from Virginia St along		Federal Aid				\$232,000	\$232,000
	Gordon Dr to Lewis Blvd		Regional				\$232,000	\$232,000
	Ped/Bike Grade & Pave		Swap					
ILL			-					
53080	ILL-7057(715)93-97	FHWA Approved	Total	\$3,000,000				\$3,000,000
Sioux City	In the city of Sioux City, On 6TH ST, Over FLOYD	2/18/2025	Federal Aid					
25125	RIVER, \$27 T89 R47		Regional					
	Bridge Replacement		Swap					
53081	ILL-7057(716)93-97	FHWA Approved	Total	\$3,000,000				\$3,000,000
Sioux City	In the city of Sioux City, On 11TH ST, Over FLOYD	2/18/2025	Federal Aid					,,
25126	DIVED 007 T00 D47		Regional					
	Bridge Replacement		Swap					
	2.030.000.000		Owap					

Project ID	Project Number	Approval Level		2025	2026	2027	2028	Totals
Sponsor	Location	Letting Date						
STIP ID	Work Codes							
NHPP								
55587	NHSX-075()3H-97	FHWA Approved	Total	\$1,263,000				\$1,263,000
Iowa Department of	US 75: US 20 Interchange to N of Co Rd C80		Federal Aid	\$1,010,400				\$1,010,400
Transportation	Pave		Regional					
25401			Swap					
52545	IMX-029()02-97	FHWA Approved	Total		\$892,000			\$892,000
Iowa Department of	I 29: Sergeant Bluff Rest Area (NB) (Remove)		Federal Aid		\$802,800			\$802,800
Transportation	Pave		Regional					
			Swap					
54553	NHSX-012()3H-97	FHWA Approved	Total			\$26,400,000	\$40,000,000	\$66,400,000
Iowa Department of	IA 12: Gordon Dr Viaduct, Rustin St to Virginia St		Federal Aid			\$21,120,000	\$32,000,000	\$53,120,000
Transportation	in Sioux City		Regional					
	Grade and Pave, Bridge New, Right of Way		Swap					
PL				<u>'</u>	'	'	'	
18694	RGPL-PA29()PL-97	FHWA Approved	Total	\$225,828	\$227,905	\$227,905	\$227,905	\$909,543
MPO 29 / SIMPCO	RGLPL: SIMPCO: MPO Planning		Federal Aid	\$180,662	\$182,324	\$182,324	\$182,324	\$727,634
25021	Trans Planning		Regional					
			Swap					
PRF			-					
45302	BRFN-020()39-97	FHWA Approved	Total	\$601,000				\$601,000
Iowa Department of	US 20: Proposed Rd 0.5 mi W of IA 12 (EB/WB)		Federal Aid					
Transportation	Bridge Deck Overlay		Regional					
25399			Swap					

Project ID	Project Number	Approval Level	2025	2026	2027	2028	Totals
Sponsor	Location	<b>Letting Date</b>					
STIP ID	Work Codes						

#### PRF

38048	BRFN-077()39-97	FHWA Approved	Total	\$36,000	\$36,000	\$36,000	\$36,000	\$144,000
Iowa Department of	US 77: Missouri River in Sioux City (State Share)		Federal Aid					
Transportation	Bridge Cleaning		Regional					
25400			Swap					
55586	IMN-029()0E-97	FHWA Approved	Total	\$600,000				\$600,000
Iowa Department of	I 29: Sergeant Bluff to South Dakota Border		Federal Aid					
Transportation	Pave		Regional					
25403			Swap					
38148	IMN-129()0E-97	FHWA Approved	Total	\$50,000	\$50,000	\$50,000	\$50,000	\$200,000
Iowa Department of	I 129: Missouri River in Sioux City (State Share)		Federal Aid					
Transportation	Bridge Cleaning		Regional					
25404			Swap					
55756	NHSN-376()2R-97	FHWA Approved	Total	\$1,224,000				\$1,224,000
Iowa Department of	IA 376: Singing Hills Dr to Lincoln Way in Sioux City		Federal Aid					
Transportation	Pavement Rehab		Regional					
25251			Swap					
52509	BRFN-376()39-97	FHWA Approved	Total		\$875,000			\$875,000
Iowa Department of	IA 376: Tributary to Floyd River 0.1 mi N of Co Rd		Federal Aid					
Transportation	D12 in Sioux City (SB)		Regional					
	Bridge New		Swap					
54658	IMN-029()0E-97	FHWA Approved	Total		\$1,444,000			\$1,444,000
Iowa Department of Transportation	I 29: Southbridge Interchange 2.5 mi south of Sergeant Bluff		Federal Aid					
	Bridge New, Traffic Signals, Right of Way		Regional					
	. 5		Swap					

Project ID	Project Number	Approval Level	2025	2026	2027	2028	Totals
Sponsor	Location	<b>Letting Date</b>					
STIP ID	Work Codes						

#### PRF

54563	IMN-029()0E-97	FHWA Approved	Total	\$655,000	\$655,000
Iowa Department of	I 29: Sergeant Bluff Rest Area (SB) (Remove		Federal Aid		
Transportation	Ramps)		Regional		
	Pave		Swap		
52541	NHSN-020()2R-97	FHWA Approved	Total	\$1,265,000	\$1,265,000
Iowa Department of	US 20: US 20 Ramp G over I-29		Federal Aid		
Transportation	Bridge Deck Overlay		Regional		
			Swap		

#### STBG

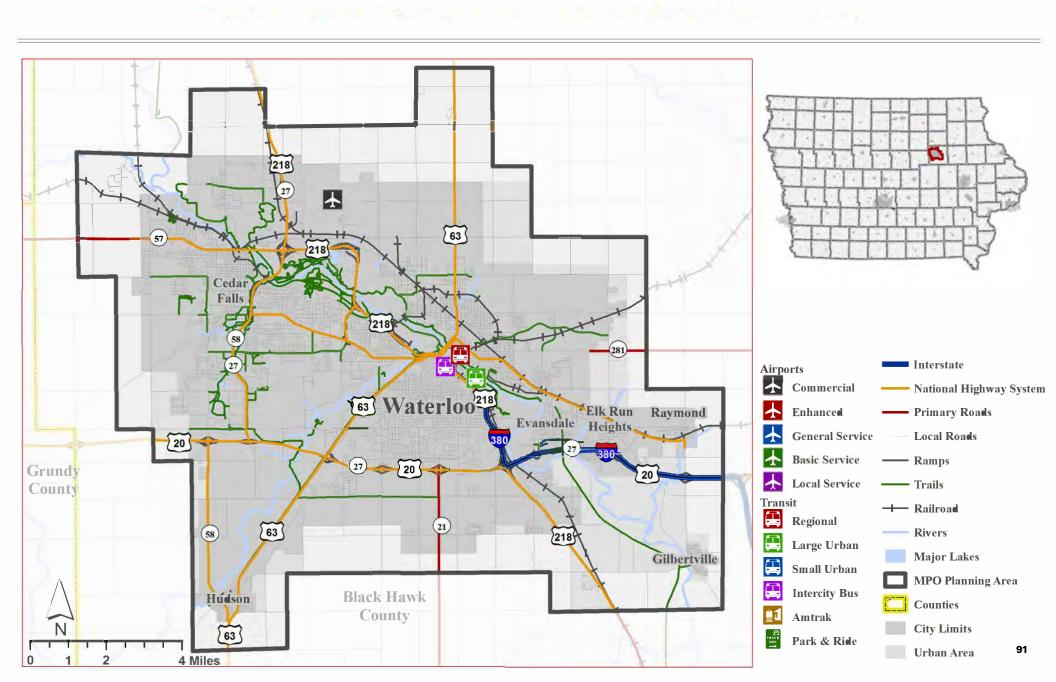
39381	BRF-020()38-97	FHWA Approved	Total	\$7,853,000			\$7,85	3,000
Iowa Department of Transportation	US 20: Abandoned RR 0.1 mi E of Co Rd D25 (Remove Bridge)		Federal Aid	\$6,282,400			\$6,28	2,400
25402	Grade and Pave		Regional					
20.102	Grade and Fave		Swap					
47088	STP-S-C075(C-80)5E-75	FHWA Approved	Total	\$1,977,000			\$1,97	7,000
Plymouth County	On C 80, from k22 E 3.5 miles to Hwy 75		Federal Aid	\$1,500,000			\$1,50	0,000
25501	HMA Pavement - Miscellaneous		Regional	\$1,500,000			\$1,50	0,000
			Swap					
52543	BRF-020()38-97	FHWA Approved	Total		\$2,583,000		\$2,58	3,000
Iowa Department of	US 20: WB Ramp over IA 376 and RR		Federal Aid		\$2,066,400		\$2,06	6,400
Transportation	Bridge Deck Overlay		Regional					
			Swap					
53393	STP-S-C097()5E-97	FHWA Approved	Total		\$25,030,000		\$25,03	0,000
Woodbury County	On 235th Street, Over I-29, from K25 E 1.4 miles to		Federal Aid		\$2,030,000		\$2,03	0,000
	K45		Regional		\$2,030,000		\$2,03	0,000
	Bridge and Approaches-Other		Swap					
54664	BRF-020()38-97	FHWA Approved	Total			\$903,000	\$90	3,000
Iowa Department of	US 20: Sunnybrook Dr 1.7 mi W of IA 12 in Sioux		Federal Aid			\$722,400	\$72	2,400
Transportation	City (EB/WB)		Regional					
	Pave		Swap					

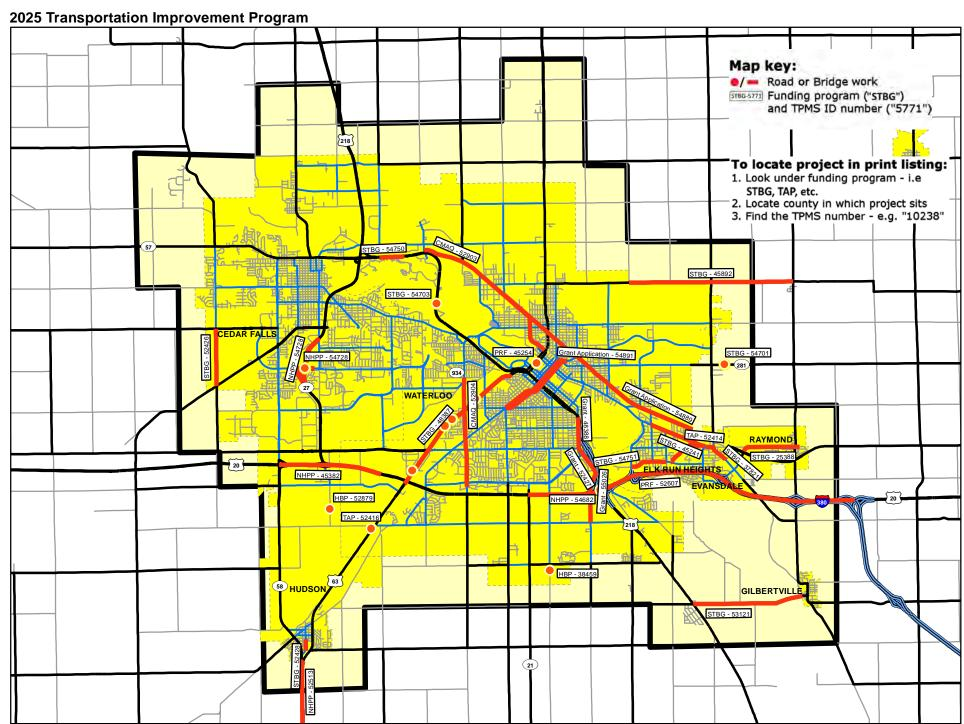
Project ID	Project Number	Approval Level		2025	2026	2027	2028	Totals
Sponsor	Location	Letting Date						
STIP ID	Work Codes							
STBG				<u> </u>		·		
53051	STP-U-7057()70-97	FHWA Approved	Total			\$1,695,000		\$1,695,000
Sioux City	In the city of Sioux City, On HAMILTON BLVD, from		Federal Aid			\$1,356,000		\$1,356,000
	15th Street .4 miles to 20th Street		Regional			\$1,356,000		\$1,356,000
	HMA Resurfacing		Swap					
55757	BRF-077()38-97	FHWA Approved	Total				\$1,630,000	\$1,630,000
Iowa Department of	US 77: Wesley Pkwy over Tri View Ave and BNSF		Federal Aid				\$1,304,000	\$1,304,000
Transportation	RR in Sioux City		Regional					
	Pave		Swap					
52359	STP-U-7057()70-97	FHWA Approved	Total				\$5,824,000	\$5,824,000
Sioux City	In the city of Sioux City, On 11TH ST, Over FLOYD		Federal Aid				\$4,000,000	\$4,000,000
	PCC Pavement - Replace		Regional				\$4,000,000	\$4,000,000
	Too ravement Replace		Swap					
55554	STP-U-7057()70-97	FHWA Approved	Total				\$43,200,000	\$43,200,000
Sioux City	In the city of Sioux City, On IA 12, Over Bacon Creek		Federal Aid				\$2,106,300	\$2,106,300
	Culvert Replacement		Regional				\$2,106,300	\$2,106,300
	Culvert Replacement		Swap					
TAP								
55555	TAP-U-7057()8I-97	FHWA Approved	Total			\$586,532		\$586,532
Sioux City	In the city of Sioux City, from Glen Ellen to		Federal Aid			\$304,000		\$304,000
	Abandoned Railroad		Regional			\$304,000		\$304,000
	Ped/Bike Grade & Pave		Swap					
55556	TAP-U-7057()8I-97	FHWA Approved	Total				\$683,692	\$683,692
Sioux City	In the city of Sioux City, along abandoned railroad,		Federal Aid				\$402,000	\$402,000
	from Old HWY 141 bridge to Christy RD/Sunnybrook DR intersection.		Regional				\$402,000	\$402,000
	Ped/Bike Grade & Deve		Swap					

# **Iowa Northland Regional Council of Governments**

229 E. Park Ave, Waterloo, IA 50703

Phone: 319-235-0311 | www.inrcog.org





MPO-30 - Iowa Northland Regional Council of Governments

#### MPO 30 / INRCOG

Project ID	Project Number	Approval Level		2025	2026	2027	2028	Totals
Sponsor	Location	Letting Date						
STIP ID	Work Codes							
CMAQ								
52904	STP-A-8155(784)86-07	FHWA Approved	Total	\$910,000				\$910,000
Waterloo	In the city of Waterloo, On ANSBOROUGH AVE,	4/15/2025	Federal Aid	\$728,000				\$728,000
25162	from Downing Ave S 2.7 miles to Fisher Dr, traffic signal improvements		Regional					
	Traffic Signals, Fiber Optic Installation		Swap					
52903	STP-A-8155(785)86-07	FHWA Approved	Total	\$1,100,000				\$1,100,000
Waterloo	In the city of Waterloo, On BROADWAY ST, from 1st	4/15/2025	Federal Aid	\$880,000				\$880,000
25163	St NW 4.0 miles to US 218 Slip Ramps, traffic signal improvements		Regional					
	Traffic Signals, Fiber Optic Installation		Swap					
CRP		'		'	'		'	
55515	CRP-8155()8P-07	FHWA Approved	Total				\$1,440,000	\$1,440,000
Waterloo	In the city of Waterloo, On Hammond Ave/Ridgeway		Federal Aid				\$1,152,000	\$1,152,000
	Ave intersection, construction of roundabout		Regional				\$1,152,000	\$1,152,000
	PCC Pavement - Replace, Ped/Bike Grade & Pave		Swap					
Grant		'		'	'		'	
48388	HDP-8155(786)—71-07	FHWA Approved	Total	\$11,160,000				\$11,160,000
Waterloo	In the city of Waterloo, On La Porte Rd, from		Federal Aid	\$10,900,500				\$10,900,500
25084	Plymouth Ave N 0.7 miles to US 218 Slip Ramp		Regional	\$2,830,500				\$2,830,500
	PCC Pavement - Replace, Ped/Bike Grade & Description   Pave		Swap					
PA Note: Awarde	ed \$8,070,000 RAISE Grant (of \$20,500,000 total award for	3-phased project)			I			
52427	HDP-8155(783)71-07	FHWA Approved	Total				\$9,148,000	\$9,148,000
Waterloo	In the city of Waterloo, On La Porte Rd, from Bopp St	3/17/2026	Federal Aid				\$8,411,900	\$8,411,900
	N 0.5 miles to Plymouth Ave	1.00	Regional				\$4,711,900	\$4,711,900
	PCC Pavement - Replace, Ped/Bike Grade & Description   Pave							
PA Note: Awarde		3-phased project)	Swap					

Project ID	Project Number	Approval Level		2025	2026	2027	2028	Totals
Sponsor	Location	Letting Date						
STIP ID	Work Codes							
HBP								
52879	BROS-3577()8J-07	FHWA Approved	Total	\$611,000				\$611,000
Hudson	In the city of Hudson, On BUTTERFIELD RD,		Federal Aid	\$611,000				\$611,000
25136	Over DRAINAGE, S11 T88 R14		Regional					
	Bridge Replacement		Swap					
NHPP				'	'			
55691	NHSX-063()3H-07	FHWA Approved	Total	\$4,400,000				\$4,400,000
Iowa Department of	US 63: In Waterloo, 0.1 mi S of US 20 to 0.4 mi S		Federal Aid	\$3,520,000				\$3,520,000
Transportation	of University Ave		Regional	\$700,000				\$700,000
25393	Pave		Swap					
DOT Note: Includes \$	5700,000 MPO STBG contribution		-	ı				
45382	NHSX-020()3H-07	FHWA Approved	Total		\$25,892,000			\$25,892,000
Iowa Department of	US 20: Hudson Rd to US 63 (EB/WB)		Federal Aid		\$20,713,600			\$20,713,600
Transportation	Pave, Traffic Signs		Regional					
			Swap					
54682	IMX-380()02-07	FHWA Approved	Total			\$2,120,000		\$2,120,000
Iowa Department of	I 380: Southbound Flyover Ramp at N US 20		Federal Aid			\$1,908,000		\$1,908,000
Transportation	Interchange		Regional					
	Bridge Painting		Swap					
54728	NHSX-058()3H-07	FHWA Approved	Total			\$1,141,000	\$67,601,000	\$68,742,000
Iowa Department of	IA 58: Greenhill Rd in Cedar Falls (State Share)		Federal Aid			\$912,800	\$19,681,000	\$20,593,800
Transportation	Grade and Pave, Bridge New, Grading		Regional					
			Swap					
			Grant App				\$43,000,000	\$43,000,000

Project ID	Project Number	Approval Level		2025	2026	2027	2028	Totals
Sponsor	Location	Letting Date						
STIP ID	Work Codes							
PL				'	'	'	'	
16106	RGPL-PA30()PL-07	FHWA Approved	Total	\$298,839	\$299,172	\$299,172	\$299,172	\$1,196,355
MPO 30 / INRCOG	Waterloo MPO Planning: PL For Waterloo MPO		Federal Aid	\$239,071	\$239,338	\$239,338	\$239,338	\$957,085
25029	Transportation Planning		Regional					
	Trans Planning		Swap					
PRF							'	
52607	STPN-020()2J-07	FHWA Approved	Total		\$1,692,000			\$1,692,000
Iowa Department of	US 20: IA 21 to E I-380 Interchange		Federal Aid					
Transportation	Traffic Signs		Regional					
			Swap					
STBG							'	
55652	STP-218()2C-07	FHWA Approved	Total	\$9,051,654				\$9,051,654
Iowa Department of	US 218: Wolf Creek in LaPorte City to N of Marigold		Federal Aid	\$7,823,045				\$7,823,045
Transportation	Dr in Waterloo		Regional	\$770,000				\$770,000
25655	Pave		Swap					
DOT Note: Includes \$	\$770,000 of RPA 7 STBG	1		·				
52426	STP-U-1185()70-07	FHWA Approved	Total	\$6,550,000				\$6,550,000
Cedar Falls	In the city of Cedar Falls, On Union Rd, from W		Federal Aid	\$1,000,000				\$1,000,000
25055	27th St S 1.4 miles to University Ave		Regional	\$1,000,000				\$1,000,000
	PCC Pavement - Grade and Replace		Swap					
25388	STP-U-6342(601)70-07	FHWA Approved	Total	\$1,581,843				\$1,581,843
Raymond	In the city of Raymond, On Lafayette Rd, from CN	1/22/2025	Federal Aid	\$1,230,000				\$1,230,000
25138	RR crossing E 1.4 miles to E of 1st St		Regional	\$1,230,000				\$1,230,000
	PCC Pavement - Replace, Pavement Rehab		Swap					
45892	STP-S-C007()5E-07	FHWA Approved	Total		\$2,310,000			\$2,310,000
Black Hawk County	On Donald Street (D16), from Sage Road E 4 miles		Federal Aid		\$448,000			\$448,000
	to Raymond Road (V49)		Regional		\$448,000			\$448,000
	HMA Resurfacing with Milling		Swap					

Project ID	Project Number	Approval Level	2025	2026	2027	2028	Totals
Sponsor	Location	<b>Letting Date</b>					
STIP ID	Work Codes						

#### STBG

52428	STP-U-3577()70-07	FHWA Approved	Total	\$1,067,000		\$1,067,000
Hudson	In the city of Hudson, On Washington St, from 50' S of Wood St N 0.28 miles to 240' N of 1st St		Federal Aid	\$853,600		\$853,600
	PCC Pavement - Replace, Ped/Bike Grade & Dr.		Regional	\$853,600		\$853,600
	Pave		Swap			
54703	BRF-218()38-07	FHWA Approved	Total		\$5,450,000	\$5,450,000
Iowa Department of Transportation	US 218: Cedar River and Trail 2.9 mi S of IA 57 in Waterloo		Federal Aid		\$4,360,000	\$4,360,000
	Bridge Deck Overlay		Regional			
F 4701	PDF 201() 20 07	ELIMANA Ammunus d	Swap		#4 250 000	¢4 250 000
54701	BRF-281()38-07	FHWA Approved	Total		\$1,250,000	\$1,250,000
Iowa Department of Transportation	IA 281: Elk Run Creek 0.3 mi E of Co Rd V43		Federal Aid		\$1,000,000	\$1,000,000
- Tanoportation	Bridge Replacement		Regional			
			Swap			
55792	STP-PA30()2C-07	FHWA Approved	Total		\$4,570,000	\$4,570,000
MPO 30 / INRCOG	On US 218 S, from MP 186.4 E 0.6 miles to MP 187.0		Federal Aid		\$914,000	\$914,000
	Pavement Rehab		Regional		\$914,000	\$914,000
			Swap			
53121	STP-S-C007()5E-07	FHWA Approved	Total		\$1,790,000	\$1,790,000
Black Hawk County	On D 38, from Hwy 218 E to City of Gilbertville		Federal Aid		\$1,328,711	\$1,328,711
	HMA Resurfacing with Milling		Regional		\$1,328,711	\$1,328,711
			Swap			
54751	STP-U-2432()70-07	FHWA Approved	Total		\$3,026,970	\$3,026,970
Evansdale	In the city of Evansdale, On W Gilbert Dr, from River Forest Rd E 0.8 miles to Grand Blvd		Federal Aid		\$2,421,576	\$2,421,576
	PCC Pavement - Replace		Regional		\$2,421,576	\$2,421,576
	rec ravement - Replace		Swap			
55514	STP-U-8155()70-07	FHWA Approved	Total		\$760,000	\$760,000
Waterloo	In the city of Waterloo, On N ELK RUN RD, from Newell St S 0.3 miles to Business Entrance		Federal Aid		\$585,000	\$585,000
			Regional		\$585,000	\$585,000
	PCC Pavement - Replace, PCC Pavement Widening		Swap			

Project ID	Project Number  Location  Work Codes	Approval Level		2025	2026	2027	2028	Totals
Sponsor		Letting Date						
STIP ID								
STBG								
55745	BRF-218()38-07	FHWA Approved	Total				\$750,000	\$750,000
Iowa Department of	US 218: NB 218 to SB IA 27/58 (Ramp J) N of IA 57		Federal Aid				\$600,000	\$600,000
Transportation	in Waterloo		Regional					
	Pave		Swap					
TAP								
52414	TAP-R-2432()8T-07	FHWA Approved	Total	\$428,410				\$428,410
Evansdale	In the city of Evansdale, On Elk Run Creek Levee		Federal Aid	\$295,728				\$295,728
25053	Trail, from Gilbert Dr NE 1.02 miles to Lafayette Rd		Regional	\$295,728				\$295,728
	Ped/Bike Grade & Dave		Swap					
52416	TAP-U-8155()8I-07	FHWA Approved	Total	\$666,542				\$666,542
Waterloo	In the city of Waterloo, On Sergeant Rd Trail BRs, from 550' SW of W Shaulis Rd NE 4.1 miles to 90' NE of W 3rd St	from 550' SW of W Shaulis Rd NE 4.1 miles to 90'	Federal Aid	\$465,233				\$465,233
25054			Regional	\$465,233				\$465,233

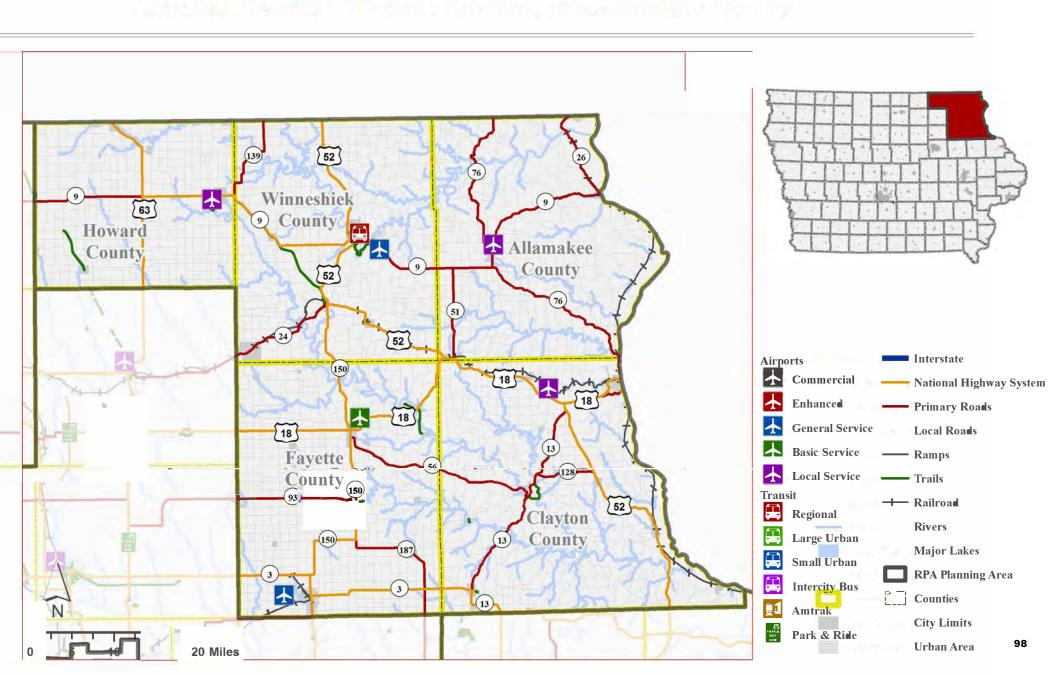
Swap

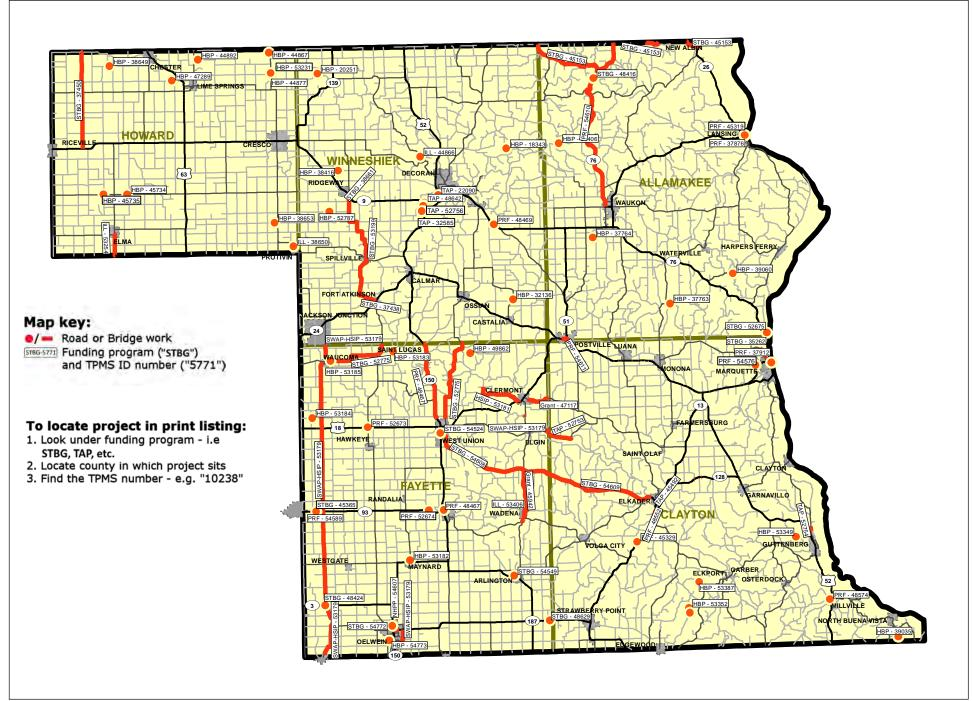
Ped/Bike Structures

### **Upper Explorerland Regional Planning Commission (RPA 1)**

325 Washington Street, Suite A, Decorah, IA 52101

Phone: 563-382-6171 | www.uerpc.org





**RPA-01 - Upper Explorerland Regional Planning Commission** 

### RPA 1

Project ID	Project Number	Approval Level		2025	2026	2027	2028	Totals
Sponsor	Location	Letting Date						
STIP ID	Work Codes							
Grant								
53179	RS-C033(154)61-33	FHWA Approved	Total	\$6,093,000				\$6,093,000
Fayette County	V68 from Fairbank north to Co Ln, Outer Rd	1/22/2025	Federal Aid	\$4,300,000				\$4,300,000
25144	from18th St to HWY3, B64 From Elgin to Co Ln		Regional					
	HMA Resurfacing with Milling, HMA Paved Shoulder - New		Swap	\$1,370,000				\$1,370,000
47117	RS-C033(159)61-33	FHWA Approved	Total	\$2,020,000				\$2,020,000
Fayette County	On Apple Road from Olive St in Clermont to the	2/18/2025	Federal Aid	\$436,300				\$436,300
25143	County Line		Regional					
	HMA Resurfacing/Cold-in-Place Recycling		Swap					
52775	RS-C033(163)61-33	FHWA Approved	Total		\$8,230,000			\$8,230,000
Fayette County	wette County  W42 from Lincoln Way in West Union north to the County Line, B44 from V68 to W14, W14 from B44 North to the County Line	1/21/2026	Federal Aid		\$6,263,600			\$6,263,600
			Regional		\$2,650,000			\$2,650,000
	HMA Resurfacing/Cold-in-Place Recycling, HMA Paved Shoulder - New		Swap		\$500,000			\$500,000
45942	RS-C033(160)61-33	FHWA Approved	Total			\$3,369,000		\$3,369,000
Fayette County	DIAMOND RD - W51 Intersection and W51 from HWY 56 to Kornhill Rd	3/16/2027	Federal Aid			\$1,957,000		\$1,957,000
	HMA Resurfacing/Cold-in-Place Recycling, HMA		Regional					
	Paved Shoulder - New		Swap					
НВР								
54773	BRM-5657(614)8N-33	FHWA Approved	Total	\$3,500,000				\$3,500,000
Oelwein	In the city of Oelwein, On 10TH ST SW, Over	4/15/2025	Federal Aid	\$1,200,000				\$1,200,000
25089	OTTER CREEK, S28 T91 R09		Regional					
	Bridge Replacement - Other		Swap	\$300,000				\$300,000
55879	BROS-6427(601)8J-45	FHWA Approved	Total	\$1,200,000				\$1,200,000
Riceville	In the city of Riceville, On WOODLAND AVE, Over		Federal Aid	\$1,200,000				\$1,200,000
25647	647 WATSON CREEK, S25 T99 R15		Regional					
	Bridge Replacement		Swap					

Project ID	Project Number	Approval Level		2025	2026	2027	2028	Totals
Sponsor Location	Location	<b>Letting Date</b>						
STIP ID	Work Codes							
НВР								
55878	BROS-8032(601)8J-22	FHWA Approved	Total	\$1,500,000				\$1,500,000
Volga City	In the city of Volga City, On OAK ST, Over NAGLE		Federal Aid	\$1,500,000				\$1,500,000
25646	CREEK, S10 T92 R06	-	Regional					
	Bridge Replacement		Swap					
36406	BROS-C003(70)5F-03	FHWA Approved	Total	\$700,000				\$700,000
Allamakee County	On Ellingson Bridge Drive, Over PATTERSON	2/18/2025	Federal Aid	\$700,000				\$700,000
25536	CREEK, S29 T99N R06W	_	Regional					
	Bridge Replacement		Swap					
39035	BROS-C022(103)8J-22	FHWA Approved	Total	\$500,000				\$500,000
Clayton County	On Coffee Rd, Over PLUM CREEK, S34 T91 R1	. /	Federal Aid	\$500,000				\$500,000
25475	Bridge Replacement	-	Regional					
			Swap					
53183	BROS-C033(156)8J-33	FHWA Approved	Total	\$560,000				\$560,000
Fayette County	On P AVE, Over UNNAMED CREEK, S3 T95 R09	12/17/2024	Federal Aid	\$460,000				\$460,000
25141	Bridge Replacement		Regional					
			Swap					
55072	BROS-C033(161)8J-33	FHWA Approved	Total	\$1,500,000				\$1,500,000
Fayette County	On EAGLE RD, Over QUINN CR, S19 T95 R07	8/19/2025	Federal Aid	\$1,400,000				\$1,400,000
25142	Bridge Replacement-CCS	_	Regional					
			Swap					
38649	BROS-C045(98)8J-45	FHWA Approved	Total	\$610,000				\$610,000
Howard County	On 25th St, Over Staff Creek, S13 T100 R14	12/17/2024	Federal Aid	\$610,000				\$610,000
25524	Bridge Replacement		Regional					
			Swap					
18343	BROS-C096()8J-96	FHWA Approved	Total	\$1,000,000				\$1,000,000
Winneshiek County	On Pleasent View Rd., Over Canoe Creek, S33 T99	1,,	Federal Aid	\$1,000,000				\$1,000,000
25593	R7	_	Regional					
	Bridge Replacement		Swap					
			Citap					

Project ID	Project Number	Approval Level		2025	2026	2027	2028	Totals
Sponsor	Location	Letting Date						
STIP ID	Work Codes							
НВР								
34720	BROS-C096(164)5F-96	FHWA Approved	Total	\$460,000				\$460,000
Winneshiek County	On HIGHLANDVILLE RD, Over NORTH BEAR	-	Federal Aid	\$460,000				\$460,000
25594	CREEK, Sec 15-T100N Bridge Replacement		Regional					
			Swap					
44877	BRS-C045(99)60-45	FHWA Approved	Total	\$675,000				\$675,000
Howard County	On V58, Over Nichols Creek, S22 T100 R11	1/22/2025	Federal Aid	\$540,000				\$540,000
25525	Bridge Replacement		Regional					
			Swap	\$135,000				\$135,000
37764	BROS-C003(14l1)8J-03	FHWA Approved	Total		\$600,000			\$600,000
Allamakee County	On Picnic Woods Drive, Over TEEPLE CREEK, S14		Federal Aid		\$600,000			\$600,000
	T97N R06W		Dogional					

Project ID	Project Number	Approval Level		2025	2026	2027	2028	Totals
Sponsor STIP ID	Location	<b>Letting Date</b>						
	Work Codes							
НВР								
47289	BROS-C045(103)8J-45	FHWA Approved	Total		\$775,000			\$775,000
Howard County	On 40th St, Over Beaver Creek, S24 T100 R13	12/16/2025	Federal Aid		\$775,000			\$775,000
	Bridge Replacement		Regional					
			Swap					
38416	BROS-C096()8J-96	FHWA Approved	Total		\$400,000			\$400,000
Winneshiek County	Winneshiek County On 270th St., Over SMALL RUNNING CREEK, S3		Federal Aid		\$400,000			\$400,000
Bridge Replacement	T98N R10W		Regional					
	Bridge Replacement		Swap					
55462	BROS-C096(163)8J-96	FHWA Approved	Total		\$1,200,000			\$1,200,000
Winneshiek County	On 230TH ST, Over TURKEY RIVER, S27 T98 R10		Federal Aid		\$1,200,000			\$1,200,000
			Regional					
			Swap					
53231	BRS-C045(102)60-45	FHWA Approved	Total		\$607,500			\$607,500
Howard County	On V 58, Over Upper Iowa, S22 T100 R11	12/16/2025	Federal Aid		\$486,000			\$486,000
	Bridge Replacement		Regional					
			Swap		\$121,500			\$121,500
39060	BROS-C003(31F1)5F-03	FHWA Approved	Total			\$950,000		\$950,000
Allamakee County	On B25(State Forest Road), Over PAINT CREEK,		Federal Aid			\$950,000		\$950,000
	S31 T97N R03W		Regional					
	Bridge Replacement		Swap					
53387	BROS-C022()8J-22	FHWA Approved	Total			\$1,000,000		\$1,000,000
Clayton County	On HAMLET RD, Over BEAR CREEK, S33 T92 R04		Federal Aid			\$1,000,000		\$1,000,000
Bridge Replacemer	Bridge Replacement		Regional					
			Swap					
20251	BROS-C096()5F-96	FHWA Approved	Total			\$1,100,000		\$1,100,000
Winneshiek County	On 360TH ST, Over UPPER IOWA RIVER, S21		Federal Aid			\$1,100,000		\$1,100,000
	T100 R10		Regional					
	Bridge Replacement		Swap					

Project ID	Project Number	Approval Level	2025	2026	2027	2028	Totals
Sponsor	Location	<b>Letting Date</b>					
STIP ID	Work Codes						

#### HBP

45734	BRS-C045()60-45	FHWA Approved	Total	\$450,000		\$450,000
Howard County	On A46, Over Crane Creek, S20 T98 R13		Federal Aid	\$360,000		\$360,000
	Bridge Replacement		Regional			
			Swap	\$90,000		\$90,000
45735	BRS-C045()60-45	FHWA Approved	Total	\$450,000		\$450,000
Howard County			Federal Aid	\$360,000		\$360,000
	Bridge Replacement		Regional			
			Swap	\$90,000		\$90,000
55178	BRS-C045()60-45	FHWA Approved	Total	\$750,000		\$750,000
Howard County On V 58, Over BOHEMIAN CREEK, S13 T97 R11		Federal Aid	\$600,000		\$600,000	
	Bridge Replacement-CCS		Regional			
			Swap	\$150,000		\$150,000
37527	BHS-C045()63-45	FHWA Approved	Total		\$300,000	\$300,000
Howard County	On A46, Over Crane Creek, S14 T98 R13		Federal Aid		\$240,000	\$240,000
	Bridge Rehabilitation		Regional			
			Swap		\$60,000	\$60,000
53389	BROS-C022()8J-22	FHWA Approved	Total		\$500,000	\$500,000
Clayton County	On 265TH ST, Over STREAM, S29 T93 R06		Federal Aid		\$500,000	\$500,000
	Bridge Replacement		Regional			
			Swap			
51171	BROS-C096()8J-96	FHWA Approved	Total		\$400,000	\$400,000
Winneshiek County	On FERRIS ML RD, Over CREEK, S24 T99 R07		Federal Aid		\$400,000	\$400,000
	Bridge Replacement-CCS		Regional			
			Swap			
53200	BROS-C096()8J-96	FHWA Approved	Total		\$350,000	\$350,000
Winneshiek County	On COLDWATER CRK RD, Over CREEK, S32 T100 R09		Federal Aid		\$350,000	\$350,000
	Bridge Replacement		Regional			
	Bridge Replacement		Swap			

Project ID	Project Number	Approval Level	2025	2026	2027	2028	Totals
Sponsor	Location	<b>Letting Date</b>					
STIP ID	Work Codes						

#### HBP

39056	BRS-C003(18K3)60-03	FHWA Approved	Total	\$1,050,000	\$1,050,000
Allamakee County	On X42(Lansing Harpers Road), Over VILLAGE CREEK, S18 T98N R03W		Federal Aid	\$840,000	\$840,000
			Regional Swap		
	Bridge Replacement			\$210,000	\$210,000
53241	BRS-C045()60-45	FHWA Approved	Total	\$500,000	\$500,000
Howard County C	On T68, Over Wapsipinicon River, S7 T99 R14		Federal Aid	\$400,000	\$400,000
	Bridge Replacement		Regional		
			Swap	\$100,000	\$100,000
53242	BRS-C045()60-45	FHWA Approved	Total	\$350,000	\$350,000
Howard County	On V 36, Over Upper Iowa, S8 T100 R12		Federal Aid	\$280,000	\$280,000
	Culvert Replacement		Regional		
			Swap	\$70,000	\$70,000

### ILL

44866	ILL-C096(158)92-96	FHWA Approved	Total	\$2,200,000			\$2,200,000
Winneshiek County	On W 20, Over UPPER IOWA RIVER, S31 T99 R08	3/18/2025	Federal Aid				
	Bridge Replacement		Regional				
			Swap				
38650	ILL-C045()92-45	FHWA Approved	Total		\$750,000		\$750,000
Howard County	On V58, Over Bohemian Creek, S13 T97 R11		Federal Aid				
	Bridge Replacement		Regional				
			Swap				
53254	ILL-C045()92-45	FHWA Approved	Total			\$1,400,000	\$1,400,000
Howard County	On V18, from 100th St N 2.2 miles to Main St, Elma		Federal Aid				
	PCC Overlay		Regional				
			Swap				
44869	ILL-C096()92-96	FHWA Approved	Total			\$1,200,000	\$1,200,000
Winneshiek County	On A 52, Over TROUT CREEK, S21 T98 R07		Federal Aid				
	Bridge Replacement		Regional				
			Swap				

Project ID	Project Number	Approval Level		2025	2026	2027	2028	Totals
Sponsor	Location	<b>Letting Date</b>						
STIP ID	Work Codes							
ILL								
44870	ILL-C096()92-96	FHWA Approved	Total				\$1,300,000	\$1,300,000
Winneshiek County	On 370TH ST, Over Upper Iowa River, S18 T100		Federal Aid					
	Bridge Replacement, Grading	-	Regional					
	bridge Replacement, Grading		Swap					
44872	ILL-C096()92-96	FHWA Approved	Total				\$1,200,000	\$1,200,000
Winneshiek County	On LUNDY BRG RD, Over UPPER IOWA RIVER, \$36 T99 R07		Federal Aid					
			Regional					
	Bridge Replacement		Swap					
44874	ILL-C096()92-96	FHWA Approved	Total				\$2,500,000	\$2,500,000
Winneshiek County	On 244TH AVE, Over UPPER IOWA RIVER, S10 T99 R09		Federal Aid					
	Bridge Replacement, Grading	-	Regional					
	Bridge Replacement, Grading		Swap					
37441	ILL-C096()92-96	FHWA Approved	Total				\$2,000,000	\$2,000,000
Winneshiek County	On 143RD AVE, Over UPPER IOWA RIVER, S9 T98 R07		Federal Aid					
	Bridge Replacement	-	Regional					
	Shage Replacement		Swap					
MISC								
54895	MISC-NATLPSSTWD()XX-03	FHWA Approved	Total	\$3,500,000				\$3,500,000
National Park Service	Effigy Mounds National Monument: Rehabilitate Parking Area		Federal Aid	\$3,500,000				\$3,500,000
25642	Miscellaneous	-	Regional					
25042	Miscellatieous		Swap					
NHPP								
55611	NHSX-009()3H-96	FHWA Approved	Total			\$4,124,000		\$4,124,000
Iowa Department of	IA 9: In Decorah, from US 52 to near Pleasant Ave		Federal Aid			\$3,299,200		\$3,299,200
Transportation	Pave		Regional					
			Swap					
DOT Note: Will use Y	237		- 1					

Project ID	Project Number	Approval Level	2025	2026	2027	2028	Totals
Sponsor	Location	<b>Letting Date</b>					
STIP ID	Work Codes						

37876	BRFN-009()39-03	FHWA Approved	Total	\$20,000			\$20,000	\$40,000
Iowa Department of	IA 9: Mississippi River in Lansing (State Share)		Federal Aid					
Transportation	Bridge Cleaning		Regional					
25272			Swap					
37912	BRFN-018()39-22	FHWA Approved	Total	\$20,000	\$20,000	\$20,000	\$20,000	\$80,000
Iowa Department of	US 18: Mississippi River in Marquette (State Share)		Federal Aid					
Transportation	Bridge Cleaning		Regional					
25273			Swap					
48574	BRFN-052()39-22	FHWA Approved	Total	\$921,000				\$921,000
Iowa Department of	US 52: Turkey River in Millville		Federal Aid					
Transportation	Bridge Deck Overlay		Regional					
25274			Swap					
48552	STPN-013()2J-22	FHWA Approved	Total	\$240,000				\$240,000
Iowa Department of Transportation	IA 13: 0.05 mi E of Empire Rd and 0.2 mi SW of IA 56		Federal Aid					
25271	Rip Rap		Regional					
52673	BRFN-018()39-33	FHWA Approved	Swap Total		\$296,000			\$296,000
lowa Department of	US 18: Drainage Ditch 0.1 mi W of Co Rd W14	T TIVA Approved	Federal Aid		\$290,000			Ψ230,000
Transportation	Bridge Deck Overlay							
	I have been eveney		Regional					
F2674	PDEN 002() 20 22	ELIMA Approved	Swap		¢cc0 000			¢¢¢0,000
	BRFN-093()39-33 IA 93: Coulee Creek 1.4 mi W of IA 150	FHWA Approved	Total		\$668,000			\$668,000
Iowa Department of Transportation			Federal Aid					
- 1	Bridge Deck Overlay		Regional					
			Swap					

Project ID	Project Number	Approval Level		2025	2026	2027	2028	Totals
Sponsor	Location	Letting Date						
STIP ID	Work Codes							
PRF		·				·		
45319	STPN-009()2J-03	FHWA Approved	Total		\$270,000			\$270,000
Iowa Department of	IA 9: Mississippi River in Lansing (State Share)		Federal Aid					
Transportation	Traffic Signs		Regional					
			Swap					
STBG								
48629	BRF-003()38-33	FHWA Approved	Total	\$2,583,000				\$2,583,000
Iowa Department of	IA 3: Maquoketa River 1.7 mi E of IA 187		Federal Aid	\$2,066,400				\$2,066,400
Transportation	Bridge Replacement		Regional					
25268			Swap					
48424	BRF-003()38-33	FHWA Approved	Total	\$2,296,000				\$2,296,000
Iowa Department of Transportation	IA 3: Little Wapsipinicon River 0.2 mi W of Co Rd V68		Federal Aid	\$1,836,800				\$1,836,800
25269	Bridge Replacement, Wetland Mitigation		Regional					
			Swap					
48416	BRF-076-2()38-03	FHWA Approved	Total	\$6,190,757				\$6,190,757
Iowa Department of Transportation	IA 76: Waterloo Creek 2.2 mi N of Co Rd A26		Federal Aid	\$4,952,606				\$4,952,606
25270	Bridge Replacement-PPCB		Regional					
			Swap					
45365	BRF-093()38-33	FHWA Approved	Total	\$812,000			_	\$812,000
Iowa Department of Transportation	IA 93: Stream 0.7 mi W of Co Rd V68		Federal Aid	\$649,600				\$649,600
25267	Culvert Replacement		Regional					
23207			Swap					
20	RGPL-PA01(RTP)ST-00	FHWA Approved	Total	\$52,500	\$55,125	\$57,875	\$60,769	\$226,269
RPA 1	UERPC RPA-1 - TPWP supplemental STBG		Federal Aid	\$42,000	\$44,100	\$46,300	\$48,615	\$181,015
25027	Trans Planning		Regional	\$42,000	\$44,100	\$46,300	\$48,615	\$181,015
			Swap					
55464	STP-S-7180(603)5E-96	FHWA Approved	Total	\$387,500				\$387,500
Winneshiek County	On N MAIN ST, from N CL S 0.8 miles to S CL		Federal Aid	\$310,000				\$310,000
25592			Regional	\$387,500				\$387,500
			Swap	\$77,500				\$77,500

Project ID	Project Number	Approval Level		2025	2026	2027	2028	Totals
Sponsor	Location	Letting Date						
STIP ID	Work Codes	-						
STBG				·				
45153	STP-S-C003(A16 & A11)5E-03	FHWA Approved	Total	\$4,200,000				\$4,200,000
Allamakee County	On A16 from Hwy 76 to MN Line and A11 from		Federal Aid	\$2,300,000				\$2,300,000
25535	Hwy 26 to MN line	_	Regional	\$2,300,000				\$2,300,000
	HMA Resurfacing with Milling		Swap					
52675	BRF-076()38-03	FHWA Approved	Total		\$1,107,000			\$1,107,000
Iowa Department of	IA 76: Yellow River 3.0 mi S of Co Rd X52		Federal Aid		\$885,600			\$885,600
Transportation	Bridge Deck Overlay	-	Regional					
			Swap					
54524	BRF-150()38-33	FHWA Approved	Total			\$1,148,000		\$1,148,000
Iowa Department of	IA 150: Otter Creek 0.2 mi N of IA 56 in West		Federal Aid			\$918,400		\$918,400
Transportation	Union	_	Regional					
	Bridge Deck Overlay		Swap					
54549	BRF-187()38-33	FHWA Approved	Total			\$1,510,000		\$1,510,000
Iowa Department of	IA 187: Brush Creek 0.5 mi W of Co Rd W51		Federal Aid			\$1,208,000		\$1,208,000
Transportation	Bridge Replacement, Right of Way		Regional					
			Swap					
35262	STP-S-C022()5E-22	FHWA Approved	Total			\$4,600,000		\$4,600,000
Clayton County	On B45, from Marquette city limits north 1.2 Miles		Federal Aid			\$2,650,000		\$2,650,000
	to top of hill, S9,10 T95 R03	_	Regional			\$2,650,000		\$2,650,000
	Pavement Rehab, Slope Improvement, Guardrail		Swap					
55676	BRF-009()38-96	FHWA Approved	Total				\$820,000	\$820,000
Iowa Department of	IA 9: Division St 0.6 mi E of IA 52 in Decorah		Federal Aid				\$656,000	\$656,000
Transportation	Pave		Regional					
			Swap					
DOT Note: Will use Y	237		-		I	I	I	
55610	STP-009()2C-03	FHWA Approved	Total				\$1,955,000	\$1,955,000
Iowa Department of	IA 9: In Lansing, North 7th Street to near Hale		Federal Aid				\$1,564,000	\$1,564,000
Transportation	Street	-	Regional					
	Pave		Swap					

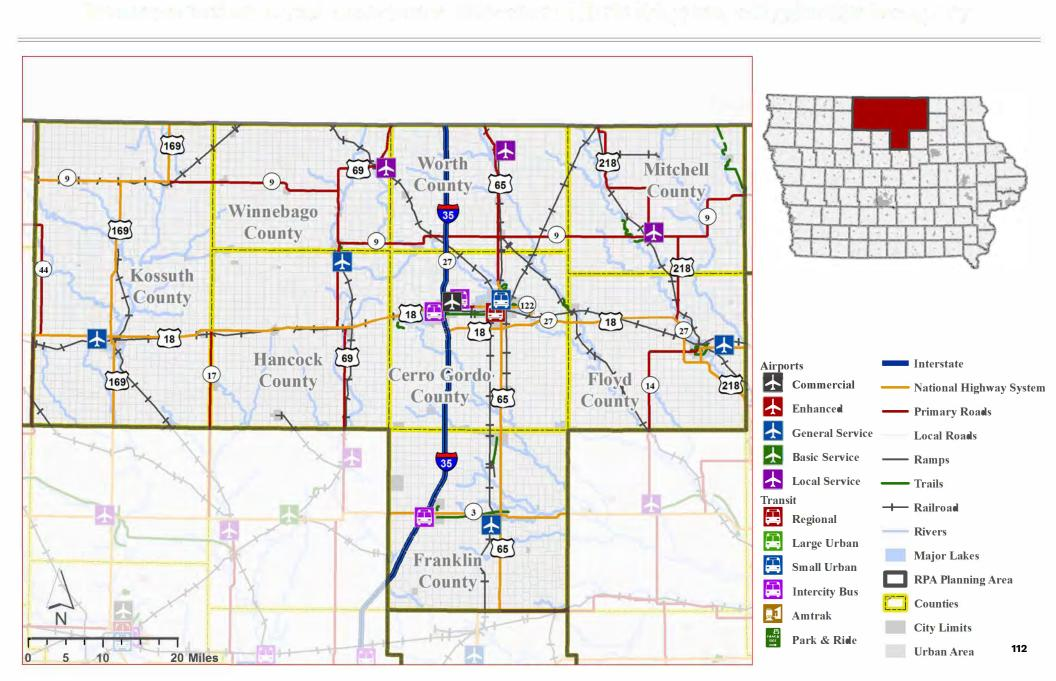
Project ID	Project Number	Approval Level		2025	2026	2027	2028	Totals
Sponsor	Location	Letting Date						
STIP ID	Work Codes							
STBG			<u> </u>	·				
53201	STP-S-C096()5E-96	FHWA Approved	Total				\$3,800,000	\$3,800,000
Winneshiek County	On W 42, from St Hwy 9 S 10 miles to Ossian NCL		Federal Aid				\$2,500,000	\$2,500,000
	HMA Resurfacing/Cold-in-Place Recycling		Regional				\$2,500,000	\$2,500,000
			Swap					
SWAP-HSIP							·	
37723	HSIP-SWAP-C022(104)FJ-22	DOT Approved	Total	\$7,730,000				\$7,730,000
Clayton County	On X28, from ECL Farmersburg, N to St Hwy 18 and	4/15/2025	Federal Aid					
	On B45, from ECL Monona, E 10.4 miles to NE 1/4 of NE 1/4, S9-T95N-R3W		Regional					
	HMA Resurfacing with Milling		Swap	\$330,000				\$330,000
TAP				-	<u> </u>			
45492	TAP-R-C022(99)8T-22	FHWA Approved	Total	\$854,233				\$854,233
Clayton County	Pony Hollow Trail Extension along Iowa 13 from	2/18/2025	Federal Aid	\$192,000				\$192,000
Conservation Board	250th Street to Grape Road		Regional	\$192,000				\$192,000
25031	Ped/Bike Paving		Swap					
55884	TAP-R-C045()8T-45	FHWA Approved	Total	\$166,200				\$166,200
Howard County	Design Engineering & Project Development: Wapsi		Federal Aid	\$46,311				\$46,311
Conservation Board	Great Western Line Trail Renovation (Elma, IA to Acme, IA)		Regional	\$46,311				\$46,311
25649	Ped/Bike Development		Swap					
48642	TAP-R-C096()8T-96	FHWA Approved	Total	\$487,830				\$487,830
Winneshiek County	On Dry Run Trail, Over Multiple Drainages		Federal Aid	\$180,056				\$180,056
Conservation Board	Ped/Bike Structures		Regional	\$180,056				\$180,056
25041			Swap					
32585	TAP-R-C096(148)8T-96	FHWA Approved	Total	\$320,000				\$320,000
Winneshiek County	Trail Bridge (Phase VI) On Dry Run Trail, Over Dry	9/16/2025	Federal Aid	\$116,000				\$116,000
Conservation Board	Run Creek		Regional	\$116,000				\$116,000
25107	Ped/Bike Structures		Swap					
52756	TAP-R-C096()8T-96	FHWA Approved	Total		\$412,500			\$412,500
Winneshiek County	On Dry Run Trail, Over ravine/drainage, approx.		Federal Aid		\$133,000			\$133,000
Conservation Board	0.33 miles NW from US-52 mm 147		Regional		\$133,000			\$133,000
	Ped/Bike Structures		Swap					

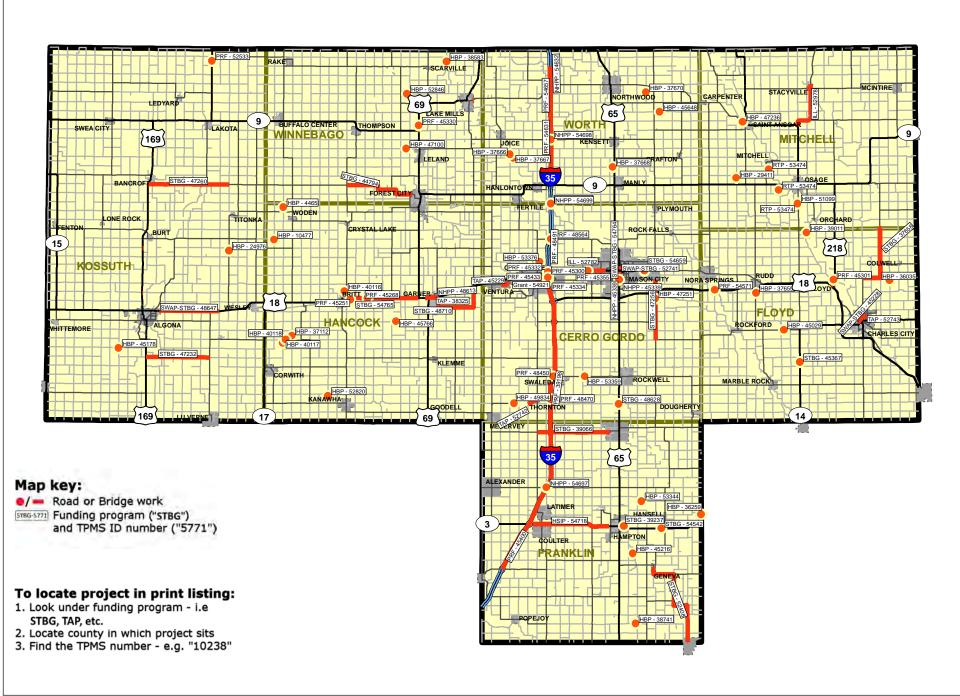
Project ID	Project Number	Approval Level		2025	2026	2027	2028	Totals
Sponsor	Location	<b>Letting Date</b>						
STIP ID	Work Codes							
TAP								
55883	TAP-R-C022()8T-22	FHWA Approved	Total				\$1,624,850	\$1,624,850
Clayton County	Pony Hollow Trail Extension, E of IA-13, from S High		Federal Aid				\$1,200,000	\$1,200,000
Conservation Board	Street N 1 miles to Grape Rd		Regional				\$1,200,000	\$1,200,000
	Ped/Bike Paving		Swap					

# North Iowa Area Council of Governments (RPA 2)

526 6th Street SW, Mason City, IA 50401

Phone: 641-423-0491 | www.niacog.org





RPA-02 - North Iowa Area Council of Governments

# RPA 2

Project ID	Project Number	Approval Level		2025	2026	2027	2028	Totals
Sponsor	Location	Letting Date						
STIP ID	Work Codes							
HBP				'	'			
55874	BROS-6427(601)8J-66	FHWA Approved	Total	\$1,510,000				\$1,510,000
Riceville	In the city of Riceville, On WOODLAND AVE, Over		Federal Aid	\$1,200,000				\$1,200,000
25645	WATSON CREEK, S25 T99 R15		Regional					
	Bridge Replacement		Swap					
45216	BROS-C035(119)8J-35	FHWA Approved	Total	\$375,000				\$375,000
Franklin County	On RAIL AVE, Over SMALL STREAM, S14 T91 R20	2/18/2025	Federal Aid	\$375,000				\$375,000
25450	Bridge Replacement		Regional					
			Swap					
40118	BROS-C041(143)5F-41	FHWA Approved	Total	\$325,000				\$325,000
Hancock County	On B 46, Over BOONE RIVER, S16 T95 R26	1/22/2025	Federal Aid	\$325,000				\$325,000
25178	RCB Culvert New - Single Box		Regional					
			Swap					
40117	BROS-C041(144)8J-41	FHWA Approved	Total	\$325,000				\$325,000
Hancock County	On R 18, Over BOONE RIVER, S21 T95 R26	1/22/2025	Federal Aid	\$325,000				\$325,000
25177	RCB Culvert New - Single Box		Regional					
			Swap					
37112	BROS-C041(145)8J-41	FHWA Approved	Total	\$325,000				\$325,000
Hancock County	On DEER AVE, Over BOONE RIVER, S15 T95 R26	1/22/2025	Federal Aid	\$325,000				\$325,000
25175	Bridge Replacement		Regional					
			Swap					
37667	BROS-C098(88)8J-98	FHWA Approved	Total	\$450,000				\$450,000
Worth County	On A39, Over Winans Creek, S10 T98 R22	5/20/2025	Federal Aid	\$450,000				\$450,000
25441	Bridge Replacement		Regional					
			Swap					
53359	BRS-C017()60-17	FHWA Approved	Total	\$731,032				\$731,032
Cerro Gordo	On B 60, Over BEAVER DAM CREEK, S12 T94 R21		Federal Aid	\$584,826				\$584,826
County	Bridge Replacement	_	Regional					
25445			Swap	\$146,206				\$146,206

Project ID	Project Number	Approval Level	2025	2026	2027	2028	Totals
Sponsor	Location	<b>Letting Date</b>					
STIP ID	Work Codes						

40116	BRS-C041(146)60-41	FHWA Approved	Total	\$300,000			\$300,000
Hancock County	On R35, Over W BRANCH IOWA RIVER, S21 T96	1/22/2025	Federal Aid	\$240,000			\$240,000
25176	R25		Regional				
	Bridge Replacement		Swap	\$60,000			\$60,000
37655	BROS-C034(109)8J-34	FHWA Approved	Total		\$750,000		\$750,000
Floyd County	On 170TH ST, Over FLOOD CREEK, on NLINE S30 T96 R17	7/15/2025	Federal Aid		\$750,000		\$750,000
	Bridge Replacement		Regional				
	bridge Replacement		Swap				
38741	BROS-C035(122)8J-35	FHWA Approved	Total		\$350,000		\$350,000
Franklin County	On 40th Street, Over BEAVER CREEK, S26 T90N	11/18/2025	Federal Aid		\$350,000		\$350,000
			Regional				
	Bridge Replacement		Swap				
45766	BROS-C041()5F-41	FHWA Approved	Total		\$200,000		\$200,000
Hancock County O	On B40, Over DD #6, S4 T95 R24		Federal Aid		\$200,000		\$200,000
	Bridge Replacement		Regional				
			Swap				
29444	BROS-C055(781201)5F-55	FHWA Approved	Total		\$960,000		\$960,000
Kossuth County	On P60, Over BUFFALO CREEK, on WLINE S12 T97 R28. Portland Township		Federal Aid		\$960,000		\$960,000
	Bridge Replacement		Regional				
	bridge Replacement		Swap				
45648	BROS-C098()8J-98	FHWA Approved	Total		\$450,000		\$450,000
Worth County	On 440TH ST, Over DRAINAGE DITCH, S8 T99 R19		Federal Aid		\$450,000		\$450,000
	Bridge Replacement		Regional				
			Swap				
47251	BRS-C017()60-17	FHWA Approved	Total		\$400,000		\$400,000
Cerro Gordo	On S 56, Over creek, from Highway 218 S approx.		Federal Aid		\$320,000		\$320,000
County	0.6 miles to Culvert, S29 T96 R19		Regional				
E	Bridge Replacement		Swap		\$80,000		\$80,000

Project ID	Project Number	Approval Level		2025	2026	2027	2028	Totals
Sponsor	Location	<b>Letting Date</b>						
STIP ID	Work Codes							
HBP								
54931	BRS-C066()60-66	FHWA Approved	Total		\$350,000			\$350,000
	On A 31, Over CREEK, S23 T99 R16				\$280,000			\$280,000

54931	BRS-C066()60-66	FHWA Approved	Total	\$350,00	0	\$350,0
Mitchell County	On A 31, Over CREEK, S23 T99 R16		Federal Aid	\$280,00	0	\$280,0
	Bridge Replacement		Regional			
			Swap	\$70,00	0	\$70,0
51099	BHS-C066()63-66	FHWA Approved	Total		\$700,000	\$700,0
Mitchell County	On T 38, Over BIG CEDAR RIVER, S2 T97 R17		Federal Aid		\$560,000	\$560,0
	Beam/Girder Repair		Regional			
			Swap		\$140,000	\$140,0
39011	BROS-C034()5F-34	FHWA Approved	Total		\$2,600,000	\$2,600,0
Floyd County	On T42, Over CEDAR RIVER, at E1/4 S24 T97N		Federal Aid		\$2,600,000	\$2,600,0
	R17W		Regional			
	Bridge Replacement		Swap			
53344	BROS-C035()8J-35	FHWA Approved	Total		\$400,000	\$400,0
	On 175TH ST, Over SMALL STREAM		Federal Aid		\$400,000	\$400,0
	Bridge New		Regional			
			Swap			
52821	BROS-C041()8J-41	FHWA Approved	Total		\$750,000	\$750,0
Hancock County	On ECHO AVE, Over BOONE RIVER, S23 T94 R26		Federal Aid		\$750,000	\$750,0
	Bridge Replacement		Regional			
			Swap			
52911	BROS-C095()8J-95	FHWA Approved	Total		\$400,000	\$400,0
Winnebago County	On 70th Ave, Over BUFFALO CREEK, S20 T98 R25	12/15/2026	Federal Aid		\$400,000	\$400,0
	RCB Culvert Replacement - Single Box		Regional			
			Swap			
37668	BROS-C098()8J-98	FHWA Approved	Total		\$350,000	\$350,0
Worth County	On 380TH ST, Over Beaver Creek, S16 T98 R20		Federal Aid		\$350,000	\$350,0
	Bridge Replacement		Regional			
			Swap			

Project ID	Project Number	Approval Level		2025	2026	2027	2028	Totals
Sponsor	Location	Letting Date						
STIP ID	Work Codes	_						
HBP		·						
37670	BROS-C098()8J-98	FHWA Approved	Total			\$450,000		\$450,000
Worth County	On SPRUCE AVE, Over DRAINAGE DITCH, S31 T100 R19		Federal Aid			\$450,000		\$450,000
	Bridge Replacement		Regional Swap					
53376	BROS-C017()8J-17	FHWA Approved	Total				\$500,000	\$500,000
Cerro Gordo County	On 275th street, Over WILLOW CREEK, S6 T96 R21		Federal Aid				\$500,000	\$500,000
	Bridge Replacement		Regional Swap					
36259	BROS-C035()8J-35	FHWA Approved	Total				\$450,000	\$450,000
Franklin County	On FRANKLIN AVE, Over HARTGRAVE CK, S19 T92 R18		Federal Aid				\$450,000	\$450,000
	Bridge Replacement		Regional Swap					
53449	BROS-C066()8J-66	FHWA Approved	Total				\$600,000	\$600,000
Mitchell County	On T 54, Over WAPSIPINICON RIVER, S18 T100 R15		Federal Aid				\$600,000	\$600,000
	Bridge Replacement		Regional Swap					
45029	BRS-C034()60-34	FHWA Approved	Total				\$800,000	\$800,000
Floyd County	B45 over Flood Creek, Section 10 Township 95 range 17.		Federal Aid				\$640,000	\$640,000
	Bridge Replacement		Regional Swap				\$160,000	\$160,000
55490	BRS-C055(980210)60-55	FHWA Approved	Total				\$800,000	\$800,000
Kossuth County	On A 30, Over Union Slough Ditch, S2 T99 R28		Federal Aid				\$640,000	\$640,000
	Bridge Replacement-CCS		Regional					
			Swap				\$160,000	\$160,000
LL								
52782	ILL-4822()93-17	FHWA Approved	Total	\$50,000,000				\$50,000,000
Mason City	In the city of Mason City, IA 122 West		Federal Aid					
25068	Reconstruction Project		Regional					
	Planning Study		Swap					

Project ID	Project Number	Approval Level		2025	2026	2027	2028	Totals
Sponsor	Location	<b>Letting Date</b>						
STIP ID	Work Codes							
NHPP								
55740	IMX-035()02-35	FHWA Approved	Total	\$12,900,000				\$12,900,000
Iowa Department of Transportation	I 35: 0.5 mi S of Co Rd C23 to Cerro Gordo County Line (SB)		Federal Aid	\$11,610,000				\$11,610,000
25405	Pave		Regional Swap					
55779	NHSX-003()3H-35	FHWA Approved	Total	\$4,012,000				\$4,012,000
Iowa Department of	IA 3: Wright Co Line to I-35		Federal Aid	\$3,209,600				\$3,209,600
Transportation	Pave		Regional					
25334			Swap					
48613	NHSX-018()3H-41	FHWA Approved	Total	\$2,569,000				\$2,569,000
Iowa Department of Transportation	US 18: E Branch Iowa River to Country Club Dr in Garner		Federal Aid	\$2,055,200				\$2,055,200
25333	Pavement Rehab/Widen, Right of Way		Regional Swap					
55780	NHSX-018()3H-55	FHWA Approved	Total	\$7,859,000				\$7,859,000
Iowa Department of	US 18: ECL Algona to 0.8 mi E of Co Rd P60		Federal Aid	\$6,487,200				\$6,487,200
Transportation	Pave		Regional	\$1,000,000				\$1,000,000
25335			Swap					
DOT Note: Includes \$	\$1,000,000 RPA 2 STBG			'				
45339	NHSX-065()3H-17	FHWA Approved	Total	\$12,209,000				\$12,209,000
Iowa Department of Transportation	US 65: 0.1 mi S of 27th St SW to 6th St S in Mason City		Federal Aid	\$9,767,200				\$9,767,200
25332	Grade and Pave, Traffic Signals, Right of Way		Regional Swap					
DOT Note: Project wi	II utilize Y237			'		'		
54632	IMX-035()02-98	FHWA Approved	Total		\$5,994,000			\$5,994,000
Iowa Department of	I 35: 0.15 mi N of 450th St to 2.0 mi N of Co Rd 105		Federal Aid		\$5,394,600			\$5,394,600
Transportation	Pave		Regional					
			Swap					

Project ID	Project Number	Approval Level		2025	2026	2027	2028	Totals
Sponsor	Location	<b>Letting Date</b>						
STIP ID	Work Codes	-						
NHPP								
54699	IMX-035()02-17	FHWA Approved	Total			\$1,520,000		\$1,520,000
Iowa Department of	I 35: Winnebago River 2.3 mi S of IA 9 (NB?SB)		Federal Aid			\$1,368,000		\$1,368,000
Transportation	Bridge Deck Overlay		Regional					
			Swap					
54697	IMX-035()02-35	FHWA Approved	Total			\$892,000		\$892,000
Iowa Department of	I 35: At the Co Rd C25 Interchange		Federal Aid			\$802,800		\$802,800
Transportation	Bridge Deck Overlay		Regional					
			Swap					
54698	IMX-035()02-98	FHWA Approved	Total			\$824,000		\$824,000
Iowa Department of	I 35: At the Co Rd A38 Interchange		Federal Aid			\$741,600		\$741,600
Transportation	Pave		Regional					
			Swap					
55739	IMX-035()02-17	FHWA Approved	Total				\$14,126,000	\$14,126,000
Iowa Department of Transportation	I 35: 3 mi N of Co Rd B60 to 1 mi N of Co Rd B35 (NB/SB)		Federal Aid				\$12,713,400	\$12,713,400
	Pave	-	Regional					
			Swap					
55742	IMX-035()02-17	FHWA Approved	Total				\$1,320,000	\$1,320,000
Iowa Department of Transportation	I 35: Co Rd B35 2.4 mi S of N Jct US 18 (NB/SB)	_	Federal Aid				\$1,188,000	\$1,188,000
Transportation	Pave		Regional					
			Swap					
55741	IMX-035()02-17	FHWA Approved	Total				\$940,000	\$940,000
Iowa Department of Transportation	I 35: Bailey Creek 2.7 mi N of Co Rd C13 (NB/SB)	_	Federal Aid				\$846,000	\$846,000
Transportation	Pave		Regional					
			Swap					
55743	IMX-035()02-98	FHWA Approved	Total				\$4,112,000	\$4,112,000
Iowa Department of	I 35: UP RR Bridge to 1 mi N of IA 9 (NB/SB)		Federal Aid				\$3,700,800	\$3,700,800
Transportation	Pave		Regional					
			Swap					

Project ID	Project Number	Approval Level	2025	2026	2027	2028	Tota
Sponsor	Location	Letting Date					
STIP ID	Work Codes						

45300	IMN-035()0E-17	FHWA Approved	Total	\$1,659,000	\$1,659,000
Iowa Department of	I 35: IMRL RR 0.2 mi S of N JCT US 18 (NB/SB)		Federal Aid		
Transportation	Bridge Deck Overlay		Regional		
25321			Swap		
48470	IMN-035()0E-17	FHWA Approved	Total	\$579,000	\$579,000
Iowa Department of	I 35: AT Co Rd B65		Federal Aid		
Transportation	Bridge Deck Overlay		Regional		
25322			Swap		
48450	IMN-035()0E-17	FHWA Approved	Total	\$702,000	\$702,000
Iowa Department of	I 35: Co Rd B60		Federal Aid		
Transportation	Bridge Deck Overlay		Regional		
25323			Swap		
45433	IMN-035()0E-17	FHWA Approved	Total	\$1,559,000	\$1,559,000
Iowa Department of	I 35: Main St 0.4 mi S of N JCT US 18 (NB/SB)		Federal Aid		
Transportation	Bridge Deck Overlay		Regional		
25325			Swap		
48491	IMN-035()0E-17	FHWA Approved	Total	\$3,230,000	\$3,230,000
Iowa Department of	I 35: 1 mi N of Co Rd B35 to near Co Rd B20		Federal Aid		
Transportation	Pavement Rehab		Regional		
25326			Swap		
45332	IMN-035()0E-17	FHWA Approved	Total	\$2,059,000	\$2,059,000
Iowa Department of	I 35: At N Jct US 18 (NB/SB)		Federal Aid		
Transportation	Bridge Deck Overlay		Regional		
25327			Swap		
45334	IMN-035()0E-17	FHWA Approved	Total	\$1,826,000	\$1,826,000
Iowa Department of	I 35: 4th Ave S 0.6 mi S of N JCT US 18 (NB & SB)		Federal Aid		
Transportation	Bridge Deck Overlay		Regional		
25328			Swap		

Project ID	Project Number	Approval Level	2025	2026	2027	2028	Totals
Sponsor	Location	<b>Letting Date</b>					
STIP ID	Work Codes						

48564	IMN-035()0E-17	FHWA Approved	Total	\$650,000		\$650,000
Iowa Department of	I 35: Co Rd B20 3.9 mi N of N Jct US 18		Federal Aid			
Transportation	Bridge Deck Overlay		Regional			
25329			Swap			
45400	IMN-035()0E-35	FHWA Approved	Total	\$3,752,000		\$3,752,000
Iowa Department of	I 35: Co Rd C47 to Cerro Gordo Co		Federal Aid			
Transportation	Pavement Rehab		Regional			
25324			Swap			
55783	NHSN-018()2R-41	FHWA Approved	Total	\$352,000		\$352,000
Iowa Department of	US 18: 0.4 mi W of Crane Ave		Federal Aid			
Transportation	Pave		Regional			
25330			Swap			
55784	NHSN-218()2R-34	FHWA Approved	Total	\$1,890,000		\$1,890,000
Iowa Department of	US 218: N Jct Midway Rd to 1.7 mi N of IA 14		Federal Aid			
Transportation	Pave		Regional			
25331			Swap			
55781	STPN-009()2J-66	FHWA Approved	Total	\$1,573,000		\$1,573,000
Iowa Department of	IA 9: In Osage, from Kirkwood Ave to 1st St		Federal Aid			
Transportation	Pave		Regional			
25336			Swap			
52533	BRFN-169()39-55	FHWA Approved	Total		\$322,000	\$322,000
Iowa Department of	US 169: Blue Earth River 0.5 mi S of Co Rd A16		Federal Aid			
Transportation	Bridge Deck Overlay		Regional			
			Swap			
54631	IMN-035()0E-98	FHWA Approved	Total		\$2,456,000	\$2,456,000
lowa Department of	I 35: 1.0 mi N of IA 9 to 0.15 mi N of 450th St		Federal Aid			
Transportation	Pave		Regional			
			Swap			

Project ID	Project Number	Approval Level		2025	2026	2027	2028	Totals
Sponsor	Location	<b>Letting Date</b>						
STIP ID	Work Codes							
PRF								
55782	NHSN-065()2R-17	FHWA Approved	Total		\$66,000			\$66,000
Iowa Department of	US 65: Wetland Bank for Cerro Gordo Co US 65		Federal Aid					
Transportation	Bridge Wetland Mitigation	_	Regional					
	Wetland Mitigation		Swap					
54571	BRFN-018()39-34	FHWA Approved	Total			\$1,283,000		\$1,283,000
Iowa Department of Transportation	US 18: Shell Rock River and Red Ball Rd 1.5 mi E of Co Rd S70		Federal Aid					
Transportation	Bridge Rail Retrofit	_	Regional					
	Bridge Rail Retroit		Swap					
54657	IMN-035()0E-98	FHWA Approved	Total			\$1,415,000		\$1,415,000
Iowa Department of	I 35: SB Weigh Station 3.2 mi N of Co Rd A38	_	Federal Aid					
Transportation	Pave		Regional					
			Swap					
55738	IMN-035()0E-98	FHWA Approved	Total				\$250,000	\$250,000
Iowa Department of Transportation	I 35: 2 mi N of Co Rd 105 to Minnesota State Line (NB/SB)		Federal Aid					
Transportation	Pave	-	Regional					
	i avo		Swap					
RTP								
53474	NRT-C066(085)9G-66	FHWA Approved	Total	\$1,289,210				\$1,289,210
Mitchell County Conservation Board	On Cedar River at Bennett Access, Spring Park Access and T38 Access	2/18/2025	Federal Aid	\$665,050				\$665,050
25129	Access and 138 Access	-	Regional					
25129			Swap					
STBG								
55744	STP-122()2C-17	FHWA Approved	Total	\$5,979,000				\$5,979,000
Iowa Department of Transportation	IA 122: In Mason City, from Pierce Ave to Monroe		Federal Aid	\$4,783,200				\$4,783,200
25406	Ave	_	Regional					
	Fave		Swap					

		Approval Level	2025	2026	2027	2028	Totals
Sponsor Location	n	<b>Letting Date</b>					
STIP ID Work Co	odes						

53374	STP-S-C034(110)5E-34	FHWA Approved	Total	\$3,500,000		\$3,500,000
Floyd County	On B 60, from Highway 14 E 7 miles to T64 and T64	3/18/2025	Federal Aid	\$1,000,000		\$1,000,000
25544	E 5.7 miles to Nashua City Limits		Regional	\$1,000,000		\$1,000,000
	HMA Resurfacing/Cold-in-Place Recycling		Swap			
47232	STP-S-C055(210)5E-55	FHWA Approved	Total	\$1,900,000		\$1,900,000
Kossuth County	On B55, from US 169 E 7 miles to P60	3/18/2025	Federal Aid	\$1,520,000		\$1,520,000
25513	Pavement Rehab		Regional	\$1,520,000		\$1,520,000
			Swap			
48628	BRF-065()38-17	FHWA Approved	Total		\$3,790,000	\$3,790,000
Iowa Department of Transportation	US 65: West Fork Cedar River 2.6 mi N of Co Rd C13		Federal Aid		\$3,032,000	\$3,032,000
Transportation	Bridge Replacement, Right of Way		Regional			
	Bridge Replacement, Right of Way		Swap			
47256 S1	STP-S-C017(252)5E-17	FHWA Approved	Total		\$3,150,000	\$3,150,000
Cerro Gordo County	On S56, from B-47 North to Mason City city limits		Federal Aid		\$2,150,000	\$2,150,000
	HMA Pavement - Replace		Regional		\$2,150,000	\$2,150,000
			Swap			
52408	STP-S-C035()5E-35	FHWA Approved	Total		\$2,600,000	\$2,600,000
Franklin County	On S 56, from Hwy 57 N 12 miles to Main Street,	11/18/2025	Federal Aid		\$1,300,000	\$1,300,000
	Geneva		Regional		\$1,300,000	\$1,300,000
	HMA Resurfacing with Milling		Swap			
48710	STP-S-C041()5E-41	FHWA Approved	Total		\$2,050,000	\$2,050,000
Hancock County	On B36, from ECL of Garner East to R70; On R70,		Federal Aid		\$1,300,000	\$1,300,000
	from B36 to US 18.		Regional		\$1,300,000	\$1,300,000
Pavement Reh	Pavement Renap		Swap			

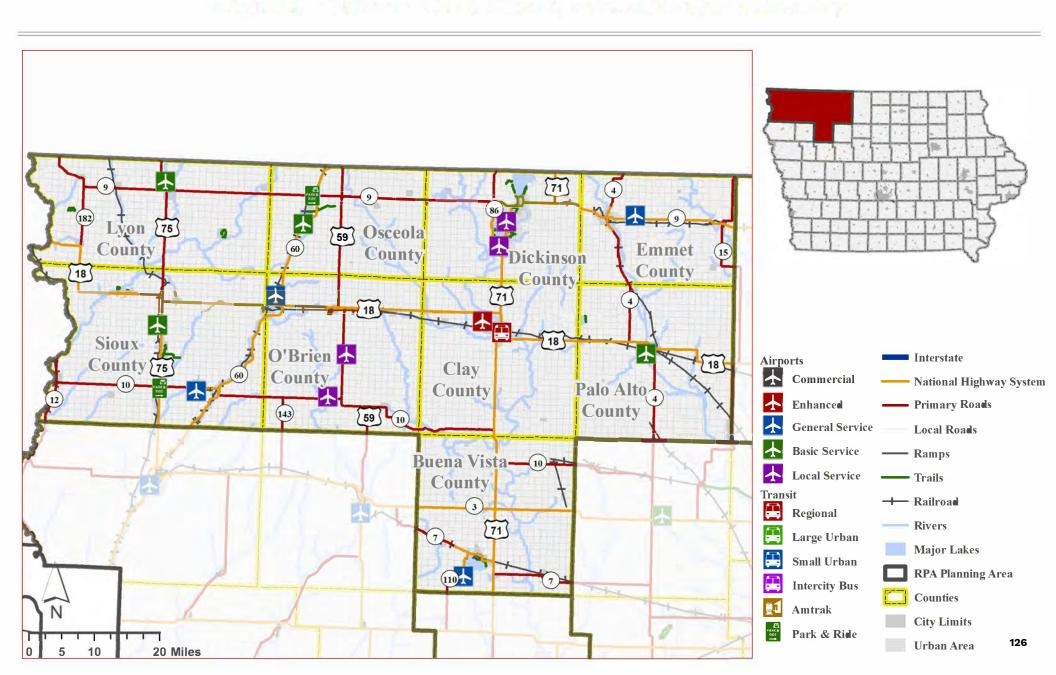
Project ID	Project Number	Approval Level		2025	2026	2027	2028	Totals
Sponsor	Location	Letting Date						
STIP ID	Work Codes							
STBG			'		'	'		
47260	STP-S-C055(A42)5E-55	FHWA Approved	Total		\$1,700,000			\$1,700,000
Kossuth County	On A42, from US 169 E 9 miles to P64		Federal Aid		\$1,300,000			\$1,300,000
	Pavement Rehab		Regional		\$1,300,000			\$1,300,000
			Swap					
54542	BRF-003()38-35	FHWA Approved	Total			\$1,184,000		\$1,184,000
Iowa Department of	IA 3: Beeds Creek 0.4 mi W of Co Rd S56		Federal Aid			\$947,200		\$947,200
Transportation	Bridge Replacement, Right of Way		Regional					
			Swap					
54659	BRF-122()38-17	FHWA Approved	Total			\$474,000		\$474,000
Iowa Department of	IA 122: Ideal Creek 1.2 mi W of Co Rd S56 in Mason		Federal Aid			\$379,200		\$379,200
Transportation	City		Regional					
	Bridge Deck Overlay		Swap					
DOT Note: Will use Y	237							
44794	STP-S-C095(A42East)5E-95	FHWA Approved	Total			\$2,200,000		\$2,200,000
Winnebago County	On A42, from R34 to Forest City Corporate Limits		Federal Aid			\$1,600,000		\$1,600,000
	HMA Resurfacing with Milling		Regional			\$1,600,000		\$1,600,000
			Swap					
34552	STP-S-C098()5E-98	FHWA Approved	Total			\$2,800,000		\$2,800,000
Worth County	On S 62, from Highway 9 N 11.6 miles to Highway		Federal Aid			\$1,500,000		\$1,500,000
	105 and on A27 from Ś 62 to Highway 105		Regional			\$1,500,000		\$1,500,000
	HMA Resurfacing/Cold-in-Place Recycling		Swap					
54765	STP-U-PA02()70-41	FHWA Approved	Total			\$9,700,600		\$9,700,600
RPA 2	On US 18 E, from East of Britt E 6.4 miles to 0.16		Federal Aid			\$1,000,000		\$1,000,000
	miles west of US 69 N. Jct		Regional			\$1,000,000		\$1,000,000
	HMA Pavement Widening/HMA Resurfacing		Swap					
55785	BRF-065()38-17	FHWA Approved	Total				\$940,000	\$940,000
Iowa Department of	US 65: Willow Creek 0.1 mi N of WB IA 22 in Mason		Federal Aid				\$752,000	\$752,000
Transportation	City		Regional					
P	Pave		Swap					

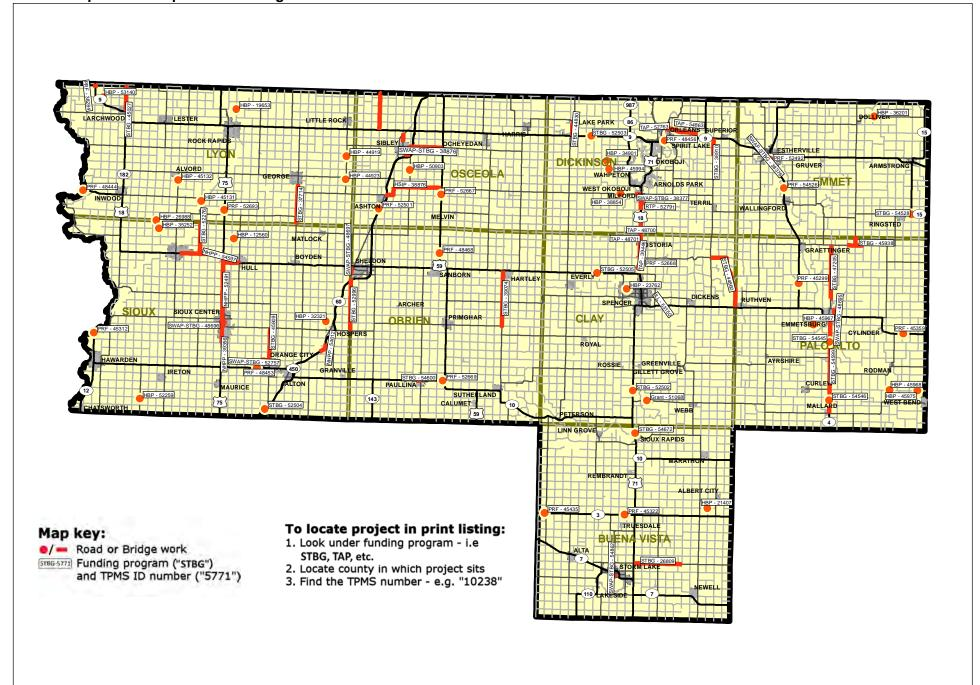
Project ID	Project Number	Approval Level		2025	2026	2027	2028	Totals
Sponsor	Location	Letting Date						
STIP ID	Work Codes							
SWAP-STBG								
52741	STBG-SWAP-4822()SG-17	DOT Approved	Total		\$950,000			\$950,000
Mason City	In the city of Mason City, On N PENNSYLVANIA AVE,		Federal Aid					
	Over WILLOW CREEK, from 2nd Street NE N .38 miles to 4th Street NE		Regional		\$800,000			\$800,000
	HMA Pavement - Replace		Swap		\$800,000			\$800,000
TAP				'	'	'		
38325	TAP-R-2837(605)8T-41	FHWA Approved	Total	\$316,000				\$316,000
Garner	In the city of Garner, On Trail, from Country Club	1/22/2025	Federal Aid	\$200,000				\$200,000
25094	Drive W 2450 miles to State Street then south across HWY 18.		Regional	\$200,000				\$200,000
	Ped/Bike Grade & p; Pave		Swap					
45229	TAP-R-7967(602)8T-17	FHWA Approved	Total	\$1,744,900				\$1,744,900
Ventura	In the city of Ventura, In Ventura, trail adjacent to lake	2/18/2025	Federal Aid	\$1,166,000				\$1,166,000
25112	Street from Macintosh Park to Vanetian Village Bridge		Regional	\$1,166,000				\$1,166,000

# Northwest Iowa Planning & Development Commission (RPA 3)

217 West Fifth, P.O. Box 1493, Spencer, IA 51301

Phone: 712-262-7225 | www.nwipdc.org





**RPA-03 - Northwest Iowa Planning and Development Commission** 

# RPA 3

Project ID	Project Number	Approval Level		2025	2026	2027	2028	Totals
Sponsor	Location	<b>Letting Date</b>						
STIP ID	Work Codes							
Grant Application								
55269	DGA-0130()XT-84	FHWA Approved	Total				\$2,770,000	\$2,770,000
Sioux County	In the city of Alton, On E Division St, over Floyd		Federal Aid					
	River, S2, T94, R44		Regional					
			Swap					
			Grant App				\$2,220,000	\$2,220,000
НВР				·		<u> </u>	·	
45994	BHOS-C030(70)5N-30	FHWA Approved	Total	\$250,000				\$250,000
Dickinson County	On A 22, Over LITTLE SIOUX RIVER, S29 T99 R37	2/18/2025	Federal Aid	\$250,000				\$250,000
25500	Bridge Deck Overlay		Regional					
			Swap					
38854	BHS-C030(71)63-30	FHWA Approved	Total	\$400,000				\$400,000
Dickinson County	On A 34, Over LITTLE SIOUX RIVER, S10 T98 R37	2/18/2025	Federal Aid	\$320,000				\$320,000
25499	Bridge Deck Overlay		Regional					
			Swap	\$80,000				\$80,000
19653	BROS-C060()5F-60	FHWA Approved	Total	\$1,296,000				\$1,296,000
Lyon County	On K-52, Over Kanaranzi Creek, S22 T100 R45		Federal Aid	\$1,296,000				\$1,296,000
25599	Bridge Replacement		Regional					
			Swap					
53140	BROS-C060(128)8J-60	FHWA Approved	Total	\$450,000				\$450,000
Lyon County	On BIRCH AVE, Over BLOOD RUN CREEK, S23	6/17/2025	Federal Aid	\$450,000				\$450,000
25600	T100 R48		Regional					
	Bridge Replacement		Swap					
45975	BROS-C074(114)5F-74	FHWA Approved	Total	\$600,000				\$600,000
Palo Alto County	On 460TH ST, Over DD, S12 T94 R31	-     -	Federal Aid	\$600,000				\$600,000
25196	Bridge Replacement		Regional					
j , mar			Swap					

Project ID	Project Number	Approval Level	2025	2026	2027	2028	Totals
Sponsor	Location	<b>Letting Date</b>					
STIP ID	Work Codes						

45968	BROS-C074(115)5F-74	FHWA Approved	Total	\$825,000		\$825,000
Palo Alto County	On 460TH ST, Over OLD CHANNEL DES MOINES	1	Federal Aid	\$825,000		\$825,000
25195	R, from 535th Ave E approximately 0.2 miles S5 T94		Regional			
	Bridge Replacement		Swap			
26988	BROS-C084()8J-84	FHWA Approved	Total	\$738,320		\$738,320
Sioux County	On 270th St, from Dogwood Ave E 0.5 mile, S1 T97		Federal Aid	\$735,320		\$735,320
25601	R47		Regional			
	Bridge Replacement		Swap			
23762	BRM-7170(632)8N-21	FHWA Approved	Total		\$4,200,000	\$4,200,000
Clay County	In the city of Spencer, On 340 ST, Over LITTLE	7/15/2025	Federal Aid		\$2,280,000	\$2,280,000
	SIOUX RIVER, S11, T96, R37		Regional			
	Bridge Replacement		Swap		\$570,000	\$570,000
34901	BROS-C030(66)8J-30	FHWA Approved	Total		\$1,500,000	\$1,500,000
Dickinson County	nson County On 180th Street , Over Little Sioux River, S20 T99	9/16/2025	Federal Aid		\$1,500,000	\$1,500,000
	Bridge Replacement		Regional			
	Bridge Neplacement		Swap			
32321	BROS-C084()5F-84	FHWA Approved	Total		\$472,000	\$472,000
Sioux County	On Lily Ave.(L22) NW of Hospers, IA, Over NO		Federal Aid		\$469,000	\$469,000
	NAME CREEK, from 380th St S approx .90 miles SW-SW 1/4 S34 T96 R43		Regional			
	Bridge Replacement		Swap			
36201	BRS-C032(57)60-32	FHWA Approved	Total		\$900,000	\$900,000
Emmet County	On A 17, Over EF DES MOINES RIVER, S13 T100	10/21/2025	Federal Aid		\$720,000	\$720,000
	Bridge Replacement		Regional			
	Bridge Replacement		Swap		\$180,000	\$180,000
44919	BRS-C060()60-60	FHWA Approved	Total		\$300,000	\$300,000
Lyon County	On L 26, Over TAFT CREEK, S24 T99 R43		Federal Aid		\$240,000	\$240,000
	RCB Culvert New - Twin Box		Regional			
			Swap		\$60,000	\$60,000

Project ID	Project Number	Approval Level	2025	2026	2027	2028	Totals
Sponsor	Location	Letting Date					
STIP ID	Work Codes						
ПВВ							

44923	BRS-C060(129)60-60	FHWA Approved	Total	\$300,000		\$300,000
Lyon County	On L 26, Over WEST RAT CREEK, S1 T98 R43	7/15/2025	Federal Aid	\$240,000		\$240,000
	Bridge Replacement		Regional			
			Swap	\$60,000		\$60,000
45132	BRS-C060(39W)60-60	FHWA Approved	Total	\$150,000		\$150,000
Lyon County	On K 30, Over MUD CREEK, S4 T98 R46		Federal Aid	\$120,000		\$120,000
	Bridge Replacement		Regional			
			Swap	\$30,000		\$30,000
50903	BRS-C072()60-72	FHWA Approved	Total	\$900,000		\$900,000
Osceola County	On L 40, Over CLOVERDALE CREEK, S29 T99 R41		Federal Aid	\$720,000		\$720,000
	Bridge Replacement		Regional			
			Swap	\$180,000		\$180,000
52259	BRS-C084()60-84	FHWA Approved	Total	\$506,000		\$506,000
Sioux County	On K 22, Over Indian Creek, from 490th St. S approx. 0.2 miles, S26 T94 R47		Federal Aid	\$402,400		\$402,400
	Bridge Replacement		Regional	\$100,600		\$100,600
			Swap	\$100,000		\$100,600
21407	BROS-C011()8J-11	FHWA Approved	Total		\$500,000	\$500,000
Buena Vista County	On 520TH ST, Over BR RACCOON RIVER, S27 T92 R35		Federal Aid		\$500,000	\$500,000
	Bridge Replacement		Regional			
			Swap			
55137	BROS-C021()5F-21	FHWA Approved	Total		\$650,000	\$650,000
Clay County	On M 36, Over WILLOW CREEK, S30 T95 R37		Federal Aid		\$650,000	\$650,000
	Bridge Replacement-CCS		Regional			
			Swap			
55138	BROS-C021()5F-21	FHWA Approved	Total		\$650,000	\$650,000
Clay County	On N 14, Over DITCH NO.60, S22 T96 R35		Federal Aid		\$650,000	\$650,000
	RCB Culvert New - Twin Box		Regional			
			Swap			

Project ID	Project Number	Approval Level	2025	2026	2027	2028	Totals
Sponsor	Location	<b>Letting Date</b>					
STIP ID	Work Codes						

45967	BROS-C074()8J-74	FHWA Approved	Total	\$800,000		\$800,000
Palo Alto County	On 380TH ST, Over DD 175, S34 T96 R33		Federal Aid	\$800,000		\$800,000
	Bridge Replacement		Regional			
			Swap			
55263	BRS-C030(##)60-30	FHWA Approved	Total	\$650,000		\$650,000
Dickinson County	On N 14, Over DRAINAGE DITCH, S3 T99 R35		Federal Aid	\$520,000		\$520,000
	RCB Culvert Replacement - Twin Box		Regional			
			Swap	\$130,000		\$130,000
20201	BRS-C072()60-72	FHWA Approved	Total	\$560,000		\$560,000
Osceola County	NORTHWEST BLVD: Over Polly Creek	9/19/2028	Federal Aid	\$448,000		\$448,000
	Bridge Replacement		Regional			
			Swap	\$112,000		\$112,000
53130	BROS-C060()8J-60	FHWA Approved	Total		\$300,000	\$300,000
Lyon County	On LILY AVE, Over TAFT CREEK, S27 T99 R43		Federal Aid		\$300,000	\$300,000
	Bridge Replacement		Regional			
			Swap			
12558	BROS-C084()5F-84	FHWA Approved	Total		\$508,000	\$508,000
Sioux County	On B58 (470th Street), Over W BRANCH FLOYD		Federal Aid		\$505,000	\$505,000
	RIVER, from Grant Ave E approx 0.1 miles, NW-NW 1/4 S17 T94 R45		Regional			
	Bridge Replacement		Swap			
35252	BROS-C084()5F-84	FHWA Approved	Total		\$528,000	\$528,000
Sioux County	On 280th Street, NW of Rock Valley from Dogwood		Federal Aid		\$525,000	\$525,000
	Ave E approx 3/4 mile NE-NE 1/4 S12 T97 R47		Regional			
	Bridge Replacement		Swap			
32320	BROS-C084()5F-84	FHWA Approved	Total		\$428,000	\$428,000
Sioux County	On 470th St.(B58) W. of Ireton, IA, Over Indian Creek,		Federal Aid		\$425,000	\$425,000
	from Dogwood Ave E approx .10 miles NW-NW 1/4 S13 T94 R47		Regional			
	Bridge Replacement		Swap			

Project ID	Project Number	Approval Level		2025	2026	2027	2028	Totals
Sponsor	Location	<b>Letting Date</b>						
STIP ID	Work Codes							
HBP								
12560	BROS-C084()5F-84	FHWA Approved	Total				\$523,000	\$523,000
Sioux County	On 290th Street: North of Hull, IA, from Harrison Ave E approx 1/4 mile NW 1/4 S15 T97 R45		Federal Aid				\$520,000	\$520,000
	Bridge Replacement		Regional					
	Bridge Replacement		Swap					
ILL								
53150	ILL-C021()92-21	FHWA Approved	Total			\$4,800,000		\$4,800,000
Clay County	On B 24, from B24 NW 0.8 miles to M50		Federal Aid					
			Regional					
			Swap					
LOCAL								
52274	LFM7X-84	FHWA Approved	Total		\$441,750			\$441,750
Sioux County	In the city of Orange City, On 7th St. NW, Ironwood Ave. E approx. 1.3 miles to Frankfort Ave.		Federal Aid					
	PCC Pavement - Replace, HMA Resurfacing with		Regional					
	Milling		Swap					
NHPP								
52491	NHSX-075()3H-84	FHWA Approved	Total	\$470,000		\$24,141,000		\$24,611,000
Iowa Department of Transportation	US 75: S of 12th St NE in Sioux Center to S Jct US 18		Federal Aid	\$376,000		\$19,312,800		\$19,688,800
25343	Grade and Pave, Traffic Signals, Right of Way		Regional					
			Swap					
55634	NHSX-009()3H-32	FHWA Approved	Total				\$5,451,000	\$5,451,000
Iowa Department of Transportation	IA 9: In Estherville, Des Moines River Bridge to S 28th St		Federal Aid				\$4,360,800	\$4,360,800
Transportation	Pave		Regional					
			Swap					
DOT Note: Will use Y	237							
PRF								
48453	BRFN-010()39-84	FHWA Approved	Total	\$730,000				\$730,000
Iowa Department of	IA 10: Orange City Slough 4.5 mi E of US 75		Federal Aid					
Transportation 25338	Bridge Deck Overlay		Regional					
2000			Swap					

Project ID	Project Number	Approval Level	2025	2026	2027	2028	Totals
Sponsor	Location	<b>Letting Date</b>					
STIP ID	Work Codes						

48444	BRFN-018()39-60	FHWA Approved	Total	\$2,014,000	\$2,014,000
lowa Department of Transportation	US 18: Big Sioux River at South Dakota (State Share)		Federal Aid		
25339	Bridge Deck Overlay		Regional Swap		
45359	BRFN-018()39-74	FHWA Approved	Total	\$1,525,000	\$1,525,000
Iowa Department of Transportation	US 18: Prairie Creek 2.8 mi W of W Jct IA 15		Federal Aid		
25341	Culvert Replacement		Regional Swap		
48468	BRFN-059()39-71	FHWA Approved	Total	\$542,000	\$542,000
Iowa Department of	US 59: Branch Floyd River 1.9 mi N of N Jct US 18		Federal Aid		
Transportation 25342	Bridge Deck Overlay		Regional		
250-12			Swap		
48456	BRFN-071()39-30	FHWA Approved	Total	\$468,000	\$468,000
Iowa Department of Transportation	US 71: East Okoboji Lake 1.7 mi N of S Jct IA 9		Federal Aid		
25340	Bridge Deck Overlay		Regional		
			Swap		
55682	NHSN-018()2R-71	FHWA Approved	Total	\$1,821,000	\$1,821,000
Iowa Department of Transportation	US 18: In Sheldon, from B St to 0.3 mi E of IA 60		Federal Aid		
25337	Pave		Regional		
2000.			Swap		
55680	STPN-010()2J-11	FHWA Approved	Total	\$1,082,000	\$1,082,000
Iowa Department of	IA 10: US 71 to IA 4		Federal Aid		
Transportation 25247	Pave		Regional		
LJL-1			Swap		

Project ID	Project Number	Approval Level	202	5 2026	2027	2028	Totals
Sponsor	Location	<b>Letting Date</b>					
STIP ID	Work Codes						

52669	BRFN-010()39-71	FHWA Approved	Total	\$653,000		\$653,000
Iowa Department of	IA 10: Dry Run 0.2 mi W of W Jct US 59		Federal Aid			
Transportation	Bridge Deck Overlay		Regional			
			Swap			
52667	BRFN-059()39-72	FHWA Approved	Total	\$604,000		\$604,000
Iowa Department of	US 59: Drainage Ditch 1.1 mi N of Co Rd A46		Federal Aid			
Transportation	Bridge Deck Overlay		Regional			
			Swap			
52668	BRFN-071()39-21	FHWA Approved	Total	\$196,000		\$196,000
Iowa Department of	US 71: Branch of Little Meadow Creek 0.8 mi N of N		Federal Aid			
Transportation	Jct US 18		Regional			
	Bridge Deck Overlay		Swap			
52693	BRFN-075()39-60	FHWA Approved	Total	\$759,000		\$759,000
Iowa Department of	US 75: Little Rock River 0.4 mi S of Co Rd A44		Federal Aid			
Transportation	Bridge Rehabilitation		Regional			
			Swap			
52501	NHSN-060()2R-72	FHWA Approved	Total	\$1,976,000		\$1,976,000
Iowa Department of	IA 60: Drainage Ditch 1.1 mi S of Co Rd L36 (SB)		Federal Aid			
Transportation	Culvert Replacement, Right of Way		Regional			
			Swap			
38284	STPN-009()2J-60	FHWA Approved	Total	\$535,000		\$535,000
Iowa Department of	IA 9: South Dakota east 0.5 mi		Federal Aid			
Transportation	Grade and Pave		Regional			
			Swap			
54526	BRFN-004()39-32	FHWA Approved	Total		\$737,000	\$737,000
Iowa Department of	IA 4: Drainage Ditch 1.5 mi N of N Jct Co Rd A34		Federal Aid			
Transportation	Bridge Deck Overlay		Regional			
			Swap			

Project ID	Project Number	Approval Level		2025	2026	2027	2028	Totals
Sponsor	Location	<b>Letting Date</b>						
STIP ID	Work Codes							
PRF								
55635	STPN-009()2J-60	FHWA Approved	Total			\$410,000		\$410,000
Iowa Department of	IA 9: Approx 1.4 mi W of Co Rd K60		Federal Aid					
Transportation	Pave		Regional					
			Swap					
55636	STPN-059()2J-72	FHWA Approved	Total			\$510,000		\$510,000
Iowa Department of	US 59: Approx 0.2 mi S of 250th St		Federal Aid					
Transportation	Pave		Regional					
			Swap					
55681	STPN-059()2J-72	FHWA Approved	Total			\$810,000		\$810,000
Iowa Department of	US 59: Approx 0.9 mi n of Co Rd A22		Federal Aid					
Transportation	Pave		Regional					
			Swap					
55630	BRFN-060()39-84	FHWA Approved	Total				\$440,000	\$440,000
Iowa Department of	IA 60: Floyd River Tributary 0.5 mi S of Co Rd K64		Federal Aid					
Transportation	(SB)		Regional					
	Pave		Swap					
RTP		I		<u> </u>	I	I	I	
52791	NRT-C030(68)9G-30	FHWA Approved	Total	\$680,220				\$680,220
Dickinson County	On 225th Ave., S .15 miles to 230th St, then W to US	10/15/2024	Federal Aid	\$285,690				\$285,690
Board of Supervisors	71, then S culminating near int. 240th St 1.5 miles.		Regional					
25117	Ped/Bike Grade & Drave		Swap					
STBG				1		-		
141	RGPL-PA03()ST-00	FHWA Approved	Total	\$47,500	\$47,500	\$47,500	\$47,500	\$190,000
RPA 3	NWIPDC - RPA 3: RPA 3 FHWA PLANNING		Federal Aid	\$38,000	\$38,000	\$38,000	\$38,000	\$152,000
25011	Trans Planning		Regional	\$38,000	\$38,000	\$38,000	\$38,000	\$152,000
			Swap					

Project ID	Project Number	Approval Level	2025	2026	2027	2028	Totals
Sponsor	Location	Letting Date					
STIP ID	Work Codes						

26809	STP-S-C011(119)5E-11	FHWA Approved	Total	\$2,500,000			\$2,500,000
Buena Vista County	On C49, from US 71 E 6 miles to 190th Ave	1/22/2025	Federal Aid	\$570,000			\$570,000
25582	HMA Resurfacing/Cold-in-Place Recycling		Regional	\$570,000		,	\$570,000
			Swap				
37714	STP-S-C060()5E-60	FHWA Approved	Total	\$1,650,000			\$1,650,000
Lyon County	On L14, from the South George City Limits south 5		Federal Aid	\$825,000			\$825,000
25598	Miles to the Sioux County Line	_	Regional	\$825,000			\$825,000
	Pavement Rehab		Swap				
52503	BRF-009()38-30	FHWA Approved	Total		\$2,075,000		\$2,075,000
Iowa Department of	IA 9: W Fork Little Sioux River 4.9 mi W of IA 86		Federal Aid		\$1,660,000		\$1,660,000
Transportation	Bridge Replacement, Right of Way		Regional				
			Swap				
52502	BRF-071()38-21	FHWA Approved	Total		\$2,471,000		\$2,471,000
Iowa Department of	US 71: Willow Creek 3.4 mi N of N Jct IA 10		Federal Aid		\$1,976,800		\$1,976,800
Transportation	Bridge Replacement, Right of Way		Regional			,	
			Swap				
9098	STP-S-C011(68)5E-11	FHWA Approved	Total		\$1,400,000		\$1,400,000
Buena Vista County	On M 44, from 105th Ave & 550th St N 2.8 miles to	11/18/2025	Federal Aid		\$500,000		\$500,000
	Hwy 3	_	Regional		\$500,000		\$500,000
	HMA Resurfacing/Cold-in-Place Recycling		Swap				
44860	STP-S-C021()5E-21	FHWA Approved	Total		\$2,400,000		\$2,400,000
Clay County	On B17 & N18, from N14 SE 8 miles to Hwy #18		Federal Aid		\$1,200,000		\$1,200,000
	HMA Resurfacing		Regional		\$1,200,000		\$1,200,000
			Swap				

Project ID	Project Number	Approval Level	2025	2026	2027	2028	Totals
Sponsor	Location	Letting Date					
STIP ID	Work Codes						

45027	STP-S-C060(127)5E-60	FHWA Approved	Total	\$1,050,000		\$1,050,000
Lyon County	On K16, from IA 9 N 3 miles to MN State Ln	8/19/2025	Federal Aid	\$500,000		\$500,000
	HMA Pavement - Replace		Regional	\$500,000		\$500,000
			Swap			
54528	BRF-015()38-32	FHWA Approved	Total		\$794,000	\$794,000
lowa Department of	IA 15: Black Cat Creek 6.5 mi S of IA 9		Federal Aid		\$635,200	\$635,200
Transportation	Bridge Deck Overlay		Regional			
			Swap			
52505	BRF-018()38-21	FHWA Approved	Total		\$3,741,000	\$3,741,000
Iowa Department of	US 18: Stony Creek 5.3 mi W of W Jct US 71		Federal Aid		\$2,992,800	\$2,992,800
Transportation	Bridge Replacement, Right of Way		Regional			
			Swap			
52504	BRF-060()38-84	FHWA Approved	Total		\$2,139,000	\$2,139,000
Iowa Department of Transportation	IA 60: Floyd River Tributary 0.5 mi S of Co Rd K64 (NB)		Federal Aid		\$1,711,200	\$1,711,200
Transportation	Bridge New, Right of Way		Regional			
	Bridge New, Night of Way		Swap			
54672	BRF-071()38-11	FHWA Approved	Total		\$2,757,000	\$2,757,000
Iowa Department of	US 71: Little Sioux River 2.0 mi S of N Jct IA 10		Federal Aid		\$2,205,600	\$2,205,600
Transportation	Bridge Rehabilitation		Regional			
			Swap			
55473	STP-S-C011()5E-11	FHWA Approved	Total		\$1,100,583	\$1,100,583
Buena Vista County	On M36, from the Clay County Line South approximately 2.2 miles to C13		Federal Aid		\$290,583	\$290,583
	HMA Resurfacing/Cold-in-Place Recycling	_	Regional		\$290,583	\$290,583
	Third Resultacing/Cold-in-Flace Recycling		Swap			
54780	STP-S-C032()5E-32	FHWA Approved	Total		\$1,530,000	\$1,530,000
Emmet County	On A34, from N24 E approximately 5.1 miles		Federal Aid		\$1,224,000	\$1,224,000
			Regional		\$1,224,000	\$1,224,000
			Swap			

Project ID	Project Number	Approval Level	2025	2026	2027	2028	Totals
Sponsor	Location	Letting Date					
STIP ID	Work Codes						

52996	STP-S-C071()5E-71	FHWA Approved	Total	\$2,096,150		\$2,096,150
Obrien County	On L-26 McKinley Ave, from Sheldon City Limits S 6.6 miles to B-40		Federal Aid	\$1,257,690		\$1,257,690
			Regional	\$1,257,690		\$1,257,690
	Pavement Rehab		Swap			
45938	STP-S-C074()5E-74	FHWA Approved	Total	\$1,500,000		\$1,500,000
Palo Alto County	On B14, from 480th Ave E 2 miles to 500th Ave and		Federal Aid	\$900,000		\$900,000
	On N52, from B14 to Emmet County Line		Regional	\$900,000		\$900,000
	Pave		Swap			
47205	STP-S-C074()5E-74	FHWA Approved	Total	\$2,420,000		\$2,420,000
Palo Alto County	On N40, North of 350th St. to B14		Federal Aid	\$1,020,000		\$1,020,000
	Pave		Regional	\$1,020,000		\$1,020,000
			Swap			
45809	STP-S-C084()5E-84	FHWA Approved	Total	\$2,294,294		\$2,294,294
Sioux County	On K64, from 440th St to B40		Federal Aid	\$1,438,294		\$1,438,294
	HMA Pavement - Replace		Regional	\$1,438,294		\$1,438,294
			Swap			
52276	STP-S-C084()5E-84	FHWA Approved	Total	\$2,103,000		\$2,103,000
Sioux County	On K42, from US Highway 18 to 270th St		Federal Aid	\$715,700		\$715,700
	HMA Resurfacing/Cold-in-Place Recycling		Regional	\$715,700		\$715,700
			Swap			
54545	BRF-004()38-74	FHWA Approved	Total		\$4,507,000	\$4,507,000
Iowa Department of	IA 4: W Fork Des Moines River 3.2 mi S of S Jct US		Federal Aid		\$3,605,600	\$3,605,600
Transportation	18		Regional			
	Bridge New, Right of Way		Swap			
54546	BRF-004()38-74	FHWA Approved	Total		\$1,237,000	\$1,237,000
Iowa Department of	IA 4: Drainage Ditch 1.3 mi S of Co Rd B57		Federal Aid		\$989,600	\$989,600
Transportation	Bridge New, Right of Way		Regional			
			Swap			

Project ID	Project Number	Approval Level	2025	2026	2027	2028	Totals
Sponsor	Location	<b>Letting Date</b>					
STIP ID	Work Codes						

55684	BRF-018()38-21	FHWA Approved	Total	\$2,510,000	\$2,510,000
Iowa Department of	US 18: Little Sioux River 2.1 mi W of W Jct US 71		Federal Aid	\$2,008,000	\$2,008,000
Transportation	Pave		Regional		
			Swap		
55683	BRF-060()38-72	FHWA Approved	Total	\$1,260,000	\$1,260,000
Iowa Department of	IA 60: Drainage Ditch 2.6 mi N of Co Rd B14 (SB)		Federal Aid	\$1,008,000	\$1,008,000
Transportation	Pave		Regional		
			Swap		
55140	STP-S-C021()5E-21	FHWA Approved	Total	\$2,250,000	\$2,250,000
Clay County	B40 from City of Royal East to Hwy #71		Federal Aid	\$1,800,000	\$1,800,000
	PCC Overlay		Regional	\$1,800,000	\$1,800,000
			Swap		
55266	STP-S-C030(##)5E-30	FHWA Approved	Total	\$1,200,000	\$1,200,000
Dickinson County	On N-14, from A-31 N 3 miles to A-22		Federal Aid	\$720,000	\$720,000
	Pavement Rehab		Regional	\$720,000	\$720,000
			Swap		
38910	STP-S-C030()5E-30	FHWA Approved	Total	\$1,600,000	\$1,600,000
Dickinson County	On N-14, from County Route A-22 N 2 miles to State		Federal Aid	\$750,000	\$750,000
	Highway #9		Regional	\$750,000	\$750,000
	Pavement Rehab, Patching		Swap		
53243	STP-S-C072()5E-72	FHWA Approved	Total	\$2,402,000	\$2,402,000
Osceola County	NW Blvd:4th st to hwy 9, L58:Jones St to hwy 9, A22:		Federal Aid	\$919,540	\$919,540
	US 59 to Truman Ave, 8.8 miles		Regional	\$919,540	\$919,540
	Pavement Rehab, Granular Shoulders		Swap		
52277	STP-S-C084()5E-84	FHWA Approved	Total	\$3,255,000	\$3,255,000
Sioux County	On L 26, from 460th St. (Hwy 10) N 6 miles to 400th		Federal Aid	\$1,000,000	\$1,000,000
	St. (B40)		Regional	\$1,000,000	\$1,000,000
	HMA Resurfacing/Cold-in-Place Recycling		Swap		

Project ID	Project Number	Approval Level		2025	2026	2027	2028	Totals
Sponsor	Location	Letting Date	ate					
STIP ID	Work Codes							
STBG								
45018	STP-S-C084()7N-71	FHWA Approved	Total				\$963,000	\$963,000
Sioux County	On Hospers Dr, from 0.4 mile North of 410th St,		Federal Aid				\$770,000	\$770,000
	North to West City Limits and from East City Limits, North to Highway 60		Regional				\$770,000	\$770,000
	HMA Pavement - Replace		Swap					
SWAP-HSIP				·				
55233	HSIP-SWAP-C032()FJ-32	DOT Approved	Total		\$575,000			\$575,000
Emmet County	On N40/A34, from 440th Ave to 245th St	4/21/2026	Federal Aid					
	HMA Paved Shoulder - New		Regional					
			Swap		\$400,000			\$400,000
SWAP-STBG				'				
48695	STBG-SWAP-2395(607)SG-74	DOT Approved	Total	\$550,000				\$550,000
Emmetsburg	In the city of Emmetsburg, On N Huron St from int	12/16/2025	Federal Aid					
	US 18 N 1,916 ft to County Rd N48		Regional	\$330,000				\$330,000
			Swap	\$330,000				\$330,000
38376	STBG-SWAP-2417(609)SG-32	DOT Approved	Total	\$300,000				\$300,000
Estherville	In the city of Estherville, On S. 1st St., from IA 9 SE	2/18/2025	Federal Aid					
	.74 Miles to IA 4		Regional	\$208,000				\$208,000
	Pavement Rehab		Swap	\$208,000				\$208,000
38377	STBG-SWAP-5057(601)SG-30	DOT Approved	Total	\$4,737,000				\$4,737,000
Milford	In the city of Milford, On 13th St., from US Highway	2/20/2024	Federal Aid					
	71 west .75 Miles to 213th Ave.		Regional	\$1,657,800				\$1,657,800
	Pavement Rehab/Widen		Swap	\$1,657,800				\$1,657,800
48697	STBG-SWAP-6950(615)SG-84	DOT Approved	Total	\$2,400,000				\$2,400,000
Sheldon	In the city of Sheldon, On WESTERN AVE from int o	1/22/2025	Federal Aid					
	16th St., N .72 miles to int of US HWY 18 Patching		Regional	\$748,000				\$748,000
	Patering		Swap	\$748,000				\$748,000
48696	STBG-SWAP-7055()SG-84	DOT Approved	Total	\$957,000				\$957,000
Sioux Center	In the city of Sioux Center, 23 block overlay project		Federal Aid					
	on 4th Ave., 2nd St SE, 3rd St. NW anbd 2nd Ave.		Regional	\$478,500				\$478,500
			Swap	\$478,500				\$478,500

Project ID	Project Number	Approval Level	2025	2026	2027	2028	Totals
Sponsor	Location	Letting Date					
STIP ID	Work Codes						

# SWAP-STBG

52757	STBG-SWAP-5732()SG-84	DOT Approved	Total	\$883,500			\$883,500
RPA 3	In the city of Orange City, On 7th St. N, Over		Federal Aid				
	SMALL STREAM, from Ohio Ave N 1.3 miles		Regional	\$883,500			\$883,500
	HMA Pavement - Grade and Replace		Swap	\$883,500			\$883,500
54766	STBG-SWAP-3590()SG-84	DOT Approved	Total		\$262,781		\$262,781
Hull	In the city of Hull, On US 18 E, Intersection of US		Federal Aid				
	18/K52 widening of intersection to improve safety and traffic flow		Regional		\$105,344		\$105,344
			Swap		\$105,344		\$105,344
54862	STBG-SWAP-7422()SG-11	DOT Approved	Total		\$4,640,000		\$4,640,000
Storm Lake	In the city of Storm Lake, Oneida St from Railroad St		Federal Aid				
	to E Lakeshore Dr		Regional		\$1,000,000		\$1,000,000
	HMA Pavement - Miscellaneous		Swap		\$1,000,000		\$1,000,000
55876	STBG-SWAP-3557()SG-84	DOT Approved	Total			\$925,000	\$925,000
Hospers	In the city of Hospers, On Hospers Drive from the		Federal Aid				
	SCL, N .615 miles to NCL		Regional			\$740,000	\$740,000
	HMA Resurfacing		Swap			\$740,000	\$740,000
55875	STBG-SWAP-6950()SG-71	DOT Approved	Total			\$3,031,770	\$3,031,770
Sheldon	In the city of Sheldon, On 2ND AVE, 2 miles		Federal Aid				
	Pavement Rehab		Regional			\$1,318,135	\$1,318,135
			Swap			\$1,318,135	\$1,318,135

# TAP

39446	TAP-R-C021(155)8T-21	FHWA Approved	Total	\$729,000		\$729,000
	Along US Highway 71 ROW, from 300th St. N 1.5	4/16/2024	Federal Aid	\$583,000		\$583,000
of Supervisors	Miles to SCL of City of Fostoria		Regional	\$583,000		\$583,000
25122	Ped/Bike Grade & Dave					
	Todas damp, rare		Swap			

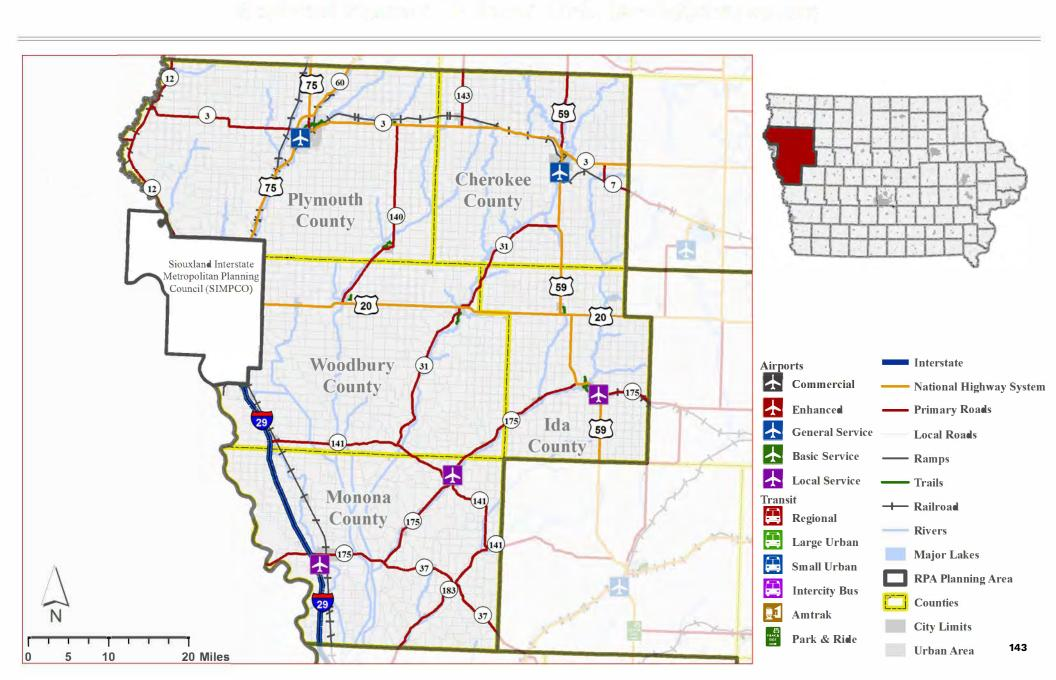
Project ID	Project Number	Approval Level		2025	2026	2027	2028	Totals
Sponsor	Location	<b>Letting Date</b>						
STIP ID	Work Codes							
TAP								
48701	TAP-U-C021()8I-21	FHWA Approved	Total	\$458,394				\$458,394
Clay County Board	On US 71 N from City of Fostoria N 71 miles to		Fodoral Aid	\$272,000				\$272 000

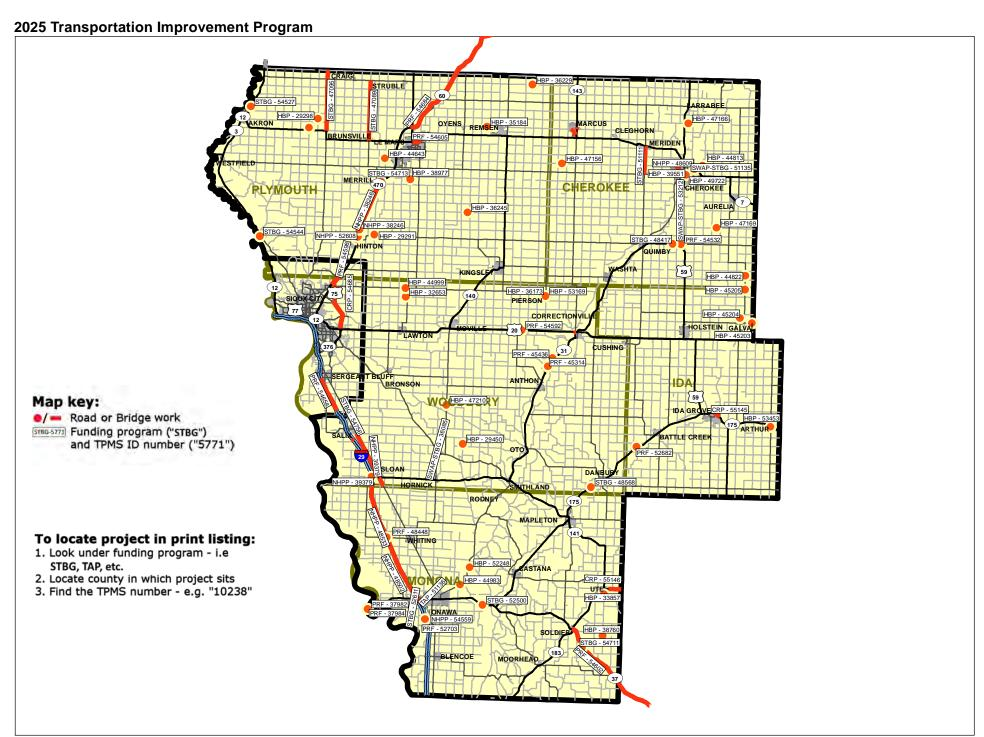
48701	TAP-U-C021()8I-21	FHWA Approved	Total	\$458,394				\$458,394
Clay County Board	On US 71 N from City of Fostoria N .71 miles to		Federal Aid	\$272,000				\$272,000
of Supervisors	270th St.		Regional	\$272,000				\$272,000
25051	Ped/Bike Grade & Drave		Swap					
48700	TAP-U-C030()8I-30	FHWA Approved	Total	\$762,480				\$762,480
Dickinson County	Along US 71 ROW from Clay/Dickinson County line		Federal Aid	\$272,000				\$272,000
Board of Supervisors	N 1.5 miles		Regional	\$272,000				\$272,000
25050	Ped/Bike Grade & Pave		Swap					
52763	TAP-U-C030()8I-30	FHWA Approved	Total		\$1,065,290			\$1,065,290
RPA 3	From junction of Iowa Great Lakes Spine Trail, E		Federal Aid		\$272,000			\$272,000
	along abandoned RR ROW 2.2 mi. to 270th Ave., 2.2 miles		Regional		\$272,000			\$272,000
	Ped/Bike Grade & Pave		Swap					
54863	TAP-U-C030()8I-30	FHWA Approved	Total			\$958,772		\$958,772
Dickinson County	Trail construction on former Iowa & Northwestern		Federal Aid			\$400,000		\$400,000
Board of Supervisors	RR from 270th Ave E 1.95 m to 290th Ave		Regional			\$400,000		\$400,000
	Ped/Bike Grade & Pave		Swap					
55877	TAP-R-C030()8T-30	FHWA Approved	Total				\$1,379,170	\$1,379,170
RPA 3	From Market St in Lake Park west 2.3 miles on		Federal Aid				\$400,000	\$400,000
	former Iowa & Northwestern RR to 110th Ave		Regional				\$400,000	\$400,000
	Ped/Bike Grade & amp; Pave		Swap					

# Siouxland Regional Transportation Planning Association (RPA 4)

6401 Gordon Drive, P.O. Box 1077, Sioux City, IA 51105

Phone: 712-279-6286 | www.simpco.org





**RPA-04 - Siouxland Regional Transportation Planning Agency** 

# RPA 4

Project ID	Project Number	Approval Level		2025	2026	2027	2028	Totals
Sponsor	Location	Letting Date						
STIP ID	Work Codes							
НВР				'	·	'	'	
39551	BRM-1272(630)8N-18	FHWA Approved	Total	\$2,500,000				\$2,500,000
Cherokee	In the city of Cherokee, East Willow St and Union	2/18/2025	Federal Aid	\$2,000,000				\$2,000,000
25104	Street over Railroad Creek.		Regional					
	Bridge Replacement		Swap	\$500,000				\$500,000
49722	BROS-1272(629)8J-18	FHWA Approved	Total	\$802,975				\$802,975
Cherokee	In the city of Cherokee, On EUCLID AVE, Over	2/18/2025	Federal Aid	\$802,975				\$802,975
25644	RAILROAD CREEK, S27 T92 R40		Regional					
	Bridge Replacement		Swap					
36173	BROS-6012(602)5F-97	FHWA Approved	Total	\$1,000,000				\$1,000,000
Woodbury County	In the city of Pierson, On L25, Over STREAM, from	2/18/2025	Federal Aid	\$1,000,000				\$1,000,000
25558	120th Street north approx. 0.5 Miles, on W LINE S7 T89N R42W		Regional					
	Grade and Pave, Bridge Replacement		Swap					
44823	BROS-C018(94)8J-18	FHWA Approved	Total	\$2,200,000				\$2,200,000
Cherokee County	On 630th Street, over Maple River, S17 T90 R39	1/22/2025	Federal Aid	\$2,200,000				\$2,200,000
25201	Bridge and Approaches-PPCB		Regional					
			Swap					
38977	BROS-C075(150403)8J-75	FHWA Approved	Total	\$900,000				\$900,000
Plymouth County	On LYNX AVE, Over plymouth creek, S4 T91N R45W		Federal Aid	\$900,000				\$900,000
25502	Bridge Replacement		Regional					
			Swap					
29291	BROS-C075(161)5F-75	FHWA Approved	Total	\$875,000				\$875,000
Plymouth County	On K 42, Over CARTER CREEK, S2 T90 R46	11/19/2024	Federal Aid	\$875,000				\$875,000
25504	Bridge and Approaches-PPCB		Regional					
			Swap					
35184	BROS-C075(240260)8J-75	FHWA Approved	Total	\$750,000				\$750,000
Plymouth County	On 160TH ST, Over Tributary to DEEP CREEK, S2		Federal Aid	\$750,000				\$750,000
25505								
	Bridge Replacement							
Plymouth County		HHWA Approved	Federal Aid Regional Swap					

Project ID	Project Number	Approval Level		2025	2026	2027	2028	Totals
Sponsor	Location	<b>Letting Date</b>						
STIP ID	Work Codes							
НВР								
29298	BROS-C075(373407)8J-75	FHWA Approved	Total	\$750,000				\$750,000
Plymouth County	On Granite Ave, Over broken kettle creek, S34 T93		Federal Aid	\$750,000				\$750,000
25503	R47		Pagional					

29298	BROS-C075(373407)8J-75	FHWA Approved	Total	\$750,000		\$750,000
Plymouth County	On Granite Ave, Over broken kettle creek, S34 T93		Federal Aid	\$750,000		\$750,000
25503	R47	_	Regional			
	Bridge Replacement		Swap			
29450	BROS-C097(150)8J-97	FHWA Approved	Total	\$1,200,000		\$1,200,000
Woodbury County	On K 67, Over WOLF CREEK, from 280th Street S	1/22/2025	Federal Aid	\$1,200,000		\$1,200,000
25557	0.7 miles in section 1 T86N R45W	-	Regional			
	Bridge Replacement, Grading		Swap			
45203	BRS-C047()60-47	FHWA Approved	Total	\$900,000		\$900,000
Ida County	On D 15, Over UNNAMED CREEK, from Ida/Sac W		Federal Aid	\$720,000		\$720,000
25545	.04 miles to Bridge S25 T89 R39	_	Regional			
	Bridge and Approaches-CCS		Swap	\$180,000		\$180,000
44999	BRS-C097(151)60-97	FHWA Approved	Total	\$1,000,000		\$1,000,000
Woodbury County	On County Route D12/110th St. over Muddy Creek,	2/18/2025	Federal Aid	\$800,000		\$800,000
25556	0.8 miles east of Eastland Ave. in section 8 T89N R45W		Regional			
	Bridge Replacement	-	Swap	\$200,000		\$200,000
52248	BROS-C067(94)5F-67	FHWA Approved	Total		\$1,600,000	\$1,600,000
Monona County	On LARPENTEUR MEMORIAL RD, Over LITTLE SIOUX RIVER, S18 T84 R44		Federal Aid		\$1,600,000	\$1,600,000
	Bridge Replacement		Regional Swap			
38973	BROS-C075(270407)8J-75	FHWA Approved	Total		\$750,000	\$750,000
Plymouth County	On FIR AVE, Over broken kettle creek, S4 T92N R47W		Federal Aid		\$750,000	\$750,000
	Bridge Replacement	-	Regional			
	Bridge Replacement		Swap			
36229	BROS-C075(331080)8J-75	FHWA Approved	Total		\$850,000	\$850,000
Plymouth County	On 110th St, Over deep creek, S3 T93 R43		Federal Aid		\$850,000	\$850,000
	Bridge Replacement		Regional			
			Swap			

Project ID	Project Number	Approval Level	2025	2026	2027	2028	Totals
Sponsor	Location	<b>Letting Date</b>					
STIP ID	Work Codes						

### HBP

32653	BROS-C097(D42)8J-97	FHWA Approved	Total	\$800,000		\$800,000
Woodbury County	On 120TH ST, Over MUDDY CREEK, from Eastland Ave east 0.8 Miles on NLINE S17 T89 R45		Federal Aid	\$800,000		\$800,000
	Bridge Replacement, Grading, Guardrail		Regional			
	Bridge Replacement, Grading, Guardian		Swap			
44822	BRS-C018(96)60-18	FHWA Approved	Total	\$1,200,000		\$1,200,000
Cherokee County	On M25, over Little Maple River, S25 T90 R39	11/18/2025	Federal Aid	\$960,000		\$960,000
	Bridge Replacement		Regional			
			Swap	\$240,000		\$240,000
45204	BRS-C047()60-47	FHWA Approved	Total	\$900,000		\$900,000
Ida County	On M 25, Over UNNAMED CREEK, from N city limits		Federal Aid	\$720,000		\$720,000
	of Galva N 0.04 miles to Bridge site S23 T89 R39		Regional			
	Bridge and Approaches-CCS		Swap	\$180,000		\$180,000
45205	BRS-C047()60-47	FHWA Approved	Total	\$900,000		\$900,000
Ida County	On M 25, Over UNNAMED STREAM, from		Federal Aid	\$720,000		\$720,000
	Cherokee/Ida County Line S .1 miles to Bridge S1 T89 R39		Regional			
	Bridge and Approaches-CCS		Swap	\$180,000		\$180,000
47210	BRS-C097(P280)60-97	FHWA Approved	Total	\$1,800,000		\$1,800,000
Woodbury County	On K 64, Over WEST FORK LITTLE SIOUX, from D54 N 0.8 miles S16 T87 R45		Federal Aid	\$1,440,000		\$1,440,000
	Bridge Replacement		Regional	\$360,000		\$360,000
00057	DD00 0007/05), 55 07	=,,,,,,	Swap	4000,000	44 000 000	
33857	BROS-C067(95)5F-67	FHWA Approved	Total		\$1,200,000	\$1,200,000
Monona County	On L37, Over East Soldier River, S35 T84 R42		Federal Aid		\$1,200,000	\$1,200,000
	Bridge Replacement		Regional			
			Swap			
36245	BROS-C075(142870)8J-75	FHWA Approved	Total		\$650,000	\$650,000
Plymouth County	On 260TH ST, Over DRY BRANCH, S28 T91 R44		Federal Aid		\$650,000	\$650,000
	Bridge Replacement		Regional			
			Swap			

Project ID	Project Number	Approval Level	2025	2026	2027	2028	Totals
Sponsor	Location	<b>Letting Date</b>					
STIP ID	Work Codes						

# HBP

44643	BROS-C075(262690)8J-75	FHWA Approved	Total	\$1,400,	000	\$1,400,000
Plymouth County	On 200TH ST, Over W.BRANCH FLOYD RIVER, S26 T92 R46		Federal Aid	\$1,400,	000	\$1,400,000
	Bridge Replacement		Regional			
	Bridge Replacement		Swap			
35164	BROS-C097(B110)8J-97	FHWA Approved	Total	\$700,	000	\$700,000
Woodbury County	On 150TH ST, Over STREAM, from Jewell Ave E 0.3 miles in section 31 T89N R43W		Federal Aid	\$700,	000	\$700,000
	Bridge Replacement		Regional Swap			
53453	BRS-C047()60-47	FHWA Approved	Total	\$1,000,	000	\$1,000,000
Ida County	On M 31, Odebolt Creek, from Intersection of State 175 and M-31 S .2 miles to Bridge site		Federal Aid	\$800,	000	\$800,000
	Bridge and Approaches-CCS		Regional			
	Bridge and Approaches-CC3		Swap	\$200,	000	\$200,000
47156	BROS-C018()8J-18	FHWA Approved	Total		\$600,000	\$600,000
Cherokee County	On 520th Street, Over Fiddle Creek, S29 T92 R42		Federal Aid		\$600,000	\$600,000
	Bridge Replacement		Regional			
			Swap			
52209	BROS-C097(P276)5F-97	FHWA Approved	Total		\$1,800,000	\$1,800,000
Woodbury County	On D 54, Over WEST FORK LITTLE SIOUX, from Grundy Avenue E 0.2 miles S16 T87 R45		Federal Aid		\$1,800,000	\$1,800,000
	Bridge Replacement		Regional			
			Swap			
44983	BRS-C067(96)60-67	FHWA Approved	Total		\$975,000	\$975,000
Monona County	On L 12, Over DD, S25 T84 R45		Federal Aid		\$780,000	\$780,000
	Bridge Replacement		Regional			
			Swap		\$195,000	\$195,000
44984	BRS-C067(ILL)60-67	FHWA Approved	Total		\$1,300,000	\$1,300,000
Monona County	On K 64, Over FAMERS GARRETSON DITCH, S4 T85 R45		Federal Aid		\$1,040,000	\$1,040,000
	Bridge Replacement		Regional			<b>*</b>
	2. ago . topiacomone		Swap		\$260,000	\$260,000

Project ID	Project Number	Approval Level		2025	2026	2027	2028	Totals
Sponsor	Location	<b>Letting Date</b>						
STIP ID	Work Codes							
HSIP								
55653	IHSIPX-029()08-67	FHWA Approved	Total	\$892,500				\$892,500
Iowa Department of	I 29: Harrison County to Woodbury County		Federal Aid	\$803,250				\$803,250
Transportation	Pave		Regional					
25255			Swap					
NHPP		'		1	'		'	
48502	IMX-029()02-67	FHWA Approved	Total	\$3,823,000				\$3,823,000
Iowa Department of	I 29: N of IA 175 to Woodbury Co (NB)		Federal Aid	\$3,440,700				\$3,440,700
Transportation	Pavement Rehab		Regional					
25360			Swap					
48533	IMX-029()02-67	FHWA Approved	Total	\$3,636,000				\$3,636,000
Iowa Department of	I 29: 1.5 mi N of IA 175 to Woodbury Co (SB)		Federal Aid	\$3,272,400				\$3,272,400
Transportation	Pavement Rehab		Regional					
25361			Swap					
55656	IMX-029()02-67	FHWA Approved	Total	\$205,000	\$7,385,000			\$7,590,000
Iowa Department of	I 29: Onawa Rest Area 2.6 mi S of IA 175 (NB)		Federal Aid	\$184,500	\$6,646,500			\$6,831,000
Transportation	Pave		Regional					
25362			Swap					
48609	NHSX-003()3H-18	FHWA Approved	Total	\$631,000	\$12,812,000			\$13,443,000
Iowa Department of	IA 3: 1.3 mi E of US 59 to 1.8 mi E of US 59		Federal Aid	\$504,800	\$10,249,600			\$10,754,400
Transportation	Grade and Pave, Bridge New, Bridge Replacement		Regional					
25253			Swap					
55658	NHSX-059()3H-47	FHWA Approved	Total	\$614,000				\$614,000
Iowa Department of	US 59: Susan Lawrence Dr to Father Dailey Dr in Ida Grove		Federal Aid	\$491,200				\$491,200
Transportation 25252			Regional					
25252	Pave		Swap					
38246	NHSX-075()3H-75	FHWA Approved	Total	\$32,060,216	\$358,000			\$32,418,216
Iowa Department of	US 75: N of Maple St in Hinton to S of 2nd St in		Federal Aid	\$25,648,173	\$286,400			\$25,934,573
Transportation 25254	Merrill  Crade and Paye Culvert Paneir Fracian Central		Regional					
25254	Grade and Pave, Culvert Repair, Erosion Control		Swap					

Project ID	Project Number	Approval Level	2025	2026	2027	2028	Totals
Sponsor	Location	<b>Letting Date</b>					
STIP ID	Work Codes						

# NHPP

52611	NHSX-175()3H-67	FHWA Approved	Total	\$26,000	\$24,935,000	\$200,000		\$25,161,000
Iowa Department of	IA 175: I-29 Interchange		Federal Aid	\$20,800	\$19,948,000	\$160,000		\$20,128,800
Transportation	Grade and Pave, Bridge Replacement, Traffic		Regional					
25364	Signs		Swap					
52608	NHSX-075()3H-75	FHWA Approved	Total		\$4,174,000		\$11,912,000	\$16,086,000
Iowa Department of	US 75: S of W Grover St to N of Maple St in Hinton		Federal Aid		\$3,339,200		\$9,529,600	\$12,868,800
Transportation	Grade and Pave, Traffic Signals, Right of Way		Regional					
			Swap					
55659	NHSX-020()3H-97	FHWA Approved	Total			\$5,746,000		\$5,746,000
Iowa Department of Transportation	US 20: 0.4 mi E of Franklin Ave to E of Humboldt Ave near Moville		Federal Aid			\$4,596,800		\$4,596,800
Transportation			Regional					
	Pave		Swap					
55655	IMX-029()02-67	FHWA Approved	Total				\$25,037,000	\$25,037,000
Iowa Department of	I 29: N of Co Rd E60 to IA 175 (SB)		Federal Aid				\$22,533,300	\$22,533,300
Transportation	Pave		Regional					
			Swap					

# PRF

54673	BRFN-175()39-67	FHWA Approved	Total	\$736,000				\$736,000
Iowa Department of	IA 175: Missouri River E of Decatur, Nebraska		Federal Aid					
Transportation	Pave		Regional					
25256			Swap					
37984	BRFN-175()39-67	FHWA Approved	Total	\$133,000	\$133,000	\$133,000	\$133,000	\$532,000
Iowa Department of Transportation	IA 175: Missouri River E of Decatur Nebraska (State Share)		Federal Aid					
·	_   `	_	Regional					
25357	Bridge Rehabilitation		Swap					
39379	IMN-029()0E-97	FHWA Approved	Total	\$238,000				\$238,000
Iowa Department of	I 29: IA 141 Interchange		Federal Aid					
Transportation	Erosion Control		Regional					
25248			Swap					

Project ID	Project Number	Approval Level	2025	2026	2027	2028	Totals
Sponsor	Location	<b>Letting Date</b>					
STIP ID	Work Codes						

# PRF

55755	NHSN-003()2R-75	FHWA Approved	Total	\$925,000		\$925,000
Iowa Department of	IA 3: In Remsen, W of Country Club St to 0.1 mi E of		Federal Aid			
Transportation	S Lincoln St		Regional			
25249	Pave		Swap			
55754	NHSN-059()2R-47	FHWA Approved	Total	\$942,000		\$942,000
Iowa Department of	US 59: Crawford Co Line to S Jct IA 175		Federal Aid			
Transportation	Pave		Regional			
25250			Swap			
54592	STPN-020()2J-97	FHWA Approved	Total	\$179,000		\$179,000
Iowa Department of	US 20: Mitigation - Woodbury Ida and Sac Counties US 20		Federal Aid			
Transportation 25359	Pave		Regional			
25359	Pave		Swap			
55752	STPN-143()2J-18	FHWA Approved	Total	\$996,000		\$996,000
Iowa Department of	IA 143: IA 3 to E Section St in Marcus		Federal Aid			
Transportation	Pave		Regional			
25358			Swap			
52682	BRFN-175()39-47	FHWA Approved	Total		\$410,000	\$410,000
Iowa Department of Transportation	IA 175: Morehead Creek 2.6 mi W of W Jct Co Rd L51		Federal Aid			
	Bridge Deck Overlay		Regional			
			Swap			
48448	IMN-029()0E-67	FHWA Approved	Total		\$1,084,000	 \$1,084,000
Iowa Department of	I 29: Co Rd E24 Interchange		Federal Aid			
Transportation	Bridge Deck Overlay		Regional			
			Swap			
52629	IMN-029()0E-97	FHWA Approved	Total		\$4,915,000	\$4,915,000
Iowa Department of	I 29: SB Weigh Station 0.6 mi N of Co Rd K35		Federal Aid			
Transportation	Pave		Regional			
			Swap			

Project ID	Project Number	Approval Level	2025	2026	2027	2028	Totals
Sponsor	Location	<b>Letting Date</b>					
STIP ID	Work Codes						

# PRF

54532	STPN-031()2J-97	FHWA Approved	Total	\$1,	674,000		\$1,674,000
Iowa Department of	IA 31: Co Rd C66 in Washta to US 59		Federal Aid				
Transportation	Culvert Extension		Regional				
			Swap				
55654	IMN-029()0E-67	FHWA Approved	Total		\$5,125,0	00	\$5,125,000
Iowa Department of	I 29: Onawa Rest Area 2.6 mi S of IA 175 (NB)		Federal Aid				
Transportation	Pave		Regional				
			Swap				

# STBG

218	RGPL-PA04(RTP)ST-00	FHWA Approved	Total	\$58,500	\$58,500	\$58,500	\$58,500	\$234,000
RPA 4	SIMPCO - RPA 4: RPA 4 FHWA PLANNING		Federal Aid	\$46,800	\$46,800	\$46,800	\$46,800	\$187,200
25020	Trans Planning		Regional	\$46,800	\$46,800	\$46,800	\$46,800	\$187,200
			Swap					
55657	STP-141()2C-67	FHWA Approved	Total	\$519,000				\$519,000
Iowa Department of	IA 141: ECL Ute to Crawford Co Line		Federal Aid	\$415,200				\$415,200
Transportation	Pave		Regional					
25363			Swap					
54756	STP-S-C097(153)5E-97	FHWA Approved	Total	\$3,000,000				\$3,000,000
Woodbury County	On K 45, from County line NW 7 miles to north of	1/22/2025	Federal Aid	\$1,603,000				\$1,603,000
25555	D53 intersection	_	Regional	\$1,603,000				\$1,603,000
	PCC Pavement Widening/PCC Resurfacing, PCC Overlay - Unbonded		Swap					
48417	BRF-031()38-18	FHWA Approved	Total		\$1,995,000			\$1,995,000
Iowa Department of	IA 31: Silver Creek 1.0 mi W of US 59		Federal Aid		\$1,596,000			\$1,596,000
Transportation	Bridge Replacement, Right of Way		Regional					
			Swap					
52500	BRF-175()38-67	FHWA Approved	Total		\$4,354,000			\$4,354,000
Iowa Department of	IA 175: Little Sioux River 1.5 mi W of IA 37		Federal Aid		\$3,483,200			\$3,483,200
Transportation	Bridge New, Right of Way		Regional					
			Swap					

Project ID	Project Number	Approval Level	2025	2026	2027	2028	Totals
Sponsor	Location	<b>Letting Date</b>					
STIP ID	Work Codes						

# STBG

51111	STP-S-C018()5E-18	FHWA Approved	Total	\$2,500,000		\$2,500,000
Cherokee County	On L51, from C38 to State Highway 3		Federal Aid	\$1,600,000		\$1,600,000
	PCC Pavement - Replace		Regional	\$1,600,000		\$1,600,000
			Swap			
47089	STP-S-C075(K-42)5E-75	FHWA Approved	Total	\$5,000,000		\$5,000,000
Plymouth County	On K 42, from Hwy 3 N 7 miles to C-12		Federal Aid	\$1,421,000		\$1,421,000
	PCC Pavement - Miscellaneous		Regional	\$1,421,000		\$1,421,000
			Swap			
54544	BRF-012()38-75	FHWA Approved	Total		\$2,816,000	\$2,816,000
Iowa Department of	IA 12: Broken Kettle Creek 0.1 mi N of S Jct Co Rd		Federal Aid		\$2,252,800	\$2,252,800
Transportation	K18		Regional			
	Bridge New, Right of Way		Swap			
54527	BRF-012()38-75	FHWA Approved	Total		\$770,000	\$770,000
Iowa Department of	IA 12: Beaver Creek 0.5 mi N of Co Rd C16		Federal Aid		\$616,000	\$616,000
Transportation	Bridge Deck Overlay		Regional			
			Swap			
54711	BRF-037()38-67	FHWA Approved	Total		\$750,000	\$750,000
Iowa Department of	IA 37: Norway Creek 2.6 mi E of IA 183		Federal Aid		\$600,000	\$600,000
Transportation	Bridge Deck Overlay		Regional			
			Swap			
54713	BRF-075()38-75	FHWA Approved	Total		\$1,131,000	\$1,131,000
Iowa Department of	US 75: W Fork Floyd River 2.4 mi N of Co Rd R38		Federal Aid		\$904,800	\$904,800
Transportation	Bridge Deck Overlay		Regional			
			Swap			
48568	BRF-175()38-97	FHWA Approved	Total		\$1,729,000	\$1,729,000
Iowa Department of	IA 175: Reynolds Creek 1.6 mi W of Co Rd L37		Federal Aid		\$1,383,200	\$1,383,200
Transportation	Bridge New, Right of Way		Regional			
			Swap			

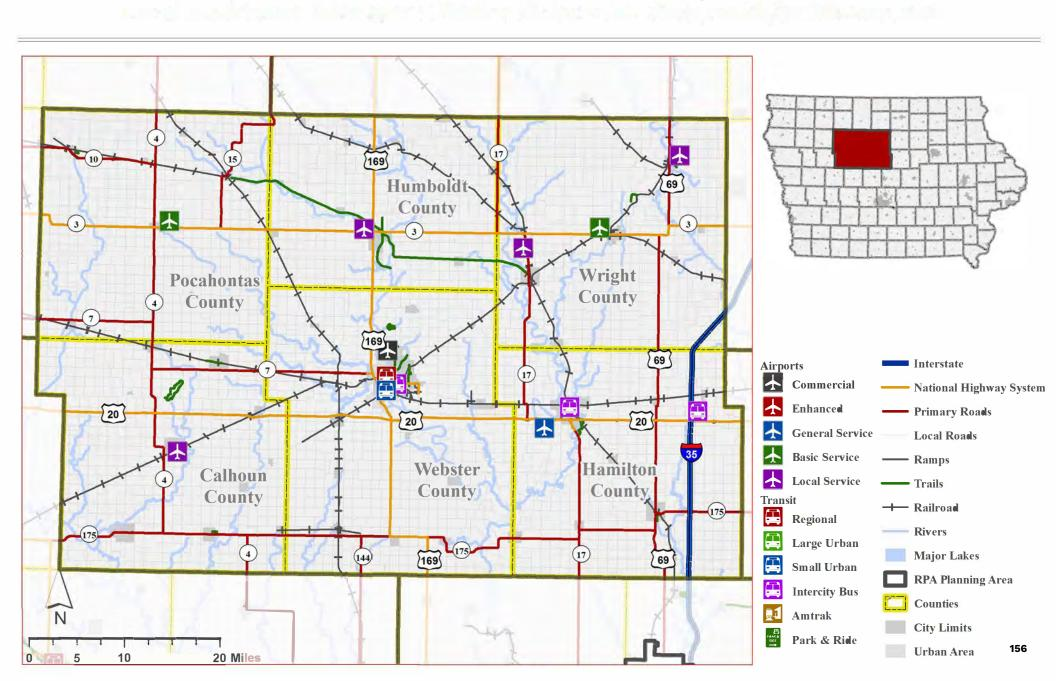
Project ID	Project Number	Approval Level		2025	2026	2027	2028	Totals
Sponsor	Location	Letting Date						
STIP ID	Work Codes							
STBG								
47095	STP-S-C075(137)5E-75	FHWA Approved	Total			\$3,000,000		\$3,000,000
Plymouth County	On K 22, from Hwy 3 N 7.0 miles to County Line		Federal Aid			\$1,820,000		\$1,820,000
	HMA Resurfacing/Cold-in-Place Recycling		Regional			\$1,820,000		\$1,820,000
			Swap					
55758	BRF-003()38-75	FHWA Approved	Total				\$940,000	\$940,000
Iowa Department of	IA 3: Floyd River 1.0 mi E of US 75 in Le Mars		Federal Aid				\$752,000	\$752,000
Transportation	Pave		Regional					
			Swap					
DOT Note: Will use Y	237	'		'	'		'	
55753	BRF-141()38-67	FHWA Approved	Total				\$4,380,000	\$4,380,000
Iowa Department of Transportation	IA 141: Maple River 0.1 mi E of W Jct IA 175 in Mapleton		Federal Aid				\$3,504,000	\$3,504,000
Transportation	Pave		Regional					
	rave		Swap					
35161	STP-S-C097(D25)5E-97	FHWA Approved	Total				\$3,000,000	\$3,000,000
Woodbury County	On D 25, from K64 Intersection to Hwy 141 intersection		Federal Aid				\$1,611,357	\$1,611,357
			Regional				\$1,611,357	\$1,611,357
	Pavement Rehab, Culvert Replacement, Granular Shoulders		Swap					
SWAP-STBG								
47176	STBG-SWAP-1272()SG-18	DOT Approved	Total	\$410,000				\$410,000
Cherokee	In the city of Cherokee, W Main Street from N. 11th		Federal Aid					
	Street to N. 6th Street resurfacing		Regional	\$328,000				\$328,000
	Pavement Rehab		Swap	\$328,000				\$328,000
47178	STBG-SWAP-4257()SG-75	DOT Approved	Total	\$540,750				\$540,750
Le Mars	In the city of Le Mars, 12th Street SE from 2nd		Federal Aid					
	Avenue SE to 4th Avenue SE (K49)		Regional	\$432,600				\$432,600
	PCC Pavement - Replace		Swap	\$432,600				\$432,600
51135	STBG-SWAP-1272()SG-18	DOT Approved	Total		\$630,000			\$630,000
Cherokee	In the city of Cherokee, On W Bluff Street, from N		Federal Aid					
	9th Street to the CN Railroad		Regional		\$504,000			\$504,000
	Pavement Rehab		Swap		\$504,000			\$504,000

Project ID	Project Number	Approval Level		2025	2026	2027	2028	Totals
Sponsor	Location	Letting Date						
STIP ID	Work Codes							
SWAP-STBG								
53212	STBG-SWAP-1272()SG-18	DOT Approved	Total			\$1,092,000		\$1,092,000
Cherokee	In the city of Cherokee, On N 11TH ST from north		Federal Aid					
	of St. Andrews Dr to 1549 520th street		Regional			\$873,600		\$873,600
			Swap			\$873,600		\$873,600
55506	STBG-SWAP-4257()SG-75	DOT Approved	Total				\$1,210,020	\$1,210,020
Le Mars	In the city of Le Mars, On 7TH AVE SE from 12th St		Federal Aid					
	to 18th St. Remove and replace with 8" PCC.		Regional				\$726,000	\$726,000
	PCC Pavement - Replace		Swap				\$726,000	\$726,000
TAP								
51137	TAP-U-4257()8I-75	FHWA Approved	Total		\$753,000			\$753,000
Le Mars	In the city of Le Mars, Replace wooden pedestrian		Federal Aid		\$602,400			\$602,400
	bridge over Willow Creek		Regional		\$602,400			\$602,400
	Ped/Bike Structures		Swap					

# Mid-Iowa Development Association Council of Governments (RPA 5)

602 1st Avenue South, Fort Dodge, IA 50501

Phone: 515-576-7183 | www.midascogia.net

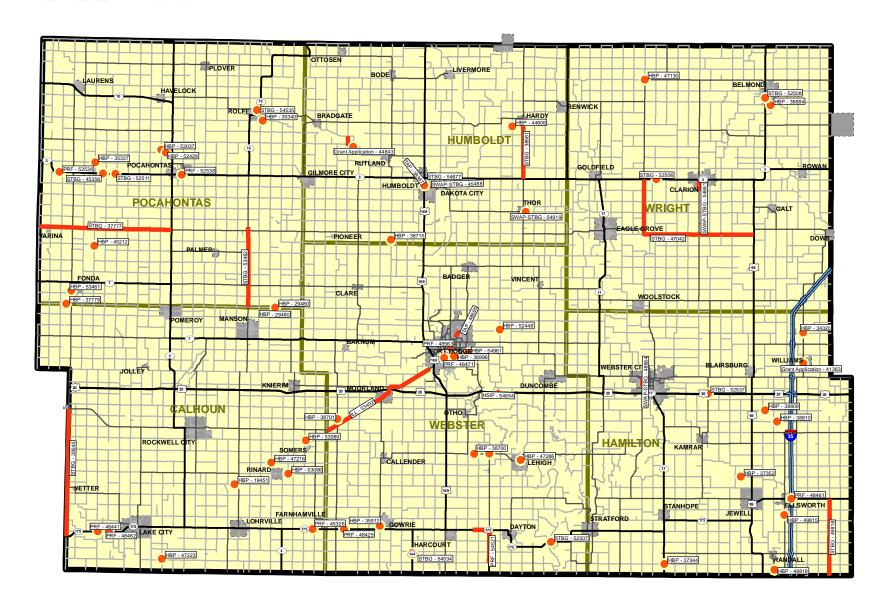


### Map key:

Road or Bridge work
 Funding program ("STBG")
 and TPMS ID number ("5771")

#### To locate project in print listing:

- Look under funding program i.e STBG, TAP, etc.
- 2. Locate county in which project sits
- 3. Find the TPMS number e.g. "10238"



# RPA 5

Project ID	Project Number	Approval Level		2025	2026	2027	2028	Totals
Sponsor	Location	<b>Letting Date</b>						
STIP ID	Work Codes							
Grant								
55434	RS-C094(SS4A-1)61-94	FHWA Approved	Total		\$5,139,000			\$5,139,000
Webster County	On C56 from US 169 to Badger, On P59 from Fort		Federal Aid		\$3,588,000			\$3,588,000
	Dodge to Badger, On D20 from Fort Dodge to Hamilton CL		Regional					
	HMA Pavement Widening		Swap					
55435	RS-C094(SS4A-2)61-94	FHWA Approved	Total			\$5,458,000		\$5,458,000
Webster County	On P73 from Dayton to Lehigh, On D54 from P73 to		Federal Aid			\$4,022,000		\$4,022,000
	Hamilton CL		Regional					
	Pavement Widening		Swap					
Grant Application						<u> </u>	·	
41363	DGA-C040(601)XT-40	FHWA Approved	Total		\$7,217,000			\$7,217,000
Hamilton County		7/15/2025	Federal Aid		\$800,000			\$800,000
			Regional					
			Swap		\$200,000			\$200,000
			Grant App		\$4,974,000			\$4,974,000
44843	DGA-C046(84)XT-46	FHWA Approved	Total			\$4,960,000		\$4,960,000
Humboldt County	On Elm Avenue, Over West Branch Des Moines	9/15/2026	Federal Aid			\$1,500,000		\$1,500,000
	River, from 180th Street S 1 miles to 190th Street		Regional					
	Bridge Replacement, Grading		Swap					
			Grant App			\$2,470,000		\$2,470,000
HBP				'		<u>'</u>		
36996	BROS-2690(631)8J-94	FHWA Approved	Total	\$1,200,000				\$1,200,000
Fort Dodge	In the city of Fort Dodge, On HIGHLAND PARK	1/22/2025	Federal Aid	\$1,000,000				\$1,000,000
25101	AVE, Over OVER UP RR, S29 T89 R28		Regional					
	Bridge Replacement		Swap					
47223	BROS-C013(107)5F-13	FHWA Approved	Total	\$800,000				\$800,000
Calhoun County	On Langley Ave, Over Stream, between 380th	2/18/2025	Federal Aid	\$799,000				\$799,000
25474	Street and 390th Street, S27 T86 N R33 W		Regional					
	Bridge Replacement-CCS		Swap					

Project ID	Project Number	Approval Level		2025	2026	2027	2028	Totals
Sponsor	Location	Letting Date						
STIP ID	Work Codes							
НВР								
37344	BROS-C040(114)8J-40	FHWA Approved	Total	\$550,000				\$550,000
Hamilton County	On 390th St., Over SQUAW CREEK, NW S32 T86	2/17/2026	Federal Aid	\$550,000				\$550,000
25159	R25		Regional					
	Bridge Replacement		Swap					
38715	BROS-C046(88)8J-46	FHWA Approved	Total	\$175,000				\$175,000
Humboldt County	On Iowa Avenue, Over drainage ditch, from C49 S 0.6	2/18/2025	Federal Aid	\$170,000				\$170,000
25562	miles to H. Web. Jt 1-10 Crossing S33 T91 R29		Regional					
	Bridge Replacement		Swap					
44606	BROS-C046(90)8J-46	FHWA Approved	Total	\$175,000				\$175,000
Humboldt County	On TEXAS AVE, Over DD, from 165th st S 0.7 miles	2/18/2025	Federal Aid	\$170,000				\$170,000
25563	S8 T92 R27		Regional					
	Bridge Replacement		Swap					
35340	BROS-C076(77)8J-76	FHWA Approved	Total	\$603,000				\$603,000
Pocahontas County	On 470th St, Over Crooked Creek, S9 T92 R31	2/18/2025	Federal Aid	\$600,000				\$600,000
25449	Bridge Replacement		Regional					
			Swap					
35337	BROS-C076(78)8J-76	FHWA Approved	Total	\$705,000				\$705,000
Pocahontas County	On 150th Ave and 510th St, Over BIG CEDAR CK DD	4/15/2025	Federal Aid	\$700,000				\$700,000
25448	#41, at NW S36 T92 R34 (Crooked Bridge)		Regional					
	Bridge Replacement		Swap					
55314	BROS-C099(105)5F-99	FHWA Approved	Total	\$500,000				\$500,000
Wright County	On R 65, Over Drainage Ditch #146, S27 T92 R23	3/18/2025	Federal Aid	\$500,000				\$500,000
25188			Regional					
			Swap					

Project ID	Project Number	Approval Level		2025	2026	2027	2028	Totals
Sponsor	Location	Letting Date						
STIP ID	Work Codes							
НВР								
38884	BROS-C099(106)8J-99	FHWA Approved	Total	\$850,000				\$850,000
Wright County	On Taylor Ave, Over Luicks Creek, in S31 T93N	3/18/2025	Federal Aid	\$850,000				\$850,000
25187	R23W		Regional					
	Bridge Replacement		Swap					
47286	BRS-4290(602)60-94	FHWA Approved	Total	\$9,200,000				\$9,200,000
Webster County	On E Hill St, Over Des Moines River, S12 T87 R28	7/15/2025	Federal Aid	\$2,000,000				\$2,000,000
25480	Bridge Replacement-PPCB		Regional					
			Swap	\$500,000				\$500,000
49818	BRS-C040(115)60-40	FHWA Approved	Total	\$450,000				\$450,000
Hamilton County	On TOLLMAN AVE, Over CREEK, S36 T86 R24	10/21/2025	Federal Aid	\$360,000				\$360,000
25158	RCB Culvert Replacement - Single Box		Regional					
			Swap	\$90,000				\$90,000
49815	BRS-C040(116)60-40	FHWA Approved	Total	\$450,000				\$450,000
Hamilton County	On R 61, Over CREEK, S6 T86 R23	10/21/2025	Federal Aid	\$360,000				\$360,000
25157	RCB Culvert Replacement - Single Box		Regional					
			Swap	\$90,000				\$90,000
19451	BROS-C013(105)8J-13	FHWA Approved	Total		\$700,000			\$700,000
Calhoun County	On 320TH ST, Over Purgatory Creek, S27 T87 R32	12/16/2025	Federal Aid		\$698,000			\$698,000
	Bridge Replacement		Regional					
			Swap					
55082	BROS-C040()5F-40	FHWA Approved	Total		\$550,000			\$550,000
Hamilton County	On PARKER AVE, Over DRAINAGE DITCH, S17 T87	Pirasas	Federal Aid		\$550,000			\$550,000
	R24		Regional					
	RCB Culvert Replacement - Twin Box		Swap					
37352	BROS-C040()8J-40	FHWA Approved	Total		\$550,000			\$550,000
Hamilton County	On 310TH ST, Over Main Branch of Mud Lake DD	PP	Federal Aid		\$550,000			\$550,000
	#71, NW S21 T87 R24		Regional					
	Bridge Replacement		Swan					

Swap

Project ID	Project Number	Approval Level		2025	2026	2027	2028	Totals
Sponsor	Location	Letting Date						
STIP ID	Work Codes							
HBP				·	<u>'</u>			
38810	BROS-C040()8J-40	FHWA Approved	Total		\$450,000			\$450,000
Hamilton County	On 260th St., Over Branch of South Skunk River, in NW S25 T88N R24W		Federal Aid		\$450,000			\$450,000
	Bridge Replacement	-	Regional					
	2. ago : topiacomoni		Swap					
47130	BROS-C099()8J-99	FHWA Approved	Total		\$900,000			\$900,000
Wright County	On C 20, Over DRAINAGE DITCH 107, S20 T93		Federal Aid		\$900,000			\$900,000
	Bridge Replacement	-	Regional					
	Bridge Replacement		Swap					
53461	BRS-2642(601)60-76	FHWA Approved	Total		\$1,405,000			\$1,405,000
Pocahontas County	In the city of Fonda, On N 28, Over BIG CEDAR CREEK, S27 T90 R34	5/20/2025	Federal Aid		\$1,120,000			\$1,120,000
	Bridge Replacement-PPCB	-	Regional		\$280,000			\$280,000
			Swap		\$260,000			
55062	BROS-C013()8J-13	FHWA Approved	Total			\$800,000		\$800,000
Calhoun County	On 250TH ST, Over DD 1-54, S21 T88 R34	_	Federal Aid			\$799,000		\$799,000
	Bridge Replacement-CCS		Regional					
			Swap					
45212	BROS-C076(1/2Ced)8J-76	FHWA Approved	Total			\$805,000		\$805,000
Pocahontas County	On N 33, Over BIG CEDAR CREEK, S1 T90 R34		Federal Aid			\$800,000		\$800,000
	Bridge New-CCS		Regional					
			Swap					
52448	BROS-C094(970708)5F-94	FHWA Approved	Total			\$350,000		\$350,000
Webster County	On P 63, Over DRAINAGE, S7 T89 R27		Federal Aid			\$350,000		\$350,000
	Bridge Replacement-CCS		Regional					
			Swap					
54945	BROS-C099()8J-99	FHWA Approved	Total			\$950,000		\$950,000
Wright County	On 105TH ST, Over IOWA RIVER, S6 T93 R23		Federal Aid			\$950,000		\$950,000

Regional Swap

Project ID	Project Number	Approval Level	2025	2026	2027	2028	Totals
Sponsor	Location	<b>Letting Date</b>					
STIP ID	Work Codes						

### HBP

38700	BRS-C094(135)60-94	FHWA Approved	Total	\$400,000		\$400,000
Webster County	On D43, Over S.BR.CROOKED CREEK, along NLINE S8 T87N R28W	3/16/2027	Federal Aid	\$320,000		\$320,000
			Regional			
	Bridge Replacement		Swap	\$80,000		\$80,000
35207	BRS-C094(136)60-94	FHWA Approved	Total	\$400,000		\$400,000
Webster County	On D43, Over CROOKED CREEK, along NLINE S9 T87 R28	3/16/2027	Federal Aid	\$320,000		\$320,000
	Bridge Replacement		Regional			
	bridge Replacement		Swap	\$80,000		\$80,000
38701	BRS-C094(P29)60-94	FHWA Approved	Total	\$400,000		\$400,000
Webster County	On P29, Over DRAINAGE DITCH, along WLINE S20 T88N R30W		Federal Aid	\$320,000		\$320,000
			Regional			
	Bridge Replacement		Swap	\$80,000		\$80,000
53092	BHOS-C013(CE 1960)5N-13	FHWA Approved	Total		\$400,000	\$400,000
Calhoun County	On D 46, Over CEDAR CREEK, S19 T87 R31		Federal Aid		\$399,000	\$399,000
	Bridge Deck Overlay		Regional			
			Swap			
52939	BROS-C040()5F-40	FHWA Approved	Total		\$450,000	\$450,000
Hamilton County	On D 59, Over LONG DICK CREEK, S9 T86 R23		Federal Aid		\$450,000	\$450,000
	RCB Culvert Replacement - Twin Box		Regional			
			Swap			
45643	BROS-C046()8J-46	FHWA Approved	Total		\$1,200,000	\$1,200,000
Humboldt County	On 110TH ST, Over DM RIVER, from Oak Avenue E 0.3 miles S5 T93 R28		Federal Aid		\$1,200,000	\$1,200,000
			Regional			
	Bridge Replacement-CCS		Swap			
52433	BROS-C076()8J-76	FHWA Approved	Total		\$703,000	\$703,000
Pocahontas County	On 550TH ST, Over NO LIZARD CK DD #168, S14 T91 R31		Federal Aid		\$700,000	\$700,000
	Bridge Replacement-CCS		Regional			
	Bridge Replacement-CC3		Swap			

Project ID	Project Number	Approval Level		2025	2026	2027	2028	Totals
Sponsor	Location	<b>Letting Date</b>						
STIP ID	Work Codes							
HBP								
37263	BRS-C094(900121)60-94	FHWA Approved	Total				\$1,000,000	\$1,000,000
Webster County	On P29 (Fairbanks Ave) over Lizard Creek S01 T89		Federal Aid				\$800,000	\$800,000
	Bridge Replacement		Regional Swap				\$200,000	\$200,000
38690	BRS-C094(901213)60-94	FHWA Approved	Total				\$1,000,000	\$1,000,000
Webster County	On P29 (Fairbanks Ave) over W Branch Lizard Creek S12 T89 R30		Federal Aid				\$800,000	\$800,000
	Bridge Replacement		Regional Swap				\$200,000	\$200,000
NHPP						<u>'</u>	·	
55608	IMX-035()02-40	FHWA Approved	Total				\$1,188,000	\$1,188,000
Iowa Department of	I 35: 1 mi N of IA 175 to 1 mi N of Co Rd D41 (SB)		Federal Aid				\$1,069,200	\$1,069,200
Transportation	Pave		Regional					
			Swap					
55607	IMX-035()02-40	FHWA Approved	Total				\$5,472,000	\$5,472,000
Iowa Department of	I 35: Co Rd D25/220th St to 0.1 mi S of Co Rd R75		Federal Aid				\$4,924,800	\$4,924,800
Transportation	Pave		Regional					
			Swap					
PRF						<u>'</u>	·	
48462	BRFN-175()39-13	FHWA Approved	Total	\$666,000				\$666,000
Iowa Department of	IA 175: Lake Creek 2.0 mi W of Co Rd N37		Federal Aid					
Transportation	Bridge Deck Overlay		Regional					
25291			Swap					
48441	BRFN-175()39-13	FHWA Approved	Total	\$648,000				\$648,000
Iowa Department of	IA 175: Prairie Creek 3.0 mi E of Co Rd N28		Federal Aid					
Transportation	Bridge Deck Overlay		Regional					
25292			Swap					

Project ID	Project Number	Approval Level	2025	2026	2027	2028	Totals
Sponsor	Location	<b>Letting Date</b>					
STIP ID	Work Codes						

# PRF

48471	BRFN-926()39-94	FHWA Approved	Total	\$1,140,000		\$1,140,000
Iowa Department of Transportation	Statewide: DM River and B Ave 1.3 mi N of S Jct US 169 in Fort Dodge (EB)		Federal Aid			
25288	Bridge Deck Overlay		Regional			
			Swap			
48563	BRFN-926()39-94	FHWA Approved	Total	\$601,000		\$601,000
Iowa Department of Transportation	Statewide: CN RR and 7th St 1.5 mi N of S Jct US 169 in Fort Dodge (EB)		Federal Aid			
25289	Bridge Rehabilitation		Regional			
			Swap			
48461	IMN-035()0E-40	FHWA Approved	Total	\$3,168,000		\$3,168,000
Iowa Department of Transportation	I 35: IA 175 Interchange (NB/SB)		Federal Aid			
25293	Bridge Rehabilitation		Regional			
20200			Swap			
48425	STPN-175()2J-94	FHWA Approved	Total	\$20,000	\$750,000	\$770,000
Iowa Department of	IA 175: Ditch #52 0.8 mi E of Co Rd P29		Federal Aid			
Transportation	Culvert Replacement, Right of Way		Regional			
25290			Swap			
52538	BRFN-003()39-76	FHWA Approved	Total		\$626,000	\$626,000
Iowa Department of	IA 3: Lizard Creek 0.9 mi E of IA 4 in Pocahontas		Federal Aid			
Transportation	Bridge Deck Overlay		Regional			
			Swap			
52536	BRFN-003()39-76	FHWA Approved	Total		\$275,000	\$275,000
lowa Department of	IA 3: Little Cedar Creek 4.4 mi E of Co Rd N14		Federal Aid			
Transportation	Bridge Deck Overlay		Regional			
			Swap			

Project ID	Project Number	Approval Level		2025	2026	2027	2028	Totals
Sponsor	Location	Letting Date						
STIP ID	Work Codes							
RTP					·		·	
52837	NRT-C094(139)9G-94	FHWA Approved	Total	\$120,900				\$120,900
Iowa Department of Natural Resources	Bridge Installation at Gypsum City OHV Park, Webster County	8/22/2023	Federal Aid	\$96,720				\$96,720
25658	Bridge New - Other		Regional					
			Swap					
STBG								
55609	STP-004()2C-76	FHWA Approved	Total	\$8,421,000				\$8,421,000
Iowa Department of	IA 4: IA 3 In Pocahontas to Co Rd B63 in Mallard		Federal Aid	\$6,949,500				\$6,949,500
Transportation	Pave		Regional					
25287			Swap					
39045	STP-S-C013(84)5E-13	FHWA Approved	Total	\$8,000,000				\$8,000,000
Calhoun County	On N28 Dakota Ave, from Ia Hwy 175 to D36 255th		Federal Aid	\$2,000,000				\$2,000,000
25473	St.		Regional	\$2,000,000				\$2,000,000
	PCC Pavement - Grade and Replace		Swap					
47042	STP-S-C099(107)5E-99	FHWA Approved	Total	\$2,671,000				\$2,671,000
Wright County	On R33 and C54, from Hwy 3 South 5 miles then	3/18/2025	Federal Aid	\$1,851,519				\$1,851,519
25186	east 10 miles to Hwy 69		Regional	\$1,851,519				\$1,851,519
	HMA Resurfacing		Swap					
52511	BRF-003()38-76	FHWA Approved	Total		\$1,263,000			\$1,263,000
Iowa Department of	IA 3: Drainage Ditch 5.0 mi W of IA 4		Federal Aid		\$1,010,400			\$1,010,400
Transportation	Culvert Replacement, Right of Way		Regional					
			Swap					
52506	BRF-003()38-99	FHWA Approved	Total		\$1,348,000			\$1,348,000
Iowa Department of	IA 3: Eagle Creek 5.3 mi E of E Jct IA 17		Federal Aid		\$1,078,400			\$1,078,400
Transportation	Bridge Replacement, Right of Way		Regional					
			Swap					
52537	BRF-020()38-40	FHWA Approved	Total		\$749,000			\$749,000
Iowa Department of	US 20: Co Rd R38 Interchange		Federal Aid		\$599,200			\$599,200
Transportation	Bridge Deck Overlay		Regional					
			Swap					

Project ID	Project Number	Approval Level		2025	2026	2027	2028	Totals
Sponsor	Location	<b>Letting Date</b>						
STIP ID	Work Codes							
STBG			<u> </u>					
280	RGPL-PA05()ST-94	FHWA Approved	Total		\$43,750	\$43,750	\$43,750	\$131,250
RPA 5	MIDAS - RPA 5: RPA 5 TRANSPORTATION		Federal Aid		\$35,000	\$35,000	\$35,000	\$105,000
	PLANNING		Regional		\$35,000	\$35,000	\$35,000	\$105,000
	Trans Planning		Swap					
49816	STP-S-C040()5E-40	FHWA Approved	Total		\$3,325,000			\$3,325,000
Hamilton County	On R 77, from HWY 175 S 7 miles to STORY		Federal Aid		\$1,990,000			\$1,990,000
	COUNTY		Regional		\$1,990,000			\$1,990,000
	HMA Resurfacing with Milling		Swap					
52736	STP-U-2690()70-94	FHWA Approved	Total		\$3,246,000			\$3,246,000
Fort Dodge	In the city of Fort Dodge, On N 15TH ST, from 1ST		Federal Aid		\$2,000,000			\$2,000,000
	AVE N to 3RD AVE N		Regional		\$2,000,000			\$2,000,000
	PCC Pavement - Replace		Swap					
54535	BRF-015()38-76	FHWA Approved	Total			\$2,505,000		\$2,505,000
Iowa Department of	IA 15: Pilot Creek at the N Jct Co Rd C26		Federal Aid			\$2,004,000		\$2,004,000
Transportation	Bridge Replacement, Right of Way		Regional					
			Swap					
54534	BRF-144()38-94	FHWA Approved	Total			\$1,184,000		\$1,184,000
Iowa Department of	IA 144: East Buttrick Creek 2.2 mi S of IA 175		Federal Aid			\$947,200		\$947,200
Transportation	Pave		Regional					
			Swap					
54677	BRF-169()38-46	FHWA Approved	Total			\$2,058,000		\$2,058,000
Iowa Department of	US 169: W Fork Des Moines River 0.6 mi S of IA 3 in		Federal Aid			\$1,646,400		\$1,646,400
Transportation	Humboldt		Regional					
	Bridge Rehabilitation		Swap					
DOT Note: Will use Y	237			·		·		
52507	BRF-175()38-94	FHWA Approved	Total			\$13,178,000		\$13,178,000
Iowa Department of	IA 175: Des Moines River 1.8 mi E of Co Rd P70		Federal Aid			\$10,542,400		\$10,542,400
Transportation	Bridge New, Right of Way		Regional					
			Swap					

Project ID	Project Number	Approval Level		2025	2026	2027	2028	Totals
Sponsor	Location	Letting Date						
STIP ID	Work Codes							
STBG		'			'	'	'	
53462	STP-S-C076(N-65 south)5E-76	FHWA Approved	Total			\$2,253,000		\$2,253,000
Pocahontas County	On N-65, from pavement type change just north of		Federal Aid			\$1,500,000		\$1,500,000
	the intersection with C-49 S 7 miles to Calhoun County Line		Regional			\$1,500,000		\$1,500,000
	HMA Resurfacing/Cold-in-Place Recycling	_	Swap					
55677	BRF-004()38-76	FHWA Approved	Total				\$500,000	\$500,000
Iowa Department of	IA 4: North Lizard Creek 5.6 mi N of IA 3		Federal Aid				\$400,000	\$400,000
Transportation	Pave		Regional					
			Swap					
55675	BRF-010()38-76	FHWA Approved	Total				\$500,000	\$500,000
Iowa Department of	IA 10: Little Cedar Creek 3.7 mi W of Co Rd N28		Federal Aid				\$400,000	\$400,000
Transportation	Pave		Regional					
			Swap					
52508	BRF-069()38-99	FHWA Approved	Total				\$5,020,000	\$5,020,000
Iowa Department of	US 69: Iowa River 1.4 mi S of S Jct Co Rd C20 in		Federal Aid				\$4,016,000	\$4,016,000
Transportation	Belmond	_	Regional					
	Bridge Replacement		Swap					
55678	BRF-169()38-94	FHWA Approved	Total				\$742,000	\$742,000
Iowa Department of	US 169: Bass Creek 0.6 mi S of Co Rd C56		Federal Aid				\$593,600	\$593,600
Transportation	Pave		Regional					
			Swap					
55503	STP-S-C094(P71 HMA)5E-94	FHWA Approved	Total				\$3,300,000	\$3,300,000
Webster County	On P71, from D20 N 6 miles to C56		Federal Aid				\$2,640,000	\$2,640,000
	HMA Resurfacing with Milling		Regional				\$2,640,000	\$2,640,000
			Swap					
SWAP-HSIP		1	-					
40139	HSIP-SWAP-C040(113)FJ-40	DOT Approved	Total	\$4,750,000				\$4,750,000
Hamilton County	On R 21, from CHASE AVENUE 16.8 miles to	1/22/2025	Federal Aid					
	HIGHWAY 20	_	Regional					
	HMA Resurfacing with Milling		Swap	\$500,000				\$500,000

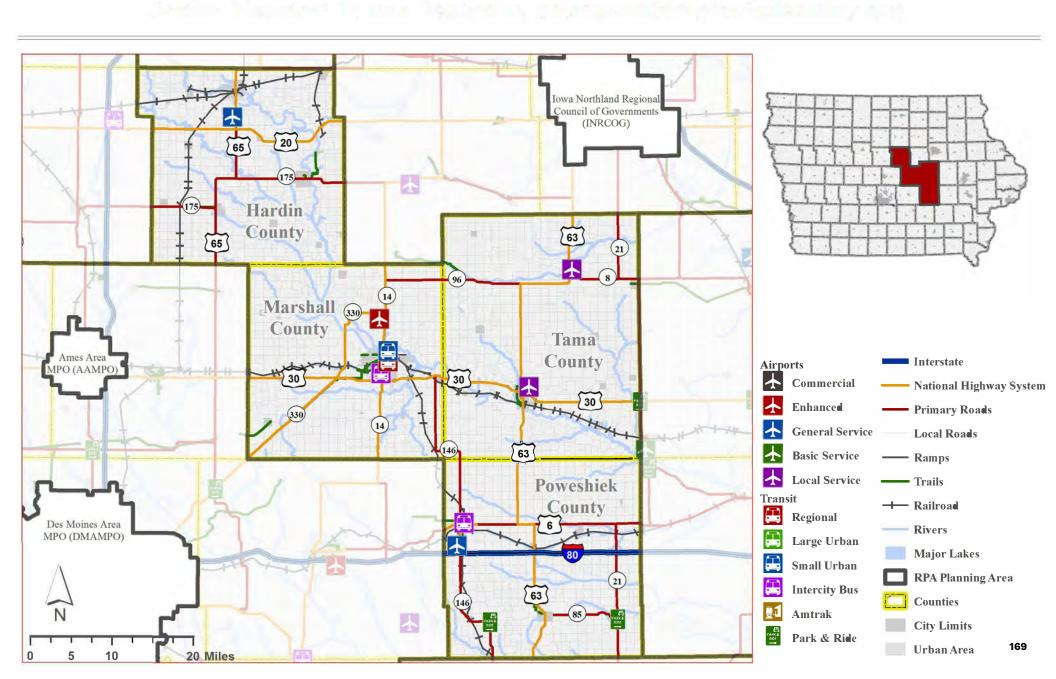
Project ID	Project Number	Approval Level		2025	2026	2027	2028	Totals
Sponsor	Location	<b>Letting Date</b>						
STIP ID	Work Codes							
SWAP-STBG								
48684	STBG-SWAP-8212(618)SG-40	DOT Approved	Total	\$1,216,500				\$1,216,500

48684	STBG-SWAP-8212(618)SG-40	DOT Approved	Total	\$1,216,500		\$1,216,500
Webster City	In the city of Webster City, On Beach Street, from	3/18/2025	Federal Aid			
	Second Street S .7 miles to 400' South of Ohio Street		Regional	\$966,500		\$966,500
	Pavement Rehab		regional	\$966.500		\$966,500
			Swap	\$900,500		\$966,500
54861	STBG-SWAP-1337()SG-99	DOT Approved	Total		\$1,434,570	\$1,434,570
Clarion	In the city of Clarion, On 2nd St SW, from 230th Ave		Federal Aid			
	N to 3rd Ave SW		Regional		\$1,147,656	\$1,147,656
	HMA Resurfacing		regional		¢1 147 6F6	¢1 147 CEC
	ŭ		Swap		\$1,147,656	\$1,147,656

# **Region 6 Resource Partners (RPA 6)**

903 East Main St, Suite A, Marshalltown, IA 50158

Phone: 641-752-0717, www.region6resources.org



HAVE THILL HBP - 32257

LAUREL GILMAN

HBP - 45096

PRF - 54591

38154 NHPP - 54666 POWESHIE HBP - 45107 HBP - 45106

NHPP - 54634 STATE CENTER TAP - 37613

HBP - 35992

MARSHALL

MELBOURNE

ELBERON

INING HBP - 3906

HBP - 49781

CHELSEA

# To locate project in print listing:

- 1. Look under funding program i.e STBG, TAP, etc.
- 2. Locate county in which project sits
- 3. Find the TPMS number e.g. "10238"

# RPA 6

Project ID	Project Number	Approval Level		2025	2026	2027	2028	Totals
Sponsor	Location	Letting Date						
STIP ID	Work Codes							
НВР								
55574	BHM-4797(629)8K-64	FHWA Approved	Total	\$3,400,000				\$3,400,000
Marshalltown	In the city of Marshalltown, On S CTR ST, Over LINN	6/17/2025	Federal Aid	\$1,500,000				\$1,500,000
25182	CREEK, S35 T84 R18		Regional					
			Swap					
55573	BROS-5190()8J-86	FHWA Approved	Total	\$1,000,000				\$1,000,000
Montour	In the city of Montour, On W JACOB ST, Over		Federal Aid	\$1,000,000				\$1,000,000
25181	SMALL STREAM, S21 T83 R16		Regional					
			Swap					
54758	BROS-6867()8J-79	FHWA Approved	Total	\$1,000,000				\$1,000,000
Searsboro	CDEEK CO T70 D10		Federal Aid	\$1,000,000				\$1,000,000
25085			Regional					
			Swap					
55540	BROS-7692()5F-86	FHWA Approved	Total	\$1,800,000				\$1,800,000
Toledo	In the city of Toledo, On 300TH ST, Over DEER		Federal Aid	\$1,500,000				\$1,500,000
25166	CREEK, S15 T83 R15		Regional					
			Swap					
39004	BROS-C042(114)5F-42	FHWA Approved	Total	\$650,000				\$650,000
Hardin County	On H Avenue, Over SOUTH FORK IOWA RIVER,	8/19/2025	Federal Aid	\$650,000				\$650,000
25194	S18 T88N R21		Regional					
	Bridge Replacement		Swap					
21779	BROS-C064(143)8J-64	FHWA Approved	Total	\$1,200,000				\$1,200,000
Marshall County		4/15/2025	Federal Aid	\$1,200,000				\$1,200,000
25528	Ave E approx. 0.0 miles S27 T85 R20		Regional					
Bridge Replacement		Swap						
45114	BROS-C064(145)8J-64	FHWA Approved	Total	\$150,000				\$150,000
Marshall County	On ABBOTT AVE, Over BR SUGAR CREEK, S1 T84	1/22/2025	Federal Aid	\$150,000				\$150,000
25526	R17		Regional					
	Culvert Replacement		Swap					

Појсств	1 Toject Humber	Approvariation		2020	2020	2021	2020	iotais
Sponsor	Location	<b>Letting Date</b>						
STIP ID Work	Work Codes							
HBP				·				
45115	BROS-C064(146)8J-64	FHWA Approved	Total	\$225,000				\$225,000
Marshall County	On ABBOTT AVE, Over BR SUGAR CREEK, S1 T84	1/22/2025	Federal Aid	\$225,000				\$225,000
25527	R17 Culvert Replacement		Regional					
			Swap					
45107	BROS-C079()8J-79	FHWA Approved	Total	\$750,000				\$750,000
Poweshiek County	On 100TH ST, Over N ENGLISH RIVER, S15 T79		Federal Aid	\$750,000				\$750,000
25553	R15		Regional					
	Bridge Replacement-CCS		Swap					
34679	BROS-C079(68)5F-79	FHWA Approved	Total	\$750,000				\$750,000
Poweshiek County	On 520TH AVE, Over Small Stream, S28 T78 R13	2/18/2025	Federal Aid	\$750,000				\$750,000
25554	Bridge Replacement		Regional					
			Swap					
45127	BROS-C086(113)8J-86	FHWA Approved	Total	\$112,500				\$112,500
Tama County	On ABBOTT AVE, Over BR SUGAR CREEK, S1 T84	1/22/2025	Federal Aid	\$112,500				\$112,500
25579	R17		Regional					
	RCB Culvert Replacement - Single Box		Swap					
45125	BROS-C086(114)8J-86	FHWA Approved	Total	\$75,000				\$75,000
Tama County	On ABBOTT AVE, Over BR SUGAR CREEK, S1 T84	1/22/2025	Federal Aid	\$75,000				\$75,000
25580	R17		Regional					
	RCB Culvert Replacement - Single Box		Swap					
45092	BROS-C086(116)5F-86	FHWA Approved	Total	\$500,000				\$500,000
Tama County	On S AVE, Over BRANCH WOLF CREEK, S6 T85	2/18/2025	Federal Aid	\$500,000				\$500,000
25581	R13		Regional					
	Bridge Replacement-CCS		Swap					
53069	BRS-3720(616)60-42	FHWA Approved	Total	\$1,800,000				\$1,800,000
Hardin County	In the city of Iowa Falls, On SOUTH AVE, Over IOWA		Federal Aid	\$1,440,000				\$1,440,000
25193	RIVER, S17 T89 R20		Regional					

Regional

Swap

\$360,000

Approval Level

**Project ID** 

**Project Number** 

Bridge Replacement

2025

2026

2027

2028

Totals

\$360,000

Project Number	Approval Level	2025	2026	2027	2028	Totals
Location	Letting Date					
Work Codes						
	Location	Location Letting Date				

39065	BRS-C086()60-86	FHWA Approved	Total	\$350,000		\$350,000
Tama County	On E 44, Over TROUBLESOME CREEK, S14 T83N		Federal Aid	\$280,000		\$280,000
25577	R13W		Regional			
	RCB Culvert New - Twin Box		Swap	\$70,000		\$70,000
49775	BRS-C086(117)60-86	FHWA Approved	Total	\$350,000		\$350,000
Tama County	On E 43, Over BR IOWA RIVER, S11 T83 R15	2/18/2025	Federal Aid	\$280,000		\$280,000
25578	Bridge Replacement		Regional			
			Swap	\$70,000		\$70,000
55085	BROS-7692(118)5F-86	FHWA Approved	Total		\$1,900,000	\$1,900,000
Tama County	In the city of Toledo, On 300TH ST, Over DEER	11/18/2025	Federal Aid		\$1,900,000	\$1,900,000
	CREEK, S15 T83 R15		Regional			
	Bridge Replacement		Swap			
35994	BROS-C064()8J-64	FHWA Approved	Total		\$700,000	\$700,000
Marshall County	On 1000 mile of Langford Ave, Over Dowd Creek, S1 T85 R19		Federal Aid		\$700,000	\$700,000
	Bridge Replacement		Regional			
	Bridge replacement		Swap			
9136	BROS-C064()8J-64	FHWA Approved	Total		\$700,000	\$700,000
Marshall County	On 3100 MILE OF WALLACE AVE, Over Brush Creek, from 310th St S 0.9 miles S22 T82 R17		Federal Aid		\$700,000	\$700,000
	Bridge Replacement		Regional			
			Swap			
5500	BROS-C064(86)8J-64	FHWA Approved	Total		\$700,000	\$700,000
Marshall County	On Taylor Ave., Over Lutes Creek, from 300th St N approx. 0.1 miles S7 T82 R17	9/21/2027	Federal Aid		\$700,000	\$700,000
	Bridge Replacement		Regional			
	5 1		Swap			
49781	BROS-C079()8J-79	FHWA Approved	Total		\$1,000,000	\$1,000,000
Poweshiek County	On 240TH ST, Over WALNUT CREEK, S1 T81 R13		Federal Aid		\$1,000,000	\$1,000,000
	Bridge Replacement-CCS		Regional			
			Swap			

i roject ib	1 Toject Number	Approval Level		 		 
Sponsor	Location	<b>Letting Date</b>				
STIP ID Work Codes	Work Codes		Work Codes			
НВР						
39070	BROS-C086()5F-86	FHWA Approved	Total	\$400,000		\$400,000
Tama County	On G Avenue, Over Small Stream, S19 T84N R15W		Federal Aid	\$400,000		\$400,000
	Bridge Replacement, RCB Culvert New - Twin Box		Regional			
			Swap			
45096	BROS-C086()8J-86	FHWA Approved	Total	\$1,250,000		\$1,250,000
Tama County	On II AVE, Over RICHLAND CREEK, S21 T82 R15		Federal Aid	\$1,250,000		\$1,250,000
	Bridge Replacement-CCS		Regional			
			Swap			
32544	BRS-C042()60-42	FHWA Approved	Total	\$550,000		\$550,000
Hardin County	On S62, Over Small Stream, from D55 South 0.5 Miles, in SE S5 T86 R19		Federal Aid	\$440,000		\$440,000
	Culvert Replacement	-	Regional	 #110 000		 \$110.000
			Swap	\$110,000		\$110,000
49777	BRS-C086()60-86	FHWA Approved	Total	\$1,250,000		\$1,250,000
Tama County	On E 29, Over SALT CREEK, S2 T84 R14		Federal Aid	\$1,000,000		 \$1,000,000
	Bridge Replacement-PPCB		Regional			
			Swap	\$250,000		\$250,000
35992	BROS-C064()5F-64	FHWA Approved	Total		\$700,000	\$700,000
Marshall County	On 2900 mile of Oaks Ave, Over South Timber Creek, at SW S9 T82 R18		Federal Aid		\$700,000	\$700,000
	Bridge Replacement	-	Regional			
	2. ago . topiacoo.it		Swap			
32257	BROS-C064()8J-64	FHWA Approved	Total		\$700,000	\$700,000
Marshall County	On 2900 Mile of Taylor Ave, Over Snipe Creek, S7 T82 R17		Federal Aid		\$700,000	 \$700,000
	Bridge Replacement	-	Regional			
			Swap			

Total

Swap

Federal Aid Regional 2025

2026

2027

\$700,000

\$700,000

2028

Totals

Approval Level

FHWA Approved

**Project ID** 

24825

Marshall County

**Project Number** 

BROS-C064()--8J-64

Bridge Replacement

On RIDGE RD, Over MIDDLE TIMBER CREEK, from 2/17/2026 260th St S 0.6 miles to SE 1/4 S26 T83 R18

\$700,000

\$700,000

TOJECTID	1 Toject Humber	Approvariecter		 		_0_0	iotais
Sponsor	Location	<b>Letting Date</b>					
STIP ID	Work Codes						
HBP							
52300	BRS-C042()60-42	FHWA Approved	Total		\$550,000		\$550,000
Hardin County	On D 41, Over TIPTON CREEK, S32 T88 R22		Federal Aid		\$440,000		\$440,000
	Bridge Replacement-CCS		Regional				
			Swap		\$110,000		\$110,000
32258	BRS-C064()60-64	FHWA Approved	Total		\$800,000		\$800,000
Marshall County	On 2800 Mile of 290th St (E63), Over LUTES CREEK, S7 T82 R17		Federal Aid		\$640,000		\$640,000
	Bridge Replacement		Regional		\$160,000		\$160,000
			Swap		\$100,000		
49776	BRS-C086()60-86	FHWA Approved	Total		\$1,000,000		\$1,000,000
Tama County	On D 65, Over BRANCH WOLF CREEK, S18 T86		Federal Aid		\$800,000		\$800,000
	Bridge Replacement-CCS		Regional	 	<b>****</b>		4000 000
	Shage Replacement 555		Swap		\$200,000		\$200,000
55113	BROS-C042()8J-42	FHWA Approved	Total			\$650,000	\$650,000
Hardin County	On 225TH ST, Over BEAVER CREEK, S2 T87 R20		Federal Aid			\$650,000	\$650,000
	Bridge Replacement-CCS		Regional				
			Swap				
37640	BROS-C064()5F-64	FHWA Approved	Total			\$800,000	\$800,000
Marshall County	On 3000 mile of 260th St, Over South Timber Creek, S28 T83 R17		Federal Aid			\$800,000	\$800,000
			Regional	 			
	Bridge Replacement		Swap				
53395	BROS-C079()8J-79	FHWA Approved	Total			\$750,000	\$750,000
Poweshiek County	On 165TH ST, Over STONY CREEK, S3 T80 R14		Federal Aid			\$750,000	\$750,000
	Bridge Replacement-CCS		Regional				
			Swap				
53132	BROS-C086()8J-86	FHWA Approved	Total			\$1,500,000	\$1,500,000
Tama County	On Q AVE, Over RICHLAND CREEK, S23 T82 R14		Federal Aid			\$1,500,000	\$1,500,000
	Bridge Replacement-PPCB		Regional				
			Swap				

Approval Level

Project ID

**Project Number** 

2025

2026

2027

2028

Totals

Project ID	Project Number	Approval Level		2025	2026	2027	2028	Totals
Sponsor	Location	<b>Letting Date</b>						
STIP ID	Work Codes							
HBP								
34805	BRS-C042()60-42	FHWA Approved	Total				\$400,000	\$400,000
Hardin County	On D65, Over Small Stream, from T Ave. West		Federal Aid				\$320,000	\$320,000
	2000 Feet, in NE S24 T86 R20 Culvert Replacement		Regional					
	Culvert Replacement		Swap				\$80,000	\$80,000
HSIP								
55644	HSIPX-063()3L-86	FHWA Approved	Total	\$2,200,000				\$2,200,000
Iowa Department of	US 63: Business US 30 Intersection in Toledo		Federal Aid	\$1,980,000				\$1,980,000
Transportation	Pave		Regional					
25297			Swap					
NHPP				·	·	·		
55651	IMX-080()02-79	FHWA Approved	Total	\$9,400,000				\$9,400,000
Iowa Department of	I 80: 1 mi E of IA 146 to 1 mi E of US 63 (EB/WB)		Federal Aid	\$8,460,000				\$8,460,000
Transportation	Pave		Regional					
25302			Swap					
48422	NHSX-063()3H-86	FHWA Approved	Total	\$1,050,000	\$15,294,000			\$16,344,000
Iowa Department of	US 63: NCL Toledo to 0.5 mi S of IA 96		Federal Aid	\$840,000	\$12,235,200			\$13,075,200
Transportation	Grade and Pave, Traffic Signs, Right of Way		Regional					
25304			Swap					
52513	NHSX-063()3H-86	FHWA Approved	Total	\$639,000		\$12,051,000		\$12,690,000
Iowa Department of	US 63: NCL Traer to Hudson		Federal Aid	\$511,200		\$9,640,800		\$10,152,000
Transportation	Grade and Pave, Traffic Signs, Right of Way		Regional					
25425			Swap					
52707	IM-NHS-080()03-79	FHWA Approved	Total		\$9,971,000	\$8,813,000	\$20,037,000	\$38,821,000
Iowa Department of	I 80: W of IA 21 to E of IA 21		Federal Aid		\$8,475,350	\$7,491,050	\$17,031,450	\$32,997,850
Transportation	Grade and Pave, Pave, Grading		Regional					
			Swap					
54666	IMX-080()02-79	FHWA Approved	Total			\$3,543,000		\$3,543,000
Iowa Department of	I 80: 50th St 2.1 mi E of IA 146 (EB/WB)		Federal Aid			\$3,188,700		\$3,188,700
Transportation	Pave		Regional					
			Swap					

Project ID	Project Number	Approval Level	2025	2026	2027	2028	Totals
Sponsor	Location	<b>Letting Date</b>					
STIP ID	Work Codes						

# PRF

48460	BRFN-065()39-42	FHWA Approved	Total	\$657,000	\$657,000
Iowa Department of	US 65: UP RR 2.1 mi W of IA 57		Federal Aid		
Transportation	Bridge Deck Overlay		Regional		
25303			Swap		
55764	NHSN-014()2R-64	FHWA Approved	Total	\$300,000	\$300,000
Iowa Department of	IA 14: N Jct Co Rd E63		Federal Aid		
Transportation 25306	Pave		Regional		
25500			Swap		
55765	NHSN-030()2R-86	FHWA Approved	Total	\$100,000	\$100,000
Iowa Department of	US 30: WB Off Ramp at L Ave Interchange		Federal Aid		
Transportation	Pave		Regional		
25305			Swap		
45341	NHSN-063()2R-79	FHWA Approved	Total	\$358,000	\$358,000
Iowa Department of	US 63: W Jct US 6 to SCL Tama		Federal Aid		
Transportation 25365	Erosion Control		Regional		
25305			Swap		
55762	NHSN-330()2R-64	FHWA Approved	Total	\$100,000	\$100,000
Iowa Department of	IA 330: N of US 30		Federal Aid		
Transportation	Pave		Regional		
25366			Swap		
48519	STPN-021()2J-79	FHWA Approved	Total	\$3,500,000	\$3,500,000
Iowa Department of	IA 21: S of I-80 to US 6		Federal Aid		
Transportation	Pavement Rehab		Regional		
25299			Swap		

Project ID	Project Number	Approval Level		2025	2026	2027	2028	Totals
Sponsor	Location	<b>Letting Date</b>						
STIP ID	Work Codes							
PRF								
55645	STPN-096()2J-86	FHWA Approved	Total	\$602,000				\$602,000
Iowa Department of	IA 96: 0.8 mi E of Co Rd T53		Federal Aid					
Transportation 25300	Pave		Regional					
25300			Swap					
55646	STPN-146()2J-79	FHWA Approved	Total	\$3,222,000				\$3,222,000
Iowa Department of	IA 146: 0.3 mi N of I-80 to US 6 in Grinnell		Federal Aid					
Transportation 25301	Pavement Rehab		Regional					
25301			Swap					
RTP					<u>.                                      </u>	<u> </u>		
48406	NRT-4797()9G-64	FHWA Approved	Total	\$375,000				\$375,000
Marshalltown	In the city of Marshalltown, On Iowa River's Edge		Federal Aid	\$300,000				\$300,000
25040	Trail, starting at Radio Tower Road and going Northwest 1.78 miles		Regional					
	Grade and Pave		Swap					
38353	NRT-C064(144)9G-64	FHWA Approved	Total	\$67,712				\$67,712
Iowa Department of	In Nicholson Ford OHV Park, construction of storage	8/22/2023	Federal Aid	\$53,712				\$53,712
Natural Resources	building		Regional					
25624	Miscellaneous		Swap					
53512	NRT-Iowa DNR(603)9G-64	FHWA Approved	Total	\$164,500				\$164,500
Iowa Department of	Nicholson-Ford OHV Park		Federal Aid	\$131,600				\$131,600
Natural Resources	Miscellaneous		Regional					
25625			Swap					
STBG		ı	-				I	
55687	STP-008()2C-86	FHWA Approved	Total	\$3,442,000				\$3,442,000
Iowa Department of	IA 8: WCL of Dysart to US 218		Federal Aid	\$2,753,600				\$2,753,600
Transportation	Pavement Rehab		Regional					
25298			Swap					

Project ID	Project Number	Approval Level		2025	2026	2027	2028	Totals
Sponsor	Location	<b>Letting Date</b>						
STIP ID	Work Codes							
STBG								
45899	STP-S-C079(71)5E-79	FHWA Approved	Total	\$1,800,000				\$1,800,000
Poweshiek County	On F29, from IA21 E to V36	3/18/2025	Federal Aid	\$1,200,000				\$1,200,000
25552	HMA Resurfacing		Regional	\$1,200,000				\$1,200,000
			Swap	\$180,000				\$180,000
49778	STP-S-C086(115)5E-86	FHWA Approved	Total	\$4,000,000				\$4,000,000
Tama County	On E 66, from US30 to IA21	3/18/2025	Federal Aid	\$1,390,000				\$1,390,000
25576	HMA Resurfacing with Milling		Regional	\$1,390,000				\$1,390,000
			Swap					
52679	BRF-175()38-42	FHWA Approved	Total		\$1,424,000			\$1,424,000
Iowa Department of	IA 175: Iowa River 0.1 mi W of Co Rd S56 in Eldora		Federal Aid		\$1,139,200			\$1,139,200
Transportation	Bridge Deck Overlay		Regional					
			Swap					
319	RGPL-PA06(RTP)ST-00	FHWA Approved	Total		\$25,000	\$25,000	\$25,000	\$75,000
RPA 6	RSPC - RPA 6: RPA 6 TRANSPORTATION		Federal Aid		\$20,000	\$20,000	\$20,000	\$60,000
	PLANNING		Regional		\$20,000	\$20,000	\$20,000	\$60,000
	Trans Planning		Swap					
53338	STP-S-C042(D41/S55)5E-42	FHWA Approved	Total		\$1,700,000			\$1,700,000
Hardin County	On CO HWY D41/S55, from IA HWY 175 N 3.9 miles		Federal Aid		\$1,360,000			\$1,360,000
	to CO HWY D35		Regional		\$1,360,000			\$1,360,000
	HMA Pavement Widening		Swap					
54525	BRF-063()38-79	FHWA Approved	Total			\$1,570,000		\$1,570,000
Iowa Department of	US 63: Stream 4.4 mi N of Co Rd G17		Federal Aid			\$1,256,000		\$1,256,000
Transportation	Pave		Regional					
			Swap					

Project ID	Project Number	Approval Level	2025	2026	2027	2028	Totals
Sponsor	Location	<b>Letting Date</b>					
STIP ID	Work Codes						
OTD 0							

#### STBG

54663	BRF-330()38-64	FHWA Approved	Total	\$477,000		\$477,000
Iowa Department of	IA 330: Clear Creek 1.8 mi S of Co Rd S52		Federal Aid	\$381,600		\$381,600
Transportation	Bridge Deck Overlay		Regional			
			Swap			
38882	STP-S-C064()5E-64	FHWA Approved	Total	\$2,200,000		\$2,200,000
Marshall County	On 190th St (E29), from Eastman Ave (S52) E 8.0		Federal Aid	\$1,000,000		\$1,000,000
	miles to Marsh Ave (IA330)	_	Regional	\$1,000,000		\$1,000,000
	HMA Resurfacing with Milling		Swap			
55647	BRF-006()38-79	FHWA Approved	Total		\$1,260,000	\$1,260,000
Iowa Department of	US 6: Stony Creek 0.4 mi W of W Jct Co Rd V18		Federal Aid		\$1,008,000	\$1,008,000
Transportation	Pave		Regional			
			Swap			
54662	BRF-063()38-86	FHWA Approved	Total		\$2,853,000	\$2,853,000
Iowa Department of	US 63: Iowa River 1.3 mi N of Co Rd E64		Federal Aid		\$2,282,400	\$2,282,400
Transportation	Bridge Deck Overlay		Regional			
			Swap			

#### SWAP-STBG

53514	STBG-SWAP-0015(607)SG-42	DOT Approved	Total	\$500,000	\$500,000
Ackley	In the city of Ackley, On FRANKLIN ST, from	12/18/2029	Federal Aid		
	Highway 57 S to CNRR		Regional	\$400,000	\$400,000
	Pavement Rehab		Swap	\$400,000	\$400,000
55579	STBG-SWAP-3127()SG-79	DOT Approved	Total	\$750,000	\$750,000
Grinnell	In the city of Grinnell, On IA 146 S from Highway 6		Federal Aid		
	S 3.3 miles to Interstate 80		Regional	\$600,000	\$600,000
	PCC Pavement - Miscellaneous		Swap	\$600,000	\$600,000
45064	STBG-SWAP-4797(628)SG-64	DOT Approved	Total	\$4,875,000	\$4,875,000
Marshalltown	In the city of Marshalltown, On HIGHLAND ACRES	2/18/2025	Federal Aid		
	RD, from Lincoln Way 1.2 miles to Main Street S5 T83 R18		Regional	\$3,900,000	\$3,900,000
			Swap	\$3,900,000	\$3,900,000

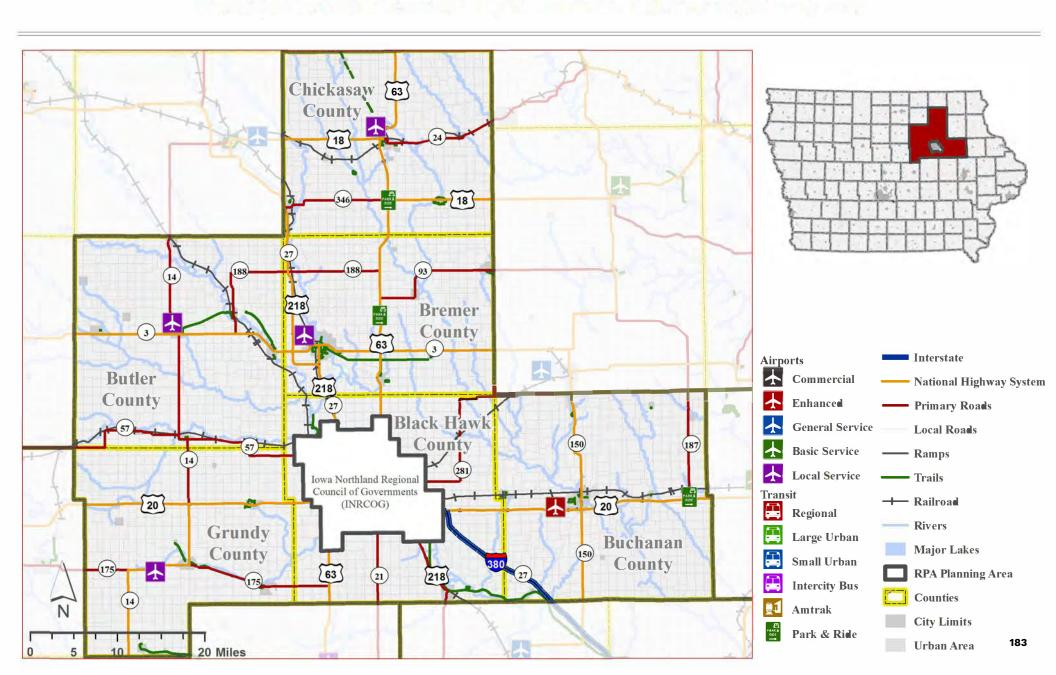
Project ID	Project Number	Approval Level		2025	2026	2027	2028	Totals
Sponsor	Location	<b>Letting Date</b>						
STIP ID	Work Codes							
SWAP-STBG								
55581	STBG-SWAP-7575(605)SG-86	DOT Approved	Total	\$452,500				\$452,500
Tama	In the city of Tama, On 5th Street Realignment, from	11/19/2024	Federal Aid					
	5th Street N to Business US Highway 30		Regional	\$362,000				\$362,000
			Swap	\$362,000				\$362,000
55580	STBG-SWAP-7990()SG-79	DOT Approved	Total	\$282,000				\$282,000
Victor	In the city of Victor, On 3rd Street, from West		Federal Aid					
	Corporate Limits E to County Line Road		Regional	\$225,000				\$225,000
			Swap	\$225,000				\$225,000
53515	STBG-SWAP-2920(603)SG-64	DOT Approved	Total			\$207,500		\$207,500
Gilman	In the city of Gilman, On CENTER STREET, from MAIN STREET NE to HIGHWAY 146	8/19/2025	Federal Aid					
			Regional			\$166,000		\$166,000
	HMA Pavement - Replace		Swap			\$166,000		\$166,000
TAP								
34112	TAP-R-4797(625)8T-64	FHWA Approved	Total	\$997,000				\$997,000
Marshalltown	In the city of Marshalltown, On Iowa River Trail, from	1/22/2025	Federal Aid	\$797,000				\$797,000
25100	Bridge #2 1 Miles to Bridge #5		Regional	\$797,000				\$797,000
	Ped/Bike Structures		Swap					
DOT Note: Project elig	gible for FHWA TAP funding					ı		
55584	TAP-R-C042()8T-42	FHWA Approved	Total	\$2,350,000				\$2,350,000
Hardin County Board	Iowa River's Edge Trail Eldora Hwy 175 to Gifford in		Federal Aid	\$2,350,000				\$2,350,000
of Supervisors	Hardin County		Regional	\$350,000				\$350,000
25184			Swap					
35405	TAP-U-3127()8I-79	FHWA Approved	Total	\$562,500				\$562,500
Grinnell	In the city of Grinnell, From SE corner of Industrial		Federal Aid	\$450,000				\$450,000
25026	Ave & la Hwy 146 south 1.21 Miles to NE corner of Stagecoach Rd		Regional	\$450,000				\$450,000
	Ped/Bike Grade & Deve		Swap					

Project ID	Project Number	Approval Level		2025	2026	2027	2028	Totals
Sponsor	Location	Letting Date						
STIP ID	Work Codes							
TAP								
55583	TAP-U-3127()8I-79	FHWA Approved	Total	\$727,364				\$727,364
Grinnell	In the city of Grinnell, On WASHINGTON AVE, from		Federal Aid	\$581,891				\$581,891
25183	N-S Alley W of Spring St E 0.6 miles to East St	_	Regional					
	Ped/Bike Grade & Pave		Swap					
37613	TAP-U-C064()8I-64	FHWA Approved	Total		\$210,000			\$210,000
Marshall County	Paving Bike Trail Int's at 233rd St,238th St,242nd		Federal Aid		\$165,000			\$165,000
	St,250th St, Jessup Av,265th St,Ingram Av,Hart Av,Glick Av		Regional		\$165,000			\$165,000
	Ped/Bike Paving		Swap					

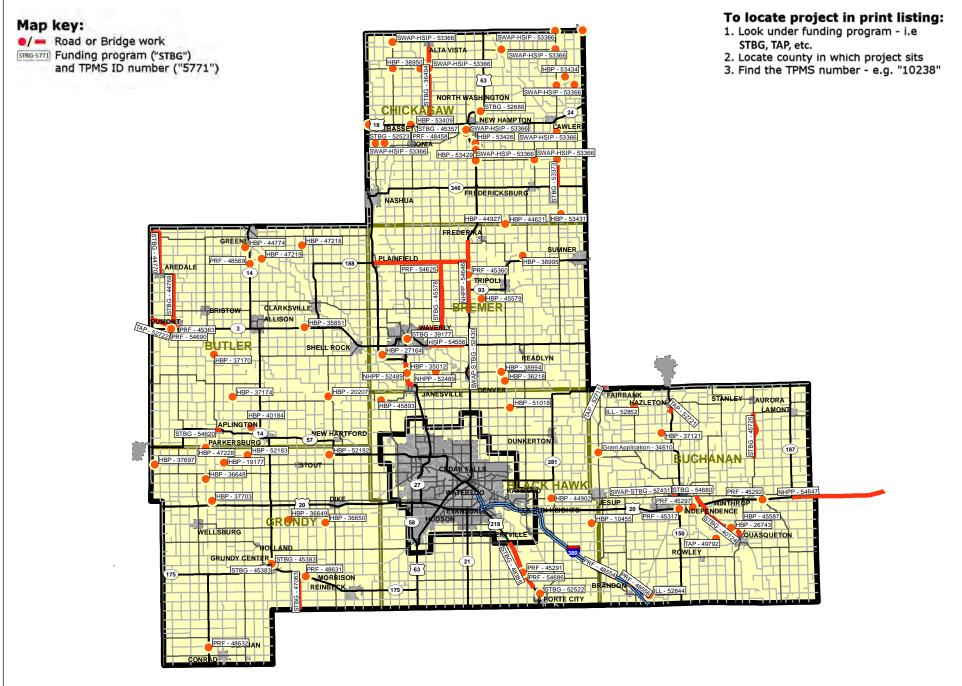
# **Iowa Northland Regional Transportation Authority (RPA 7)**

229 East Park Avenue, Waterloo, IA 50703

Phone: 319-235-0311 | www.inrcog.org



## 2025 Transportation Improvement Program



**RPA-07 - Iowa Northland Regional Transportation Authority** 

## RPA 7

**Butler County** 

25490

Project ID	Project Number	Approval Level		2025	2026	2027	2028	Totals
Sponsor	Location	Letting Date						
STIP ID	Work Codes							
Grant Application				<u>'</u>				
34610	DGA-C010(116)XT-10	FHWA Approved	Total		\$5,370,000			\$5,370,000
Buchanan County	On V62, Over WAPSIPINICON RIVER, from D-16 north 0.5 Miles to Bridge	3/18/2025	Federal Aid					
	Bridge Replacement		Regional					
			Swap		\$4,300,000			\$4,300,000
			Grant App		7 1,000,000			
32732	DGA-C012(127)XT-12	FHWA Approved	Total			\$4,620,000		\$4,620,000
Butler County	On T47, Over SHELL ROCK RIVER, from C23 (150th Street) north 0.5 miles to bridge	12/15/2026	Federal Aid					
	Bridge Replacement		Regional					
	Bridge Replacement		Swap					
			<b>Grant App</b>			\$3,700,000		\$3,700,000
НВР								
20207	BHS-C012(128)63-12	FHWA Approved	Total	\$400,000				\$400,000
Butler County	On T55, Over WEST FORK CEDAR RIVER, from	2/18/2025	Federal Aid	\$320,000				\$320,000
25491	280th Street south 2600 feet to bridge	_	Regional					
	Bridge Deck Overlay		Swap	\$80,000				\$80,000
37168	BHS-C012(129)63-12	FHWA Approved	Total	\$150,000				\$150,000
Butler County	On T25, Over SMALL STREAM, from 250th Street	2/18/2025	Federal Aid	\$120,000				\$120,000
25488	north 1000 Feet to bridge	_	Regional					
	Bridge Deck Overlay		Swap	\$30,000				\$30,000
37169	BHS-C012(130)63-12	FHWA Approved	Total	\$150,000				\$150,000
Butler County	On T25, Over SMALL STREAM, from 245th Street	2/18/2025	Federal Aid	\$120,000				\$120,000
25489	north 0.2 miles to bridge	_	Regional					
	Bridge Deck Overlay		Swap	\$30,000				\$30,000
37170	BHS-C012(131)63-12	FHWA Approved	Total	\$500,000				\$500,000

Federal Aid

Regional

Swap

\$400,000

\$100,000

2/18/2025

On T25, Over WEST FORK CEDAR RIVER, from 245th Street north 0.7 miles to bridge

Bridge Deck Overlay

\$400,000

\$100,000

Project ID	Project Number	Approval Level		2025	2026	2027	2028	Totals
Sponsor	Location	Letting Date						
STIP ID	Work Codes							
HBP								
52827	BROS-7490(603)8J-09	FHWA Approved	Total	\$1,300,000				\$1,300,000
Sumner	In the city of Sumner, On W 5TH ST, Over	2/18/2025	Federal Aid	\$1,300,000				\$1,300,000
25164	DRAINAGE, S23 T93 R11		Regional					
	Bridge Replacement		Swap					
27164	BROS-C009(95)8J-09	FHWA Approved	Total	\$300,000				\$300,000
Bremer County	On 240TH ST, Over CREEK, S17 T91 R14	11/18/2025	Federal Aid	\$300,000				\$300,000
25440	Bridge Replacement		Regional					
			Swap					
53431	BROS-C019(117)8J-19	FHWA Approved	Total	\$617,625				\$617,625
Chickasaw County	On 300TH, Over SPRING CREEK, S34 T94 R11	1/22/2025	Federal Aid	\$617,625				\$617,625
25173	Bridge Replacement-CCS		Regional					
			Swap					
36649	BROS-C038(136)8J-38	FHWA Approved	Total	\$725,000				\$725,000
Grundy County	On P AVE, Over BLACK HAWK CREEK, from D25	5/20/2025	Federal Aid	\$720,000				\$720,000
25180	north 0.9 Miles to to Black Hawk Creek, S16 T88 R16		Regional					
	Bridge Replacement		Swap					
44902	BRS-C007(173)60-07	FHWA Approved	Total	\$625,000				\$625,000
Black Hawk County	On Dubuque Rd (D22), Over Tributary to Indian	11/19/2024	Federal Aid	\$500,000				\$500,000
25153	Creek, S6 T88 R11		Regional					
	RCB Culvert Replacement - Twin Box		Swap	\$125,000				\$125,000
26743	BRS-C010(99)60-10	FHWA Approved	Total	\$864,000				\$864,000
Buchanan County	On W-35, Over Unnamed Creek, S21 T88 R08	1/22/2025	Federal Aid	\$691,000				\$691,000
25147	Bridge Replacement		Regional					. ,
			Swap	\$173,000				\$173,000
38950	BRS-C019(118)60-19	FHWA Approved	Total	\$1,794,000				\$1,794,000
Chickasaw County	On B28 (140th Street), over Little Wapsipinicon River,	2/18/2025	Federal Aid	\$1,435,200				\$1,435,200
25172	S6, T96, R13	=, 25, 252						÷=, 100,±00
	Bridge Replacement-PPCB		Regional	\$358,800				\$358,800
			Swap	,.,				+ 355,500

Project ID	Project Number	Approval Level	2025	2026	2027	2028	Totals
Sponsor	Location	Letting Date					
STIP ID	Work Codes						

#### HBP

35012	BROS-C009(86)5F-09	FHWA Approved	Total	\$1,500,000	\$1,500,000
Bremer County	On V19, Over QUARTER SEC RUN, S20 T91 R13	12/16/2025	Federal Aid	\$1,500,000	\$1,500,000
	Bridge Replacement		Regional		
			Swap		
47218	BROS-C012(B14N10)8J-12	FHWA Approved	Total	\$700,000	\$700,000
Butler County	On 120TH ST, Over STREAM, from Ridge Ave west		Federal Aid	\$700,000	\$700,000
	0.2 miles to bridge  Bridge Replacement		Regional		
	Бпаде керіасеттеті		Swap		
35851	BROS-C012(G25W10)8J-12	FHWA Approved	Total	\$300,000	\$300,000
Butler County	On RIDGE AVE, Over SMALL STREAM, from Hwy 3		Federal Aid	\$300,000	\$300,000
	north 400 feet to bridge  RCB Culvert Replacement - Twin Box		Regional		
	RCB Culvert Replacement - Twirt Box		Swap		
53434	BROS-C019()8J-19	FHWA Approved	Total	\$830,000	\$830,000
Chickasaw County	On VANDERBILT, Over LITTLE TURKEY RIVER, S15 T96 R11		Federal Aid	\$830,000	\$830,000
	Bridge Replacement-CCS		Regional		
			Swap		
45893	BRS-C007(176)60-07	FHWA Approved	Total	\$500,000	\$500,000
Black Hawk County	On Winslow Rd (C55), Over TRIBUTARY TO W FORK CEDAR RIVER, S8 T90 R14	11/18/2025	Federal Aid	\$400,000	\$400,000
	Bridge Replacement		Regional	\$100,000	\$100,000
			Swap		
45587	BRS-C010()60-10	FHWA Approved	Total	\$1,100,000	\$1,100,000
Buchanan County	On W-40, Over unnamed creek, from 250th St. SE 0.8 miles to bridge Liberty 23 10 80		Federal Aid	\$640,000	\$640,000
	Bridge Replacement		Regional	#150 000	
			Swap	\$160,000	\$160,000
53409	BRS-C019()60-19	FHWA Approved	Total	\$1,067,500	\$1,067,500
Chickasaw County	On V 14, Over WAPSIPINICON RIVER OVERFLOW, S11 T95 R14		Federal Aid	\$854,000	\$854,000
	Bridge Replacement-CCS		Regional	#212 F00	
			Swap	\$213,500	\$213,500

Project ID	Project Number	Approval Level	2025	2026	2027	2028	Totals
Sponsor	Location	<b>Letting Date</b>					
STIP ID	Work Codes						

#### HBP

38920	BRS-C038(137)60-38	FHWA Approved	Total	\$750,000		\$750,000
Grundy County	On T 55, Over BRANCH BEAVER CREEK, from	11/18/2025	Federal Aid	\$600,000		\$600,000
	Westbrook St south 0.4 Miles to an existing crossing, at W1/4 S3 T89N R15W		Regional			
	Bridge Replacement		Swap	\$150,000		\$150,000
36650	BHOS-C038(H11)89-38	FHWA Approved	Total		\$275,000	\$275,000
Grundy County	On T AVE, Over BRANCH BLACK HAWK CREEK, S18 T88 R15		Federal Aid		\$275,000	\$275,000
	Bridge Rehabilitation		Regional			
	Bridge Northabilitation		Swap			
55221	BROS-C009(L-1-127)8J-09	FHWA Approved	Total		\$900,000	\$900,000
Bremer County	On 150TH ST, Over HORTON CR, S34 T93 R14		Federal Aid		\$900,000	\$900,000
	Bridge Replacement		Regional			
			Swap			
45579	BROS-C009(L-7-126)8J-09	FHWA Approved	Total		\$550,000	\$550,000
Bremer County	On 180TH ST, Over CRANE CREEK, S18 T92 R12		Federal Aid		\$550,000	\$550,000
	Bridge Replacement		Regional			
			Swap			
37121	BROS-C010()8J-10	FHWA Approved	Total		\$1,500,000	\$1,500,000
Buchanan County	On 150TH ST, Over OTTER CR, from Indiana Ave. west 0.1 Miles to Bridge, S32 T90 R09		Federal Aid		\$1,500,000	\$1,500,000
	Bridge Replacement		Regional			
	13. 1p. 11. 1		Swap			
37174	BROS-C012(N03W10)8J-12	FHWA Approved	Total		\$600,000	\$600,000
Butler County	On JAY AVE, Over SMALL STREAM, from 290th Street north 0.5 miles to bridge		Federal Aid		\$600,000	\$600,000
	Bridge Replacement		Regional			
	Bridge Replacement		Swap			
40184	BROS-C012(N24W10)8J-12	FHWA Approved	Total		\$900,000	\$900,000
Butler County	On LIBERTY AVE, Over BEAVER CREEK, from 320th St north 0.2 miles to bridge		Federal Aid		\$900,000	\$900,000
	Bridge Replacement		Regional			
	J - 12 - 12 - 1		Swap			

Project ID	Project Number	Approval Level	2025	2026	2027	2028	Totals
Sponsor	Location	<b>Letting Date</b>					
STIP ID	Work Codes						
HBP							

55327	BROS-C019()8J-19	FHWA Approved	Total	\$515,000		\$515,000
Chickasaw County	On 190TH, Over PLUM CREEK, S3 T95 R12		Federal Aid	\$515,000		\$515,000
	Bridge Replacement-PPCB		Regional			
			Swap			
19177	BROS-C038(C05)8J-38	FHWA Approved	Total	\$640,000		\$640,000
Grundy County	I Ave: From 120th St north 1/8mi to an un-named stream		Federal Aid	\$640,000		\$640,000
	Bridge Replacement		Regional	-		
			Swap			
52183	BROS-C038(C06)8J-38	FHWA Approved	Total	\$1,500,000		\$1,500,000
Grundy County	On 110th St 0.6mi west L Ave of over a fork of Beaver Creek, S11 T89 R17		Federal Aid	\$1,500,000		\$1,500,000
	Bridge Replacement		Regional			
	bridge Replacement		Swap			
37703	BROS-C038(E01)8J-38	FHWA Approved	Total	\$1,500,000		\$1,500,000
Grundy County	On 160TH St from H Ave west 0.3mi to the South Fork of Beaver Creek, near the N1/4 S1 T88 R18		Federal Aid	\$1,500,000		\$1,500,000
	Bridge Replacement		Regional			
	Bridge Replacement		Swap			
37463	BRS-C007()60-07	FHWA Approved	Total	\$950,000		\$950,000
Black Hawk County	On Eagle Road (D46), Over MILLER CREEK, on NLINE S24 T87 R13		Federal Aid	\$760,000		\$760,000
			Regional			
	Bridge Replacement		Swap	\$190,000		\$190,000
53435	BRS-C019()60-19	FHWA Approved	Total	\$1,584,000		\$1,584,000
Chickasaw County	On B 28, Over WAPSIPINICON RIVER, S9 T96 R14		Federal Aid	\$1,267,200		\$1,267,200
	Bridge Replacement-PPCB		Regional	.		
			Swap	\$316,800		\$316,800
10455	BROS-C007(96)8J-07	FHWA Approved	Total		\$680,000	\$680,000
Black Hawk County	On FOX RD, Over SPRING CREEK, S24 T88 R11	3/21/2017	Federal Aid		\$680,000	\$680,000
	Bridge Replacement		Regional			
			Swap			

Project ID	Project Number	Approval Level		2025	2026	2027	2028	Totals
Sponsor	Location	Letting Date						
STIP ID	Work Codes							
HBP				<u> </u>	<u> </u>	<u> </u>	·	
55329	BROS-C019()8J-19	FHWA Approved	Total				\$2,668,750	\$2,668,750
Chickasaw County	On B 66, Over WAPSIPINICON, S26 T94 R13		Federal Aid				\$2,668,750	\$2,668,750
	Bridge Replacement-PPCB		Regional					
			Swap					
52192	BROS-C038(A06)8J-38	FHWA Approved	Total				\$575,000	\$575,000
Grundy County	110th St 0.4 mi. west of T55 over a branch of Beaver		Federal Aid				\$575,000	\$575,000
	Creek S8 T89 R15		Regional					
	Bridge Replacement-CCS		Swap					
47228	BROS-C038(C04)8J-38	FHWA Approved	Total				\$575,000	\$575,000
Grundy County	On G Ave 0.1mi. south of Westbrook Ave over a		Federal Aid				\$575,000	\$575,000
	tributary of Beaver Creek S6 T89 R17		Regional					
	Bridge Replacement		Swap					
38995	BRS-C009(L-3-128)60-09	FHWA Approved	Total				\$600,000	\$600,000
Bremer County	On V48, Over STREAM, S24 T93N R12W		Federal Aid				\$480,000	\$480,000
	Bridge Replacement		Regional					
			Swap				\$120,000	\$120,000
37127	BRS-C010()60-10	FHWA Approved	Total				\$2,000,000	\$2,000,000
Buchanan County	East of Finley Ave. approximately 0.2 miles on D-48		Federal Aid				\$1,600,000	\$1,600,000
	Bridge Replacement		Regional					
			Swap				\$400,000	\$400,000
45592	BRS-C010()60-10	FHWA Approved	Total				\$875,000	\$875,000
Buchanan County	On Wapsi access, Over Harter Creek, from D-16		Federal Aid				\$700,000	\$700,000
	Otterville Blvd. SE 0.9 miles to Harter Creek Bridge S27 T89N R09W		Regional					
	527 75577 75577		Swap				\$175,000	\$175,000
ILL		I	-					
52844	ILL-C010()92-10	FHWA Approved	Total		\$1,950,000			\$1,950,000
Buchanan County	On D 48, Over BEAR CREEK, S36 T87 R10		Federal Aid					
			Regional					
			Swap					

Project ID	Project Number	Approval Level		2025	2026	2027	2028	Totals
Sponsor	Location	<b>Letting Date</b>						
STIP ID	Work Codes							
ILL								
52852	ILL-C010()92-10	FHWA Approved	Total			\$1,800,000		\$1,800,000
Buchanan County	On W 13, S12 T90 R10		Federal Aid					
			Regional					
			Swap					
NHPP								
52489	NHSX-218()3H-07	FHWA Approved	Total		\$26,897,000	\$456,000		\$27,353,000
Iowa Department of	US 218: Cedar River in Janesville to IA 116 in		Federal Aid		\$21,517,600	\$364,800		\$21,882,400
Transportation	Waverly	_	Regional					
	Grade and Pave, Erosion Control, Traffic Signs		Swap					
PRF				·	·			
45363	BRFN-003()39-12	FHWA Approved	Total	\$4,655,000				\$4,655,000
Iowa Department of Transportation	IA 3: Hartgraves Creek Overflow 0.5 mi W of Co Rd T16		Federal Aid					
25315	Culvert New	-	Regional					
			Swap					
48569	BRFN-014()39-12	FHWA Approved	Total	\$306,000				\$306,000
Iowa Department of Transportation	IA 14: Stream 1.0 mi N of Co Rd C23	-	Federal Aid					
25316	Bridge Deck Overlay		Regional					
23310			Swap					
48458	BRFN-018()39-19	FHWA Approved	Total	\$893,000				\$893,000
Iowa Department of	US 18: Wapsipinicon River 0.1 mi E of Co Rd V14		Federal Aid					
Transportation	Bridge Deck Overlay		Regional					
25317			Swap					
45360	BRFN-063()39-09	FHWA Approved	Total	\$2,878,000				\$2,878,000
Iowa Department of	US 63: Crane Creek 1.5 mi S of IA 188 (SB)		Federal Aid					
Transportation	Culvert Replacement		Regional					
25314			Swap					

Project ID	Project Number	Approval Level	2025	2026	2027	2028	Totals
Sponsor	Location	<b>Letting Date</b>					
STIP ID	Work Codes						

### PRF

48556	IMN-380()0E-10	FHWA Approved	Total	\$1,242,000	\$1,242,000
Iowa Department of	I 380: NB Weigh Station 1.5 mi N of Co Rd D48		Federal Aid		
Transportation	Pave		Regional		
25307			Swap		
48554	IMN-380()0E-10	FHWA Approved	Total	\$1,172,000	\$1,172,000
Iowa Department of	I 380: SB Weigh Station 3.5 mi N of Co Rd D48		Federal Aid		
Transportation	Pave		Regional		
25308			Swap		
54690	NHSN-003()2R-12	FHWA Approved	Total	\$14,000	\$14,000
Iowa Department of	IA 3: Mitigation - Hartgraves Creek Overflow Project		Federal Aid		
Transportation	Wetland Mitigation		Regional		
25311			Swap		
54689	NHSN-014()2R-38	FHWA Approved	Total	\$250,000	\$250,000
Iowa Department of	IA 14: Black Hawk Creek 1.5 mi S of S Jct Co Rd		Federal Aid		
Transportation 25310	D35 in Grundy		Regional		
25310	Wetland Mitigation		Swap		
48632	NHSN-014()2R-38	FHWA Approved	Total	\$1,646,000	\$1,646,000
Iowa Department of	IA 14: Wolf Creek 0.8 mi N fo Co Rd D67		Federal Aid		
Transportation 25312	Bridge Replacement, Right of Way		Regional		
25312			Swap		
55626	NHSN-063()2R-09	FHWA Approved	Total	\$90,000	\$90,000
Iowa Department of	US 63: Mitigation - Crane Creek RCB Culvert		Federal Aid		
Transportation 25309	Wetland Mitigation		Regional		
25309			Swap		
55623	STPN-093()2J-09	FHWA Approved	Total	\$650,000	\$650,000
Iowa Department of	IA 93: 225 ft E of Walnut St in Sumner		Federal Aid		
Transportation	Pave		Regional		
25318			Swap		

Project ID	Project Number	Approval Level		2025	2026	2027	2028	Totals
Sponsor	Location	Letting Date						
STIP ID	Work Codes							
PRF					·			
48631	STPN-175()2J-38	FHWA Approved	Total	\$134,000	\$1,315,000			\$1,449,000
Iowa Department of	IA 175: Munns Creek 0.8 mi E of Co Rd T47		Federal Aid					
Transportation	Culvert Replacement, Right of Way		Regional					
25319			Swap					
54687	STPN-175()2J-38	FHWA Approved	Total		\$75,000			\$75,000
Iowa Department of	IA 175: Munns Creek 0.8 mi E of Co Rd T47		Federal Aid					
Transportation	Wetland Mitigation		Regional					
			Swap					
55622	BRFN-003()39-09	FHWA Approved	Total				\$350,000	\$350,000
Iowa Department of	IA 3: Drainage Ditch 2.1 mi W of Co Rd V56		Federal Aid					
Transportation	Pave		Regional					
			Swap					
STBG			•		<u> </u>	<u> </u>	<u> </u>	
45383	BRF-014()38-38	FHWA Approved	Total	\$3,592,000				\$3,592,000
Iowa Department of Transportation	IA 14: Black Hawk Creek 1.5 mi S of S Jct Co Rd D35		Federal Aid	\$2,873,600				\$2,873,600
25313	Bridge Replacement, Right of Way		Regional					
			Swap					
1403	RGPLPA07(RTP)ST-00	FHWA Approved	Total	\$50,000	\$50,000	\$50,000	\$50,000	\$200,000
RPA 7	RPA 7 General Transportation Planning	_	Federal Aid	\$40,000	\$40,000	\$40,000	\$40,000	\$160,000
25004	Trans Planning		Regional	\$40,000	\$40,000	\$40,000	\$40,000	\$160,000
			Swap					
	eral Transportation Planning (TIP, PPP, TPWP, SRP, LF							
40124	STP-S-C010(120)5E-10	FHWA Approved	Total	\$4,696,000				\$4,696,000
Buchanan County	On W-35 Quasqueton Diagional, from D22 SE 7.2 miles to W-40	1/22/2025	Federal Aid	\$1,721,000				\$1,721,000
25640	PCC Overlay - Unbonded		Regional	\$1,721,000				\$1,721,000
	1 GG GVerlay Grisoriaea		Swap					
44769	STP-S-C012(132)5E-12	FHWA Approved	Total	\$1,500,000				\$1,500,000
Butler County	On T16, from Hwy 3 N 6 miles to C23	2/18/2025	Federal Aid	\$800,000				\$800,000
25487	HMA Resurfacing/Cold-in-Place Recycling		Regional	\$800,000			_	\$800,000
			Swap					

Project ID	Project Number	Approval Level		2025	2026	2027	2028	Totals
Sponsor	Location	Letting Date						
STIP ID	Work Codes							
STBG								
47231	STP-S-C038(T37)5E-38	FHWA Approved	Total	\$2,200,000				\$2,200,000
Grundy County	On M AVE, from IA175 N 2.5 miles to D35		Federal Aid	\$800,000				\$800,000
25633	Pave		Regional	\$800,000				\$800,000
			Swap					
52523	BRF-018()38-19	FHWA Approved	Total		\$5,000		\$5,835,000	\$5,840,000
Iowa Department of	US 18: Little Cedar River 1.0 mi. E. of Co Rd T74		Federal Aid		\$4,000		\$4,668,000	\$4,672,000
Transportation	Bridge Replacement, Right of Way		Regional					
			Swap					
52688	BRF-063()38-19	FHWA Approved	Total		\$1,060,000			\$1,060,000
Iowa Department of	US 63: E Fork Wapsipinicon River 2.1 mi N of US		Federal Aid		\$848,000			\$848,000
Transportation	18		Regional					
	Bridge Rehabilitation		Swap					
52522	BRF-218()38-07	FHWA Approved	Total		\$2,267,000			\$2,267,000
Iowa Department of	US 218: Big Creek Overflow 0.3 mi N of Co Rd D48		Federal Aid		\$1,813,600			\$1,813,600
Transportation	in La Porte City		Regional					
	Bridge Replacement, Right of Way		Swap					
45725	STP-S-C010()5E-10	FHWA Approved	Total		\$3,400,000			\$3,400,000
Buchanan County	On W-45, from 130th St. S 5.2 miles to 180th St.		Federal Aid		\$1,950,000			\$1,950,000
	PCC Overlay - Unbonded		Regional		\$1,950,000			\$1,950,000
			Swap					
54680	BRF-150()38-10	FHWA Approved	Total			\$1,276,000		\$1,276,000
Iowa Department of	IA 150: Wapsipinicon River in Independence		Federal Aid			\$1,020,800		\$1,020,800
Transportation	Bridge Deck Overlay		Regional					
			Swap					
DOT Note: Will use Y	237		Стир					
45578	STP-S-C009(L-6-126)5E-09	FHWA Approved	Total			\$3,000,000		\$3,000,000
Bremer County	On V 21, from Waverly NE 10 miles to 188		Federal Aid			\$1,500,000		\$1,500,000
	HMA Resurfacing/Cold-in-Place Recycling		Regional			\$1,500,000		\$1,500,000
			Swap					

Project ID	Project Number	Approval Level		2025	2026	2027	2028	Totals
Sponsor	Location	<b>Letting Date</b>						
STIP ID	Work Codes							
STBG					·	<u> </u>		
44770	STP-S-C012(T16 Aredale)5E-12	FHWA Approved	Total			\$1,350,000		\$1,350,000
Butler County	On T16/C13, from C23 north and west 5.5 miles to		Federal Aid			\$799,000		\$799,000
	Franklin County	-	Regional			\$799,000		\$799,000
	HMA Resurfacing/Cold-in-Place Recycling		Swap					
53373	STP-S-C019()5E-19	FHWA Approved	Total			\$2,269,000		\$2,269,000
Chickasaw County	On V56, from U.S. Hwy. 18 North approximately 3.1		Federal Aid			\$1,810,000		\$1,810,000
	miles to B54	_	Regional			\$1,810,000		\$1,810,000
	PCC Overlay - Unbonded		Swap					
55625	BRF-003()38-12	FHWA Approved	Total				\$2,010,000	\$2,010,000
Iowa Department of	IA 3: Boylan Creek 2.4 mi E of Co Rd T16		Federal Aid				\$1,608,000	\$1,608,000
Transportation	Pave		Regional					
			Swap					
55624	BRF-093()38-09	FHWA Approved	Total				\$1,880,000	\$1,880,000
Iowa Department of	IA 93: Stream 0.7 mi W of Co Rd V62 in Sumner		Federal Aid				\$1,504,000	\$1,504,000
Transportation	Pave		Regional					
			Swap					
55185	RGTR-PA07()ST-00	FHWA Approved	Total				\$140,000	\$140,000
RPA 7	OnBoard Public Transit, Replace Vehicle #1601		Federal Aid				\$112,000	\$112,000
	Transit Investments		Regional				\$112,000	\$112,000
			Swap					
PA Note: Correspond	s to TPMS Transit #11018						-	
55621	STP-057()2C-12	FHWA Approved	Total				\$11,815,000	\$11,815,000
Iowa Department of	IA 57: Co Rd T47 to New Hartford		Federal Aid				\$9,452,000	\$9,452,000
Transportation	Pave		Regional					
			Swap					
53441	STP-S-C012(Unverferth)5E-12	FHWA Approved	Total				\$1,200,000	\$1,200,000
Butler County	On T55, from C45 south 4.3 miles to West Fork		Federal Aid				\$816,000	\$816,000
	Cedar River overflow bridge	-	Regional				\$816,000	\$816,000
	HMA Resurfacing/Heater Scarification		Swap					

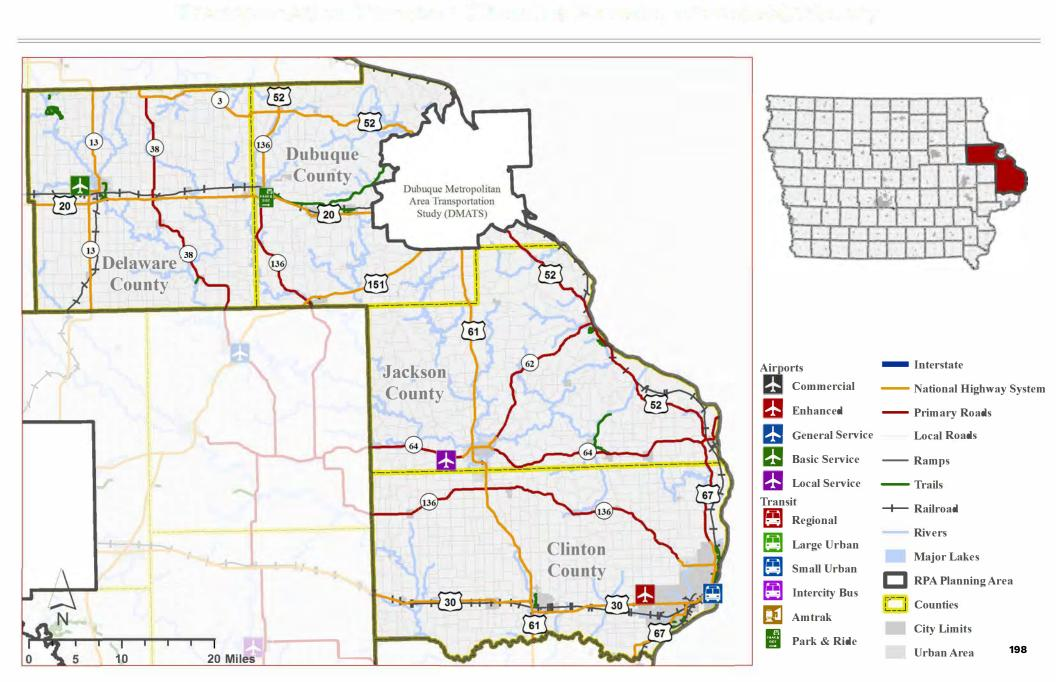
Project ID	Project Number	Approval Level		2025	2026	2027	2028	Totals
Sponsor	Location	Letting Date						
STIP ID	Work Codes							
STBG								
40459	STP-S-C038(D17-27th St)5E-38	FHWA Approved	Total				\$1,400,000	\$1,400,000
Grundy County	On D17, from T55 E 4 miles to Black Hawk Co		Federal Aid				\$952,000	\$952,000
	Pave		Regional				\$952,000	\$952,000
			Swap					
SWAP-HSIP								
55051	HSIP-SWAP-C009(L-1-125)SJ-09	DOT Approved	Total		\$42,750			\$42,750
Bremer County	On Various County Highways at State Highway		Federal Aid					
	Intersections		Regional					
	Traffic Signs		Swap		\$42,750			\$42,750
SWAP-STBG				'	'			
52430	STBG-SWAP-1935()SG-09	DOT Approved	Total		\$312,500			\$312,500
Denver	In the city of Denver, On State St, from Prestien Dr N		Federal Aid					
	0.43 miles to Quarter Section Run Bridge		Regional		\$250,000			\$250,000
	PCC Pavement - Replace		Swap		\$250,000			\$250,000
52431	STBG-SWAP-3665()SG-10	DOT Approved	Total		\$3,140,000			\$3,140,000
Independence	In the city of Independence, On 1st St W, from 10th Ave NW E 0.53 miles to Wapsipinicon River Bridge		Federal Aid					
	PCC Pavement - Replace, Ped/Bike Paving		Regional		\$1,389,000			\$1,389,000
	receravement - Neplace, real blike raving		Swap		\$1,389,000			\$1,389,000
55191	STBG-SWAP-3665()SG-10	DOT Approved	Total				\$413,021	\$413,021
Independence	In the city of Independence, On 7th St SW, 2nd Ave SW, 6th St SE, 9th Ave SW		Federal Aid					
	Pavement Rehab		Regional				\$230,000	\$230,000
	T avenient Kenab		Swap				\$230,000	\$230,000
53372	STBG-SWAP-C019()FG-19	DOT Approved	Total				\$4,750,000	\$4,750,000
Chickasaw County	On V18, from South Corporate Limits of City of Alta Vista North 2.5 miles to Howard County Line		Federal Aid					
	PCC Pavement - Replace, PCC Overlay -		Regional				\$840,000	\$840,000
	Unbonded, PCC Curb and Gutter		Swap				\$840,000	\$840,000
			<b>Grant App</b>				\$3,910,000	\$3,910,000

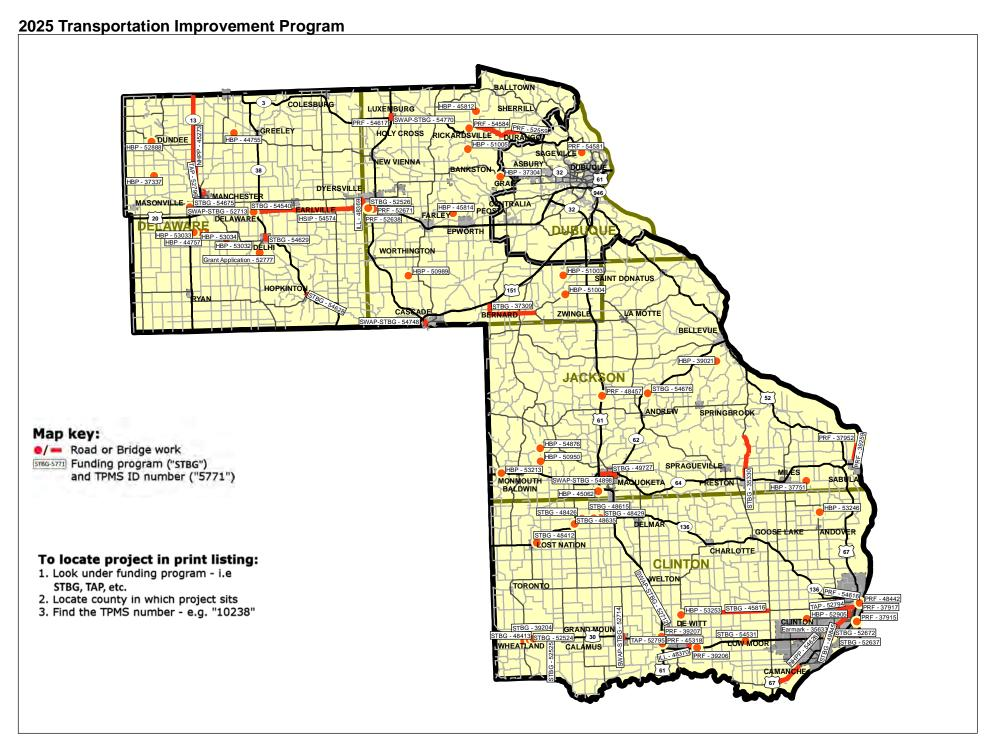
Project ID	Project Number	Approval Level		2025	2026	2027	2028	Totals
Sponsor	Location	Letting Date						
STIP ID	Work Codes							
TAP								
55812	TAP-R-1935()8T-09	FHWA Approved	Total	\$431,000				\$431,000
Denver	In the city of Denver, On Brandt Park Trail, from		Federal Aid	\$344,800				\$344,800
25560	State St E 0.4 miles to Brandt Park	-	Regional	\$344,800				\$344,800
	Ped/Bike Grade & Dave		Swap					
52715	TAP-R-2460(603)8T-10	FHWA Approved	Total	\$102,431				\$102,431
Fairbank	In the city of Fairbank, a sidewalk on N 4th St, from	2/18/2025	Federal Aid	\$81,947				\$81,947
25559	Rhonda Rd NE to Cedar Dr		Regional	\$81,947				\$81,947
	Ped/Bike Grade & Dave		Swap					
52722	TAP-R-C012()8T-12	FHWA Approved	Total	\$634,617				\$634,617
Butler County	On Rolling Prairie Trail, from Cedar Ave NW 2.14		Federal Aid	\$484,500				\$484,500
Conservation Board	miles to Franklin County Line	-	Regional	\$484,500				\$484,500
25060	Ped/Bike Paving		Swap					
55813	TAP-R-C038()8T-38	FHWA Approved	Total			\$1,126,000		\$1,126,000
Grundy County	On Pioneer Trail, from V Ave NW 1.3 miles to U		Federal Aid			\$320,000		\$320,000
Conservation Board	Ave/Pioneer Trail		Regional			\$320,000		\$320,000
	Ped/Bike Grade & Ped/Bike Structures		Swap					

## **Regional Planning Affiliation 8 (RPA 8)**

7600 Commerce Park, Dubuque, IA 52002

Phone: 563-556-4166 | www.eciatrans.org/rpa8





**RPA-08 - East Central Intergovernmental Association** 

## RPA 8

Project ID	Project Number	Approval Level		2025	2026	2027	2028	Totals
Sponsor	Location	<b>Letting Date</b>						
STIP ID	Work Codes							
Earmark				1		1	-	
35633	HDP-1415(634)71-23	FHWA Approved	Total	\$40,300,000				\$40,300,000
Clinton	In the city of Clinton, On Manufacturing Drive and		Federal Aid	\$15,000,000				\$15,000,000
25109	Bluff Boulevard from US Highway 30 to 7th Avenue North		Regional	\$7,400,000				\$7,400,000
	Grade and Pave, PCC Pavement - Replace, Engineering - Design, Right of Way, Environmental Assessment, Outside Services Engineering		Swap	\$7,400,000				\$7,400,000
1.6 miles to College	cludes all work to be done under HDP-1415(634)71-2 e Ave. Has funding limits of DEMO- \$7,400,000 and ST EMO- \$7,600,000; STBG- \$3,400,000; TSIP- \$500,000.	BG- \$1,600,000. HD						
48370	HDP-1855()3C-23	FHWA Approved	Total	\$4,400,000				\$4,400,000
De Witt	In the city of De Witt, 3,000 ft to the East of		Federal Aid	\$3,400,000				\$3,400,000
25037	Industrial St to 300th Ave.300th Ave/Industrial St to US 30.		Regional					
	Grade and Pave	-	Swap					
Grant Application				'	'	'		
55147	DGA-1415()XT-23	FHWA Approved	Total		\$1,875,000			\$1,875,000
Clinton	In the city of Clinton, On North River Drive , from		Federal Aid					
	Riverview Drive to 25th Avenue North	-	Regional					
	Grade and Pave		Swap					
			Grant App		\$1,500,000			\$1,500,000
54946	DGA-C023()XT-23	FHWA Approved	Total			\$4,882,566		\$4,882,566
Clinton County	Over WAPSIPINICON RIVER, S11 T81 R01E		Federal Aid			\$634,734		\$634,734
	Bridge Replacement		Regional					
			Swap					
			Grant App			\$3,271,319		\$3,271,319
55173	DGA-C023()XT-49	FHWA Approved	Total				\$6,400,000	\$6,400,000
Jackson County	On E 23Y, Over MAQUOKETA RIVER, S8 T84		Federal Aid					
	R04E		Regional					
	Bridge Replacement		Swan					

Swap

**Grant App** 

\$4,300,000

\$4,300,000

Project ID	Project Number	Approval Level	2025	2026	2027	2028	Totals
Sponsor	Location	<b>Letting Date</b>					
STIP ID	Work Codes						
НВР							

52888	BHOS-C028(105)5N-28	FHWA Approved	Total	\$250,000	\$250,000
Delaware County	On W 69, Over SANDHAGEN CREEK, S28 T90 R06	1/22/2025	Federal Aid	\$250,000	\$250,000
25437	Bridge Deck Overlay		Regional		
			Swap		
53253	BHS-C023(140)63-23	FHWA Approved	Total	\$350,000	\$350,000
Clinton County	On Y 70, Over AMES CREEK, S5 T81 R04E	2/18/2025	Federal Aid	\$280,000	\$280,000
25189	Bridge Deck Overlay		Regional		
			Swap	\$70,000	\$70,000
52905	BRM-1415(642)8N-23	FHWA Approved	Total	\$1,750,000	\$1,750,000
Clinton	In the city of Clinton, On F 14, Over LITTLE MILL	1/22/2025	Federal Aid	\$1,200,000	\$1,200,000
25127	CREEK, S8 T81 R06E		Regional		
	Bridge Replacement - Other		Swap	\$300,000	\$300,000
53213	BROS-5160(601)8J-49	FHWA Approved	Total	\$700,000	\$700,000
Jackson County	In the city of Monmouth, Beers Creek, S20 T84 R1	3/18/2025	Federal Aid	\$700,000	\$700,000
25551	Bridge Replacement		Regional		
			Swap		
47215	BROS-C023(130)5F-23	FHWA Approved	Total	\$1,600,000	\$1,600,000
Clinton County	On 235th Street over Wapsi backwater, S12,T81,R1	12/17/2024	Federal Aid	\$1,600,000	\$1,600,000
25190	Bridge Replacement		Regional		
			Swap		

Project ID	Project Number	Approval Level	2025	2026	2027	2028	Totals
Sponsor	Location	<b>Letting Date</b>					
STIP ID	Work Codes						

#### HBP

53032	BROS-C028(104)5F-28	FHWA Approved	Total	\$550,000		\$ 550,000
Delaware County	On X 21, Over SMALL STREAM, from 240th St S 0.6	9/17/2024	Federal Aid	\$550,000		\$ 550,000
25438	miles to Bridge S15 T88 R05		Regional			
	Bridge Replacement		Swap			
51004	BROS-C031(119)5F-31	FHWA Approved	Total	\$600,000		\$ 600,000
Dubuque County	On BENNETTVILLE RD, Over BUNCOMBE CREEK,	7/16/2024	Federal Aid	\$600,000		\$ 600,000
25156	S21 T87 R02E	-	Regional			
	Bridge Replacement		Swap			
51005	BROS-C031(122)5F-31	FHWA Approved	Total	\$525,000		\$ 525,000
Dubuque County	On HANNAH RD, Over MIDDLE FORK LITTLE	2/18/2025	Federal Aid	\$525,000		\$ 525,000
25155	MAQUOKETA RIVER, S2 T89 R01	-	Regional			
	Bridge Replacement		Swap			
39021	BROS-C049(93)5F-49	FHWA Approved	Total	\$750,000		\$ 750,000
Jackson County	On 362nd Avenue (Z15), Over Duck creek, S25 T86	3/18/2025	Federal Aid	\$750,000		\$ 750,000
25550	R4E	-	Regional			
	Bridge Replacement		Swap			
36148	BHS-C023()63-23	FHWA Approved	Total		\$300,000	\$ 300,000
Clinton County	On Y4E, Over YANKEE RUN CREEK, S15 T81 RE1		Federal Aid		\$240,000	\$ 240,000
	Bridge Deck Overlay		Regional			
			Swap		\$60,000	\$60,000
37337	BROS-C028(101)8J-28	FHWA Approved	Total		\$600,000	\$ 600,000
Delaware County	On 130th Avenue, in NW S15 T89N R6W	11/18/2025	Federal Aid		\$600,000	\$ 600,000
	Bridge Replacement		Regional			
			Swap			
51003	BROS-C031()5F-31	FHWA Approved	Total		\$350,000	\$ 350,000
Dubuque County	On SAINT JOES PR RD, Over LYTLE CREEK, S9 T87 R02E		Federal Aid		\$350,000	\$ 350,000
	Bridge Replacement	-	Regional Swap			

Project ID	Project Number	Approval Level		2025	2026	2027	2028	Totals
Sponsor	Location	<b>Letting Date</b>						
STIP ID	Work Codes							
HBP					'	'		
45812	BROS-C031()8J-31	FHWA Approved	Total		\$425,000			\$425,000
Dubuque County	On FLANNAGAN RD, Over CREEK, S13 T90 R01		Federal Aid		\$425,000			\$425,000
	Bridge Replacement		Regional					
			Swap					
37751	BROS-C049()5F-49	FHWA Approved	Total		\$400,000			\$400,000
Jackson County	On 17th Street, Over Elk Creek, S33 T84N R6E	12/16/2025	Federal Aid		\$400,000			\$400,000
	Bridge Replacement		Regional					
			Swap					
54876	BROS-C049(96)5F-49	FHWA Approved	Total		\$3,800,000			\$3,800,000
Jackson County	On 82TH AVE, Over MAQUOKETA RIVER, S1 T84	1/21/2026	Federal Aid		\$3,800,000			\$3,800,000
	Bridge Replacement		Regional					
			Swap					
44757	BROS-C028()5F-28	FHWA Approved	Total			\$650,000		\$650,000
Delaware County	On 240th Street, Over Unnamed Stream, S8 T88N R5W		Federal Aid			\$650,000		\$650,000
	Bridge New-CCS		Regional Swap					
44755	BROS-C028()8J-28	FHWA Approved	Total			\$300,000		\$300,000
Delaware County	On 140th Street, Over Routherford Branch, S24	111VV (7 pproved	Federal Aid			\$300,000		\$300,000
	T90N R5W	_	Regional					, , , , , , , ,
	Bridge New-CCS		Swap					
45814	BROS-C031()8J-31	FHWA Approved	Total			\$350,000		\$350,000
Dubugue County	On FISH POND RD, Over CREEK, S4 T88 R01	Tittytypproved	Federal Aid			\$350,000		\$350,000
2 and que County	Bridge Replacement	_	Regional					4000,000
			Swap					
E00E0	PDOS C040() EF 40					¢2 124 000		¢2 124 000
50950 Jackson County	BROS-C049()5F-49 On 74TH ST, Over S FORK MAQUOKETA RIVER,	FHWA Approved	Total			<b>\$2,124,000</b> \$2,124,000		\$2,124,000 \$2,124,000
JackSun County	S13 T84 R01E		Federal Aid			φ2,124,000		<b>⊅∠,1∠4,000</b>
		-	Regional					

Regional

Swap

Bridge Replacement

Project ID	Project Number	Approval Level		2025	2026	2027	2028	Totals
Sponsor	Location	Letting Date						
STIP ID	Work Codes							
HBP								
35157	BROS-C023()8J-23	FHWA Approved	Total				\$600,000	\$600,000
Clinton County	On 250 AVE, Over BLACK CREEK, S27 T82 RE3		Federal Aid				\$600,000	\$600,000
	Bridge Replacement		Regional					
			Swap					
53034	BROS-C028()5F-28	FHWA Approved	Total				\$350,000	\$350,000
Delaware County	On 240TH ST, Over STREAM, from 167th Ave W		Federal Aid				\$350,000	\$350,000
	0.3 miles to Bridge S18 T88 R05	-	Regional					
	Bridge Replacement		Swap					
50989	BROS-C031()8J-31	FHWA Approved	Total				\$350,000	\$350,000
Dubuque County	On KOCH RD, S2 T87 R02		Federal Aid				\$350,000	\$350,000
	Bridge Replacement		Regional					
			Swap					
ILL			· ·					
48369	ILL-2160()93-31	FHWA Approved	Total	\$19,900,000				\$19,900,000
Dyersville	In the city of Dyersville, On 1ST ST SW, Over		Federal Aid					
25036	SMALL ŠTREÁM	_	Regional					
	Pavement Widening, Bridge New		Swap					
52777	ILL-C028(103)92-28	FHWA Approved	Total		\$6,900,000			\$6,900,000
Delaware County	On X31, Over MAQUOKETA RIVER, S29 T88 R04	1/17/2024	Federal Aid					
		-	Regional					
			Swap					
PRF				I				
37915	BRFN-030()39-23	FHWA Approved	Total	\$25,000	\$25,000	\$25,000	\$25,000	\$100,000
Iowa Department of	-   - · · · ·	TITVA Approved	Federal Aid	Ψ25,000	Ψ23,000	Ψ23,000	Ψ23,000	Ψ100,000
Transportation	Bridge Cleaning							
25262	- 30		Regional					

Swap

Project ID	Project Number	Approval Level	2025	2026	2027	2028	Totals
Sponsor	Location	<b>Letting Date</b>					
STIP ID	Work Codes						

### PRF

37952	BRFN-052()39-49	FHWA Approved	Total	\$25,000	\$25,000	\$25,000	\$25,000	\$100,000
Iowa Department of	US 52: Mississippi River in Sabula (State Share)		Federal Aid					
Transportation	Bridge Cleaning		Regional					
25258			Swap					
48457	BRFN-061()39-49	FHWA Approved	Total	\$603,000				\$603,000
Iowa Department of	US 61: Tarecod Creek 1.4 mi N of Co Rd E17 (NB)		Federal Aid					
Transportation	Bridge Deck Overlay		Regional					
25263			Swap					
48442	BRFN-136()39-23	FHWA Approved	Total	\$4,000,000				\$4,000,000
Iowa Department of	IA 136: Mississippi River in Clinton (State Share)		Federal Aid					
Transportation	Bridge Deck Overlay		Regional					
25259			Swap					
37917	BRFN-136()39-23	FHWA Approved	Total	\$40,000	\$40,000	\$40,000	\$40,000	\$160,000
Iowa Department of	IA 136: Mississippi River in Clinton (State Share)		Federal Aid					
Transportation 25265	Bridge Cleaning		Regional					
25205			Swap					
55748	NHSN-030()2R-23	FHWA Approved	Total	\$115,000				\$115,000
Iowa Department of	US 30: Mitigation - Wapsi River and Calamus		Federal Aid					
Transportation 25266	Drainage Ditch Wetland Mitigation		Regional					
25200	Welland Miligation		Swap					
54584	NHSN-052()2R-31	FHWA Approved	Total	\$162,000				\$162,000
Iowa Department of	IA 3: Mitigation for Section 1		Federal Aid					
Transportation	Wetland Mitigation		Regional					
25371			Swap					

Project ID	Project Number	Approval Level	2025	2026	2027	2028	Totals
Sponsor	Location	<b>Letting Date</b>					
STIP ID	Work Codes						

### PRF

54693	STPN-052()2J-49	FHWA Approved	Total	\$125,000				\$125,000
Iowa Department of Transportation	US 52: Mitigation - Mississippi River Bridge to N of Sabula		Federal Aid					
25257	Wetland Mitigation		Regional					
23231	Wettand Wingation		Swap					
55627	STPN-136()2J-23	FHWA Approved	Total	\$226,000				\$226,000
Iowa Department of Transportation	IA 136: Mitigation - Clinton Co IA 136 Bridge Projects		Federal Aid					
25260	Wetland Mitigation		Regional					
23200	Wetland Miligation		Swap					
55628	STPN-136()2J-23	FHWA Approved	Total	\$75,000				\$75,000
Iowa Department of	IA 136: Drainage Ditch just W of N 10th St in Clinton		Federal Aid					
Transportation	Pave		Regional					
25261			Swap					
39259	STPN-052()2J-49	FHWA Approved	Total		\$33,370,000		\$3	3,370,000
Iowa Department of	US 52: Mississippi River Bridge to N of Sabula		Federal Aid					
Transportation	Grade and Pave		Regional					
			Swap					
55749	NHSN-030()2R-23	FHWA Approved	Total			\$467,000		\$467,000
Iowa Department of	US 30: Mitigation - UP RR Bridge Project		Federal Aid					
Transportation	Wetland Mitigation		Regional					
			Swap					

### STBG

478	RGPL-PA08(RTP)ST-00	FHWA Approved	Total	\$86,969	\$86,969	\$86,969	\$86,969	\$347,876
RPA 8	On ECIA Transportation Planning		Federal Aid	\$69,575	\$69,575	\$69,575	\$69,575	\$278,300
25006	Trans Planning		Regional	\$69,575	\$69,575			\$139,150
			Swap					
35330	STP-S-C049(94)5E-49	FHWA Approved	Total	\$2,020,000				\$2,020,000
Jackson County	On Z 34, from Preston N 4.6 miles to Maquoketa	12/17/2024	Federal Aid	\$1,350,000				\$1,350,000
25549	River	_	Regional	\$1,350,000				\$1,350,000
	HMA Pavement - Replace		Swap	\$400,000				\$400,000

Project ID Sponsor	Project Number  Location	Approval Level Letting Date		2025	2026	2027	2028	Totals
STIP ID	Work Codes							
STBG								
49845	STP-U-PA08()70-23	FHWA Approved	Total	\$12,500	\$25,000			\$37,500
RPA 8	On Manufacturing Drive and Bluff Boulevard, From		Federal Aid	\$10,000	\$20,000			\$30,000
25059	US 30 to 7th Ave N	_	Regional	\$10,000	\$20,000			\$30,000
	Trans Planning		Swap					
PA Note: Funding wa	s approved for RPA 8 to help the City of Clinton adminis	ster RAISE grant.		'				
48413	BRF-030()38-23	FHWA Approved	Total		\$3,324,000	\$13,532,000		\$16,856,000
Iowa Department of	US 30: UP RR 0.6 mi E of Co Rd Y4E		Federal Aid		\$2,659,200	\$10,825,600		\$13,484,800
Transportation	Bridge New, Right of Way		Regional					
			Swap					
52637	BRF-030()38-23	FHWA Approved	Total		\$838,000			\$838,000
Iowa Department of	US 30: Mill Creek 0.2 mi E of W Jct US 67 in Clinton		Federal Aid		\$670,400			\$670,400
Transportation	Bridge Deck Overlay		Regional					
			Swap					
DOT Note: Will use Y	/237		-	I				
52524	BRF-030()38-23	FHWA Approved	Total		\$5,000	\$2,276,000		\$2,281,000
Iowa Department of	US 30: Unnamed Stream 1.0 mi E of Co Rd Y4E		Federal Aid		\$4,000	\$1,820,800		\$1,824,800
Transportation	Bridge New, Right of Way		Regional					
			Swap					
52672	BRF-030()38-23	FHWA Approved	Total		\$520,000			\$520,000
Iowa Department of	US 30: UP RR 0.3 mi E of W Jct US 67 in Clinton		Federal Aid		\$416,000			\$416,000
Transportation	Bridge Deck Overlay		Regional					
			Swap					
DOT Note: Will use Y	/237		•	I				
44694	STP-S-C023()5E-23	FHWA Approved	Total		\$1,894,366	\$405,634		\$2,300,000
Clinton County	On E 50, from 432nd Ave W 5.2 miles to 148th St		Federal Aid		\$1,375,493	\$324,507		\$1,700,000
	Bryant	_	Regional		\$1,375,493			\$1,375,493
	HMA Resurfacing/Cold-in-Place Recycling		Swap		\$260,000			\$260,000

Project ID	Project Number	Approval Level	2025	2026	2027	2028	Totals
Sponsor	Location	Letting Date					
STIP ID	Work Codes						
CTDC							

#### STBG

37309	STP-S-C031()5E-31	FHWA Approved	Total	\$2,387,040	\$562,960		\$2,950,000
Dubuque County	On Higginsport Road, from Hwy 151 5.9 miles to		Federal Aid	\$1,909,632	\$450,368		\$2,360,000
	Moloney Road		Regional	\$1,909,632	\$450,368		\$2,360,000
	Pavement Rehab		Swap				
54675	BRF-013()38-28	FHWA Approved	Total		\$2,010,000		\$2,010,000
Iowa Department of	IA 13: CC RR 1.0 mi N of US 20		Federal Aid		\$1,608,000		\$1,608,000
Transportation	Bridge Rehabilitation		Regional				
			Swap				
54531	BRF-030()38-23	FHWA Approved	Total		\$509,000		\$509,000
Iowa Department of	US 30: Brophy's Creek 8.5 mi E of E Jct US 61		Federal Aid		\$407,200		\$407,200
Transportation	(EB)		Regional				
	Bridge Deck Overlay		Swap				
54676	BRF-062()38-49	FHWA Approved	Total		\$1,205,000		\$1,205,000
Iowa Department of	IA 62: Brush Creek 2.0 mi N of Co Rd Y61		Federal Aid		\$964,000		\$964,000
Transportation	Bridge Rehabilitation		Regional				
			Swap				
55751	BRF-003()38-31	FHWA Approved	Total			\$630,000	\$630,000
Iowa Department of	IA 3: N Fork Maquoketa River 1.5 mi E of US 52		Federal Aid			\$504,000	\$504,000
Transportation	Pave		Regional				
			Swap				
54540	BRF-020()38-28	FHWA Approved	Total			\$979,000	\$979,000
Iowa Department of	US 20: Abandoned RR 0.4 mi W of IA 38 (EB)		Federal Aid			\$783,200	\$783,200
Transportation	Bridge Deck Overlay		Regional				
			Swap				
52526	BRF-020()38-31	FHWA Approved	Total			\$6,356,000	\$6,356,000
Iowa Department of	US 20: N Fork Maquoketa River 0.6 mi W of IA 136		Federal Aid			\$5,084,800	\$5,084,800
Transportation	(WB)		Regional				
	Bridge Replacement, Right of Way		Swap				

Project ID	Project Number	Approval Level	2025	2026	2027	2028	Totals
Sponsor	Location	Letting Date					
STIP ID	Work Codes						

## STBG

55629	BRF-038()38-28	FHWA Approved	Total	\$950,000	\$950,000
Iowa Department of	IA 38: Plum Creek 3.5 mi N of Co Rd D22		Federal Aid	\$760,000	\$760,000
Transportation	Pave		Regional		
			Swap		
51013	STP-S-C028()5E-28	FHWA Approved	Total	\$3,020,000	\$3,020,000
Delaware County	On D 5X, from Jefferson Rd E 4.3 miles to X31		Federal Aid	\$1,720,000	\$1,720,000
			Regional	\$1,720,000	\$1,720,000
			Swap		
53220	STP-S-C049()5E-49	FHWA Approved	Total	\$1,810,363	\$1,810,363
Jackson County	On E 17, from US 61 E 4.4 miles to Hwy 62		Federal Aid	\$1,508,636	\$1,508,636
	Pavement Rehab		Regional	\$1,508,636	\$1,508,636
			Swap		

### SWAP-HSIP

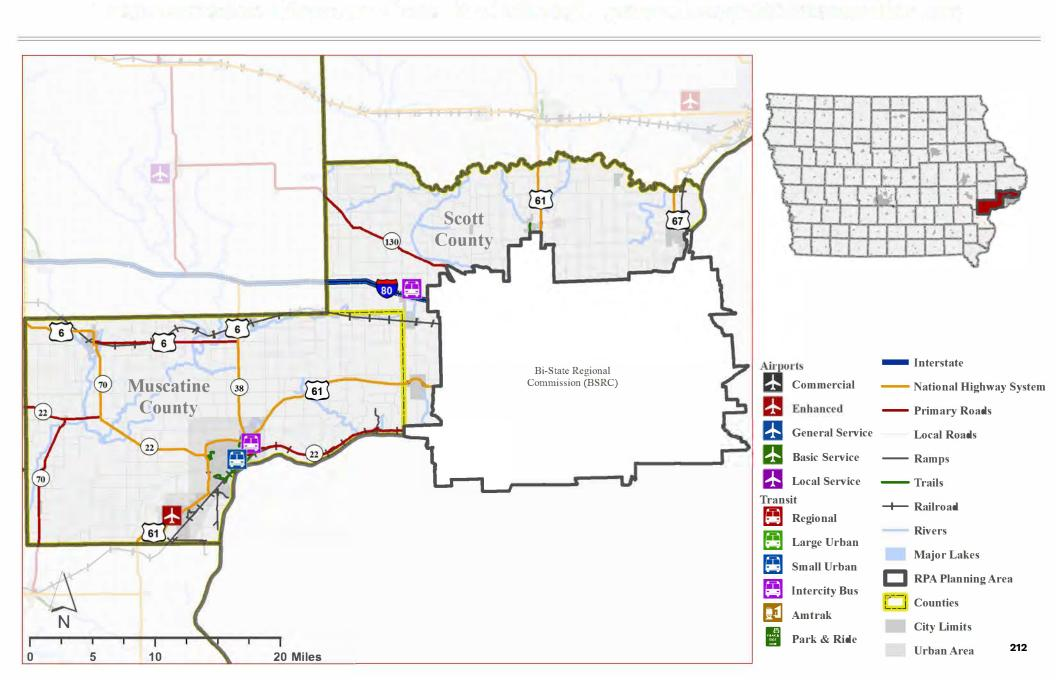
44699	HSIP-SWAP-C023(141)FJ-23	DOT Approved	Total	\$2,850,000			\$2,850,000
Clinton County	On E-63 from Y-44 to Old Hwy 61	1/22/2025	Federal Aid				
	HMA Resurfacing/Cold-in-Place Recycling		Regional				
			Swap	\$425,000			\$425,000
55114	HSIP-SWAP-C031(123)FJ-31	DOT Approved	Total	\$800,000			\$800,000
Dubuque County	Holy Cross Rd (Y13) from Farley to New Vienna Rd	12/17/2024	Federal Aid				
	HMA Paved Shoulder - New		Regional				
			Swap	\$500,000			\$500,000
55115	HSIP-SWAP-C031()FJ-31	DOT Approved	Total		\$1,000,000		\$1,000,000
Dubuque County	Holy Cross Rd (Y13) from New Vienna Rd to HWY 3		Federal Aid				
	HMA Paved Shoulder - New		Regional				
			Swap		\$500,000		\$500,000
53250	HSIP-SWAP-C023()FJ-23	DOT Approved	Total			\$1,650,000	\$1,650,000
Clinton County	On Y-54 and F-21, from Grand Mound S to Y-52		Federal Aid				
	Pavement Rehab		Regional				
			Swap			\$250,000	\$250,000

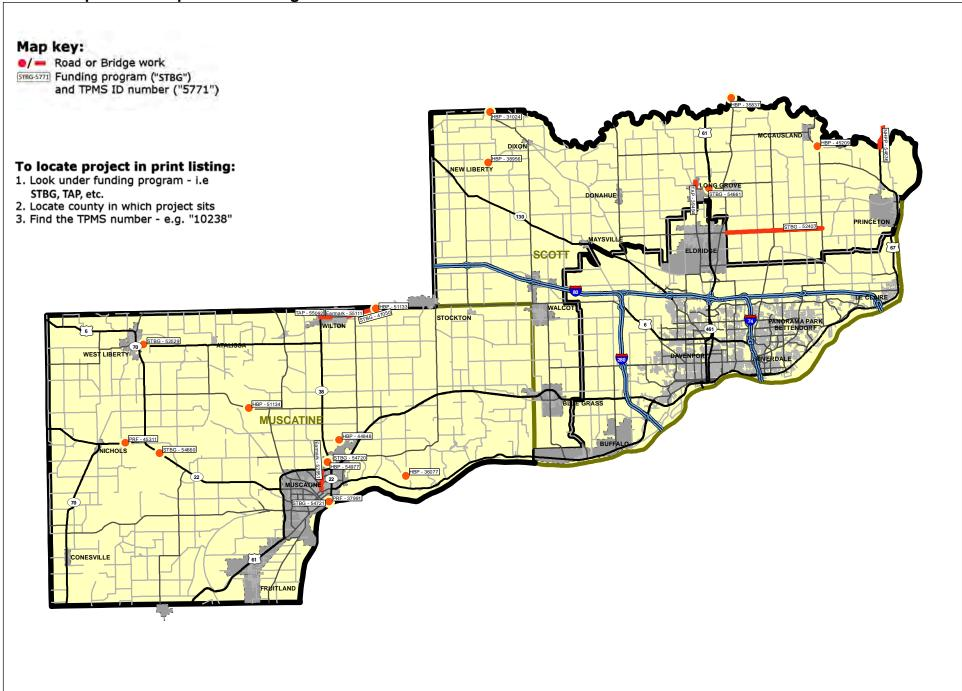
Project ID	Project Number Location	Approval Level		2025	2026	2027	2028	Totals
Sponsor		Letting Date						
STIP ID	Work Codes							
SWAP-STBG				<u> </u>			·	
54748	STBG-SWAP-1147()SG-31	DOT Approved	Total	\$120,000				\$120,000
Cascade	In the city of Cascade, On 6TH AVE NW, from City limits SE to 5th Ave SW		Federal Aid	¢120.000				¢120.000
	PCC Pavement - Replace		Regional Swap	\$120,000 \$120,000				\$120,000 \$120,000
54770	STBG-SWAP-2100()SG-31	DOT Approved	Total	\$90,000				\$90,000
Luxemburg	In the city of Dubuque, On IA 3 E	Bo i Approved	Federal Aid	400,000				400,000
	Work Not Assigned		Regional	\$90,000				\$90,000
			Swap	\$90,000				\$90,000
52714	STBG-SWAP-3032()SG-23	DOT Approved	Total	\$492,000				\$492,000
Grand Mound	In the city of Grand Mound, On East St, from		Federal Aid					
	Sunnyside Street to North City Limit Pave	_	Regional	\$250,000				\$250,000
	rave		Swap	\$250,000				\$250,000
55067	STBG-SWAP-4742(624)SG-49	DOT Approved	Total	\$449,550				\$449,550
Maquoketa	In the city of Maquoketa, On S Main St/Summit St Intersection	2/18/2025	Federal Aid					
			Regional	\$159,550				\$159,550
	Grade and Pave		Swap	\$159,550				\$159,550
TAP								
55826	TAP-R-2405()8T-31	FHWA Approved	Total	\$233,953				\$233,953
Epworth	In the city of Epworth, from Frontage Rd SE to south		Federal Aid	\$179,162				\$179,162
25606	of US 20 along S. Center Avenue/Placid Road	_	Regional	\$179,162				\$179,162
	Ped/Bike Grade & Drave		Swap					
52796	TAP-R-4682()8T-28	FHWA Approved	Total	\$338,203				\$338,203
Manchester	In the city of Manchester, On Grand Avenue Trail,		Federal Aid	\$250,000				\$250,000
25073	from Fairview Dr to E Acres St	_	Regional	\$250,000				\$250,000
	Grade and Pave		Swap					

Project ID	Project Number	Approval Level		2025	2026	2027	2028	Totals
Sponsor	Location	<b>Letting Date</b>						
STIP ID	Work Codes							
TAP								
52794	TAP-U-1415(641)8I-23	FHWA Approved	Total	\$790,399				\$790,399
Clinton	In the city of Clinton, Trail on 13TH ST, from Pershing	6/17/2025	Federal Aid	\$250,000				\$250,000
25118	Blvd 1.7 miles to N 14th S, then south approx. 930LF on N 14th.	_	Regional	\$250,000				\$250,000
	Grade and Pave		Swap					
52795	TAP-U-1855(619)8I-23	FHWA Approved	Total	\$420,000				\$420,000
De Witt	In the city of De Witt, Trail: Along 11th St from 11/19/2024	Federal Aid	\$250,000				\$250,000	
25605	Westbrook Pk to Westbrook Dr; north to 12th St Ct.	_	Regional	\$250,000				\$250,000
	Grade and Pave		Swap					

## **Bi-State Regional Commission (RPA 9)**

1504 Third Avenue, P.O.Box 3368, Rock Island, IL 61204-3368 Phone: 309-793-6300 | www.bistateonline.org





**RPA-09 - Bi-State Regional Commission** 

### RPA 9

Project ID	Project Number	Approval Level		2025	2026	2027	2028	Totals
Sponsor	Location	<b>Letting Date</b>						
STIP ID	Work Codes							
Earmark								
55111	HDP-8471(603)71-70	FHWA Approved	Total	\$7,000,000				\$7,000,000
Wilton	In the city of Wilton, On West 5th St, from US HWY 6	1/22/2025	Federal Aid	\$2,000,000				\$2,000,000
25626	E 0.8 miles to Liberty St		Regional					
	PCC Pavement Widening/PCC Resurfacing							
			Swap					
PA Note: Congre	essionally Directed Spending							

#### HBP

54977	BROS-5330(631)8J-70	FHWA Approved	Total	\$1,250,000			\$1,250,000
Muscatine	In the city of Muscatine, Bridge Replacement, On	3/18/2025	Federal Aid	\$1,250,000			\$1,250,000
25135	PARK AVE W, Over MAD CREEK, S24 T77 R02		Regional				
	Bridge Replacement		Swap				
36077	BROS-C070(71)8J-70	FHWA Approved	Total	\$845,000			\$845,000
Muscatine County	On TROLLEY AVENUE, Near SE Corner NE-NE,	7/16/2024	Federal Aid	\$845,000			\$845,000
25510	S27 T77 R1W		Regional				
	Bridge Replacement		Swap				
51134	BRS-C070(73)60-70	FHWA Approved	Total		\$1,200,000		\$1,200,000
Muscatine County	On F70, Over LITTLE MOSQUITO CREEK, S31 T78 R02	12/16/2025	Federal Aid		\$960,000		\$960,000
	Bridge Replacement		Regional				
	Bridge Replacement		Swap		\$240,000		\$240,000
31024	BRS-C082()60-82	FHWA Approved	Total		\$400,000		\$400,000
Scott County	On Y4E over a Tributary to Rock Creek, S3 T80N R1E		Federal Aid		\$320,000		\$320,000
	Bridge Replacement		Regional				
	впиде керіасетіеті		Swap		\$80,000		\$80,000
44948	BROS-C070()5F-70	FHWA Approved	Total			\$1,800,000	\$1,800,000
Muscatine County Or	On 180TH STREET G14, Near NW Corner, S18 T77	12/15/2026	Federal Aid			\$1,800,000	\$1,800,000
	R1W RCB Culvert New - Triple Box		Regional				
			Swap				

Project ID	Project Number	Approval Level		2025	2026	2027	2028	Totals
Sponsor	Location	Letting Date						
STIP ID	Work Codes							
HBP				·				
51133	BRS-C070()60-70	FHWA Approved	Total			\$1,250,000		\$1,250,000
Muscatine County	On F58, Over ELKHORN CREEK, S4 T78 R01		Federal Aid			\$1,000,000		\$1,000,000
	Bridge Replacement		Regional					
			Swap			\$250,000		\$250,000
45209	BRS-C082()60-82	FHWA Approved	Total			\$600,000		\$600,000
Scott County	On Z30, Over Trib to Wapsipinicon River, S13 T80		Federal Aid			\$480,000		\$480,000
	R04E		Regional					
	RCB Culvert Replacement - Twin Box		Swap			\$120,000		\$120,000
2323	BHS-C070()63-70	FHWA Approved	Total				\$2,100,000	\$2,100,000
Muscatine County	On F 70, Over CEDAR RIVER, S36 T78 R03		Federal Aid				\$1,680,000	\$1,680,000
	Bridge Rehabilitation		Regional					
			Swap				\$420,000	\$420,000
53005	BROS-C070()5F-70	FHWA Approved	Total				\$600,000	\$600,000
Muscatine County	On BANCROFT AVE, Over HOCKEYS SLOUGH,		Federal Aid				\$600,000	\$600,000
	S17 T77 R04		Regional					
	Bridge Replacement		Swap					
NHPP								
55631	IMX-080()02-82	FHWA Approved	Total				\$4,516,000	\$4,516,000
Iowa Department of	I 80: 0.6 mi E of Co Rd Y30 to 1.1 mi W of Co Rd		Federal Aid				\$4,064,400	\$4,064,400
Transportation	Y40 (EB/WB)		Regional					
	Pave		Swap					
PRF								
37991	BRFN-092()39-70	FHWA Approved	Total	\$50,000	\$50,000	\$50,000	\$50,000	\$200,000
Iowa Department of	IA 92: Mississippi River in Muscatine (State Share)		Federal Aid					
Transportation	Bridge Cleaning		Regional					
25356			Swap					

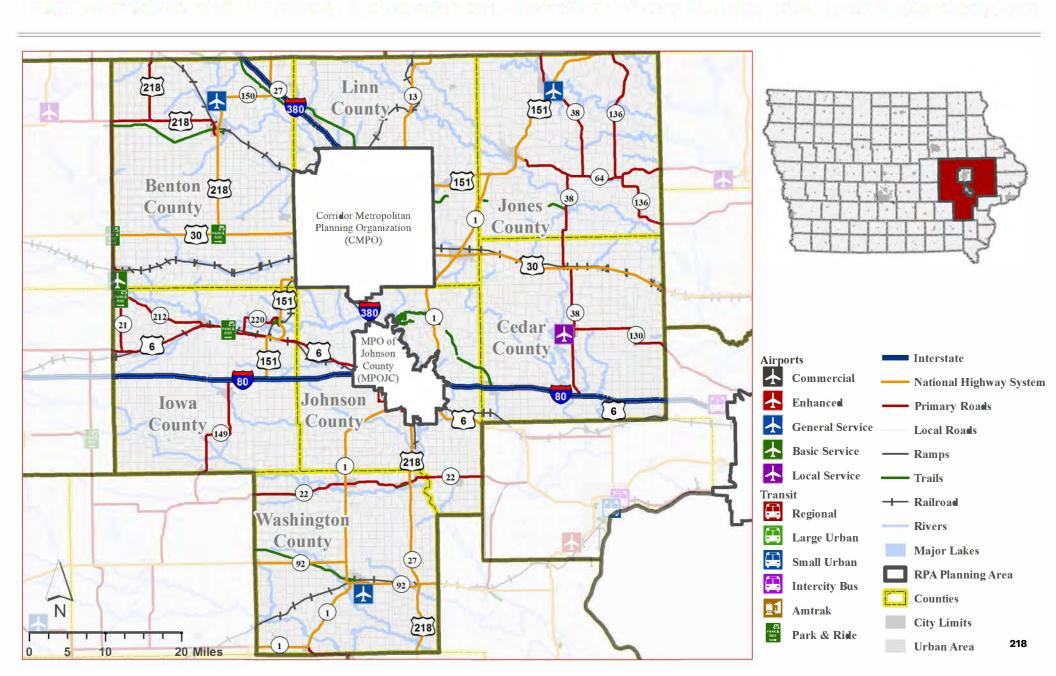
Project ID	Project Number	Approval Level		2025	2026	2027	2028	Totals
Sponsor	Location	Letting Date						
STIP ID	Work Codes							
STBG								
533	RGPL-PA09()ST-00	FHWA Approved	Total	\$12,301	\$12,500	\$12,500	\$5,000	\$42,301
RPA 9	Transportation Planning in Region 9		Federal Aid	\$9,841	\$10,000	\$10,000	\$2,500	\$32,341
25012	Trans Planning		Regional					
			Swap					
52529	BRF-006()38-70	FHWA Approved	Total		\$1,715,000			\$1,715,000
Iowa Department of	US 6: E Branch Wapsinonoc Creek 0.5 mi E of IA 70		Federal Aid		\$1,372,000			\$1,372,000
Transportation	Bridge Replacement, Right of Way		Regional					
			Swap					
52403	STP-S-C082()5E-82	FHWA Approved	Total		\$3,600,000			\$3,600,000
Scott County	On F45 from 180th Ave to 240th Ave		Federal Aid		\$1,800,000			\$1,800,000
	HMA Resurfacing/Cold-in-Place Recycling		Regional		\$1,800,000			\$1,800,000
			Swap					
55848	STP-U-5330()70-70	FHWA Approved	Total		\$3,200,000			\$3,200,000
Muscatine	In the city of Muscatine, construct roundabout at		Federal Aid		\$2,560,000			\$2,560,000
	Green St/Hershey Ave; resurface roads entering roundabout		Regional		\$2,560,000			\$2,560,000
	Pavement Rehab		Swap					
54660	BRF-022()38-70	FHWA Approved	Total			\$828,000		\$828,000
Iowa Department of	IA 22: Pike Run Creek 1.2 mi E of IA 70		Federal Aid			\$662,400		\$662,400
Transportation	Bridge Deck Overlay		Regional					
			Swap					
54720	BRF-038()38-70	FHWA Approved	Total			\$1,211,000		\$1,211,000
Iowa Department of	IA 38: Mad Creek 0.6 mi N of US 61		Federal Aid			\$968,800		\$968,800
Transportation	Bridge Rehabilitation		Regional					
			Swap					

Project ID	Project Number	Approval Level		2025	2026	2027	2028	Totals
Sponsor	Location	<b>Letting Date</b>						
STIP ID	Work Codes							
STBG				·				
54661	BRF-061()38-82	FHWA Approved	Total			\$986,000		\$986,000
lowa Department of	US 61: Co Rd F41 / 267th St Interchange (SB)		Federal Aid			\$788,800		\$788,800
Transportation	Pave		Regional					
			Swap					
54721	BRF-092()38-70	FHWA Approved	Total			\$3,077,000		\$3,077,000
lowa Department of	IA 92: Mississippi River in Muscatine		Federal Aid			\$2,461,600		\$2,461,600
Transportation	Bridge Rehabilitation		Regional					
			Swap					
47050	STP-S-C070()5E-70	FHWA Approved	Total			\$5,000,000		\$5,000,000
Muscatine County	On F58, from Wilton Corp. Line NE 1.9 miles to Cedar County		Federal Aid			\$3,482,826		\$3,482,826
	PCC Pavement - Replace		Regional			\$3,482,826		\$3,482,826
	Т		Swap					
55679	BRF-022()38-70	FHWA Approved	Total				\$1,260,000	\$1,260,000
Iowa Department of	IA 22: Stream 0.2 mi E of Co Rd Y36		Federal Aid				\$1,008,000	\$1,008,000
Transportation	Pave		Regional					
			Swap					
55759	BRF-070()38-70	FHWA Approved	Total				\$570,000	\$570,000
lowa Department of	IA 70: Wapsinonoc Creek 1.1 mi S of US 6		Federal Aid				\$456,000	\$456,000
Transportation	Pave		Regional					
			Swap					
ГАР		·				'		
55092	TAP-R-8471()8T-70	FHWA Approved	Total	\$375,000				\$375,000
Wilton	In the city of Wilton, Shared Use Path, On W 5TH	4/15/2025	Federal Aid	\$224,426				\$224,426
25137	ST, from US 6 E to Liberty St	_	Regional	\$224,426				\$224,426
	Ped/Bike Grade & Drave		Swap					

## East Central Iowa Council of Governments (RPA 10)

700 16th St NE, Suite 301, Cedar Rapids, IA 52402

Phone: 319-365-9941 | www.ecicog.org



**RPA-10 - East Central Iowa Council of Governments** 

### **RPA 10**

Project Number	Approval Level		2025	2026	2027	2028	Totals
Location	Letting Date						
Work Codes							
DGA-C057(EAST POST RD ROUNDABOUT)XT-	FHWA Approved	Total	\$1,658,600				\$1,658,600
	_	Federal Aid					
	_	Regional					
PCC Pavement Widening		Swap					
		-	\$1,326,880				\$1,326,880
DGA-C057(ROADSIDE CLEARING)XT-57	FHWA Approved	Total	\$683,500				\$683,500
On Various locations		Federal Aid					
Clearing and Grubbing		Regional					
		Grant App	\$546,800				\$546,800
DGA-C057(RUMBLE STRIPS)XT-57	FHWA Approved	Total	\$281,410				\$281,410
On Various locations		Federal Aid					
Milled Rumble Strips		Regional					
		Swap					
		· ·	\$225,128				\$225,128
DGA-C016(114)XT-16	FHWA Approved	Total		\$15,030,000			\$15,030,000
On F 44, Over CEDAR RIVER, S11 T79 R03	6/17/2025	Federal Aid		\$1,500,000			\$1,500,000
		Regional					
				\$10,520,000			\$10,520,000
DGA-C053(92)XT-53	FHWA Approved	Total		\$6,770,000			\$6,770,000
On LANDIS RD, Over WAPSIPINICON RIVER	2/18/2025	Federal Aid					
Bridge New		Regional					
		· ·		\$5,420,000			\$5,420,000
DGA-C092(57)XT-92	FHWA Approved	Total		\$9,930,000			\$9,930,000
On W 21, Over SKUNK RIVER, S9 T74 R09	4/15/2025	Federal Aid					
Bridge Replacement		Regional					
		Swap					
		Grant App		\$7,940,000			\$7,940,000
	Location Work Codes  DGA-C057(EAST POST RD ROUNDABOUT)XT-57 On East Post Rd at Cottage Grove Ave PCC Pavement Widening  DGA-C057(ROADSIDE CLEARING)XT-57 On Various locations Clearing and Grubbing  DGA-C057(RUMBLE STRIPS)XT-57 On Various locations Milled Rumble Strips  DGA-C016(114)XT-16 On F 44, Over CEDAR RIVER, S11 T79 R03  DGA-C053(92)XT-53 On LANDIS RD, Over WAPSIPINICON RIVER Bridge New  DGA-C092(57)XT-92 On W 21, Over SKUNK RIVER, S9 T74 R09	Letting Date  Work Codes  DGA-C057(EAST POST RD ROUNDABOUT)XT- 57 On East Post Rd at Cottage Grove Ave PCC Pavement Widening  DGA-C057(ROADSIDE CLEARING)XT-57 On Various locations Clearing and Grubbing  DGA-C057(RUMBLE STRIPS)XT-57 On Various locations Milled Rumble Strips  DGA-C016(114)XT-16 On F 44, Over CEDAR RIVER, S11 T79 R03  DGA-C053(92)XT-53 On LANDIS RD, Over WAPSIPINICON RIVER Bridge New  DGA-C092(57)XT-92 On W 21, Over SKUNK RIVER, S9 T74 R09  EHWA Approved 4/15/2025	Location Work Codes  DGA-CO57(EAST POST RD ROUNDABOUT)XT- 57 On East Post Rd at Cottage Grove Ave PCC Pavement Widening  DGA-C057(ROADSIDE CLEARING)XT-57 On Various locations Clearing and Grubbing  DGA-C057(RUMBLE STRIPS)XT-57 On Various locations Milled Rumble Strips  DGA-C057(RUMBLE STRIPS)XT-57 On Various locations Milled Rumble Strips  DGA-C016(114)XT-16 On F 44, Over CEDAR RIVER, S11 T79 R03  DGA-C053(92)XT-53 On LANDIS RD, Over WAPSIPINICON RIVER Bridge New  DGA-C092(57)XT-92 On W 21, Over SKUNK RIVER, S9 T74 R09 Bridge Replacement  Total FHWA Approved FHWA Approved FHWA Approved FHWA Approved Total Regional Swap Grant App Total Federal Aid Regional Swap Grant App	Letting Date   Letting Date	DGA-C057(EAST POST RD ROUNDABOUT)XT-57	DGA-C057(EAST POST RD ROUNDABOUT)XT-57	Location   Work Codes

Project ID	Project Number	Approval Level		2025	2026	2027	2028	Totals
Sponsor	Location	<b>Letting Date</b>						
STIP ID	Work Codes							
HBP								
52983	BROS-5845(601)8J-52	FHWA Approved	Total	\$1,500,000				\$1,500,000
Oxford	In the city of Oxford, On CTR ST, Over HURTZEL	8/19/2025	Federal Aid	\$1,500,000				\$1,500,000
25668	RUN, S21 T80 R08		Regional					
	Work Not Assigned		Swap					
53282	BROS-8017(613)8J-06	FHWA Approved	Total	\$1,500,000				\$1,500,000
Vinton	In the city of Vinton, On E 13TH ST, Over MUD CK,	12/16/2025	Federal Aid	\$1,500,000				\$1,500,000
25653	S22 T85 R10		Regional					
	Work Not Assigned		Swap					
52382	BROS-C006(123)8J-06	FHWA Approved	Total	\$500,000				\$500,000
Benton County	On 26 AVE DR, Over PRAIRIE CK, S2 T85 R10	11/19/2024	Federal Aid	\$500,000				\$500,000
25523	Bridge Replacement-CCS		Regional					
			Swap					
32447	BROS-C006(124)8J-06	FHWA Approved	Total	\$450,000				\$450,000
Benton County	On 32 AVE DR, Over BR PRAIRIE CK, S11 T82 R09	1/22/2025	Federal Aid	\$450,000				\$450,000
25518	Bridge Replacement-CCS		Regional					
			Swap					
36612	BROS-C006(125)8J-06	FHWA Approved	Total	\$575,000				\$575,000
Benton County	On 69 ST, Over Little Bear Creek, S8 T83 R09	1/22/2025	Federal Aid	\$575,000				\$575,000
25522	Bridge Replacement-CCS		Regional					
			Swap					
25041	BROS-C006(126)8J-06	FHWA Approved	Total	\$375,000				\$375,000
Benton County	On 16 AVE, Over SPRING CK, S30 T86 R11	5/20/2025	Federal Aid	\$375,000				\$375,000
25519	RCB Culvert New - Twin Box		Regional					
			Swap					

Project ID	Project Number	Approval Level		2025	2026	2027	2028	Totals
Sponsor	Location	Letting Date						
STIP ID	Work Codes							
HBP								
16310	BROS-C006(129)8J-06	FHWA Approved	Total	\$450,000				\$450,000
Benton County	On 52 ST, Over PRAIRIE CK, S18 T86 R09	2/18/2025	Federal Aid	\$450,000				\$450,000
25521	RCB Culvert New - Twin Box		Regional					
			Swap					
32633	BROS-C016(118)8J-16	FHWA Approved	Total	\$975,000				\$975,000
Cedar County	On GREEN RD, Over ROCK RUN CR, S8 T80 R03	1/22/2025	Federal Aid	\$975,000				\$975,000
25152	Bridge Replacement		Regional					
			Swap					
47031	BROS-C057(168)8J-57	FHWA Approved	Total	\$1,500,000				\$1,500,000
Linn County	On Rosedale Rd, Over Indian Creek, S20 T83 R06	3/18/2025	Federal Aid	\$1,500,000				\$1,500,000
25456	Bridge Replacement		Regional					
			Swap					
47006	BROS-C057(177)8J-57	FHWA Approved	Total	\$1,300,000				\$1,300,000
Linn County	On Burlingham Rd, Over Buffalo Creek, S14 T85 R05		Federal Aid	\$1,300,000				\$1,300,000
25457	Bridge Replacement		Regional					
			Swap					
45982	BROS-C092(125)8J-92	FHWA Approved	Total	\$500,000				\$500,000
Washington County	On TUPELO BLVD, Over SMALL STREAM, S8 T77	9/17/2024	Federal Aid	\$500,000				\$500,000
25477	R06		Regional					
	Bridge Replacement		Swap					
29496	BRS-C006(108)60-06	FHWA Approved	Total	\$650,000				\$650,000
Benton County	On D65, Over SPRING CREEK, S20 T86 R11	3/18/2025	Federal Aid	\$520,000				\$520,000
25520	RCB Culvert New - Twin Box	0/10/2020						Ψ320,000
20020	THE GANGITION TWILL BOX		Regional	\$130,000				\$130,000
F 40 40	PDG 0050(06), 60 50	FIDA/A A	Swap	. ,				
54949 Jones County	BRS-C053(96)60-53 On CO RD X31, Over MINO CREEK	FHWA Approved 2/18/2025	Total	<b>\$750,000</b> \$600,000				\$750,000 \$600,000
25150	RCB Culvert New - Twin Box	2/10/2023	Federal Aid	Φυυυ,υυυ				φουυ,υ <b>υ</b> υ
20100	ROD Cuivert New - TWIII DUX		Regional	\$150,000				\$150,000
			Swap	Φ130,000				Φ130,000

Project ID	Project Number	Approval Level	2025	2026	2027	2028	Totals
Sponsor	Location	<b>Letting Date</b>					
STIP ID	Work Codes						
		·					-

#### HBP

10708	BROS-C006()8J-06	FHWA Approved	Total	\$325,000	\$325,000
Benton County	On 32 AVE DR, Over BRANCH PRAIRIE CREEK, S11		Federal Aid	\$325,000	\$325,000
	RCB Culvert New - Twin Box		Regional		
	THE CONTINUE TWIN BOX		Swap		
32728	BROS-C006()8J-06	FHWA Approved	Total	\$650,000	\$650,000
Benton County	On 63 ST, Over OPPOSSUM CREEK, S11 T84 R10		Federal Aid	\$650,000	\$650,000
	Bridge Replacement		Regional		
			Swap		
25040	BROS-C006()8J-06	FHWA Approved	Total	\$375,000	\$375,000
Benton County	On 33 AVE, Over MORGAN CREEK, S36 T83 R09		Federal Aid	\$375,000	\$375,000
	RCB Culvert New - Twin Box		Regional		
			Swap		
45147	BROS-C006()8J-06	FHWA Approved	Total	\$400,000	\$400,000
Benton County	On 17 AVE, Over BR PRAIRIE CK, S17 T82 R11		Federal Aid	\$400,000	\$400,000
	RCB Culvert New - Twin Box		Regional		
			Swap		
44628	BROS-C016()8J-16	FHWA Approved	Total	\$650,000	\$650,000
Cedar County	On CHARLES AVE, Over W BR WAPSINONOC CR, \$20 T79 R04		Federal Aid	\$650,000	\$650,000
	==		Regional		
	Bridge Replacement		Swap		
38896	BROS-C057(180)8J-57	FHWA Approved	Total	\$1,100,000	\$1,100,000
Linn County	On Red Bridge Rd, Over Buffalo Creek, S19 T86 R05	3/17/2026	Federal Aid	\$1,100,000	\$1,100,000
	Bridge Replacement		Regional		
			Swap		
36609	BRS-C006()60-06	FHWA Approved	Total	\$400,000	\$400,000
Benton County	On E44, Over BEAR CREEK, S13 T83 R10		Federal Aid	\$320,000	\$320,000
	RCB Culvert Replacement - Twin Box		Regional		
			Swap	\$80,000	\$80,000

Појсств	1 Toject Humber	Approvarient		2020	2020		2020	iotais
Sponsor	Location	<b>Letting Date</b>						
STIP ID	Work Codes							
НВР								
52384	BHOS-C006()89-06	FHWA Approved	Total			\$500,000		\$500,000
Benton County	On 52 ST, Over ROCK CREEK, S18 T86 R11		Federal Aid			\$500,000		\$500,000
	Bridge Rehabilitation		Regional					
			Swap					
35287	BROS-C006()5F-06	FHWA Approved	Total			\$350,000		\$350,000
Benton County	On 78th St, Over BR PRAIRIE CK, S19 T82 R10		Federal Aid			\$350,000		\$350,000
	RCB Culvert Replacement - Twin Box		Regional					
			Swap					
52385	BROS-C006()8J-06	FHWA Approved	Total			\$400,000		\$400,000
Benton County	On 12 AVE, Over BR STEIN CK, S16 T84 R12		Federal Aid			\$400,000		\$400,000
	RCB Culvert New - Twin Box		Regional					
			Swap					
53111	BROS-C057(BR 2063)8J-57	FHWA Approved	Total			\$1,300,000		\$1,300,000
Linn County	On Durow Rd, Over Blue Creek, S31 T86 R08		Federal Aid			\$1,300,000		\$1,300,000
	Bridge Replacement		Regional					
			Swap					
21440	BRS-C006()60-06	FHWA Approved	Total			\$500,000		\$500,000
Benton County	On V 61, Over SMALL STREAM, S6 T85 R10		Federal Aid			\$400,000		\$400,000
	RCB Culvert Replacement - Twin Box		Regional					
			Swap			\$100,000		\$100,000
51144	BRS-C016()60-16	FHWA Approved	Total			\$915,000		\$915,000
Cedar County	On Y 14, Over YANKEE RUN CREEK, S2 T81 R01		Federal Aid			\$732,000		\$732,000
	Bridge Replacement-CCS		Regional					
			Swap			\$183,000		\$183,000
39582	BRS-C053(97)60-53	FHWA Approved	Total			\$1,500,000		\$1,500,000
Jones County	On CO RD X64, Over overflow to Wapsipinicon	12/15/2026	Federal Aid			\$800,000		\$800,000
	River, from 0.2 miles south of bridge to IA 136		Regional					
	Pave, Pavement Widening, Bridge Replacement		Swap			\$200,000		\$200,000

Approval Level

Project ID

**Project Number** 

2025

2026

2027

2028

Totals

Project ID	Project Number	Approval Level		2025	2026	2027	2028	Totals
Sponsor	Location	Letting Date						
STIP ID	Work Codes							
НВР								
18445	BROS-C006()5F-06	FHWA Approved	Total				\$750,000	\$750,000
Benton County	On Benton-Linn Rd, Over Prairie Creek, S7 T82 R8		Federal Aid				\$750,000	\$750,000
	Bridge Replacement-PPCB		Regional					
			Swap					
53439	BROS-C006()8J-06	FHWA Approved	Total				\$475,000	\$475,000
Benton County	On 62 ST TRL, Over STREAM, S5 T84 R09		Federal Aid				\$475,000	\$475,000
	Bridge Replacement-CCS		Regional					
			Swap					
53486	BROS-C006()8J-06	FHWA Approved	Total				\$450,000	\$450,000
Benton County	On 23 AVE, Over BR PRAIRIE CK, S20 T82 R10		Federal Aid				\$450,000	\$450,000
	Bridge Replacement		Regional					
			Swap					
53487	BROS-C006()8J-06	FHWA Approved	Total				\$500,000	\$500,000
Benton County	On 74 ST, Over WEASEL CREEK, S1 T82 R11		Federal Aid				\$500,000	\$500,000
	Bridge Replacement		Regional					
			Swap					
55088	BROS-C016()5F-16	FHWA Approved	Total				\$650,000	\$650,000
Cedar County	On OLD LINCOLN HWY, Over YANKEE RUN, S1 T81		Federal Aid				\$650,000	\$650,000
	R01		Regional					
	RCB Culvert Replacement - Twin Box		Swap					
53018	BROS-C016()8J-16	FHWA Approved	Total				\$975,000	\$975,000
Cedar County	On 230TH ST, Over STREAM, S12 T80 R01		Federal Aid				\$975,000	\$975,000
	Bridge Replacement-CCS		Regional					
			Swap					
55208	BROS-C048()8J-48	FHWA Approved	Total				\$600,000	\$600,000
Iowa County	On T AVE, Over BRANCH OF CLEAR CREEK, S7		Federal Aid				\$600,000	\$600,000
	T80 R09		Regional					
	Bridge Replacement-CCS		Swap					

Project ID	Project Number	Approval Level		2025	2026	2027	2028	Totals
Sponsor	Location	<b>Letting Date</b>						
STIP ID	Work Codes							
HBP								
14732	BRS-C006()60-06	FHWA Approved	Total				\$400,000	\$400,000
Benton County	On V 66, Over MUD CREEK, S21 T84 R11		Federal Aid				\$320,000	\$320,000
	RCB Culvert Replacement - Twin Box		Regional					
			Swap				\$80,000	\$80,000
45140	BRS-C006()60-06	FHWA Approved	Total				\$375,000	\$375,000
Benton County	On E 36, Over OPOSSUM CREEK, S15 T84 R10		Federal Aid				\$300,000	\$300,000
	RCB Culvert Replacement - Twin Box		Regional					
			Swap				\$75,000	\$75,000
HSIP				<u> </u>	'			
54554	HSIPX-030()3L-06	FHWA Approved	Total	\$874,000				\$874,000
Iowa Department of	US 30: Co Rd W26 and Co Rd W28 Intersections		Federal Aid	\$786,600				\$786,600
Transportation	Grade and Pave		Regional					
25295			Swap					
ILL					<u> </u>			
45143	ILL-C006()92-06	FHWA Approved	Total		\$2,100,000			\$2,100,000
Benton County	On D 65, Over CEDAR RIVER, S6 T86 R10		Federal Aid					
	Bridge Deck Overlay		Regional					
			Swap					
47306	ILL-C006()92-06	FHWA Approved	Total		\$350,000			\$350,000
Benton County	On V 40, Over BUCKEYE CREEK, S22 T82 R12		Federal Aid					
	Bridge Deck Overlay		Regional					
			Swap					
38963	ILL-C092(130)92-92	FHWA Approved	Total		\$1,000,000			\$1,000,000
Washington County	On 110TH ST, Over DEER CREEK	11/18/2025	Federal Aid					
	Bridge Replacement, Grading		Regional					
			Swap					

Project ID	Project Number	Approval Level	2025	2026	2027	2028	Totals
Sponsor	Location	Letting Date					
STIP ID	Work Codes						

#### ILL

45137	ILL-C006()92-06	FHWA Approved	Total	\$550,000		\$550,000
Benton County	On E 16, Over PRAIRIE CREEK, S10 T85 R10		Federal Aid			
	Bridge Deck Overlay		Regional			
			Swap			
51160	ILL-C092()92-92	FHWA Approved	Total	\$500,000		\$500,000
Washington County	On BIRCH AVE, Over SMALL STREAM		Federal Aid			
	Bridge Replacement		Regional			
			Swap			
51161	ILL-C092()92-92	FHWA Approved	Total	\$500,000		\$500,000
Washington County	On ORANGE AVE, Over N. FORK LONG CREEK		Federal Aid			
	Bridge Replacement		Regional			
			Swap			
16422	ILL-C092()92-92	FHWA Approved	Total		\$1,250,000	\$1,250,000
Washington County	On W64, Over Long Creek	11/18/2025	Federal Aid			
	Bridge Replacement		Regional			
			Swap			

#### NHPP

48608	NHSX-030()3H-16	FHWA Approved	Total	\$5,022,000	\$12,498,000		\$17,520,000
Iowa Department of	US 30: W of Charles Ave E of Lisbon to WCL		Federal Aid	\$4,017,600	\$9,998,400		\$14,016,000
Transportation	Stanwood		Regional				
25229	Pavement Widening, Right of Way		Swap				
52612	IMX-080()02-48	FHWA Approved	Total		\$660,000	\$5,554,000	\$6,214,000
Iowa Department of	I 80: Victor Rest Area 2.5 mi E of Co Rd V38 (WB)		Federal Aid		\$594,000	\$4,998,600	\$5,592,600
Transportation	Grade and Pave, Lighting, Right of Way		Regional				
			Swap				

Project ID	Project Number	Approval Level		2025	2026	2027	2028	Totals
Sponsor	Location	<b>Letting Date</b>						
STIP ID	Work Codes							
NHPP								
54619	IMX-080()02-48	FHWA Approved	Total		\$10,070,000			\$10,070,000
Iowa Department of Transportation	I 80: 1.2 mi E of the Rest Areas to 1.4 mi W of Co Rd V66 (EB/WB)		Federal Aid		\$9,063,000			\$9,063,000
Transportation	Pavement Rehab		Regional					
	T dvement Kenab		Swap					
54727	IMX-080()02-48	FHWA Approved	Total			\$13,050,000	\$15,968,000	\$29,018,000
Iowa Department of	I 80: W of IA 149 to E of IA 149		Federal Aid			\$11,745,000	\$14,371,200	\$26,116,200
Transportation	Grade and Pave, Pave, Bridge New		Regional					
			Swap					
55699	NHSX-001()3H-57	FHWA Approved	Total			\$2,376,000		\$2,376,000
Iowa Department of	IA 1: In Mt Vernon, from SCL to NCL		Federal Aid			\$1,900,800		\$1,900,800
Transportation	Pave		Regional					
			Swap					
DOT Note: Will use Y	/237							
55702	IMX-080()02-48	FHWA Approved	Total				\$5,139,000	\$5,139,000
Iowa Department of Transportation	I 80: 1.8 mi W of Co Rd V66 to 1.5 mi E of IA 149 (WB)		Federal Aid				\$4,625,100	\$4,625,100
	Pave		Regional					
			Swap					
55701	IMX-080()02-48	FHWA Approved	Total				\$1,759,000	\$1,759,000
Iowa Department of Transportation	I 80: 1.5 mi E of IA 149 to 1 mi E of US 151 (EB/WB)		Federal Aid				\$1,583,100	\$1,583,100
	Pave		Regional					
			Swap					
55735	IMX-080()02-48	FHWA Approved	Total				\$4,625,000	\$4,625,000
Iowa Department of Transportation	I 80: 1 mi E of US 151 to E of S Roberts Ferry Rd at Tiffin (EB)		Federal Aid				\$4,162,500	\$4,162,500
- ranoportation	Pave		Regional					
	. 4.0		Swap					
55641	NHSX-151()3H-57	FHWA Approved	Total				\$29,436,000	\$29,436,000
Iowa Department of	US 151: Co Rd X20 Intersection in Springville		Federal Aid				\$23,548,800	\$23,548,800
Transportation	Grade and Pave, Bridge New, Right of Way		Regional	.				
			Swap					

Project ID	Project Number	Approval Level	2025	2026	2027	2028	Totals
Sponsor	Location	<b>Letting Date</b>					
STIP ID	Work Codes						

#### PRF

48465	BRFN-013()39-57	FHWA Approved	Total	\$1,556,000	\$1,556,000
Iowa Department of	IA 13: Wapsipinicon River in Central City		Federal Aid		
Transportation	Bridge Deck Overlay		Regional		
25294			Swap		
52704	IMN-080()0E-48	FHWA Approved	Total	\$4,500,000	\$4,500,000
Iowa Department of	I 80: Victor Rest Area 2.5 mi E of Co Rd V38 (WB)		Federal Aid		
Transportation	Rest Area Improvement		Regional		
25222			Swap		
48449	IMN-380()0E-06	FHWA Approved	Total	\$825,000	\$825,000
lowa Department of	I 380: IA 150 Interchange (NB)		Federal Aid		
Transportation	Bridge Deck Overlay		Regional		
25224			Swap		
54587	IMN-380()0E-52	FHWA Approved	Total	\$356,000	\$356,000
lowa Department of	I 380: Mitigation - Section 1 I-380 Project		Federal Aid		
Transportation	Wetland Mitigation		Regional		
25223			Swap		
38216	NHSN-030()2R-06	FHWA Approved	Total	\$230,000	\$230,000
lowa Department of	US 30: 11th Ave Dr to W Jct US 218		Federal Aid		
Transportation	Pave		Regional		
25227			Swap		
55770	NHSN-030()2R-16	FHWA Approved	Total	\$1,500,000	\$1,500,000
Iowa Department of	US 30: Rock Creek to WCL Clarence		Federal Aid		
Transportation	Pave		Regional		
25226			Swap		
38214	NHSN-092()2R-92	FHWA Approved	Total	\$270,000	\$270,000
Iowa Department of	IA 92: E of US 218 to IA 70 in Columbus Junction		Federal Aid		
Transportation	Pave		Regional		
25228			Swap		

Project ID	Project Number	Approval Level		2025	2026	2027	2028	Totals
Sponsor	Location	Letting Date						
STIP ID	Work Codes							
PRF								
45385	NHSN-151()2R-53	FHWA Approved	Total	\$2,128,000				\$2,128,000
Iowa Department of	US 151: Kitty Creek 1.1 mi S of Co Rd X44 (SB)		Federal Aid					
Transportation	Bridge Replacement, Right of Way		Regional					
25225			Swap					
55777	NHSN-151()2R-57	FHWA Approved	Total	\$350,000				\$350,000
Iowa Department of	US 151: IA 13 to US 61		Federal Aid					
Transportation	Pave		Regional					
25230			Swap					
48562	BRFN-136()39-53	FHWA Approved	Total		\$366,000			\$366,000
Iowa Department of	IA 136: Little Bear Creek 0.8 mi N of IA 64		Federal Aid					
Transportation	Bridge Deck Overlay	-	Regional					
			Swap					
48612	BRFN-151()39-53	FHWA Approved	Total		\$1,432,000			\$1,432,000
Iowa Department of	US 151: Wapsipinicon River 1.4 mi S of IA 64 (NB)		Federal Aid					
Transportation	Bridge Deck Overlay		Regional					
			Swap					
55730	STPN-006()2J-48	FHWA Approved	Total			\$410,000		\$410,000
lowa Department of	US 6: Approx 1.9 mi E of IA 220/Co Rd W16		Federal Aid					
Transportation	Pave	-	Regional					
			Swap					
RTP		ı			I	l		
52818	NRT-CO52(131)9G-52	FHWA Approved	Total	\$30,000				\$30,000
Iowa Department of	Lakeview OHV Park, construction of park shelters	10/23/2023	Federal Aid	\$24,000				\$24,000
Natural Resources	Building - New		Regional					
25619			Swap					

Project ID	Project Number	Approval Level	2025	2026	2027	2028	Totals
Sponsor	Location	Letting Date					
STIP ID	Work Codes						
							-

48596	BRF-136()38-53	FHWA Approved	Total	\$5,000	\$2,266,000			\$2,271,000
Iowa Department of	IA 136: Maquoketa River 2.5 mi N of Co Rd E17		Federal Aid	\$4,000	\$1,812,800			\$1,816,800
Transportation	Bridge Rehabilitation, Right of Way		Regional					
25231			Swap					
16834	RGPL-PA10()ST-00	FHWA Approved	Total	\$239,000	\$125,000	\$130,000	\$137,500	\$631,500
RPA 10	Region 10-ECICOG: Region 10 Planning		Federal Aid	\$188,000	\$100,000	\$104,000	\$110,000	\$502,000
25022	Trans Planning		Regional	\$188,000	\$100,000	\$104,000	\$110,000	\$502,000
			Swap					
55767	STP-038()2C-53	FHWA Approved	Total	\$10,824,966				\$10,824,966
Iowa Department of Transportation	IA 38: E Jct IA 64 to US 151		Federal Aid	\$8,837,865				\$8,837,865
25296	Pave		Regional					
25290			Swap					
21820	STP-S-C006()5A-06	FHWA Approved	Total	\$750,000				\$750,000
Benton County	On W14, Over BR LITTLE BEAR CREEK, S14 T83		Federal Aid	\$600,000				\$600,000
25517	R10		Regional	\$600,000				\$600,000
	RCB Culvert Replacement - Twin Box		Swap					
37742	STP-S-C057(145)5E-57	FHWA Approved	Total	\$1,600,000				\$1,600,000
Linn County	On Burnett Station Rd, from City of Alburnett to	6/17/2025	Federal Aid	\$1,200,000				\$1,200,000
25454	HWY 13		Regional	\$1,200,000				\$1,200,000
	Pave		Swap					
45105	STP-S-C092(128)5E-92	FHWA Approved	Total	\$2,750,000				\$2,750,000
Washington County	On Ginkgo Ave, from 170th Street N to Wellman	7/15/2025	Federal Aid	\$1,940,000				\$1,940,000
25476	PCC Overlay - Unbonded		Regional	\$1,940,000				\$1,940,000
			Swap					

Project ID	Project Number	Approval Level	2025	2026	2027	2028	Totals
Sponsor	Location	<b>Letting Date</b>					
STIP ID	Work Codes						

32702	STP-S-C006()5E-06	FHWA Approved	Total	\$2,000,000		\$2,000,000
Benton County	On E22, from Hwy 218 west 4.5 Miles to Near		Federal Aid	\$1,600,000		\$1,600,000
	Garrison		Regional	\$1,600,000		\$1,600,000
	Pavement Rehab		Swap			
47293	STP-S-C052( )5E-52	FHWA Approved	Total	\$3,500,000		\$3,500,000
Johnson County	On X14 (Wapsi Ave SE) from Hwy 22 to 520th St		Federal Aid	\$1,925,000		\$1,925,000
	Pavement Rehab		Regional	\$1,925,000		\$1,925,000
			Swap			
37467	STP-S-C053(95)5E-53	FHWA Approved	Total	\$3,000,000		\$3,000,000
Jones County	On CO RD E28, from CO RD X28 to Buffalo Creek	12/16/2025	Federal Aid	\$2,400,000		\$2,400,000
	Bridge		Regional	\$2,400,000		\$2,400,000
	Grade and Pave		Swap			
54670	BRF-022()38-92	FHWA Approved	Total		\$849,000	\$849,000
Iowa Department of	IA 22: English River Overflow 2.5 mi W of IA 1		Federal Aid		\$679,200	\$679,200
Transportation	Pave		Regional			
			Swap			
54523	BRF-038()38-53	FHWA Approved	Total		\$710,000	\$710,000
Iowa Department of	IA 38: Big Bear Creek 0.8 mi N of S Jct IS 64		Federal Aid		\$568,000	\$568,000
Transportation	Bridge Deck Overlay		Regional			
			Swap			
54533	BRF-038()38-53	FHWA Approved	Total		\$1,333,000	\$1,333,000
lowa Department of	IA 38: Sibles Creek 0.3 mi S of Co Rd E53		Federal Aid		\$1,066,400	\$1,066,400
Transportation	Bridge New, Right of Way		Regional			
			Swap			
54550	BRF-136()38-53	FHWA Approved	Total		\$2,044,000	\$2,044,000
Iowa Department of	IA 136: Mineral Creek 2.1 mi N of N Jct Co Rd E29		Federal Aid		\$1,635,200	\$1,635,200
Transportation	Bridge New, Right of Way		Regional			
			Swap			

Project ID	Project Number	Approval Level	2025	2026	2027	2028	Totals
Sponsor	Location	<b>Letting Date</b>					
STIP ID	Work Codes						

52648	BRF-151()38-48	FHWA Approved	Total	\$1,489,000		\$1,489,000
Iowa Department of	US 151: Iowa River 1.0 mi N of N Jct US 6		Federal Aid	\$1,191,200		\$1,191,200
Transportation	Bridge Deck Overlay		Regional			
			Swap			
52640	BRF-151()38-48	FHWA Approved	Total	\$2,725,000		\$2,725,000
lowa Department of	US 151: Iowa River Overflow 1.6 mi S of IA 220		Federal Aid	\$2,180,000		\$2,180,000
Transportation	Bridge Deck Overlay		Regional			
			Swap			
54715	BRF-218()38-92	FHWA Approved	Total	\$1,567,000		\$1,567,000
Iowa Department of	US 218: At the IA 22 Interchange (SB)		Federal Aid	\$1,253,600		\$1,253,600
Transportation	Pave		Regional			
			Swap			
52394	STP-S-C052()5E-52	FHWA Approved	Total	\$2,000,000		\$2,000,000
Johnson County	On F62 (500th Street), from W64 (Oak Crest Hill		Federal Aid	\$1,600,000		\$1,600,000
	Road) W 2.1 miles to the end of the existing HMA  Pavement Rehab	-	Regional	\$1,600,000		\$1,600,000
	Pavement Renab		Swap			
53114	STP-S-C057(E16)5E-57	FHWA Approved	Total	\$4,375,000		\$4,375,000
Linn County	On Central City Rd, from Center Point city limits 4		Federal Aid	\$3,500,000		\$3,500,000
	miles to bridge 151 west of Alice Rd	_	Regional	\$3,500,000		\$3,500,000
	Pave		Swap			
55786	BRF-022()38-92	FHWA Approved	Total		\$570,000	\$570,000
Iowa Department of	IA 22: Smith Creek 3.6 mi W of IA 1		Federal Aid		\$456,000	\$456,000
Transportation	Pave		Regional	_		
			Swap			
55776	BRF-151()38-53	FHWA Approved	Total		\$8,140,000	\$8,140,000
Iowa Department of	US 151: Wapsipinicon River 1.4 mi S of IA 64 (SB)		Federal Aid		\$6,512,000	\$6,512,000
Transportation	Bridge New, Right of Way		Regional			
			Swap			

Project ID	Project Number	Approval Level		2025	2026	2027	2028	Totals
Sponsor	Location	<b>Letting Date</b>						
STIP ID	Work Codes							
STBG								
39171	BRF-218()38-06	FHWA Approved	Total				\$6,000	\$6,000
Iowa Department of Transportation	US 218: Abandoned RR 2.6 mi N of N Jct US 30 (Remove Bridge)		Federal Aid				\$4,800	\$4,800
	Grade and Pave, Right of Way		Regional Swap					
55768	STP-021()2C-48	FHWA Approved	Total				\$4,000,000	\$4,000,000
Iowa Department of	IA 21: 0.3 mi N of IA 212 to 0.5 mi S of SCL/1st St of Belle Plaine		Federal Aid				\$3,200,000	\$3,200,000
Transportation	Pave		Regional					
	Pave		Swap					
35283	STP-S-C006()5E-06	FHWA Approved	Total				\$2,000,000	\$2,000,000
Benton County	On E66:, from ECL Blairstown E 4.5 miles to W12		Federal Aid				\$1,600,000	\$1,600,000
	HMA Resurfacing with Milling		Regional				\$1,600,000	\$1,600,000
			Swap					
50913	STP-S-C016()5E-16	FHWA Approved	Total				\$3,000,000	\$3,000,000
Cedar County	On X40, from F28 (210th St.) N 8.5 miles to Hwy 30		Federal Aid				\$2,400,000	\$2,400,000
	HMA Resurfacing		Regional				\$2,400,000	\$2,400,000
			Swap					
SWAP-HSIP				·		·		
54827	HSIP-SWAP-8140()SJ-92	DOT Approved	Total	\$271,488				\$271,488
Washington	In the city of Washington, On IA 92 E:	1/22/2025	Federal Aid					
	Work Not Assigned		Regional	\$159,632				\$159,632
			Swap	\$246,632				\$246,632
55380	HSIP-SWAP-C092(129)FJ-92	DOT Approved	Total	\$750,000				\$750,000
Washington County	On W61, from E 11th Street N to 220th Street	2/18/2025	Federal Aid					
	PCC Paved Shoulder - New		Regional					

Swap

\$430,000

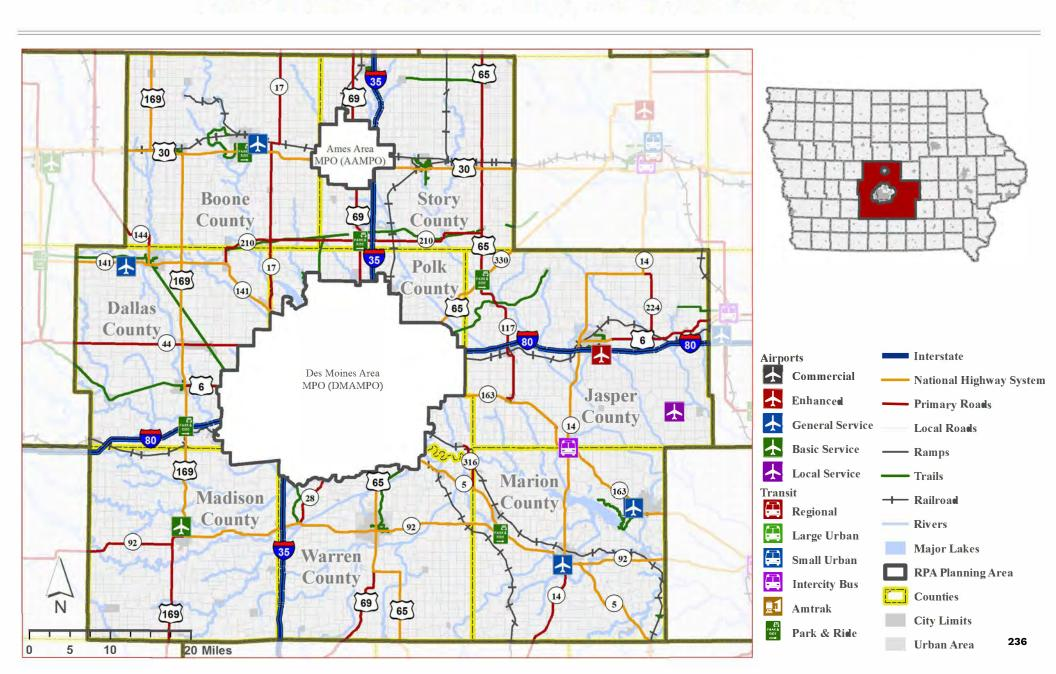
\$430,000

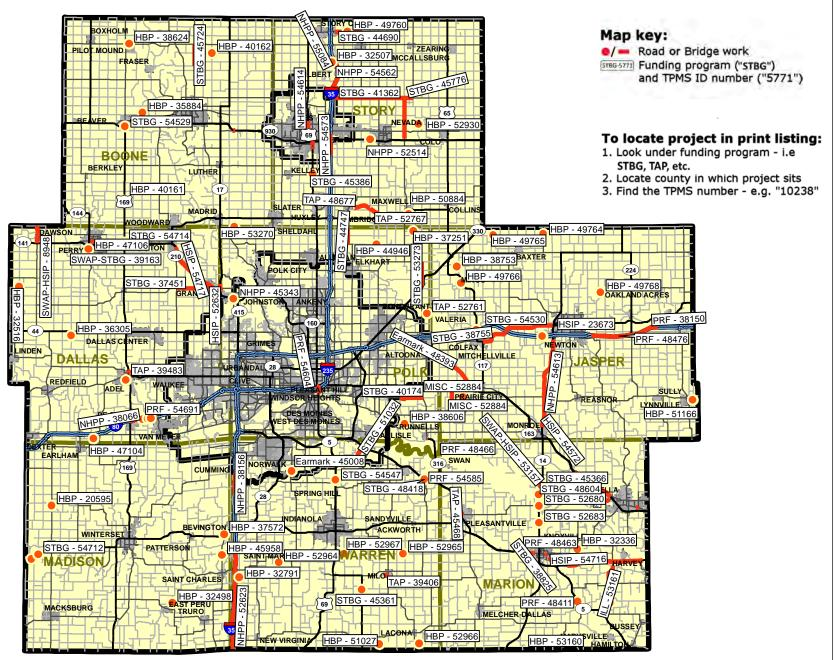
Project ID	Project Number	Approval Level		2025	2026	2027	2028	Totals
Sponsor	Location	<b>Letting Date</b>						
STIP ID	Work Codes							
TAP								
55886	TAP-R-8427()8T-48	FHWA Approved	Total	\$692,911				\$692,911
Williamsburg	In the city of Williamsburg, On STATE ST		Federal Aid	\$510,382				\$510,382
25651	Ped/Bike Grade & Pave, Ped/Bike Development		Regional	\$510,382				\$510,382
			Swap					
55887	TAP-U-0165()8I-53	FHWA Approved	Total	\$1,177,500				\$1,177,500
Anamosa	In the city of Anamosa, On MORLEY RD		Federal Aid	\$942,000				\$942,000
25652	Work Not Assigned		Regional	\$292,000				\$292,000
			Swap	\$115,000				\$115,000
55885	TAP-U-C057()8I-57	FHWA Approved	Total	\$1,242,885				\$1,242,885
Linn County	Grant Wood Trail from Paralta Rd to Springville Rd		Federal Aid	\$750,000				\$750,000
Conservation Board	Ped/Bike Grade & Ped/Bike Structures		Regional	\$750,000				\$750,000
25650			Swap					

# Central Iowa Regional Transportation Planning Alliance (RPA 11)

939 Office Park Road, Suite 306, West Des Moines, IA 50265

Phone: 515-304-3524 | www.cirtpa.org





**RPA-11 - Central Iowa Regional Transportation Planning Alliance** 

## **RPA 11**

Project ID	Project Number	Approval Level		2025	2026	2027	2028	Totals
Sponsor	Location	<b>Letting Date</b>						
STIP ID	Work Codes							
Earmark								
48393	EDP-C050(151)7Y-50	FHWA Approved	Total	\$2,112,500				\$2,112,500
Jasper County	From Commerce Drive in Prairie City to NE 116th	8/19/2025	Federal Aid	\$1,690,000				\$1,690,000
Conservation Board 25110	Street near Mitchellville	_	Regional	\$250,000				\$250,000
25110	Ped/Bike Grade & p; Pave		Swap					
	ch out to the RPA to get the notes revised to the follow 250,000 TAP funds"{MsoNormal}*	ving in the STIP:{MsoN	lormal}* *"\$300,000	of FLAP funds (F	LAP-C050(130)	7L-50); \$1,140,0	00 of 2023 Co	ngressionally
45008	HDP-C091(137)6B-91	FHWA Approved	Total	\$2,000,000				\$2,000,000
Warren County	On R 57, Over NORTH RIVER, S20 T77 R24	5/20/2025	Federal Aid	\$1,600,000				\$1,600,000
25509	Bridge Replacement		Regional					
			Swap					
PA Note: \$1,600,000	in community project funding appropriated by Congres	SS.		-		'		
54988	HDP-C091()6B-91	FHWA Approved	Total		\$4,000,000			\$4,000,000
Warren County	On G76, from New Virginia City Limits East		Federal Aid		\$2,000,000			\$2,000,000
	approximately 7.0 miles to State Highway 69 HMA Resurfacing with Milling	_	Regional					
	HMA Resultacing with Milling		Swap					
DOT Note: 2024 HIP	CDS, DEMO ID: IA266	<u>'</u>					'	
Grant								
54747	EDP-PA11()7Y-85	FHWA Approved	Total	\$250,000				\$250,000
RPA 11	RPA-11 SS4A Safety Action Plan		Federal Aid	\$200,000				\$200,000
25082	Trans Planning		Regional	\$38,000				\$38,000
			Swap	\$38,000				\$38,000
PA Note: Source of g	rant money is SS4A, \$50,000 of SWAP-STBG dollars	are being used as loc	al match			I		
Grant Application								
35884	DGA-C008(78)XT-08	FHWA Approved	Total		\$3,120,000			\$3,120,000
Boone County	On J AVE, OVER UP RR, S27 T84 R27	9/16/2025	Federal Aid					
	Bridge Replacement		Regional					
			Swap					
			Grant App		\$2,500,000			\$2,500,000

Project ID	Project Number	Approval Level		2025	2026	2027	2028	Totals
Sponsor	Location	Letting Date						
STIP ID	Work Codes							
HBP								
50884	BROS-4865(605)5F-85	FHWA Approved	Total	\$800,000				\$800,000
Story County	On 325TH ST, Over ROCK CREEK OVERFLOW	11/19/2024	Federal Aid	\$800,000				\$800,000
25468	Bridge Replacement-CCS		Regional					
			Swap					
49766	BROS-5110(602)8J-50	FHWA Approved	Total	\$1,500,000				\$1,500,000
Jasper County	In the city of Mingo, On N E ST, Over SMALL	1/22/2025	Federal Aid	\$1,500,000				\$1,500,000
25539	NATURAL STREAM, from E Main St N 0.2 miles S3 T80 R21		Regional					
	Bridge and Approaches-CCS		Swap					
55856	BROS-5405(613)8J-85	FHWA Approved	Total	\$1,500,000				\$1,500,000
Nevada	In the city of Nevada, On 8TH ST, Over W BR		Federal Aid	\$1,500,000				\$1,500,000
25632	INDIAN CREEK, S7 T83 R22		Regional					
	Bridge Replacement		Swap					
47106	BROS-C025(127)8J-25	FHWA Approved	Total	\$600,000				\$600,000
Dallas County	On IVY Place, Over Frog Creek, S16 T81 R28,	10/04/0005	Federal Aid	\$600,000				\$600,000
25589	Spring Valley Township  Bridge New	_	Regional					
			Swap					

Total

Federal Aid

Regional Swap \$900,000

\$900,000

FHWA Approved

2/18/2025

32516

25590

Dallas County

BROS-C025(132)--8J-25

Bridge New-CCS

On B AVE, Over MOSQUITO CREEK, S5 T80 R29

\$900,000 \$900,000

Project ID	Project Number	Approval Level		2025	2026	2027	2028	Totals
Sponsor	Location	Letting Date						
STIP ID	Work Codes							
НВР				'	'	'	'	
47104	BROS-C025(137)8J-25	FHWA Approved	Total	\$400,000				\$400,000
Dallas County	On 365TH ST, Over BEAR CREEK, S32 T78 R28	7/15/2025	Federal Aid	\$400,000				\$400,000
25591	Culvert New		Regional					
			Swap					
32498	BROS-C061(132)5F-61	FHWA Approved	Total	\$625,000				\$625,000
Madison County	On R21, Over BRANCH TO CLANTON CREEK, at	2/18/2025	Federal Aid	\$625,000				\$625,000
25442	S1 T74 R27		Regional					
	Bridge Replacement		Swap					
32507	BROS-C085(162)5F-85	FHWA Approved	Total	\$2,000,000				\$2,000,000
Story County	On 150th St., Over Skunk River, NLINE S31 T85 R23	2/18/2025	Federal Aid	\$2,000,000				\$2,000,000
25466	Bridge Replacement		Regional					
			Swap					
52930	BROS-C085(182)8J-85	FHWA Approved	Total	\$800,000				\$800,000
Story County	On 220TH ST, Over EAST BR INDIAN CREEK, S2	2/18/2025	Federal Aid	\$800,000				\$800,000
25467	T83 R22		Regional					
	Bridge Replacement-CCS		Swap					
51027	BROS-C091(140)8J-91	FHWA Approved	Total	\$800,000				\$800,000
Warren County	On 180TH AVE, Over COTTON CREEK, S36 T74	10/15/2024	Federal Aid	\$800,000				\$800,000
25508	R23		Regional					
	Bridge Replacement-PPCB		Swap					
52964	BROS-C091(142)5F-91	FHWA Approved	Total	\$900,000				\$900,000
Warren County	On 65TH AVE, Over BRANCH SOUTH RIVER, S13	4/15/2025	Federal Aid	\$900,000				\$900,000
25507	T75 R25		Regional					
	Bridge Replacement-PPCB		Swap					
38624	BRS-6040(601)60-08	FHWA Approved	Total	\$975,000				\$975,000
Boone County	On E 18, Over BLUFF CREEK, on NLINE S20 T85N	11/19/2024	Federal Aid	\$780,000				\$780,000
25451	R27W	Reg	Regional					·
	Bridge Replacement		Swap	\$195,000				\$195,000
			Jiiup					

Project ID	Project Number	Approval Level		2025	2026	2027	2028	Totals
Sponsor	Location	Letting Date						
STIP ID	Work Codes							
HBP								
51166	BRS-C050(132)60-50	FHWA Approved	Total	\$3,500,000				\$3,500,000
Jasper County	On F 62, Over NORTH SKUNK RIVER, from E	1/22/2025	Federal Aid	\$2,800,000				\$2,800,000
25538	160th St S W 0.6 miles S12 T78 R17		Regional					
	Bridge Replacement		Swap	\$700,000				\$700,000
55075	BRS-C050(148)60-50	FHWA Approved	Total	\$2,000,000				\$2,000,000
Jasper County	On F 17, Over ROCK CREEK, from E 124th St N W	1/22/2025	Federal Aid	\$1,600,000				\$1,600,000
25540	0.1 miles S17 T81 R17		Regional					
	Bridge and Approaches-PPCB		Swap	\$400,000				\$400,000
20595	BRS-C061(129)60-61	FHWA Approved	Total	\$2,200,000				\$2,200,000
Madison County	On P53, Over NORTH RIVER, S10 T76 R29	4/15/2025	Federal Aid	\$1,712,000				\$1,712,000
25443	Bridge Replacement		Regional					
			Swap	\$248,000				\$248,000
36305	BROS-C025(J-40)8J-25	FHWA Approved	Total		\$600,000			\$600,000
Dallas County	On H Ave., Over Panther Creek, S5 T79 R28, Colfax		Federal Aid		\$595,000			\$595,000
	Township		Regional					
	Bridge Replacement		Swap					
53160	BROS-C063(151)8J-63	FHWA Approved	Total		\$1,250,000			\$1,250,000
Marion County	On 168TH PL, Over North Cedar Creek, SE S27-	10/21/2025	Federal Aid		\$1,250,000			\$1,250,000
	T74N-R19W		Regional					
	Bridge Replacement		Swap					
52965	BROS-C091()5F-91	FHWA Approved	Total		\$900,000			\$900,000
Warren County	On G 48, Over BRANCH COAL CREEK, S8 T75		Federal Aid		\$900,000			\$900,000
	R22		Regional					
	Bridge Replacement-CCS		Swap					
32791	BROS-C091()8J-91	FHWA Approved	Total		\$1,000,000			\$1,000,000
Warren County	On 20TH AVE, Over PAINTER CREEK, S20 T75		Federal Aid		\$1,000,000			\$1,000,000
	R25		Regional					
	Bridge Replacement-PPCB		Swap					

Project ID	Project Number	Approval Level	2025	2026	2027	2028	Totals
Sponsor	Location	Letting Date					
STIP ID	Work Codes						
HRP							

#### HBF

32218	BRS-C050()60-50	FHWA Approved	Total	\$1,100,000		\$1,100,000
Jasper County	On County Road F48, Over Small Stream, from W		Federal Aid	\$880,000		\$880,000
	124th St S NE 0.1 miles S10 T79 R21		Regional			
	Bridge Replacement-CCS		Swap	\$220,000		\$220,000
55007	BRS-C050(150)60-50	FHWA Approved	Total	\$1,600,000		\$1,600,000
Jasper County	On F 62, Over ELK CREEK, from Shawnee Ave E 0.2 miles S10 T78 R18	11/18/2025	Federal Aid	\$1,280,000		\$1,280,000
	Bridge Replacement		Regional	\$320,000		\$320,000
37572	BRS-C061(130)60-61	FHWA Approved	Total	\$2,500,000		\$2,500,000
Madison County	On R 35, Over MIDDLE RIVER, S25 T76 R26	8/19/2025	Federal Aid	\$2,000,000		\$2,000,000
	Bridge Replacement		Regional			
			Swap	\$500,000		\$500,000
45958	BRS-C061(131)60-61	FHWA Approved	Total	\$1,500,000		\$1,500,000
Madison County	On R 35, Over CLANTON CREEK, S12 T75 R26	1/21/2026	Federal Aid	\$1,200,000		\$1,200,000
	Bridge Replacement		Regional			
			Swap	\$170,000		\$170,000
45780	BROS-C085(L22)8J-85	FHWA Approved	Total		\$600,000	\$600,000
Story County	On 710TH AVE, Over MIDDLE MINERVA CREEK, S22 T85 R21		Federal Aid		\$600,000	\$600,000
	Bridge Replacement-CCS		Regional			
	2. age replacement eee		Swap			
52967	BROS-C091()8J-91	FHWA Approved	Total		\$900,000	\$900,000
Warren County	On 140TH AVE, Over BRANCH OTTER CREEK, S8		Federal Aid		\$900,000	\$900,000
	Bridge Replacement-CCS		Regional			
	,		Swap			
52966	BRS-C091()60-91	FHWA Approved	Total		\$1,400,000	\$1,400,000
Warren County	On S 23, Over STONY CREEK, S34 T74 R22		Federal Aid		\$1,120,000	\$1,120,000
	Bridge Replacement-CCS		Regional			
			Swap		\$280,000	\$280,000

Project ID	Project Number	Approval Level		2025	2026	2027	2028	Totals
Sponsor	Location	Letting Date						
STIP ID	Work Codes							
HBP				'	'			
53154	BROS-C061()8J-61	FHWA Approved	Total				\$2,200,000	\$2,200,000
Madison County	On BITTERSWEET AVE, Over MIDDLE RIVER, S7 T75 R29		Federal Aid				\$2,200,000	\$2,200,000
	Bridge Replacement		Regional Swap					
52969	BROS-C091()8J-91	FHWA Approved	Total				\$750,000	\$750,000
Warren County	On GRIMES ST, Over CAVITT CREEK, S11 T76		Federal Aid				\$750,000	\$750,000
	Bridge Replacement-CCS		Regional Swap					
ILL				·				
53161	ILL-C063(T17)92-63	FHWA Approved	Total		\$4,000,000			\$4,000,000
Marion County	On T17, from Hwy 5 to Old Hwy 92		Federal Aid					
	HMA Resurfacing with Milling		Regional					
			Swap					
MISC								
52890	FLAP-C050()6L-50	FHWA Approved	Total		\$1			\$1
Jasper County	On W 129TH ST S, from S 96th Ave W S 1.0 miles to S 102nd Ave W		Federal Aid		\$1			\$1
	S 102nd Ave W Seal Coat		Regional					
	Sear Coal		Swap					
52891	FLAP-C050()7L-50	FHWA Approved	Total		\$1			\$1
Jasper County	On S 102ND AVE W, from W 129th St S E .5 miles to End of Road		Federal Aid		\$1			\$1
	Seal Coat		Regional					
	Coal Coal		Swap					
54897	MISC-USFWD1R11()XX-50	FHWA Approved	Total		\$400,000			\$400,000
U.S. Fish and	Neal Smith NWR: Trail Rehabilitation		Federal Aid		\$400,000			\$400,000
Wildlife Service	Ped/Bike Paving		Regional					
			Swap					

Project ID	Project Number	Approval Level		2025	2026	2027	2028	Totals
Sponsor	Location	Letting Date						
STIP ID	Work Codes							
MISC								
49840	FLAP-C050()7L-50	FHWA Approved	Total			\$1		\$1
Jasper County	On S 88TH AVE W, Over WALNUT CREEK, from		Federal Aid			\$1		\$1
	W 117th St S W 0.2 miles S9 T78 R21	_	Regional					
	Bridge Replacement		Swap					
NHPP				·		<u>'</u>	<u>'</u>	
55705	IMX-035()02-85	FHWA Approved	Total	\$2,400,000				\$2,400,000
Iowa Department of	I 35: 0.5 mi N of Co Rd E29 to 1.5 mi S of Co Rd		Federal Aid	\$2,160,000				\$2,160,000
Transportation	E18 (NB)	_	Regional					
25286	Pave		Swap					
55700	NHSX-141()3H-25	FHWA Approved	Total	\$7,100,000				\$7,100,000
Iowa Department of	IA 141: Granger to IA 44		Federal Aid	\$5,680,000				\$5,680,000
Transportation	Pavement Rehab		Regional					
25207			Swap					
45343	NHSX-141()3H-77	FHWA Approved	Total	\$12,260,775				\$12,260,775
Iowa Department of Transportation	IA 141: NW 121st St Intersection incl Local Rd Connections		Federal Aid	\$9,808,620				\$9,808,620
25424	Grade and Pave, Lighting, Traffic Signs	_	Regional					
25424	Grade and Pave, Lighting, Traffic Signs		Swap					
38156	IM-NHS-035()03-91	FHWA Approved	Total		\$21,309,000			\$21,309,000
Iowa Department of	I 35: N of North River to S of Badger Creek		Federal Aid		\$18,112,650			\$18,112,650
Transportation	Grade and Pave, Traffic Signs		Regional					
			Swap					
55706	IMX-035()02-91	FHWA Approved	Total		\$8,000,000			\$8,000,000
Iowa Department of	I 35: Clarke Co to Clanton Creek Bridge (NB/SB)		Federal Aid		\$7,200,000			\$7,200,000
Transportation	Pave		Regional					
			Swap					

Project ID	Project Number	Approval Level		2025	2026	2027	2028	Totals
Sponsor STIP ID	Location Work Codes	Letting Date						
NHPP								
52514	NHSX-030()3H-85	FHWA Approved	Total		\$19,104,000	\$14,123,000	\$15,490,000	\$48,717,000
Iowa Department of	US 30: 610th Ave Interchange at Nevada		Federal Aid		\$15,283,200	\$11,298,400	\$12,392,000	\$38,973,600
Transportation Pave, (	Pave, Grading, Right of Way		Regional					
			Swap					
55707	IMX-080()02-25	FHWA Approved	Total			\$665,000	\$17,335,000	\$18,000,000
Iowa Department of	I 80: W of US 6/169 to E of US 6/169 Interchange		Federal Aid			\$598,500	\$15,601,500	\$16,200,000
Transportation	Grade and Pave, Bridge New, Traffic Signs		Regional					
			Swap					
55639	NHSX-014()3H-50	FHWA Approved	Total			\$5,098,000		\$5,098,000
Iowa Department of	IA 14: In Newton, N of 4th Ave to N of 23rd Ave		Federal Aid			\$4,078,400		\$4,078,400
Transportation	Pave		Regional					
			Swap					
DOT Note: Will use Y	237	1						
55638	NHSX-014()3H-63	FHWA Approved	Total			\$6,894,000		\$6,894,000
Iowa Department of	IA 14: N of Kermit Dr in Knoxville to Hayes Dr		Federal Aid			\$5,515,200		\$5,515,200
Transportation	Pave		Regional					
			Swap					
54573	NHSX-035()3H-85	FHWA Approved	Total			\$6,900,000	\$11,646,000	\$18,546,000
Iowa Department of	I 35: 0.5 mi N of Co Rd E57/260th St to 0.6 mi N of	The second	Federal Aid			\$5,520,000	\$9,316,800	\$14,836,800
Transportation	US 30		Regional					
	Grade and Pave, Bridge New, Right of Way		Swap					
39367	IM-NHS-035()03-91	FHWA Approved	Total				\$11,199,000	\$11,199,000
Iowa Department of	I 35: N of IA 92 to S of North River (SB)	The second	Federal Aid				\$9,519,150	\$9,519,150
Transportation	Grade and Pave, Traffic Signs		Regional					
			Swap			-		
55734	IMX-080()02-25	FHWA Approved	Total				\$500,000	\$500,000
Iowa Department of	180: Co Rd R16 3.1 mi E of US 169		Federal Aid				\$450,000	\$450,000
Transportation	Pave		Regional					
			Swap					
			Swap					

Project ID	Project Number	Approval Level		2025	2026	2027	2028	Totals
Sponsor STIP ID	Location Work Codes	<b>Letting Date</b>						
NHPP								
55704	IMX-080()02-61	FHWA Approved	Total				\$1,060,000	\$1,060,000
Iowa Department of	I 80: At the Co Rd P48 Interchange		Federal Aid				\$954,000	\$954,000
Transportation	Pave		Regional					
			Swap					
55698	NHSX-014()3H-50	FHWA Approved	Total				\$4,025,000	\$4,025,000
Iowa Department of	IA 14: In Newton, I-80 to 0.25 mi N of 4th Ave		Federal Aid				\$3,220,000	\$3,220,000
Transportation	Pave		Regional					
			Swap					
DOT Note: Will use Y	/237							
55642	NHSX-014()3H-63	FHWA Approved	Total				\$5,947,000	\$5,947,000
Iowa Department of	IA 14: Hayes Dr to N of Co Rd G28		Federal Aid				\$4,757,600	\$4,757,600
Transportation	Pave		Regional					
			Swap					
PRF			-			ı		
48463	BRFN-005()39-63	FHWA Approved	Total	\$2,010,000				\$2,010,000
Iowa Department of	IA 5: White Breast Creek 2.7 mi N of IA 14 (NB)		Federal Aid					
Transportation	Bridge Deck Overlay		Regional					
25284			Swap					
48466	BRFN-316()39-63	FHWA Approved	Total	\$320,000				\$320,000
Iowa Department of	IA 316: NS and BNSF RR 2.5 mi N of IA 5		Federal Aid					
Transportation	Bridge Deck Overlay		Regional					
25285			Swap					
38066	IMN-080()0E-25	FHWA Approved	Total	\$239,000				\$239,000
Iowa Department of	I 80: US 6/169 in De Soto to Co Rd R16		Federal Aid				1	
Transportation	I 80: US 6/169 in De Soto to Co Rd R16 Erosion Control							
			Regional Swap					
Transportation		FHWA Approved	Regional	\$1,559,000				\$1,559,000
Transportation 25205 48411 lowa Department of	Erosion Control	FHWA Approved	Regional Swap	\$1,559,000				\$1,559,000
Transportation 25205 48411	Erosion Control  NHSN-005()2R-63	FHWA Approved	Regional Swap Total	\$1,559,000				\$1,559,000

Project ID	Project Number Location Work Codes	Approval Level		2025	2026	2027	2028	Totals
Sponsor		Letting Date						
STIP ID								
PRF								
54585	NHSN-005()2R-91	FHWA Approved	Total		\$110,000			\$110,000
Iowa Department of	IA 5: Mitigation - South River Bridge		Federal Aid					
Transportation	Wetland Mitigation		Regional					
			Swap					
STBG								
48604	BRF-014()38-63	FHWA Approved	Total	\$12,020,000				\$12,020,000
Iowa Department of	IA 14: Des Moines River 1.2 mi N of Co Rd G40		Federal Aid	\$9,616,000				\$9,616,000
Transportation	Bridge Deck Overlay		Regional					
25202			Swap					
45366	BRF-014()38-63	FHWA Approved	Total	\$3,751,000				\$3,751,000
Iowa Department of	IA 14: Brush Creek 0.2 mi S of Co Rd G28		Federal Aid	\$3,000,800				\$3,000,800
Transportation	Bridge Replacement		Regional					
25203			Swap					
45361	BRF-065()38-91	FHWA Approved	Total	\$4,117,144				\$4,117,144
Iowa Department of	US 65: Otter Creek 1.6 mi S of Co Rd G58		Federal Aid	\$3,293,715				\$3,293,715
Transportation	Bridge Replacement		Regional					
25204			Swap					
55907	RGPL-PA11()ST-91	FHWA Approved	Total	\$48,385				\$48,385
RPA 11	STBG funds for Planning		Federal Aid	\$48,385				\$48,385
25670	Trans Planning		Regional	\$48,385				\$48,385
			Swap					
55908	RGTR-PA11()ST-91	FHWA Approved	Total	\$200,000				\$200,000
RPA 11	Transit Investments for HIRTA - 2 Mobility Manager		Federal Aid	\$160,000				\$160,000
25671	Positions		Regional	\$160,000				\$160,000
	Transit Investments		Swap					
37451	STP-S-C025(133)5E-25	FHWA Approved	Total	\$4,200,000				\$4,200,000
Dallas County	On F31, from R22 E 4.2 miles to Highway 141,	12/16/2025	Federal Aid	\$3,000,000				\$3,000,000
25588	Grant Township		Regional	\$3,000,000				\$3,000,000
	Pavement Rehab		Swap	\$400,000				\$400,000

Project ID	Project Number	Approval Level	2025	2026	2027	2028	Totals
Sponsor	Location	<b>Letting Date</b>					
STIP ID	Work Codes						

38755	STP-S-C050(144)5E-50	FHWA Approved	Total	\$2,500,000		\$2,500,000
Jasper County	On F 48, from IA 117 N E 3.1 miles to Bridge N03	11/19/2024	Federal Aid	\$500,000		\$500,000
25537	(NBIS 30401)		Regional	\$500,000		\$500,000
	HMA Resurfacing with Milling		Swap	\$500,000		\$500,000
55322	STP-S-C063(150)5E-63	FHWA Approved	Total	\$1,600,000		\$1,600,000
Marion County	On S45, from Lucas Co. Line to G76	5/20/2025	Federal Aid	\$1,280,000		\$1,280,000
25453	HMA Resurfacing		Regional	\$1,280,000		\$1,280,000
			Swap			
44690	STP-S-C085(184)5E-85	FHWA Approved	Total	\$750,000		\$750,000
Story County	On E 15, from 0.1 miles west of 570th Ave. E 3.1	2/18/2025	Federal Aid	\$600,000		\$600,000
25465	miles to 600th Ave.	_	Regional	\$600,000		\$600,000
	HMA Resurfacing		Swap			
55897	STP-U-PA11()70-91	FHWA Approved	Total	\$280,000		\$280,000
RPA 11	RPA-11 2025 Pavement Data Collection Opt-In		Federal Aid	\$280,000		\$280,000
25663	Research		Regional	\$280,000		\$280,000
			Swap			
48418	BRF-005()38-91	FHWA Approved	Total		\$5,297,000	\$5,297,000
Iowa Department of	IA 5: South River 0.2 mi N of Co Rd S31 (NB)		Federal Aid		\$4,237,600	\$4,237,600
Transportation	Bridge Replacement		Regional			
			Swap			
52683	BRF-014()38-63	FHWA Approved	Total		\$1,946,000	\$1,946,000
lowa Department of	IA 14: White Breast Creek 2.1 mi S of Co Rd G40		Federal Aid		\$1,556,800	\$1,556,800
Transportation	Bridge Deck Overlay		Regional			
			Swap			
52680	BRF-014()38-63	FHWA Approved	Total		\$746,000	\$746,000
Iowa Department of	IA 14: Teter Creek 0.2 mi S of Co Rd G40		Federal Aid		\$596,800	\$596,800
Transportation	Bridge Deck Overlay		Regional			
			Swap			

Project ID	Project Number	Approval Level	2025	2026	2027	2028	Totals
Sponsor	Location	<b>Letting Date</b>					
STIP ID	Work Codes						

37885	BRF-210()38-08	FHWA Approved	Total	\$5,000,000		\$5,000,000
Iowa Department of	IA 210: Des Moines River 0.3 mi E of Co Rd E62		Federal Aid	\$4,000,000		\$4,000,000
Transportation	Bridge Rehabilitation		Regional			
			Swap			
52711	STP-S-C050()5E-50	FHWA Approved	Total	\$1,200,000		\$1,200,000
Jasper County	On T-38 N, from I 80 W N 1.7 miles to US 6 E		Federal Aid	\$500,000		\$500,000
	HMA Pavement Widening/HMA Resurfacing		Regional	\$500,000		\$500,000
			Swap			
41362	STP-S-C085(E29)5E-85	FHWA Approved	Total	\$2,100,000		\$2,100,000
Story County	On E29, from 0.2 miles west of 570th Ave. E 8.2		Federal Aid	\$1,680,000		\$1,680,000
	miles to 650th Ave.		Regional	\$1,680,000		\$1,680,000
	HMA Resurfacing		Swap			
54547	BRF-065()38-91	FHWA Approved	Total		\$1,415,000	\$1,415,000
Iowa Department of	US 65: Stream 0.2 mi N fo Co Rd G24 (NB)		Federal Aid		\$1,132,000	\$1,132,000
Transportation	Pave		Regional			
			Swap			
54712	BRF-092()38-61	FHWA Approved	Total		\$1,438,000	\$1,438,000
lowa Department of	IA 92: Middle River 2.0 mi W of Co Rd P53		Federal Aid		\$1,150,400	\$1,150,400
Transportation	Bridge Rehabilitation		Regional			
			Swap			
54714	BRF-141()38-25	FHWA Approved	Total		\$2,031,000	\$2,031,000
lowa Department of	IA 141: At the US 169 Interchange (EB/WB)		Federal Aid		\$1,624,800	\$1,624,800
Transportation	Bridge Deck Overlay		Regional			
			Swap			
54529	BRF-169()38-08	FHWA Approved	Total		\$823,000	\$823,000
Iowa Department of	US 169: US 30 Interchange		Federal Aid		\$658,400	\$658,400
Transportation	Bridge Deck Overlay		Regional			
			Swap			

Project ID	Project Number	Approval Level	2025	2026	2027	2028	Totals
Sponsor	Location	<b>Letting Date</b>					
STIP ID	Work Codes						

54530	STP-117()2C-50	FHWA Approved	Total	\$511,000		\$511,000
Iowa Department of	IA 117: At the I-80 Interchange		Federal Aid	\$408,800		\$408,800
Transportation	Bridge Deck Overlay		Regional			
			Swap			
40160	STP-S-C008(xx)7M-08	FHWA Approved	Total	\$500,000		\$500,000
Boone County	On L RD, Over TRIB. OF DES MOINES RIVER,		Federal Aid	\$400,000		\$400,000
	S14 T85 R27		Regional	\$400,000		\$400,000
	Bridge Replacement		Swap			
44674	STP-S-C050()5E-50	FHWA Approved	Total	\$4,000,000		\$4,000,000
Jasper County	On F48 W from Polk County E 5.3 miles to West CL		Federal Aid	\$500,000		\$500,000
	of Colfax		Regional	\$500,000		\$500,000
	HMA Resurfacing with Milling		Swap			
55324	STP-S-C063(T14)5E-63	FHWA Approved	Total	\$2,000,000		\$2,000,000
Marion County	On T14, from Pella Corp. Limit to Jasper Co. Line		Federal Aid	\$1,600,000		\$1,600,000
	HMA Resurfacing with Milling		Regional	\$1,600,000		\$1,600,000
			Swap			
51032	STP-S-C091(141)5E-91	FHWA Approved	Total	\$3,200,000		\$3,200,000
Warren County	On G16, from STATE HIGHWAY 65/69 TO	11/17/2026	Federal Aid	\$2,560,000		\$2,560,000
	CARLISLE CITY LIMITS		Regional	\$2,560,000		\$2,560,000
	HMA Resurfacing		Swap			
55778	BRF-005()38-63	FHWA Approved	Total		\$630,000	\$630,000
Iowa Department of	IA 5: English Creek 1.3 mi S of S Jct IA 92		Federal Aid		\$504,000	\$504,000
Transportation	Pave		Regional			
			Swap			
55731	BRF-006()38-50	FHWA Approved	Total		\$5,620,000	\$5,620,000
Iowa Department of	US 6: North Skunk River 1.3 mi E of IA 224		Federal Aid		\$4,496,000	\$4,496,000
Transportation	Pave		Regional			
			Swap			

Project ID	Project Number	Approval Level		2025	2026	2027	2028	Totals
Sponsor	Location	Letting Date						
STIP ID	Work Codes							
STBG								
55787	BRF-065()38-50	FHWA Approved	Total				\$880,000	\$880,000
lowa Department of	US 65: Indian Creek 0.2 mi S of IA 117 (NB)		Federal Aid				\$704,000	\$704,000
Transportation	Pave		Regional					
			Swap					
55775	BRF-092()38-91	FHWA Approved	Total				\$950,000	\$950,000
Iowa Department of	IA 92: Stream 1.9 mi E of IA 28		Federal Aid				\$760,000	\$760,000
Transportation	Pave		Regional					
			Swap					
45724	STP-S-C008()5E-08	FHWA Approved	Total				\$2,600,000	\$2,600,000
Boone County	On R 27, from 160th St 3 miles to 130th St		Federal Aid				\$2,080,000	\$2,080,000
	PCC Overlay - Unbonded		Regional				\$2,080,000	\$2,080,000
			Swap					
55080	STP-S-C050()5E-50	FHWA Approved	Total				\$2,500,000	\$2,500,000
Jasper County	On F 62, from IA 14 E 3.5 miles to Reasnor CL		Federal Aid				\$500,000	\$500,000
,	HMA Pavement Widening/HMA Resurfacing		Regional				\$500,000	\$500,000
			Swap					
SWAP-HSIP			Owap					
51025	HSIP-SWAP-C025(M-84)FJ-25	DOT Approved	Total	\$1,500,000				\$1,500,000
Dallas County	On P48, from the On/Off Ramps of I-80 Exit 97,	2/18/2025	Federal Aid					, , , , , , , , , , , ,
	north 1.2 miles to the Dexter Corporate Limits		Regional					
	Pavement Rehab/Widen		Swap	\$310,000				\$310,000
SWAP-STBG			Owap					
55902	STBG-SWAP-1840()SG-25	DOT Approved	Total	\$1,449,705				\$1,449,705
Dawson	In the city of Dawson, from approx. 100 ft N of E	DO 1 Approved		Ψ±,449,700				Ψ±,++3,703
Davv3011	Walnut Ave to approx. 400 ft S of E Hoile Avenue		Federal Aid	\$200,000				\$200,000
	Pavement Rehab/Widen		Regional	\$200,000				\$200,000
1			Swap	Ψ230,000				<b>4_00,000</b>

Project ID	Project Number	Approval Level	2025	2026	2027	2028	Totals
Sponsor	Location	<b>Letting Date</b>					
STIP ID	Work Codes						

### SWAP-STBG

55904	STBG-SWAP-3630()SG-85	DOT Approved	Total	\$2,500,000	\$2,500,000
Huxley	In the city of Huxley, On US 69 N approx. 2,000 ft		Federal Aid		
	north of State Hwy 210		Regional	\$75,000	\$75,000
	PCC Pavement - Grade and New		Swap	\$75,000	\$75,000
36930	STBG-SWAP-5947()SG-63	DOT Approved	Total	\$1,850,000	\$1,850,000
Pella	In the city of Pella, Oskaloosa St, from SE 16 to 240		Federal Aid		
	St (Eagle Lane) including the intersection approx. 300 ft		Regional	\$1,850,000	\$1,850,000
	Pavement Rehab		Swap	\$1,850,000	\$1,850,000
55906	STBG-SWAP-7430()SG-85	DOT Approved	Total	\$816,391	\$816,391
Story City	In the city of Story City, On Broad Street from		Federal Aid		
	Lafayette Ave to Elm Ave		Regional	\$75,000	\$75,000
	Pavement Rehab		Swap	\$75,000	\$75,000

#### TAP

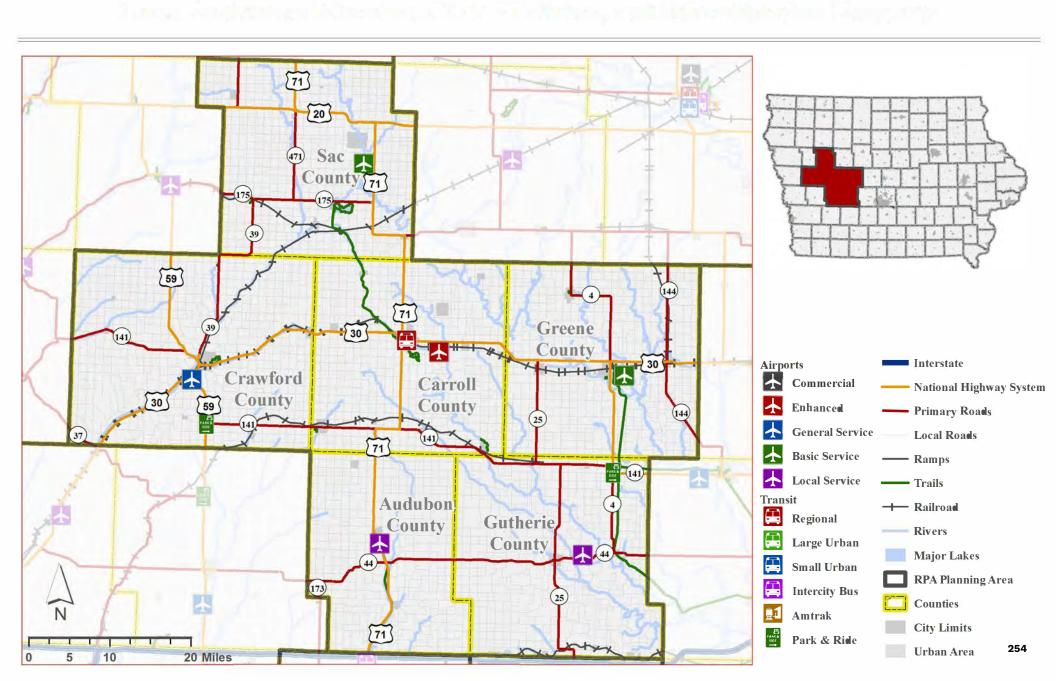
55899	TAP-R-3630()8T-85	FHWA Approved	Total	\$194,606	\$194,606
Huxley	In the city of Huxley, From W Centiennial Dr to		Federal Aid	\$123,270	\$123,270
25665	approx. 415 ft NE of National Dr	_	Regional	\$123,270	\$123,270
	Recreational Trail				
			Swap		
45468	TAP-R-6125()8T-63	FHWA Approved	Total	\$320,000	\$320,000
Pleasantville	In the city of Pleasantville, Trail along the E side of	9/16/2025	Federal Aid	\$150,000	\$150,000
25030	Hwy 5 from Jasper Street N to Shadle Park	_	Regional	\$150,000	\$150,000
	Ped/Bike Grade & amp; Pave				
			Swap		
52762	TAP-R-6675(601)8T-77	FHWA Approved	Total	\$167,700	\$167,700
Runnells	In the city of Runnells, Brown Street Crosswalk from	12/17/2024	Federal Aid	\$117,700	\$117,700
25065	W Maple to E Maple	_	Regional	\$117,700	\$117,700
	Ped/Bike Miscellaneous				
			Swap		

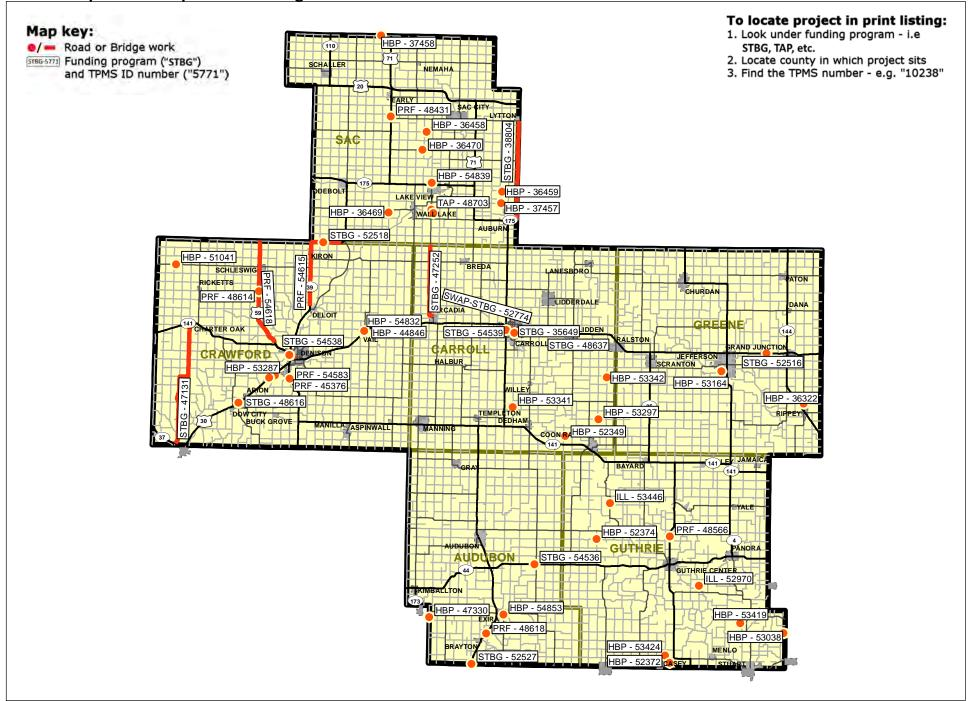
Project ID	Project Number	Approval Level		2025	2026	2027	2028	Totals
Sponsor	Location	<b>Letting Date</b>						
STIP ID	Work Codes							
TAP								
55900	TAP-R-7957()8T-25	FHWA Approved	Total	\$1,024,435				\$1,024,435
Van Meter	In the city of Van Meter, from 360th Street to approx.		Federal Aid	\$676,748				\$676,748
25666	1,300 ft north of Richland Cir		Regional	\$676,748				\$676,748
	Ped/Bike Grade & Pave		Swap					
55901	TAP-U-8497()8I-61	FHWA Approved	Total	\$267,000				\$267,000
Winterset	In the city of Winterset, Winterset Park Trail		Federal Aid	\$180,000				\$180,000
25667	Ped/Bike Grade & amp; Pave		Regional	\$180,000				\$180,000
			Swap					
52758	TAP-U-0035()8I-25	FHWA Approved	Total		\$995,000			\$995,000
Adel	In the city of Adel, Island Park to Kinnick Feller Park		Federal Aid		\$250,000			\$250,000
	and Evans Park to RRVT		Regional		\$250,000			\$250,000
	Ped/Bike Grade & Pave		Swap					
52761	TAP-U-C077()8I-77	FHWA Approved	Total		\$600,000			\$600,000
Polk County	Chichaqua Valley Trail - Skunk River Bridge Repair		Federal Aid		\$250,000			\$250,000
Conservation Board	Ped/Bike Structures		Regional		\$250,000			\$250,000
			Swap					

# **Region XII Council of Governments (RPA 12)**

1009 East Anthony Street, P.O. Box 768, Carroll, IA 51401

Phone: 712-792-9914 | www.region12cog.org





**RPA-12 - Region XII Council of Governments** 

### **RPA 12**

Project ID	Project Number	Approval Level		2025	2026	2027	2028	Totals
Sponsor	Location	<b>Letting Date</b>						
STIP ID	Work Codes							
Grant Application					·			
52972	DGA-C039()XT-39	FHWA Approved	Total	\$9,000,000				\$9,000,000
Guthrie County	On F65, from Hwy 25 E 12 miles to Dallas County		Federal Aid					
25436	Pavement Rehab/Widen		Regional					
			Swap					
			Grant App	\$5,000,000				\$5,000,000
HBP								
53164	BROS-3800(602)5F-37	FHWA Approved	Total	\$3,400,000				\$3,400,000
Greene County	In the city of Jefferson, on South Grimmell Rd., over	7/16/2024	Federal Aid	\$3,400,000				\$3,400,000
25149	the Raccoon River, S18 T83 R30	-	Regional					
	Bridge Replacement		Swap					
54839	BROS-4157(605)5F-81	FHWA Approved	Total	\$800,000				\$800,000
Lake View	In the city of Lake View, On High Street Over	12/16/2025	Federal Aid	\$800,000				\$800,000
25133	Drainage, S29 T87 R36	_	Regional					
	Bridge Replacement		Swap					
54832	BROS-7927(601)8J-24	FHWA Approved	Total	\$1,500,000				\$1,500,000
Vail	In the city of Vail, On 5TH AVE, Over Miller CREEK,	12/16/2025	Federal Aid	\$1,500,000				\$1,500,000
25093	S30 T84 R37	-	Regional					
	Bridge Replacement		Swap					
55868	BROS-8315(601)8J-24	FHWA Approved	Total	\$1,100,000				\$1,100,000
Westside	In the city of Westside, On MAIN ST, Over EAST		Federal Aid	\$1,100,000				\$1,100,000
25643	BOYER RIVER, S24 T84 R37	_	Regional					
	Bridge Replacement		Swap					
52349	BROS-C014(172)8J-14	FHWA Approved	Total	\$150,000				\$150,000
Carroll County	On 320TH ST, Over FIELD STREAM, S30 T82 R33	2/18/2025	Federal Aid	\$150,000				\$150,000
25430	RCB Culvert New - Single Box		Regional					
			Swap					

		7 (pp. 0 1 di. = 0 1 di.			 	 
Sponsor	Location	<b>Letting Date</b>				
STIP ID	Work Codes					
НВР						
53297	BROS-C014(173)8J-14	FHWA Approved	Total	\$275,000		\$275,000
Carroll County	On 300TH ST, Over SMALL, S14 T82 R33	2/18/2025	Federal Aid	\$275,000		\$275,000
25431	RCB Culvert New - Single Box		Regional			
			Swap			
53419	BROS-C039(100)8J-39	FHWA Approved	Total	\$1,500,000		\$1,500,000
Guthrie County	On VICTORY TRL, Over BEAVER CREEK, S6 T78	9/16/2025	Federal Aid	\$1,500,000		\$1,500,000
25434	R30		Regional			
	Bridge Replacement		Swap			
55214	BROS-C039(101)5F-39	FHWA Approved	Total	\$500,000		\$500,000
Guthrie County	On F 24, Over SMALL CREEK, S31 T81 R33	1/21/2026	Federal Aid	\$500,000		\$500,000
25435	Bridge Replacement-CCS		Regional			
			Swap			
36459	BROS-C081(78)5F-81	FHWA Approved	Total	\$3,200,000		\$3,200,000
Sac County	On XAVIER AVE, Over RACCOON RIVER, South of	8/19/2025	Federal Aid	\$3,200,000		\$3,200,000
25471	335th St. S35 T87 R35		Regional			
	Bridge New-PPCB		Swap			
36469	BROS-C081(95)5F-81	FHWA Approved	Total	\$1,000,000		\$1,000,000
Sac County	On M55 (Karr Ave), Over UNNAMED CREEK, South	1/22/2025	Federal Aid	\$1,000,000		\$1,000,000
25472	of D59 (360th St.), NW S15 T86 R37		Regional			
	RCB Culvert New - Twin Box		Swap			
54853	BRS-2452(601)60-05	FHWA Approved	Total	\$1,100,000		\$1,100,000
Exira	In the city of Exira, On EDGERTON ST, Over	5/20/2025	Federal Aid	\$880,000		\$880,000
25132	DRAINAGE, S4 T78 R35		Regional			
	Bridge Replacement		Swap	\$220,000		\$220,000
44846	BRS-7927(602)60-24	FHWA Approved	Total	\$1,800,000		\$1,800,000
Crawford County	On M55, Over East Boyer River, S30 T83 R37	2/18/2025	Federal Aid	\$1,200,000		\$1,200,000
25478	Bridge New-PPCB		Regional			
			Swap	\$300,000		\$300,000

Approval Level

Project ID

**Project Number** 

2025

2026

2027

2028

Totals

Project ID	Project Number	Approval Level		2025	2026	2027	2028	Totals
Sponsor	Location	<b>Letting Date</b>						
STIP ID	Work Codes							
НВР								
53165	BRS-C037(86)60-37	FHWA Approved	Total	\$1,200,000				\$1,200,000
Greene County	On Apple St., over DD 150-86, S31 T84 R32	3/18/2025	Federal Aid	\$960,000				\$960,000
25148	Bridge Replacement		Regional					
			Swap	\$240,000				\$240,000
53320	BRS-C037(86)60-37	FHWA Approved	Total	\$600,000				\$600,000
Carroll County	On APPLE AVE, Over DD 150-86, S31 T84 R32		Federal Aid	\$480,000				\$480,000
25429	Bridge Replacement		Regional					
			Swap	\$120,000				\$120,000
36095	BROS-C005()5F-05	FHWA Approved	Total		\$425,000			\$425,000
Audubon County	On 170th St., Over Creek, on NLINE S10 T80N		Federal Aid		\$425,000			\$425,000
	R35W	_	Regional					
	Bridge Replacement		Swap					
53341	BROS-C014()8J-14	FHWA Approved	Total		\$1,000,000			\$1,000,000
Carroll County	On MAHOGANY AVE, Over BRUSHY FORK CREEK, S6 T82 R34		Federal Aid		\$1,000,000			\$1,000,000
	Bridge Replacement	_	Regional					
			Swap					
52371	BROS-C039()5F-39	FHWA Approved	Total		\$400,000			\$400,000
Guthrie County	On TANK AVE, Over SMALL CREEK, S29 T79 R30	_	Federal Aid		\$400,000			\$400,000
	Bridge Replacement		Regional					
			Swap					
52217	BROS-C039()8J-39	FHWA Approved	Total		\$500,000			\$500,000
Guthrie County	On 240TH ST, Over SEELY CREEK, S13 T79 R33	_	Federal Aid		\$500,000			\$500,000
	Bridge Replacement		Regional					
			Swap					
55215	BROS-C039()8J-39	FHWA Approved	Total		\$650,000			\$650,000
Guthrie County	On LUNA AVE, Over SMALL CREEK, S25 T81 R32		Federal Aid		\$650,000			\$650,000
	Bridge Replacement-CCS		Regional					
			Swap					

Project ID	Project Number	Approval Level	2025	2026	2027	2028	Totals
Sponsor	Location	<b>Letting Date</b>					
STIP ID	Work Codes						

#### HBP

47330	BROS-C005()8J-05	FHWA Approved	Total	\$600,000		\$600,000
Audubon County	On ZINNIA RD, Over ELKHORN CREEK, S6 T78		Federal Aid	\$600,000		\$600,000
	Bridge Replacement		Regional			
	Bridge Replacement		Swap			
52374	BROS-C039()5F-39	FHWA Approved	Total	\$500,000		\$500,000
Guthrie County	On N 54, Over FROST CREEK, S23 T80 R33		Federal Aid	\$500,000		\$500,000
	Bridge Replacement		Regional			
			Swap			
53424	BROS-C039()8J-39	FHWA Approved	Total	\$650,000		\$650,000
Guthrie County	On MAPLE AVE, Over MIDDLE RIVER, S27 T78 R32		Federal Aid	\$650,000		\$650,000
	Bridge Replacement		Regional			
			Swap			
55087	BROS-C081(LE-2828)5F-81	FHWA Approved	Total	\$1,000,000		\$1,000,000
Sac County	On M 55 (Karr Ave), North of 390th St., Over BOYER RIVER, S28 T86 R37		Federal Aid	\$1,000,000		\$1,000,000
	Bridge Replacement-CCS		Regional			
			Swap			
53288	BRS-C024()60-24	FHWA Approved	Total	\$1,000,000		\$1,000,000
Crawford County	On M55 Over MILLER CREEK, West Line S29 T84		Federal Aid	\$800,000		\$800,000
	Bridge Replacement-CCS		Regional			****
	2. ago . topiacomont 000		Swap	\$200,000		\$200,000
55217	BRS-C039()60-39	FHWA Approved	Total	\$1,800,000		\$1,800,000
Guthrie County	On F 65, Over MIDDLE RIVER, S35 T78 R32		Federal Aid	\$1,440,000		\$1,440,000
	Bridge Replacement-PPCB		Regional			
			Swap	\$360,000		\$360,000
53342	BROS-C014()8J-14	FHWA Approved	Total		\$500,000	\$500,000
Carroll County	On ZEPHYR AVE, Over WILLOW CREEK, S23 T83		Federal Aid		\$500,000	\$500,000
	Bridge Replacement		Regional			
	- 3		Swap			

Project ID	Project Number	Approval Level	2025	2026	2027	2028	Totals
Sponsor	Location	<b>Letting Date</b>					
STIP ID	Work Codes						

### HBP

53287	BROS-C024()5F-24	FHWA Approved	Total	\$750,000	\$750,000
Crawford County	On M 24, Over COON CREEK, S21 T83 R39		Federal Aid	\$750,000	\$750,000
	Bridge Replacement - Other		Regional		
			Swap		
55270	BROS-C024()8J-24	FHWA Approved	Total	\$750,000	\$750,000
Crawford County	On VERNON VOSS RD, Over BUFFALO CREEK,		Federal Aid	\$750,000	\$750,000
	S27 T84 R39	_	Regional		
	Bridge New		Swap		
55385	BRS-C039()60-39	FHWA Approved	Total	\$2,000,000	\$2,000,000
Guthrie County	On N 56, Over BRUSHY CREEK, S36 T81 R33		Federal Aid	\$1,600,000	\$1,600,000
	Bridge Replacement-PPCB		Regional		
			Swap	\$400,000	\$400,000
55089	BRS-C081(ED-2210)60-81	FHWA Approved	Total	\$800,000	\$800,000
Sac County	On D 15, Over BOYER CREEK OVERFLOW, S22 T89 R37		Federal Aid	\$640,000	\$640,000
		-	Regional		
	Bridge Replacement-CCS		Swap	\$160,000	\$160,000

### PRF

48566	BRFN-025()39-39	FHWA Approved	Total	\$683,000	\$683,000
Iowa Department of	IA 25: Brushy Creek 3.2 mi N of IA 44		Federal Aid		
Transportation	Bridge Deck Overlay		Regional		
25245			Swap		
48431	BRFN-471()39-81	FHWA Approved	Total	\$196,000	\$196,000
Iowa Department of	IA 471: Ditch 0.2 mi N of Co Rd D36		Federal Aid		
Transportation	Culvert Repair		Regional		
25246			Swap		
48614	NHSN-059()2R-24	FHWA Approved	Total	\$939,000	\$939,000
Iowa Department of	US 59: East Soldier River 2.9 mi S of Co Rd E16		Federal Aid		
Transportation	Culvert Replacement, Right of Way		Regional		
25242			Swap		

Project ID	Project Number	Approval Level	2025	2026	2027	2028	Totals
Sponsor	Location	<b>Letting Date</b>					
STIP ID	Work Codes						

### PRF

55664	NHSN-059()2R-24	FHWA Approved	Total	\$853,000		\$853,000
Iowa Department of	US 59: Crestview Ave in Denison to N Jct IA 141		Federal Aid			
Transportation	Pave		Regional			
25243			Swap			
55665	NHSN-059()2R-24	FHWA Approved	Total	\$70,000		\$70,000
Iowa Department of Transportation	US 59: Mitigation - East Soldier River RCB Culvert Project		Federal Aid			
25244	Wetland Mitigation	-	Regional			
	<u> </u>		Swap			
48618	NHSN-071()2R-05	FHWA Approved	Total	\$1,790,000		\$1,790,000
Iowa Department of	US 71: Stream 1.1 mi N of Co Rd F65		Federal Aid			
Transportation	Bridge Replacement, Right of Way		Regional			
25240			Swap			
55663	NHSN-071()2R-14	FHWA Approved	Total	\$628,000		\$628,000
Iowa Department of Transportation	US 71: 0.2 mi N of 180th St to E Jct IA 175 in Auburn		Federal Aid			
25241	Pave	-	Regional			
20241			Swap			
55666	NHSN-071()2R-05	FHWA Approved	Total		\$128,000	\$128,000
Iowa Department of	US 71: Mitigation - Stream 0.6 mi N of I-80		Federal Aid			
Transportation	Wetland Mitigation		Regional			
			Swap			

35649	RGPL-PA12()ST-14	FHWA Approved	Total	\$100,000	\$100,000	\$100,000	\$100,000	\$400,000
RPA 12	Regional Transportation Planning		Federal Aid	\$80,000	\$80,000	\$80,000	\$80,000	\$320,000
25014	Trans Planning		Regional	\$80,000	\$80,000	\$80,000	\$80,000	\$320,000
			Swap					

Project ID	Project Number	Approval Level		2025	2026	2027	2028	Totals
Sponsor	Location	<b>Letting Date</b>						
STIP ID	Work Codes							
STBG						·		
38804	STP-S-C081(84)5E-81	FHWA Approved	Total	\$16,000,000				\$16,000,000
Sac County	On N28, from IA 175 11.7 miles to Lytton-D36	11/19/2024	Federal Aid	\$2,000,000				\$2,000,000
25470	PCC Pavement - Grade and Replace		Regional	\$2,000,000				\$2,000,000
			Swap					
52516	BRF-030()38-37	FHWA Approved	Total		\$5,000	\$2,576,000		\$2,581,000
Iowa Department of	US 30: Buttrick Creek 2.8 mi W of IA 144		Federal Aid		\$4,000	\$2,060,800		\$2,064,800
Transportation	Bridge Replacement, Right of Way		Regional					
			Swap					
52518	BRF-039()38-24	FHWA Approved	Total		\$2,039,000			\$2,039,000
Iowa Department of	IA 39: East Otter Creek 0.4 mi E of Co Rd M35		Federal Aid		\$1,631,200			\$1,631,200
Transportation	Bridge Replacement, Right of Way		Regional					
			Swap					
52527	BRF-071()38-05	FHWA Approved	Total		\$1,334,000			\$1,334,000
Iowa Department of	US 71: Stream 0.6 mi N of I-80		Federal Aid		\$1,067,200			\$1,067,200
Transportation	Culvert Replacement, Right of Way		Regional					
			Swap					
47131	STP-S-C024()5E-24	FHWA Approved	Total		\$5,250,000			\$5,250,000
Crawford County	On L51, from South Corp limits of Charter Oak S		Federal Aid		\$2,000,000			\$2,000,000
	15 miles to Intersection with Hwy 37	_	Regional		\$2,000,000			\$2,000,000
	HMA Pavement Widening/HMA Resurfacing		Swap		\$500,000			\$500,000
54536	BRF-044()38-05	FHWA Approved	Total			\$1,221,000		\$1,221,000
Iowa Department of	IA 44: David's Creek 0.2 mi W of Co Rd N36		Federal Aid			\$976,800		\$976,800
Transportation	Bridge Deck Overlay		Regional					
			Swap					
54538	BRF-059()38-24	FHWA Approved	Total			\$1,068,000		\$1,068,000
Iowa Department of	US 59: Boyer River 0.1 mi S of IA 39 in Denison		Federal Aid			\$854,400		\$854,400
Transportation	(SB)	_	Regional					
	Bridge Deck Overlay		Swap					

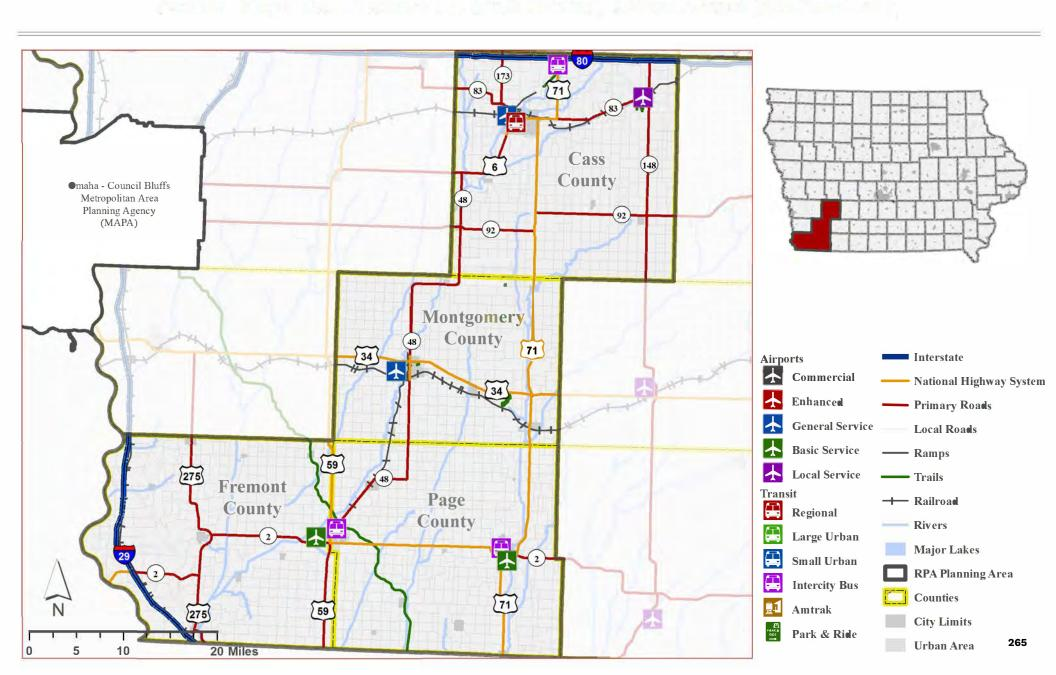
Project ID	Project Number	Approval Level		2025	2026	2027	2028	Totals
Sponsor	Location	<b>Letting Date</b>						
STIP ID	Work Codes							
STBG								
47252	STP-S-C014()5E-14	FHWA Approved	Total			\$4,000,000		\$4,000,000
Carroll County	On Concord Ave, from Tracy Street in Arcadia		Federal Aid			\$1,500,000		\$1,500,000
	north 8.7 miles to Sac County Line	_	Regional			\$1,500,000		\$1,500,000
	HMA Resurfacing with Milling		Swap					
55667	BRF-020()38-81	FHWA Approved	Total				\$640,000	\$640,000
Iowa Department of Transportation	US 20: North Raccoon River 1.0 mi W of Co Rd M54 (EB/WB)		Federal Aid				\$512,000	\$512,000
	Pave	-	Regional					
			Swap					
52517	BRF-030()38-24	FHWA Approved	Total				\$3,815,000	\$3,815,000
Iowa Department of Transportation	US 30: Boyer River 2.7 mi W of US 59		Federal Aid				\$3,052,000	\$3,052,000
Transportation	Bridge New, Right of Way		Regional					
			Swap					
54539	BRF-071()38-14	FHWA Approved	Total				\$2,009,000	\$2,009,000
Iowa Department of Transportation	US 71: UP RR and Local Streets 0.2 mi S of US 30 in Carroll		Federal Aid				\$1,607,200	\$1,607,200
	Bridge Deck Overlay	-	Regional					
			Swap					
DOT Note: Will use Y								
55870	STP-IDOT()2C-14	FHWA Approved	Total				\$6,840,000	\$6,840,000
Iowa Department of Transportation	On Iowa Highway 141, from ECL Manning E 8.4 miles to US 71 North Junction		Federal Aid				\$1,300,000	\$1,300,000
- ranoportation	HMA Pavement - Replace	-	Regional				\$1,300,000	\$1,300,000
	That is a series of the series		Swap					
SWAP-STBG								
54856	STBG-SWAP-1920()SG-24	DOT Approved	Total	\$600,000				\$600,000
Denison	In the city of Denison, On N Main St. and		Federal Aid					
	Broadway, 0.4 miles		Regional	\$480,000				\$480,000
			Swap	\$480,000				\$480,000
55869	STBG-SWAP-2452(602)SG-05	DOT Approved	Total	\$565,000				\$565,000
Exira	In the city of Exira, On E. Washington Street, from	4/15/2025	Federal Aid					
	Carthage St E 0.4 miles to ECL		Regional	\$450,000				\$450,000
	HMA Pavement - Replace		Swap	\$450,000				\$450,000

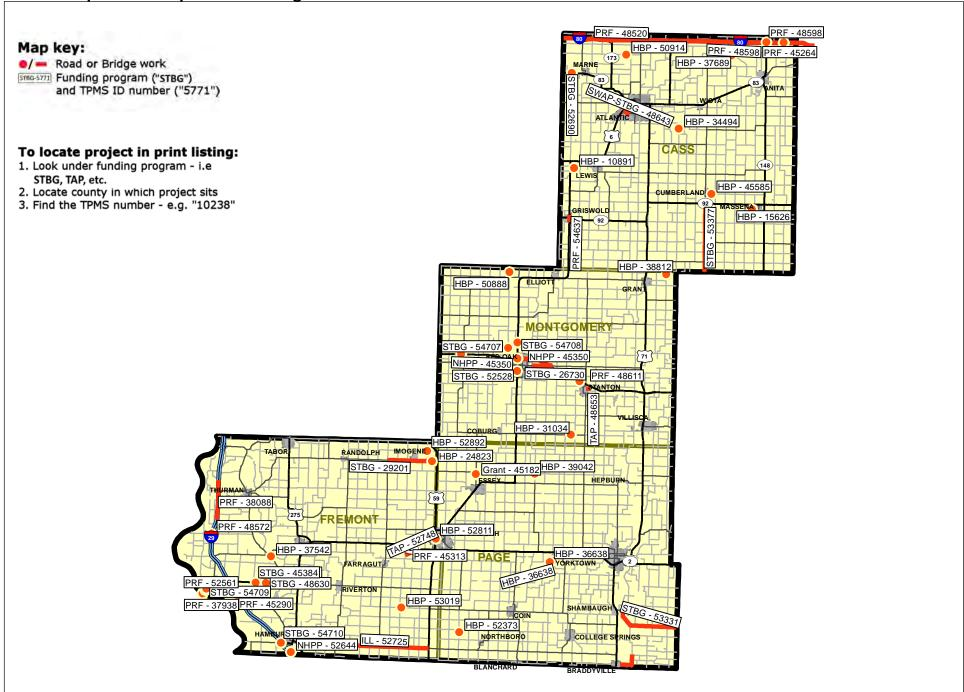
Project ID	Project Number	Approval Level		2025	2026	2027	2028	Totals
Sponsor	Location	<b>Letting Date</b>						
STIP ID	Work Codes							
SWAP-STBG								
52774	STBG-SWAP-1125()SG-14	DOT Approved	Total		\$2,800,000			\$2,800,000
Carroll	In the city of Carroll, On 12TH ST, Over LATERAL		Federal Aid					
	#77 DD #23		Regional		\$800,000			\$800,000
			Swap		\$800,000			\$800,000
TAP				<u>'</u>	'	'		
48703	TAP-U-C081(96)8I-81	FHWA Approved	Total	\$585,000				\$585,000
Sac County	Sauk Rail Trail in Sac County, along Perkins Avenue	2/18/2025	Federal Aid	\$265,000				\$265,000
Conservation Board	and then east along CN railroad tracks		Regional	\$265,000				\$265,000
25052	Ped/Bike Paving		Swap					
55871	TAP-U-C037()8I-37	FHWA Approved	Total				\$4,000,000	\$4,000,000
Greene County	On Raccoon River Valley Trail, from Winkelman's		Federal Aid				\$1,200,000	\$1,200,000
Conservation Board	Switch S to Yale		Regional				\$1,200,000	\$1,200,000
	Ped/Bike Paving		Swap					

# **Southwest Iowa Planning Council (RPA 13)**

### 1501 Southwest 7th Street, Atlantic, IA 50022

Phone: 712-243-4196 | www.swipco.org





**RPA-13 - Southwest Iowa Planning Council** 

### **RPA 13**

Project ID	Project Number	Approval Level		2025	2026	2027	2028	Totals
Sponsor	Location	<b>Letting Date</b>						
STIP ID	Work Codes							
НВР					<u>'</u>		<u>'</u>	
52811	BRM-6965(618)8N-73	FHWA Approved	Total	\$1,200,000				\$1,200,000
Shenandoah	In the city of Shenandoah, On Southwest Road, Over	11/21/2023	Federal Aid	\$1,000,000				\$1,000,000
25120	JOHNSONS RUN, S19 T69 R39		Regional					
	Work Not Assigned		Swap					
55855	BRM-8002(603)8N-69	FHWA Approved	Total	\$1,500,000				\$1,500,000
Villisca	In the city of Villisca, On E THIRD ST, Over MIDDLE		Federal Aid	\$1,200,000				\$1,200,000
25631	NODAWAY, S26 T71 R36		Regional					
	Bridge Replacement		Swap	\$300,000				\$300,000
55854	BROS-1332(607)8J-73	FHWA Approved	Total	\$1,100,000				\$1,100,000
Clarinda	In the city of Clarinda, On N 16TH ST, Over Drainage		Federal Aid	\$1,100,000				\$1,100,000
25630	Bridge Replacement		Regional					
			Swap					
55851	BROS-3052(602)8J-69	FHWA Approved	Total	\$1,500,000				\$1,500,000
Grant	In the city of Grant, On 5TH ST, Over WEST		Federal Aid	\$1,500,000				\$1,500,000
25629	NODAWAY RIVER, S3 T73 R36		Regional					
	Bridge Replacement		Swap					
45585	BROS-C015(81)8J-15	FHWA Approved	Total	\$600,000				\$600,000
Cass County	On Quincy Road, Over Hoyt's Branch, east of	2/18/2025	Federal Aid	\$600,000				\$600,000
25531	Cumberland city limits S27-T75N-R35W		Regional					
	RCB Culvert New - Twin Box		Swap					
34494	BROS-C015(82)5F-15	FHWA Approved	Total	\$650,000				\$650,000
Cass County	On 660th Street over Jim Branch, S19-T76N-R36W	2/18/2025	Federal Aid	\$650,000				\$650,000
25532	Bridge Replacement		Regional					
			Swap					
53019	BROS-C036(95)8J-36	FHWA Approved	Total	\$990,000				\$990,000
Fremont County	On J 52 (270th Street), Over MILL CREEK, S4 T67	7/15/2025	Federal Aid	\$990,000				\$990,000
25161	R40		Regional					
	Bridge Replacement-PPCB		Swap					

Project ID	Project Number	Approval Level		2025	2026	2027	2028	Totals
Sponsor	Location	Letting Date						
STIP ID	Work Codes							
НВР								
55059	BROS-C069()5F-69	FHWA Approved	Total	\$400,000				\$400,000
Montgomery County	On M 59, Over LITTLE TARKIO TRIB, S30 T72 R37		Federal Aid	\$400,000				\$400,000
25151	RCB Culvert New - Single Box		Regional					
			Swap					
24823	BRS-C036(92)60-36	FHWA Approved	Total	\$2,200,000				\$2,200,000
Fremont County	On J18, Over WALNUT CREEK, S13 T70 R40	7/16/2024	Federal Aid	\$1,760,000				\$1,760,000
25656	Bridge Replacement		Regional					
			Swap	\$440,000				\$440,000
38803	BROS-C015()8J-15	FHWA Approved	Total		\$900,000			\$900,000
Cass County	On Keystone Road, Over Creek, on NLINE S28 T76N R34W		Federal Aid		\$900,000			\$900,000
	Bridge Replacement		Regional					
	bridge Replacement		Swap					
55058	BROS-C015(85)8J-15	FHWA Approved	Total		\$900,000			\$900,000
Cass County	On 620th St, Over Rose Creek, from Youngstown Rd N 0.4 miles to Bridge S33 T74 R36	8/19/2025	Federal Aid		\$900,000			\$900,000
	Bridge Replacement		Regional					
			Swap					
52892	BROS-C036((110 ST RCB))8J-36	FHWA Approved	Total		\$1,100,000			\$1,100,000
Fremont County	On 110TH ST and 410TH AVE Intersection, Local Stream, at SE Corner of S2 T70 R40		Federal Aid		\$1,100,000	_		\$1,100,000
	RCB Culvert Replacement - Single Box		Regional					
	The survey as a su		Swap					
45710	BROS-C069()8J-69	FHWA Approved	Total		\$800,000			\$800,000
Montgomery County	On G AVE, Over LOCAL CREEK in Section 17-72-38		Federal Aid		\$800,000			\$800,000
	Bridge Replacement		Regional					
	Bridge Replacement		Swap					
52373	BROS-C073(149)5F-73	FHWA Approved	Total		\$2,000,000			\$2,000,000
Page County	On C Ave (M32), Over WEST TARKIO CREEK, S16 T67 R39	10/21/2025	Federal Aid		\$2,000,000			\$2,000,000
	Bridge Replacement-PPCB		Regional					
	Bridge Neplacement-FFCB		Swap					

Project ID	Project Number	Approval Level		2025	2026	2027	2028	Totals
Sponsor	Location	Letting Date						
STIP ID	Work Codes							
HBP								
37542	BRS-C036()60-36	FHWA Approved	Total		\$1,100,000			\$1,100,000
Fremont County	On L44 (Bluff Road), Over COOPER CREEK, in NE S7 T68 R42		Federal Aid		\$880,000			\$880,000
	Grade and Pave, Bridge New		Regional					
	Grade and Fave, bridge New		Swap		\$220,000			\$220,000
55055	BRS-C069()60-69	FHWA Approved	Total		\$1,800,000			\$1,800,000
Montgomery County	On H 46, Over W NODAWAY, S21 T71 R36	11/18/2025	Federal Aid		\$1,440,000			\$1,440,000
	Bridge Replacement-PPCB		Regional					
			Swap		\$360,000			\$360,000
31034	BRS-C069(62)60-69	FHWA Approved	Total		\$2,000,000			\$2,000,000
Montgomery County	On H54, Over Tarkio Creek in Section 32-71-37	12/21/2027	Federal Aid		\$1,600,000			\$1,600,000
	Bridge Replacement-PPCB		Regional					
			Swap		\$400,000			\$400,000
15626	BROS-C015()5F-15	FHWA Approved	Total			\$900,000		\$900,000
Cass County	On Rockport Rd, 1/4 mile west of the City of Massena S32-T75N-R34W		Federal Aid			\$900,000		\$900,000
	Bridge Replacement		Regional					
	Bridge Replacement		Swap					
37689	BROS-C015()8J-15	FHWA Approved	Total			\$900,000		\$900,000
Cass County	On Crooked Creek Road, Over Troublesome Creek, S12-T77N-R35W		Federal Aid			\$900,000		\$900,000
	Bridge Replacement		Regional					
	Bridge (replacement		Swap					
10891	BROS-C015(76)8J-15	FHWA Approved	Total			\$1,500,000		\$1,500,000
Cass County	On Nishna Valley Road, Over Indian Creek, S8- T75N-R37W	12/16/2025	Federal Aid			\$1,500,000		\$1,500,000
	Bridge Replacement		Regional					
	g		Swap					
55056	BROS-C069()8J-69	FHWA Approved	Total			\$1,500,000		\$1,500,000
Montgomery County	On 210TH ST, Over MINOR DRAINAGE, S33 T72	11/17/2026	Federal Aid			\$1,500,000		\$1,500,000
	R39 Bridge Replacement-PPCB		Regional					
			Swap					

Project ID	Project Number	Approval Level		2025	2026	2027	2028	Totals
Sponsor	Location	<b>Letting Date</b>						
STIP ID	Work Codes							
HBP								
36638	BROS-C073()5F-73	FHWA Approved	Total			\$1,300,000		\$1,300,000
Page County	On M 58, Over SNAKE CREEK		Federal Aid			\$1,300,000		\$1,300,000
	Bridge Replacement, Grading		Regional					
			Swap					
31035	BRS-C069()60-69	FHWA Approved	Total			\$700,000		\$700,000
Montgomery County	On H54, Over Tributary to Tarkio Creek, on NLINE	10/19/2027	Federal Aid			\$560,000		\$560,000
	S33 T71 R37		Regional					
	RCB Culvert New - Twin Box		Swap			\$140,000		\$140,000
50914	BROS-C015(77)8J-15	FHWA Approved	Total				\$900,000	\$900,000
Cass County	Bridge #440 on Chicago Rd over Buck Creek S18 T-77N R-36W	2/18/2031	Federal Aid				\$900,000	\$900,000
	Bridge Replacement-CCS		Regional Swap					
20488	BROS-C069()8J-69	FHWA Approved	Total				\$2,200,000	\$2,200,000
Montgomery County	H46: Over Tarkio Creek S21 T71N R37W		Federal Aid				\$2,200,000	\$2,200,000
	Bridge Replacement		Regional					
			Swap					
55083	BROS-C069()8J-69	FHWA Approved	Total				\$1,750,000	\$1,750,000
Montgomery County	On 242ND ST, Over M NODAWAY RIVER, S14 T71		Federal Aid				\$1,750,000	\$1,750,000
	R36		Regional					
	Bridge Replacement-PPCB		Swap					
45183	BROS-C073()5F-73	FHWA Approved	Total				\$850,000	\$850,000
Page County	On M 32, Over STREAM, S8 T67 R39		Federal Aid				\$850,000	\$850,000
	Bridge Replacement - Other		Regional					
			Swap					
55098	BROS-C073()5F-73	FHWA Approved	Total				\$1,400,000	\$1,400,000
Page County	On 170th Street (J28), Over EAST TARKIO CREEK, S6 T69 R37		Federal Aid				\$1,400,000	\$1,400,000
	Bridge Replacement		Regional					
	2. ago replacement		Swap					

Project ID	Project Number	Approval Level		2025	2026	2027	2028	Totals
Sponsor	Location	<b>Letting Date</b>						
STIP ID	Work Codes							
HBP								
53391	BRS-C015(86)60-15	FHWA Approved	Total				\$2,000,000	\$2,000,000
Cass County	On Olive St. (N16), Over the Nishnabotna River, S33 T-77N R-36W	1/20/2027	Federal Aid				\$1,600,000	\$1,600,000
	Bridge Replacement-PPCB		Regional Swap				\$400,000	\$400,000
29196	BRS-C036()60-36	FHWA Approved	Total				\$3,000,000	\$3,000,000
Fremont County	On M16, Over E NISHNA RIVER, on WLINE S29		Federal Aid				\$2,400,000	\$2,400,000
	Bridge Replacement	_	Regional					
	Bridge Replacement		Swap				\$600,000	\$600,000
NHPP								
52644	IMX-029()02-36	FHWA Approved	Total		\$3,763,000			\$3,763,000
Iowa Department of	I 29: BNSF RR and Main St 0.4 mi N of Missouri		Federal Aid		\$3,386,700			\$3,386,700
Transportation	Bridge Deck Overlay		Regional					
			Swap					
55673	IMX-029()02-36	FHWA Approved	Total				\$8,145,000	\$8,145,000
Iowa Department of	I 29: 0.4 mi S of Co Rd L31 to Mills Co (NB/SB)		Federal Aid				\$7,330,500	\$7,330,500
Transportation	Pave		Regional					
			Swap					
55710	IMX-029()02-36	FHWA Approved	Total				\$4,250,000	\$4,250,000
Iowa Department of	I 29: Missouri State Line to IA 2 (SB)		Federal Aid				\$3,825,000	\$3,825,000
Transportation	Pave		Regional					
			Swap					
55674	IMX-080()02-15	FHWA Approved	Total				\$2,493,000	\$2,493,000
Iowa Department of	I 80: Pottawattamie Co to E of IA 173 (EB)		Federal Aid				\$2,243,700	\$2,243,700
Transportation	Pave		Regional					
			Swap					

Project ID	Project Number	Approval Level	2025	2026	2027	2028	Totals
Sponsor	Location	<b>Letting Date</b>					
STIP ID	Work Codes						

### PRF

37938	BRFN-002()39-36	FHWA Approved	Total	\$21,000	\$21,000	\$21,000	\$21,000	\$84,000
Iowa Department of Transportation	IA 2: Missouri River E of Nebraska City (State Share)		Federal Aid					
25212	Bridge Cleaning		Regional					
			Swap					
48611	BRFN-034()39-69	FHWA Approved	Total	\$568,000				\$568,000
Iowa Department of Transportation	US 34: Tarkio River 0.7 mi W of Co Rd M63		Federal Aid					
25211	Bridge Deck Overlay		Regional					
23211			Swap					
48572	IMN-029()0E-36	FHWA Approved	Total	\$769,000				\$769,000
Iowa Department of	I 29: 200th St 5.4 mi N of IA 2		Federal Aid					
Transportation	Bridge Deck Overlay		Regional					
25208			Swap					
48520	IMN-080()0E-15	FHWA Approved	Total	\$4,787,000				\$4,787,000
lowa Department of Transportation	I 80: Pottawattamie Co to 0.3 mi W of Co Rd G30 (Var Loc)		Federal Aid					
25209	Pavement Rehab		Regional					
			Swap					
39188	IMN-080()0E-15	FHWA Approved	Total	\$1,306,000				\$1,306,000
Iowa Department of Transportation	I 80: 570th St 2.0 mi W of IA 173 (EB/WB)		Federal Aid					
25210	Grade and Pave		Regional		_			
23210			Swap					
55670	STPN-002()2J-36	FHWA Approved	Total	\$50,000				\$50,000
Iowa Department of	IA 2: Sidney ByPass - Flyway Farms Mitigation Site		Federal Aid					
Transportation	Pave		Regional					
25213			Swap					

Project ID	Project Number	Approval Level		2025	2026	2027	2028	Totals
Sponsor	Location	Letting Date						
STIP ID	Work Codes							
PRF					·			
55671	IMN-029()0E-36	FHWA Approved	Total		\$250,000			\$250,000
lowa Department of	I 29: 2.5 mi S of IA 2		Federal Aid					
Transportation	Pave		Regional					
			Swap					
48598	IMN-080()0E-15	FHWA Approved	Total		\$1,523,000			\$1,523,000
lowa Department of	I 80: IA 148 Interchange		Federal Aid					
Transportation	Bridge Rehabilitation		Regional					
			Swap					
55672	IMN-029()0E-36	FHWA Approved	Total				\$2,000,000	\$2,000,000
lowa Department of	I 29: NB Weigh Station 1.4 mi N of IA 2		Federal Aid					
Transportation	Pave		Regional					
			Swap					
STBG					·		·	
48630	BRF-002()38-36	FHWA Approved	Total	\$4,277,798				\$4,277,798
Iowa Department of			Federal Aid	\$3,422,238				\$3,422,238
Transportation	Bridge Replacement-PPCB		Regional					
25662			Swap					
45004								

Transportation		-	i caciai / iia					
· .	Bridge Replacement-PPCB		Regional					
25662			Swap					
45384	BRF-002-1()38-36	FHWA Approved	Total	\$5,220,550				\$5,220,550
Iowa Department of	IA 2: Ditch 2.8 mi E of I-29		Federal Aid	\$4,176,440				\$4,176,440
Transportation	Bridge Replacement-PPCB		Regional					
25660			Swap					
45354	BRF-002-1()38-36	FHWA Approved	Total	\$5,559,820				\$5,559,820
Iowa Department of	IA 2: Ditch 3.1 mi E of I-29		Federal Aid	\$4,447,856				\$4,447,856
Transportation	Bridge Replacement-PPCB		Regional					
25661			Swap					
791	RGPL-PA13(RTP)ST-00	FHWA Approved	Total	\$10,000	\$10,000	\$10,000	\$10,000	\$40,000
RPA 13	SW IA 4/SWIPCO: RPA 13 TRANSPORTATION		Federal Aid	\$8,000	\$8,000	\$8,000	\$8,000	\$32,000
25028	PLANNING	_	Regional	\$8,000	\$8,000	\$8,000	\$8,000	\$32,000
	Trans Planning		Swap					

Project ID	Project Number	Approval Level		2025	2026	2027	2028	Totals
Sponsor	Location	<b>Letting Date</b>						
STIP ID	Work Codes							
STBG				'		'		
55050	STP-S-C036(93)5E-36	FHWA Approved	Total	\$3,500,000				\$3,500,000
Fremont County	On J64(310TH ST), from US Hwy 275 E 3.5 miles	10/21/2025	Federal Aid	\$2,000,000				\$2,000,000
25160	to L68(330TH AVE)	-	Regional	\$2,000,000				\$2,000,000
	PCC Pavement - Grade and Replace		Swap					
52528	BRF-048()38-69	FHWA Approved	Total		\$1,530,000			\$1,530,000
Iowa Department of	IA 48: Red Oak Creek 1.3 mi S of US 34 in Red		Federal Aid		\$1,224,000			\$1,224,000
Transportation	Oak		Regional					
	Culvert Replacement, Wetland Mitigation, Right of Way		Swap					
DOT Note: Will use Y	237							
52690	BRF-083()38-15	FHWA Approved	Total		\$1,705,000			\$1,705,000
Iowa Department of	IA 83: Indian Creek 1.3 mi W of Co Rd M56		Federal Aid		\$1,364,000			\$1,364,000
Transportation	Bridge Rehabilitation		Regional					
			Swap					
53377	STP-S-C015()5E-15	FHWA Approved	Total		\$1,500,000			\$1,500,000
Cass County	On N-28 South of Hwy 92 to the County Line		Federal Aid		\$500,000			\$500,000
	HMA Resurfacing with Milling		Regional		\$500,000			\$500,000
			Swap					
53331	STP-S-C073(150)5E-73	FHWA Approved	Total		\$2,420,000			\$2,420,000
Page County	On 265th St, Teak Ave and 280th St., from Sumac	1/21/2026	Federal Aid		\$1,950,000			\$1,950,000
	Ave to Taylor County Line; 8.6 miles	-	Regional		\$1,950,000			\$1,950,000
	HMA Pavement - New, Base Stabilization		Swap					
54709	BRF-002()38-36	FHWA Approved	Total			\$1,591,000		\$1,591,000
Iowa Department of	IA 2: Missouri River Overflow 0.5 mi E of the		Federal Aid			\$1,272,800		\$1,272,800
Transportation	Missouri River	_	Regional					
	Bridge Deck Overlay		Swap					
54707	BRF-034()38-69	FHWA Approved	Total			\$497,000		\$497,000
Iowa Department of	US 34: Crabapple Creek 3.1 mi E of US 59		Federal Aid			\$397,600		\$397,600
Transportation	Bridge Deck Overlay		Regional					
			Swap					

Project ID	Project Number	Approval Level	2025	2026	2027	2028	Totals
Sponsor	Location	<b>Letting Date</b>					
STIP ID	Work Codes						

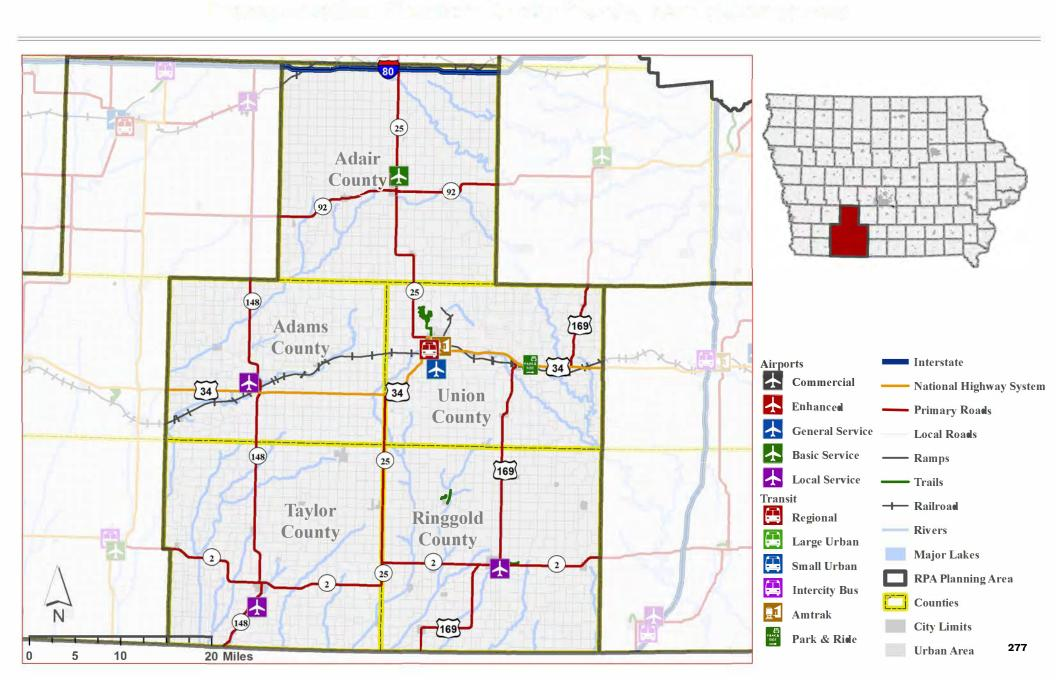
54708	BRF-048()38-69	FHWA Approved	Total	\$1,386,000		\$1,386,000
Iowa Department of	IA 48: East Nishnabotna River 1.7 mi N of US 34		Federal Aid	\$1,108,800		\$1,108,800
Transportation	Bridge Deck Overlay		Regional			
			Swap			
55711	STP-002()2C-36	FHWA Approved	Total	\$8,000,000		\$8,000,000
Iowa Department of Transportation	IA 2: 0.1 mi E of 342nd Ave to East Nishnabotna River		Federal Aid	\$6,400,000		\$6,400,000
	Pave		Regional Swap			
54710	STP-333()2C-36	FHWA Approved	Total	\$1,445,000		\$1,445,000
Iowa Department of	IA 333: IA 333 over I-29		Federal Aid	\$1,156,000		\$1,156,000
Transportation	Bridge Deck Overlay		Regional			
			Swap			
29201	STP-S-C036()5E-36	FHWA Approved	Total	\$2,000,000		\$2,000,000
Fremont County	On J18, from M16 East 4.0 Miles to 410th Ave		Federal Aid	\$1,600,000		\$1,600,000
	HMA Pavement - Grade and New, HMA		Regional	\$1,600,000		\$1,600,000
	Resurfacing/Cold-in-Place Recycling		Swap			
55600	BRF-002()38-36	FHWA Approved	Total		\$12,998,000	\$12,998,000
Iowa Department of Transportation	IA 2: W Nishnabotna River Overflow 1.1 mi E of E Jct US 275		Federal Aid		\$10,398,400	\$10,398,400
	Bridge New, Right of Way		Regional Swap			
55715	BRF-002()38-36	FHWA Approved	Total		\$880,000	\$880,000
Iowa Department of Transportation	IA 2: W Nishnabotna River Overflow 1.8 mi W of Co Rd L68		Federal Aid		\$704,000	\$704,000
	Pave		Regional Swap			
55597	BRF-002()38-36	FHWA Approved	Total		\$6,818,000	\$6,818,000
Iowa Department of	IA 2: W Nishnabotna River 1.7 mi E of E Jct US 275		Federal Aid		\$5,454,400	\$5,454,400
Transportation	Bridge New, Right of Way		Regional			
			Swap			

Project ID	Project Number	Approval Level		2025	2026	2027	2028	Totals
Sponsor	Location	Letting Date						
STIP ID	Work Codes	_						
STBG				'	'			
55669	BRF-006()38-15	FHWA Approved	Total				\$3,750,000	\$3,750,000
Iowa Department of	US 6: Turkey Creek 3.7 mi E of IA 48		Federal Aid				\$3,000,000	\$3,000,000
Transportation	Pave		Regional					
			Swap					
55771	BRF-048()38-69	FHWA Approved	Total				\$570,000	\$570,000
Iowa Department of	IA 48: Nishnabotna River Overflow 2.0 mi S of Co		Federal Aid				\$456,000	\$456,000
Transportation	Rd H14	-	Regional					
	Pave		Swap					
SWAP-HSIP			'		'		'	
55493	HSIP-SWAP-C073(151)FJ-73	DOT Approved	Total	\$140,000				\$140,000
Page County	Three bridges on J 64, west of M48	1/22/2025	Federal Aid					
	Guardrail, Barrier Rail		Regional					
			Swap	\$140,000				\$140,000
SWAP-STBG				·			·	
48643	STBG-SWAP-0285(620)SG-15	DOT Approved	Total	\$1,376,627				\$1,376,627
Atlantic	In the city of Atlantic, On West 22nd St. from 7th St.	3/18/2025	Federal Aid					
	to Palm Street., from West E .77 miles		Regional	\$1,068,821				\$1,068,821
			Swap	\$1,068,821				\$1,068,821
TAP		'		'	'		-	
52748	TAP-R-2515()8T-36	FHWA Approved	Total	\$612,000				\$612,000
Farragut	In the city of Farragut, On 390TH AVE, Over		Federal Aid	\$125,000				\$125,000
25064	FISHER CREEK, from 390th Ave NE 1.5 miles to Highway 2		Regional	\$125,000				\$125,000
	Alternate Paved Sidewalk/Trail Types	-	Swap					

# **ATURA Transportation Planning Affiliation (RPA 14)**

101 East Montgomery Street, Creston, IA 50801

Phone: 641-782-8491 | www.sicog.org

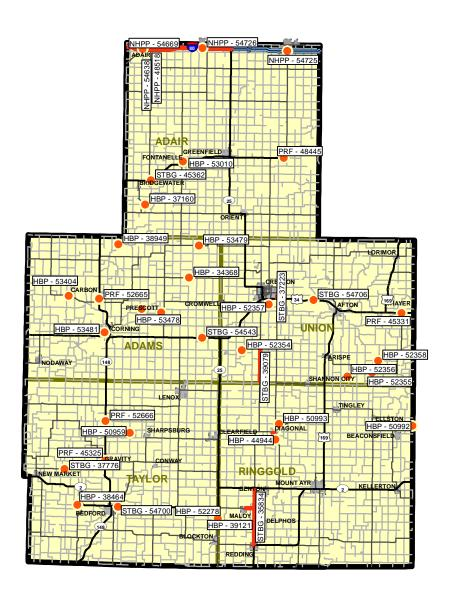




Road or Bridge work
 Funding program ("STBG")
 and TPMS ID number ("5771")

#### To locate project in print listing:

- Look under funding program i.e STBG, TAP, etc.
- 2. Locate county in which project sits
- 3. Find the TPMS number e.g. "10238"



### **RPA 14**

Project ID	Project Number	Approval Level		2025	2026	2027	2028	Totals
Sponsor	Location	Letting Date						
STIP ID	Work Codes	_						
Grant Applicatior	1			·	·	<u>'</u>		
55223	DGA-C039()XT-39	FHWA Approved	Total	\$150,001				\$150,001
Adair County	On F65, from S. Madison St. E to intersection with		Federal Aid					
25146	350th St.		Regional					
	Pavement Rehab/Widen		Swap					
			Grant App	\$1				\$1
HBP								
55239	BROS-1590(605)8J-02	FHWA Approved	Total	\$1,500,000				\$1,500,000
Adams County	In the city of Corning, On 4TH ST, Over STREAM, S3	9/16/2025	Federal Aid	\$1,500,000				\$1,500,000
25543	T71 R34		Regional					
	Bridge Replacement		Swap					
53010	BROS-2647(601)8J-01	FHWA Approved	Total	\$1,000,000				\$1,000,000
Fontanelle	In the city of Fontanelle, On 3rd, Over ABANDON		Federal Aid	\$1,000,000				\$1,000,000
25074	RR, S17 T75 R32		Regional					
	Work Not Assigned		Swap					
53494	BROS-6232(601)8J-02	FHWA Approved	Total	\$1,000,000				\$1,000,000
Adams County	In the city of Prescott, On 2ND ST, Over DREY'S		Federal Aid	\$1,000,000				\$1,000,000
25542	DITCH, \$23 T72 R33		Regional					
	Bridge Replacement		Swap					
37160	BROS-C001()8J-01	FHWA Approved	Total	\$1,500,000				\$1,500,000
Adair County	On 300th St, Over West Fork of Nodaway River, on		Federal Aid	\$1,500,000				\$1,500,000
25145	NLINE S16 T74 R33		Regional					
	Bridge Replacement		Swap					
50959	BROS-C087(73)8J-87	FHWA Approved	Total	\$540,000				\$540,000
Taylor County	On NAPLES AVE, Over CREEK, S6 T69 R33	6/17/2025	Federal Aid	\$540,000				\$540,000
25529	Bridge Replacement		Regional					
			Swap					

Project ID	Project Number	Approval Level		2025	2026	2027	2028	Totals
Sponsor	Location	Letting Date						
STIP ID	Work Codes							
НВР								
50960	BROS-C087(74)8J-87	FHWA Approved	Total	\$540,000				\$540,000
Taylor County	On 265TH ST, Over DAUGHERTY CREEK, S28 T68	6/17/2025	Federal Aid	\$540,000				\$540,000
25530	R34		Regional					
	Bridge Replacement		Swap					
52354	BROS-C088(67)5F-88	FHWA Approved	Total	\$1,200,000				\$1,200,000
Union County	On H 45, Over MIDDLE PLATTE RIVER, S9 T71 R31	2/18/2025	Federal Aid	\$1,200,000				\$1,200,000
25533	Bridge Replacement		Regional					
			Swap					
53404	BRS-1087(601)60-02	FHWA Approved	Total	\$2,000,000				\$2,000,000
Adams County	In the city of Carbon, On B ST, Over MIDDLE		Federal Aid	\$1,200,000				\$1,200,000
25541	NODAWAY RIVER, S12 T72 R35		Regional					
	Bridge Replacement		Swap	\$300,000				\$300,000
50993	BRS-C080(87)60-80	FHWA Approved	Total	\$1,375,000				\$1,375,000
Ringgold County	On J23, Over Mapleleaf Pathway, S32 T70 R30	4/15/2025	Federal Aid	\$1,100,000				\$1,100,000
25200	Bridge Removal, Culvert New		Regional	\$300,000				\$300,000
			Swap	\$200,000				\$200,000
50992	BRS-C080(88)60-80	FHWA Approved	Total	\$900,000				\$900,000
Ringgold County	On J20, Over Small Stream, S36 T70 R28	2/18/2025	Federal Aid	\$720,000				\$720,000
25199	Bridge and Approaches-CCS		Regional					
		I .	_	_				

Swap

Total

Federal Aid

Federal Aid

Regional Swap

Regional

Swap

Total

FHWA Approved

FHWA Approved

5/20/2025

52355

25534

53478

Union County

Adams County

BRS-C088(66)--60-88

Bridge Replacement

BROS-C002()--5F-02

Bridge Replacement

On 265TH ST, Over SAND CREEK, S30 T71 R28

On H 33, Over BROWN BRANCH, S21 T72 R33

\$180,000

\$900,000

\$720,000

\$180,000

\$800,000

\$800,000

\$180,000

\$900,000

\$720,000

\$180,000

\$800,000

\$800,000

Sponsor STIP ID	Location Work Codes	Letting Date		_0_0			_0_0	Totalo
HBP								
38949	BROS-C002()8J-02	FHWA Approved	Total		\$340,000			\$340,000
Adams County	On 110th Street, Over STREAM along NLINE S12 T73N R34W		Federal Aid		\$340,000			\$340,000
	Bridge Replacement		Regional Swap					
55094	BROS-C087(75)8J-87	FHWA Approved	Total		\$1,100,000			\$1,100,000
Taylor County	On 300TH ST, Over EAST 102 RIVER, S16 T67 R34	11/18/2025	Federal Aid		\$1,100,000			\$1,100,000
	Bridge Replacement-PPCB		Regional					
			Swap					
52357	BROS-C088()5F-88	FHWA Approved	Total		\$800,000			\$800,000
Union County	On CHERRY ST RD, Over SMALL STREAM, S18 T72 R30		Federal Aid		\$800,000			\$800,000
	Bridge Replacement		Regional					
	Bridge Replacement		Swap					
52358	BROS-C088()8J-88	FHWA Approved	Total		\$1,400,000			\$1,400,000
Union County	On 250TH ST, Over TWELVE MILE CREEK, S20 T71 R28		Federal Aid		\$1,400,000			\$1,400,000
	Bridge Replacement		Regional Swap					
38464	BROS-C087()8J-87	FHWA Approved	Total			\$495,000		\$495,000
Taylor County	On 260th St, Over STREAM, in NE S25 T68N R35W		Federal Aid			\$495,000		\$495,000
	Bridge Replacement		Regional					
			Swap					
52356	BROS-C088()5F-88	FHWA Approved	Total			\$800,000		\$800,000
Union County	On 270TH ST, Over STREAM, S27 T71 R29		Federal Aid			\$800,000		\$800,000
	Bridge Replacement		Regional					
			Swap					
			_					

Total

Federal Aid

Regional Swap 2025

2026

2027

\$800,000

\$800,000

2028

Totals

Approval Level

FHWA Approved

Project ID

55509

Union County

**Project Number** 

BROS-C088()--8J-88

Bridge Replacement

On 260TH ST, Over STREAM, S22 T71 R30

\$800,000

\$800,000

Project ID	Project Number	Approval Level		2025	2026	2027	2028	Totals
Sponsor	Location Work Codes	<b>Letting Date</b>						
STIP ID								
HBP								
53479	BRS-C002()60-02	FHWA Approved	Total			\$1,000,000		\$1,000,000
Adams County	On H 20, Over SHANGHAI CREEK, S3 T73 R32		Federal Aid			\$800,000		\$800,000
	Bridge Replacement		Regional					
			Swap			\$200,000		\$200,000
44944	BRS-C080()60-80	FHWA Approved	Total			\$2,180,000		\$2,180,000
Ringgold County	On P33, Over W.FK GRAND RIVER, S6 T69 R30		Federal Aid			\$1,744,000		\$1,744,000
	Bridge and Approaches-PPCB		Regional					
			Swap			\$436,000		\$436,000
55404	BROS-C087()8J-87	FHWA Approved	Total				\$1,200,000	\$1,200,000
Taylor County	On 175TH ST, Over CREEK, S7 T69 R34		Federal Aid				\$1,200,000	\$1,200,000
	Bridge Replacement		Regional					
			Swap					
53495	BRS-C002()60-02	FHWA Approved	Total				\$800,000	\$800,000
Adams County	On N 28, Over SHOW CREEK, S11 T72 R35		Federal Aid				\$640,000	\$640,000
	Bridge Replacement		Regional					
			Swap				\$160,000	\$160,000
34578	BRS-C080()60-80	FHWA Approved	Total				\$2,340,000	\$2,340,000
Ringgold County	On J55, Over W FORK GRAND RIVER, S15 T67		Federal Aid				\$1,872,000	\$1,872,000
	R31		Regional					
	Bridge and Approaches-PPCB		Swap				\$468,000	\$468,000
NHPP				<u> </u>				
48518	IMX-080()02-01	FHWA Approved	Total	\$9,073,000				\$9,073,000
lowa Department of	I 80: Cass Co to IA 25 (WB)		Federal Aid	\$8,165,700				\$8,165,700
Transportation	Pavement Rehab		Regional					
25345			Swap					
54726	IMX-080()02-01	FHWA Approved	Total			\$2,455,000		\$2,455,000
Iowa Department of	I 80: Antique Country Dr 3.5 mi W of IA 25 (EB/WB)	- FP: 3.3	Federal Aid			\$2,209,500		\$2,209,500
Transportation	Bridge Rehabilitation		Regional					
			Swap					

Project ID	Project Number Location	Approval Level		2025	2026	2027	2028	Totals
Sponsor		<b>Letting Date</b>						
STIP ID	Work Codes							
NHPP						<u>'</u>		
54669	IMX-080()02-01	FHWA Approved	Total			\$1,853,000		\$1,853,000
Iowa Department of	I 80: At the Co Rd G30 Interchange		Federal Aid			\$1,667,700		\$1,667,700
Transportation	Bridge Rehabilitation		Regional					
			Swap					
54725	IMX-080()02-01	FHWA Approved	Total			\$1,625,000		\$1,625,000
Iowa Department of	I 80: At the Co Rd P28 Interchange		Federal Aid			\$1,462,500		\$1,462,500
Transportation	Bridge Rehabilitation		Regional					
			Swap					
PRF					<u> </u>	·	·	
48445	BRFN-092()39-01	FHWA Approved	Total	\$614,000				\$614,000
Iowa Department of	IA 92: Grand River 1.0 mi W of Co Rd P28		Federal Aid					
Transportation	Bridge Deck Overlay		Regional					
25344			Swap					
52666	BRFN-148()39-87	FHWA Approved	Total		\$1,020,000			\$1,020,000
Iowa Department of	IA 148: Middle Branch W 102 River 2.0 mi S of Co		Federal Aid					
Transportation	Rd J20		Regional					
	Bridge Rehabilitation		Swap					
55726	STPN-092()2J-01	FHWA Approved	Total		\$150,000			\$150,000
Iowa Department of	IA 92: 0.7 mi E of Bridgewater Rd		Federal Aid					
Transportation	Pave		Regional					
			Swap					
52665	BRFN-148()39-02	FHWA Approved	Total			\$445,000		\$445,000
Iowa Department of	IA 148: Branch E Nodaway River 0.4 mi N of Co Rd		Federal Aid					
Transportation	N28		Regional					
	Bridge Deck Overlay		Swap					

Project ID Sponsor STIP ID	Project Number  Location  Work Codes	Approval Level		2025	2026	2027	2028	Totals
		Letting Date						
PRF								
55725	BRFN-034()39-88	FHWA Approved	Total				\$380,000	\$380,000
Iowa Department of	US 34: BNSF RR 3.3 mi E of E Jct IA 25		Federal Aid					
Transportation	Pave		Regional					
			Swap					
STBG								
19871	RGPL-PA14()ST-00	FHWA Approved	Total	\$59,000	\$94,000	\$94,000	\$94,000	\$341,000
RPA 14	RPA 14: Transportation Planning ATURA RPA 14		Federal Aid		\$35,000	\$35,000	\$35,000	\$105,000
25016	Trans Planning		Regional		\$35,000	\$35,000	\$35,000	\$105,000
			Swap					
55722	STP-025()2C-80	FHWA Approved	Total	\$4,801,000				\$4,801,000
Iowa Department of	IA 25: S Jct Co Rd J13 to US 34		Federal Aid	\$3,840,800				\$3,840,800
Transportation	Pave		Regional					
25347			Swap					
55723	STP-148()2C-87	FHWA Approved	Total	\$12,304,000				\$12,304,000
Iowa Department of	IA 148: NCL Bedford to US 34		Federal Aid	\$9,843,200				\$9,843,200
Transportation	Pave		Regional					
25346			Swap					
55724	STP-169()2C-88	FHWA Approved	Total	\$6,065,000				\$6,065,000
Iowa Department of	US 169: US 34 to Madison County		Federal Aid	\$4,852,000				\$4,852,000
Transportation	Pave		Regional					
25348			Swap					
35834	STP-S-C080(89)5E-80	FHWA Approved	Total	\$6,500,000				\$6,500,000
Ringgold County	On P27, from HWY 169 to HWY 2; and On J43,	3/18/2025	Federal Aid	\$4,000,000				\$4,000,000
25198	from P27 to Maloy	_	Regional	\$4,000,000				\$4,000,000
	HMA Resurfacing with Milling, Culvert Extension		Swap					
55860	STP-U-PA14()70-00	FHWA Approved	Total	\$88,505				\$88,505
RPA 14	Opt-In for CY 2025 Pavement Condition Data		Federal Aid	\$88,505				\$88,505
25636	Collection		Regional	\$88,505				\$88,505
	Work Not Assigned		Swap					

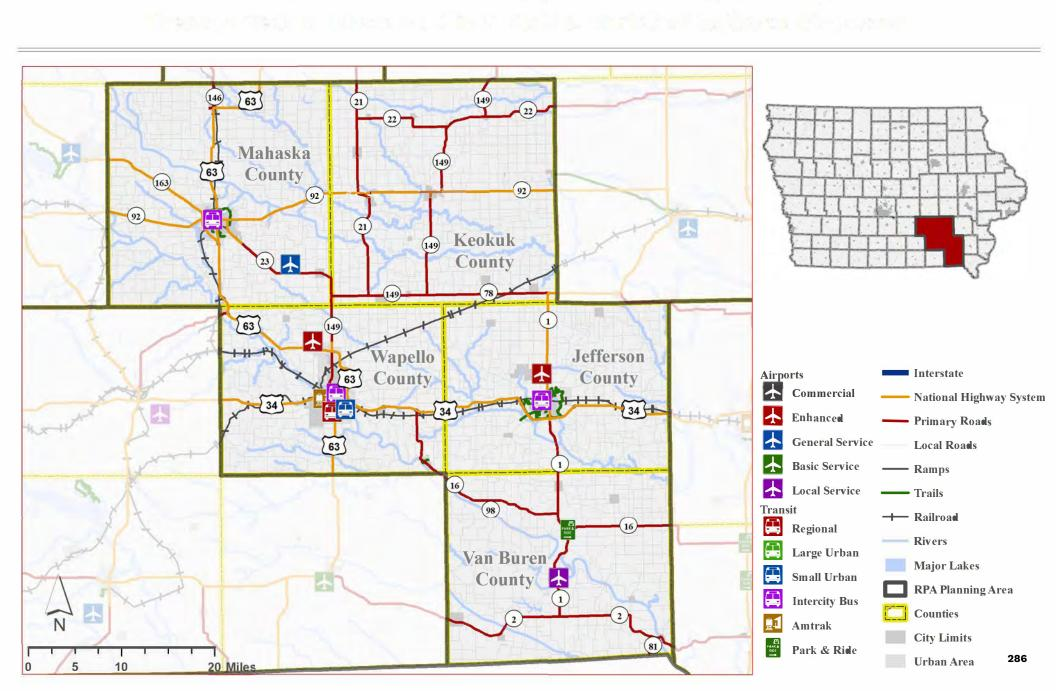
Project ID	Project Number	Approval Level	2025	2026	2027	2028	Totals
Sponsor	Location	<b>Letting Date</b>					
STIP ID	Work Codes						

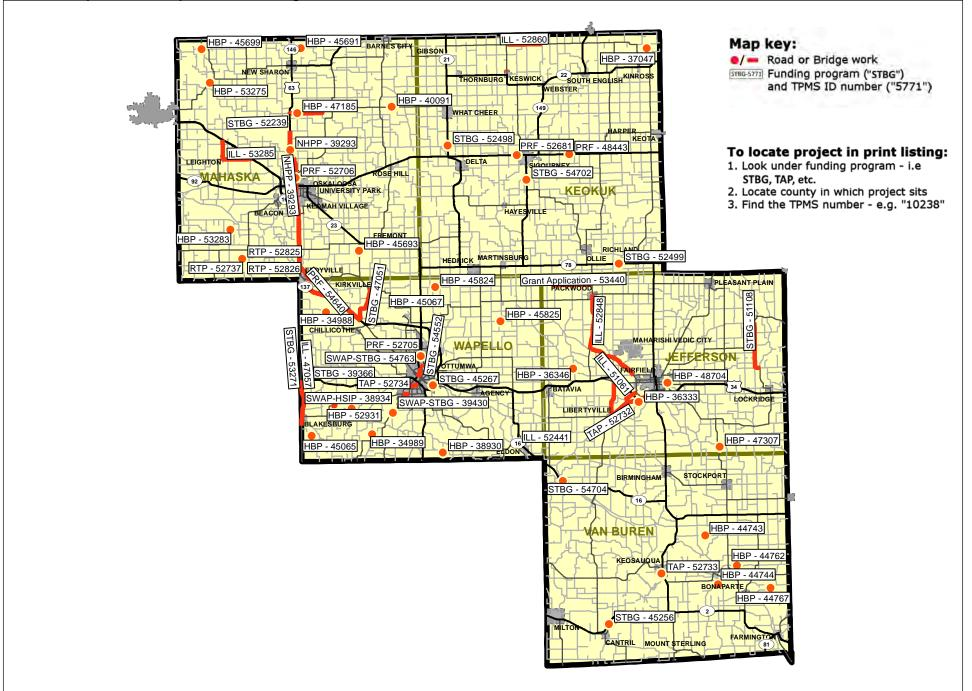
45362	BRF-092()38-01	FHWA Approved	Total		\$3,036,000			\$3,036,000
Iowa Department of	IA 92: W Fork Nodaway River 1.6 mi E of Co Rd		Federal Aid	:	\$2,428,800			\$2,428,800
Transportation	N51		Regional					
	Bridge Replacement		Swap					
54700	BRF-002()38-87	FHWA Approved	Total			\$1,041,000		\$1,041,000
Iowa Department of	IA 2: East 102 River just E of Co Rd N44		Federal Aid			\$832,800		\$832,800
Transportation	Pave		Regional					
			Swap					
54543	BRF-034()38-02	FHWA Approved	Total			\$1,184,000		\$1,184,000
Iowa Department of	US 34: Metz Creek 2.3 mi. W of W Jct. IA 25		Federal Aid			\$947,200		\$947,200
Transportation	Bridge Replacement, Right of Way		Regional					
			Swap					
54706	BRF-034()38-88	FHWA Approved	Total			\$1,098,000		\$1,098,000
Iowa Department of	US 34: Twelve Mile Creek 3.2 mi W of W Jct US 169		Federal Aid			\$878,400		\$878,400
Transportation	Pave		Regional					
			Swap					
55727	BRF-025()38-88	FHWA Approved	Total				\$880,000	\$880,000
Iowa Department of	IA 25: Branch Platte River 3.4 mi S of US 34		Federal Aid				\$704,000	\$704,000
Transportation	Pave		Regional					
			Swap					
55728	BRF-034()38-88	FHWA Approved	Total				\$630,000	\$630,000
Iowa Department of	US 34: Abandoned RR 1.7 mi W of E Jct US 169		Federal Aid				\$504,000	\$504,000
Transportation	Pave		Regional					
			Swap					
55729	BRF-034()38-88	FHWA Approved	Total				\$820,000	\$820,000
Iowa Department of	US 34: Grand River 1.2 mi W of E Jct US 169		Federal Aid				\$656,000	\$656,000
Transportation	Pave		Regional					
			Swap					

# **Area 15 Regional Planning Commission (RPA 15)**

224 East Second Street, P.O. Box 1110, Ottumwa, IA 52501

Phone: 641-684-6551 | www.area15rpc.com





## **RPA 15**

Project ID	Project Number	Approval Level		2025	2026	2027	2028	Totals
Sponsor	Location	<b>Letting Date</b>						
STIP ID	Work Codes							
Earmark								
51061	HDP-C051(89)6B-51	FHWA Approved	Total	\$4,880,000				\$4,880,000
Jefferson County	On Libertyville Road, from East of Key Blvd SW 4.5	7/15/2025	Federal Aid	\$3,900,000				\$3,900,000
25469	miles to V64		Regional	\$1,400,000				\$1,400,000
	HMA Pavement Widening/HMA Resurfacing, Patching, Milled Rumble Strips, Subdrains		Swap					. ,

#### HBP

DOT Note: 2024 HIP CDS, DEMO ID: IA263

45699	BROS-C062()5F-62	FHWA Approved	Total	\$800,000	\$800,000
Mahaska County	On G 15, Over BUCKLEY CREEK(MIDDLE BR), S9		Federal Aid	\$800,000	\$800,000
25604	T77 R17		Regional		
	Bridge Replacement		Swap		
44762	BROS-C089(102)8J-89	FHWA Approved	Total	\$425,000	\$425,000
Van Buren County	On 210TH ST, Over TRIB COATES CREEK	1/17/2024	Federal Aid	\$425,000	\$425,000
25452	Bridge Replacement		Regional		
			Swap		
34989	BROS-C090(107)8J-90	FHWA Approved	Total	\$1,200,000	\$1,200,000
Wapello County	On 180th Ave, Over Little Soap Creek, NE S19 T71	2/18/2025	Federal Aid	\$1,200,000	\$1,200,000
25567	R14		Regional		
	Bridge Replacement		Swap		
45824	BROS-C090(111)8J-90	FHWA Approved	Total	\$800,000	\$800,000
Wapello County	On 180TH ST, Over SPRING CREEK, S8 T73 R13	4/15/2025	Federal Aid	\$800,000	\$800,000
25569	Bridge Replacement		Regional		
			Swap		
45065	BROS-C090(112)8J-90	FHWA Approved	Total	\$600,000	\$600,000
Wapello County	On 240TH AVE, Over Unnamed tributary to Little Soap	4/15/2025	Federal Aid	\$600,000	\$600,000
25568	Creek, S19 T71 R15		Regional		
	Bridge Replacement		Swap		

Project ID	Project Number	Approval Level		2025	2026	2027	2028	Totals
Sponsor	Location	Letting Date						
STIP ID	Work Codes							
HBP								
45693	BRS-C062(108)60-62	FHWA Approved	Total	\$800,000				\$800,000

45693	BRS-C062(108)60-62	FHWA Approved	Total	\$800,000			\$800,000
Mahaska County	On T 67, Over CEDAR CREEK, S24 T74 R15	10/21/2025	Federal Aid	\$640,000			\$640,000
25603	Bridge Replacement		Regional				
			Swap	\$160,000			\$160,000
45691	BROS-C062()8J-62	FHWA Approved	Total		\$1,000,000		\$1,000,000
Mahaska County	On G 13, Over N SKUNK RIVER, S7 T77 R15		Federal Aid		\$1,000,000		\$1,000,000
	Bridge Replacement		Regional				
			Swap				
44767	BROS-C089()8J-89	FHWA Approved	Total		\$600,000		\$600,000
Van Buren County	On 235TH RD, Over REEDS CREEK, S11 T68 R08		Federal Aid		\$600,000		\$600,000
	Bridge Replacement		Regional				
			Swap				
38930	BROS-C090()8J-90	FHWA Approved	Total		\$600,000		\$600,000
Wapello County	On 110TH AVE, Over LITTLE SOAP CREEK, S33		Federal Aid		\$600,000		\$600,000
	T71N R13W		Regional				
	Bridge Replacement		Swap				
45067	BROS-C090()8J-90	FHWA Approved	Total		\$800,000		\$800,000
Wapello County	On RICHLAND RD, Over MENNEIKA CREEK, S17 T73 R14		Federal Aid		\$800,000		 \$800,000
	Bridge Replacement		Regional Swap				
37047	BROS-C054()8J-54	FHWA Approved	Total			\$1,000,000	\$1,000,000
Keokuk County	On 328TH AVE, Over SOUTH FORK ENGLISH RIVER, S11 T77 R10		Federal Aid			\$1,000,000	\$1,000,000
	Bridge Replacement		Regional Swap				
53283	BROS-C062()8J-62	FHWA Approved	Total			\$800,000	\$800,000
Mahaska County	On G 59, Over S COAL CREEK, S12 T74 R17		Federal Aid			\$800,000	\$800,000
	Bridge Replacement		Regional				
			Swap				

Project ID	Project Number	Approval Level	2025	2026	2027	2028	Totals
Sponsor	Location	<b>Letting Date</b>					
STIP ID	Work Codes						

#### HBP

44743	BROS-C089()8J-89	FHWA Approved	Total	\$750,000		\$750,000
Van Buren County	On 180th St, approximately 1/2 mile east of Peach		Federal Aid	\$750,000		\$750,000
	Ave, east 1/2 mile over unnamed stream and Coppers creek		Regional			
	Bridge Replacement		Swap			
44744	BROS-C089(103)8J-89	FHWA Approved	Total	\$600,000		\$600,000
Van Buren County	On ROBIN AVE, Over Bear Creek, S01 T68 R09	2/17/2026	Federal Aid	\$600,000		\$600,000
	Bridge Replacement		Regional			
			Swap			
45825	BROS-C090()8J-90	FHWA Approved	Total	\$700,000		\$700,000
Wapello County	On V 41 (145TH ST), Over WOLF CREEK, S29 T73		Federal Aid	\$700,000		\$700,000
	R12	-	Regional			
	Bridge Replacement		Swap			
52931	BROS-C090()8J-90	FHWA Approved	Total	\$650,000		\$650,000
Wapello County	On 200TH AVE, Over VILLAGE CR, S1 T71 R15		Federal Aid	\$650,000		\$650,000
	Bridge Replacement-CCS		Regional			
			Swap			
53275	BRS-C062()60-62	FHWA Approved	Total	\$1,000,000		\$1,000,000
Mahaska County	On G 5T, Over BUCKLEY CREEK, S27 T77 R17		Federal Aid	\$800,000		\$800,000
	Bridge Replacement-CCS		Regional			
			Swap	\$200,000		\$200,000
53276	BROS-C062()5F-62	FHWA Approved	Total		\$500,000	\$500,000
Mahaska County	On T 31, Over N COAL CREEK, S17 T74 R17		Federal Aid		\$500,000	\$500,000
	Bridge Replacement		Regional			
			Swap			
53278	BROS-C062()8J-62	FHWA Approved	Total		\$800,000	\$800,000
Mahaska County	On N PARK AVE, Over SPRING CREEK, S17 T75		Federal Aid		\$800,000	\$800,000
	R15	-	Regional			
	Bridge Replacement		Swap			

E040E	DD00 0000() FF 00	ELDA/A Annuncia d				0000 000	<b>#</b>
НВР							
STIP ID	Work Codes						
Sponsor	Location	Letting Date					
Project ID	Project Number	Approval Level	2025	2026	2027	2028	Totals

53125	BROS-C089()5F-89	FHWA Approved	Total	/	\$800,000	\$800,000
Van Buren County	On 205TH RD, Over CHEQUEST CREEK, S20 T69		Federal Aid		\$800,000	\$800,000
			Regional			
	Bridge Replacement		Swap			
53126	BROS-C089()8J-89	FHWA Approved	Total		\$700,000	\$700,000
Van Buren County	On QUILL RD, Over BIG INDIAN CREEK, S1 T67		Federal Aid		\$700,000	\$700,000
			Regional			
	Bridge Replacement		Swap			
52442	BROS-C090()8J-90	FHWA Approved	Total		\$600,000	\$600,000
Wapello County	On 182ND ST, Over UNNAMED CREEK, S5 T73		Federal Aid		\$600,000	\$600,000
	R15		Regional			
	Bridge Replacement		Swap			
38929	BRS-C090()60-90	FHWA Approved	Total		\$500,000	\$500,000
Wapello County	On H 17, Over COMPETINE CREEK, S15 T73 R12		Federal Aid		\$400,000	\$400,000
	Bridge Replacement		Regional			
			Swap		\$100,000	\$100,000
52443	BRS-C090()60-90	FHWA Approved	Total		\$625,000	\$625,000
Wapello County	On V 5H, Over BRANCH CEDAR CREEK, S21 T73		Federal Aid		\$500,000	\$500,000
			Regional			
	Bridge Replacement		Swap		\$125,000	\$125,000

## ILL

52860	ILL-C054()92-54	FHWA Approved	Total	\$2,500,000		\$2,500,000
Keokuk County	On G13 From V44 East to 225th Avenue		Federal Aid			
25506			Regional			 
			Swap			
47195	ILL-C062()92-62	FHWA Approved	Total	\$2,500,000		\$2,500,000
Mahaska County	ON G29 FROM HWY 63 WEST TO HICKORY AVE.		Federal Aid			
25602	PCC Overlay		Regional			
			Swap			

Project ID	Project Number	Approval Level		2025	2026	2027	2028	Totals
Sponsor	Location	Letting Date						
STIP ID	Work Codes							
ILL						·	<u>'</u>	
53440	ILL-C051(96)92-51	FHWA Approved	Total		\$3,125,000			\$3,125,000
Jefferson County	On 110th Street, from V63 W 3.9 miles	7/15/2025	Federal Aid					
	HMA Pavement - Full Depth Reclamation		Regional					
			Swap					
55163	ILL-C089()92-89	FHWA Approved	Total		\$2,000,000			\$2,000,000
Van Buren County	On Jersey Ave from Hwy 2 to S Lake Sugema		Federal Aid					
	Parking Lot and Lacey Trl from N Lake Sugema Parking Lot to Lacey State Park		Regional					
	PCC Pavement - Replace		Swap					
53285	ILL-C062()92-62	FHWA Approved	Total			\$3,000,000		\$3,000,000
Mahaska County	beginning at G39 and Highway 163 west to Eaton		Federal Aid					
	Ave then north on Eaton Ave to the intersection of state Hwy 163		Regional					
	PCC Overlay - Unbonded		Swap					
NHPP		ı	-	l	l l	l		
39293	NHSX-063()3H-62	FHWA Approved	Total	\$41,700,000	\$3,239,000	\$22,240,000	\$199,000	\$67,378,000
Iowa Department of	US 63: NW Bypass of Oskaloosa		Federal Aid	\$33,360,000	\$2,591,200	\$17,792,000	\$159,200	\$53,902,400
Transportation	Pave, Bridge New, Grading		Regional					
25378			Swap					
PRF		I	J					
48443	BRFN-092()39-54	FHWA Approved	Total	\$712,000				\$712,000
Iowa Department of	IA 92: German Creek 3.0 mi E of E Jct IA 149		Federal Aid					
Transportation	Bridge Deck Overlay		Regional					
25379			Swap					
52706	NHSN-063()2R-62	FHWA Approved	Total	\$480,000				\$480,000
Iowa Department of	US 63: Mitigation for NW Oskaloosa Bypass		Federal Aid					<u>, , , , , , , , , , , , , , , , , , , </u>
Transportation	Wetland Mitigation		Regional					
25377			Swap					

Project ID	Project Number	Approval Level	2025	2026	2027	2028	Totals
Sponsor	Location	<b>Letting Date</b>					
STIP ID	Work Codes						

### PRF

52705	STPN-149()2J-90	FHWA Approved	Total	\$160,000			\$160,000
Iowa Department of	IA 149: Approx 0.24 mi S of N Court St in Ottumwa		Federal Aid				
Transportation	Pave		Regional				
25380							
			Swap				
52681	BRFN-092()39-54	FHWA Approved	Total		\$531,000		\$531,000
Iowa Department of	IA 92: Rock Creek 0.4 mi W of Co Rd V45		Federal Aid				
Transportation	Bridge Deck Overlay		Regional				
			Swap				

### RTP

52737	NRT-C062(097)9G-62	FHWA Approved	Total	\$408,200	\$408,200
Iowa Department of	Bluff Creek OHV Park, 1625 325th Street, S19 T74	9/19/2023	Federal Aid	\$326,560	\$326,560
Natural Resources	R16		Regional		
25614	Bridge Replacement		Swap		
52825	NRT-C062(104)9G-62	FHWA Approved	Total	\$138,500	\$138,500
Iowa Department of Natural Resources	Bluff Creek OHV Park, 1625 325th Street S19 T74	9/19/2023	Federal Aid	\$110,800	\$110,800
	-		Regional		
25613	Buildings		Swap		
52826	NRT-C062(105)9G-62	FHWA Approved	Total	\$237,270	\$237,270
Iowa Department of Natural Resources	Bluff Creek OHV Park, parking lot construction. 1625		Federal Aid	\$189,816	\$189,816
			Regional		
25615	Grade and Pave		Swap		

Project ID	Project Number	Approval Level		2025	2026	2027	2028	Totals
Sponsor	Location	<b>Letting Date</b>						
STIP ID	Work Codes							
STBG								
881	RGPL-PA15(RTP)ST-00	FHWA Approved	Total	\$43,750				\$43,750
RPA 15	RPA 15: RPA 15 TRANSPORTATION PLANNING		Federal Aid	\$35,000				\$35,000
25017	Trans Planning		Regional	\$35,000				\$35,000
			Swap					
55845	RGTR-PA15()ST-00	FHWA Approved	Total	\$200,000				\$200,000
RPA 15	Purchase a expansion light duty bus that can		Federal Aid	\$160,000				\$160,000
25608	accomodate 14-20 passengers and 2-3 wheelchairs	_	Regional	\$160,000				\$160,000
	Transit Investments		Swap					
PA Note: Transit TPM	/S project number 11560.	I	-			ı		
55689	STP-016()2C-89	FHWA Approved	Total	\$3,629,000				\$3,629,000
Iowa Department of	IA 16: W of Co Rd V64 to IA 1		Federal Aid	\$2,903,200				\$2,903,200
Transportation	Pave		Regional					
25382			Swap					
55688	STP-149()2C-54	FHWA Approved	Total	\$6,113,000				\$6,113,000
Iowa Department of	IA 149: IA 78 to 0.25 mi S of W Kelly St in Sigourney		Federal Aid	\$4,890,400				\$4,890,400
Transportation	Pavement Rehab		Regional					
25381			Swap					
47056	STP-S-C090()5E-68	FHWA Approved	Total	\$425,000				\$425,000
Wapello County	On T61, from HWY 137 S 1 miles to 170th Street		Federal Aid	\$340,000				\$340,000
25565	PCC Pavement - Miscellaneous		Regional	\$340,000				\$340,000
			Swap					
PA Note: Proiect also	includes \$425,000 contribution from Monroe County (RF	 PA 17) on TPMS ID 45	•					
47051	STP-S-C090()5E-90	FHWA Approved	Total	\$1,500,000				\$1,500,000
Wapello County	On T67 (Kirkville Road), from Hwy 63 N 3.7 miles to		Federal Aid	\$1,200,000				\$1,200,000
25564	North City Limits		Regional	\$1,200,000				\$1,200,000
	HMA Resurfacing/Cold-in-Place Recycling		Swap					

Project ID	Project Number	Approval Level		2025	2026	2027	2028	Totals
Sponsor	Location	<b>Letting Date</b>						
STIP ID	Work Codes	_						
STBG		·						
53271	STP-S-C090()5E-90	FHWA Approved	Total	\$1,500,000				\$1,500,000
Wapello County	On T61 (Monroe Wapello Rd), from Blakesburg		Federal Aid	\$1,200,000				\$1,200,000
25566	North Corporate Limits N 3.6 miles to HWY 34	_	Regional	\$1,200,000				\$1,200,000
	HMA Resurfacing/Cold-in-Place Recycling		Swap					
PA Note: Project also	includes \$250,000 contribution from Monroe County (	RPA 17) on TPMS ID	55491.					
52498	BRF-021()38-54	FHWA Approved	Total		\$5,767,000			\$5,767,000
Iowa Department of	IA 21: Cedar Creek 1.1 mi N of IA 92		Federal Aid		\$4,613,600			\$4,613,600
Transportation	Bridge Replacement, Right of Way		Regional					
			Swap					
52510	BRF-063()38-90	FHWA Approved	Total		\$1,179,000			\$1,179,000
Iowa Department of Transportation	US 63: Abandoned RR 4.8 mi N of Co Rd J15 (Bridge Removal)		Federal Aid		\$943,200			\$943,200
	Grade and Pave, Right of Way		Regional Swap					
52499	BRF-078()38-54	FHWA Approved	Total		\$1,930,000			\$1,930,000
Iowa Department of	IA 78: Stream 3.4 mi W of IA 1		Federal Aid		\$1,544,000			\$1,544,000
Transportation	Bridge Replacement, Right of Way	_	Regional					
			Swap					
52239	STP-S-C062()5E-62	FHWA Approved	Total		\$1,950,000			\$1,950,000
Mahaska County	On G 29, from US63 E 4.8 miles to Oxford Ave.	_	Federal Aid		\$1,560,000			\$1,560,000
	HMA Resurfacing with Milling		Regional		\$1,560,000			\$1,560,000
			Swap					
54704	BRF-016()38-89	FHWA Approved	Total			\$590,000		\$590,000
Iowa Department of	IA 16: Stump Creek 3.3 mi W of Co Rd V64		Federal Aid			\$472,000		\$472,000
Transportation	Pave		Regional					
			Swap					
54702	BRF-149()38-54	FHWA Approved	Total			\$1,487,000		\$1,487,000
Iowa Department of	IA 149: North Skunk River 2.5 mi S of W Jct IA 92		Federal Aid			\$1,189,600		\$1,189,600
Transportation	Bridge Deck Overlay		Regional					
			Swap					

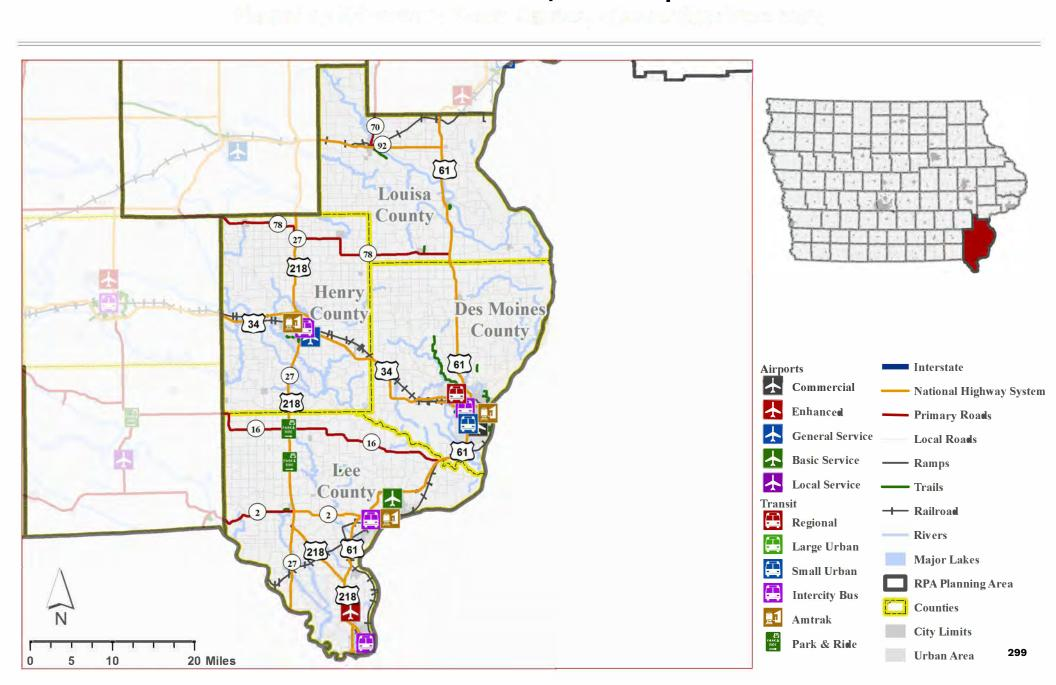
Project ID	Project Number	Approval Level		2025	2026	2027	2028	Totals
Sponsor	Location	Letting Date						
STIP ID	Work Codes							
STBG				·				
54552	STP-149()2C-90	FHWA Approved	Total			\$5,634,000		\$5,634,000
Iowa Department of Transportation	IA 149: Des Moines River Bridge to W Woodland Ave in Ottumwa		Federal Aid			\$4,507,200		\$4,507,200
Transportation	Grade and Pave		Regional					
	Grade and Pave		Swap					
DOT Note: Will use Y	237					·	·	
55763	BRF-034()38-90	FHWA Approved	Total				\$5,000,000	\$5,000,000
Iowa Department of Transportation	US 34: Bear Creek and ICE RR 4.2 mi W of Co Rd H35		Federal Aid				\$4,000,000	\$4,000,000
Transportation	Pave		Regional					
	rave		Swap					
55761	BRF-063()38-90	FHWA Approved	Total				\$640,000	\$640,000
Iowa Department of	US 63: Fudge Creek 4.3 mi S of IA 137 (NB/SB)		Federal Aid				\$512,000	\$512,000
Transportation	Pave		Regional					
			Swap					
55649	BRF-078()38-54	FHWA Approved	Total				\$950,000	\$950,000
Iowa Department of	IA 78: Stream 3.9 mi E of IA 149		Federal Aid				\$760,000	\$760,000
Transportation	Pave		Regional					
			Swap					
55760	BRF-149()38-54	FHWA Approved	Total				\$750,000	\$750,000
Iowa Department of	IA 149: S Fork English River 1.3 mi N of IA 22		Federal Aid				\$600,000	\$600,000
Transportation	Pave		Regional					
			Swap					
55648	BRF-149()38-90	FHWA Approved	Total				\$8,140,000	\$8,140,000
Iowa Department of	IA 149: DME RR 3.9 mi N of US 34 (NB/SB)		Federal Aid				\$6,512,000	\$6,512,000
Transportation	Pave		Regional					
			Swap					
55475	STP-S-C089()5E-89	FHWA Approved	Total				\$2,125,000	\$2,125,000
Van Buren County	On W20 from HWY2 to J56 & J56 to Nova Ave	PP 3 3 2	Federal Aid				\$1,700,000	\$1,700,000
	HMA Resurfacing with Hot In-Place Recycling		Regional				\$1,700,000	\$1,700,000
			Swap					
			Junp					

Project ID	Project Number	Approval Level		2025	2026	2027	2028	Totals
Sponsor	Location	<b>Letting Date</b>						
STIP ID	Work Codes							
SWAP-HSIP								
47053	HSIP-SWAP-C090()FJ-90	DOT Approved	Total	\$1,200,000				\$1,200,000
Wapello County	On 87th Street, from T61 E 9.7 miles to HWY 34		Federal Aid					
	Culvert Repair, Shoulder Grading		Regional					
			Swap	\$1,200,000				\$1,200,000
SWAP-STBG								
52731	STBG-SWAP-3960(601)SG-54	DOT Approved	Total	\$449,615				\$449,615
Keswick	In the city of Keswick, On IRONS ST, from NCL S	2/18/2025	Federal Aid					
	0.15 miles		Regional	\$400,000				\$400,000
	PCC Pavement - Replace		Swap	\$400,000				\$400,000
39430	STBG-SWAP-5825(650)SG-90	DOT Approved	Total	\$3,039,605				\$3,039,605
Ottumwa	In the city of Ottumwa, On Mary Street, from Ferry Street West 0.70 to Shaul Avenue	1/22/2025	Federal Aid					
	Grade and Pave		Regional	\$2,897,831				\$2,897,831
	Grade and Pave		Swap	\$2,897,831				\$2,897,831
54763	STBG-SWAP-5825()SG-90	DOT Approved	Total			\$3,204,950		\$3,204,950
Ottumwa	In the city of Ottumwa, On N Court Street, from Park		Federal Aid					
	Avenue N 0.4 miles to Vogel Avenue PCC Pavement - Replace, Recreational Trail		Regional			\$2,563,960		\$2,563,960
	PCC Pavement - Replace, Recreational Trail		Swap			\$2,563,960		\$2,563,960
TAP								
52733	TAP-R-3950(602)8T-89	FHWA Approved	Total	\$596,050				\$596,050
Keosauqua	In the city of Keosauqua, On FRONT ST, from Van	2/18/2025	Federal Aid	\$318,000				\$318,000
25061	Buren St NE to Lucas St		Regional	\$318,000				\$318,000
	Miscellaneous		Swap					
55849	TAP-R-C089()8T-89	FHWA Approved	Total	\$2,039,500				\$2,039,500
Van Buren County	Bentonsport pedestrian bridge rehabilitation, over Des Moines River		Federal Aid	\$1,612,000				\$1,612,000
Conservation Board			Regional					
25627	Ped/Bike Structures		Swap					

Project ID	Project Number	Approval Level		2025	2026	2027	2028	Totals
Sponsor	Location	<b>Letting Date</b>						
STIP ID	Work Codes							
TAP								
52734	TAP-U-5825()8I-90	FHWA Approved	Total	\$841,005				\$841,005
Ottumwa	In the city of Ottumwa, On Ferry St, Richmond Av		Federal Aid	\$528,964				\$528,964
25062	and Church St		Regional	\$528,964				\$528,964
	Ped/Bike Grade & Drave		Swap					
52732	TAP-U-C051()8I-51	FHWA Approved	Total		\$720,000			\$720,000
Jefferson County	On Cedar View Trail, from 32nd Street SW 1.2 miles		Federal Aid		\$318,000			\$318,000
Conservation Board	to 223rd St		Regional		\$318,000			\$318,000
	Ped/Bike Paving		Swap					

# **Southeast Iowa Regional Planning Commission (RPA 16)**

211 North Gear Avenue, Suite 100, West Burlington, IA 52655 Phone: 319-753-5107 | www.seirpc.com



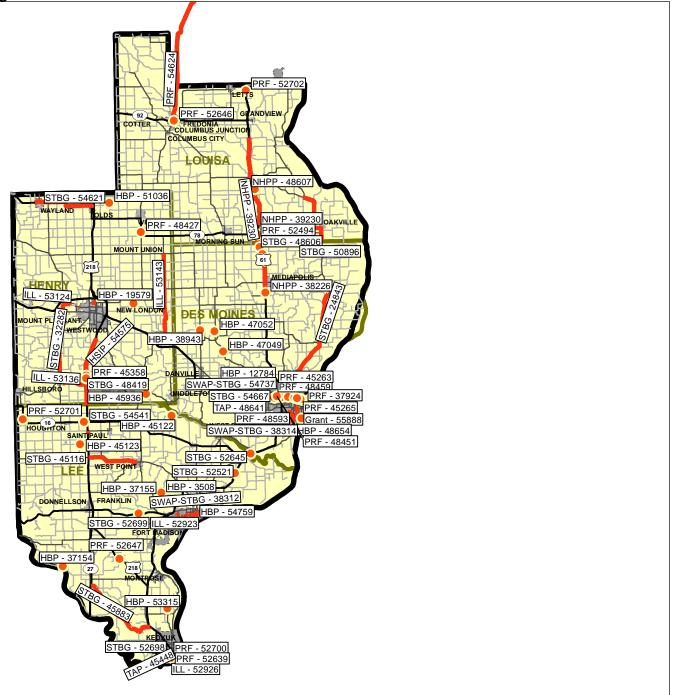
2025 Transportation Improvement Program

#### Map key:

 Road or Bridge work
 Funding program ("STBG") and TPMS ID number ("5771")

#### To locate project in print listing:

- Look under funding program i.e STBG, TAP, etc.
- 2. Locate county in which project sits
- 3. Find the TPMS number e.g. "10238"



**RPA-16 - Southeast Iowa Regional Planning Commission** 

# **RPA 16**

Project ID	Project Number	Approval Level		2025	2026	2027	2028	Totals
Sponsor	Location	<b>Letting Date</b>						
STIP ID	Work Codes							
Earmark								
45447	HDP-0977(659)71-29	FHWA Approved	Total	\$8,096,002				\$8,096,002
Burlington	In the city of Burlington, on SUMMER ST, from	6/17/2025	Federal Aid	\$5,415,169				\$5,415,169
25134	Harrison Ave S to Koestner St; Trail along Mason Rd and Hedge Ave		Regional	\$1,415,169				\$1,415,169
	Grade and Pave, Outside Services Engineering, Ped/Bike Grade & Dave		Swap					

PA Note: Consolidated Appropriations Act, 2023; Trail from Mason Rd/Haskell St E to Hedge Ave/Summer St.

### HBP

12784	BHOS-C029(94)5N-29	FHWA Approved	Total	\$900,000	\$900,000
Des Moines County	On North Gear Avenue, Over Flint Creek, S23 T70	1/22/2025	Federal Aid	\$900,000	\$900,000
25596	R3		Regional		
	Bridge Rehabilitation		Swap		
38943	BHS-C029(93)63-29	FHWA Approved	Total	\$1,000,000	\$1,000,000
Des Moines County	On Danville Road Bridge, Over Flint Creek, S22 T71	1/22/2025	Federal Aid	\$800,000	\$800,000
25597	R4		Regional		
	Bridge Rehabilitation		Swap	\$200,000	\$200,000
55182	BRM-2697(640)8N-56	FHWA Approved	Total	\$1,500,000	\$1,500,000
Fort Madison	In the city of Fort Madison, On RICHARDS DR, Over		Federal Aid	\$1,200,000	\$1,200,000
25140	DRY CREEK, S5 T67 R04		Regional		
	Bridge Replacement		Swap	\$300,000	\$300,000
54759	BROS-2697(637)8J-56	FHWA Approved	Total	\$650,000	\$650,000
Fort Madison	In the city of Fort Madison, On 3RD ST, Over FORK		Federal Aid	\$650,000	\$650,000
25086	CREEK, S3 T67 R04		Regional		
	Bridge Replacement		Swap		
37155	BROS-C056(113)8J-56	FHWA Approved	Total	\$351,000	\$351,000
Lee County	On 265TH AVE, Over tributary to Devil's Creek, from	2/18/2025	Federal Aid	\$350,000	\$350,000
25463	Chalk Ridge Rd N approx. 500 Feet; NW1/4 S26 T68		Regional		
	Bridge Replacement		Swap		

Project ID	Project Number	Approval Level		2025	2026	2027	2028	Totals
Sponsor	Location	Letting Date						
STIP ID	Work Codes							
HBP								
37154	BROS-C056(117)5F-56	FHWA Approved	Total	\$551,000				\$551,000
Lee County	On BELFAST RD, Over MONK CREEK, from 140th	6/17/2025	Federal Aid	\$550,000				\$550,000
25464	Ave east approx.0.8 miles; NE1/4 S2 T66 R07		Regional					
	Bridge Replacement		Swap					
48654	BRM-0977(657)8N-29	FHWA Approved	Total		\$11,000,000			\$11,000,000
Burlington	In the city of Burlington, on S MAIN ST, over	9/15/2026	Federal Aid		\$800,000			\$800,000
	DRAINAGE		Regional					
	Bridge Replacement, Outside Services Engineering		Swap		\$200,000			\$200,000
			Grant App		\$8,000,000			\$8,000,000
PA Note: Previous	sly authorized \$1,071,780 in Scenic Byways funds for PE	Project is candidate		mark funds{Mso	Normal}			
51036	BROS-C044(100)8J-44	FHWA Approved	Total		\$610,000			\$610,000
Henry County	On LEXINGTON AVE, Over small creek, S12 T73	11/18/2025	Federal Aid		\$600,000			\$600,000
	R06		Regional					
	Bridge Replacement		Swap					
45123	BROS-C056(120)8J-56	FHWA Approved	Total		\$401,000			\$401,000
Lee County	On 145TH ST, Over West Branch Sugar Creek,	11/18/2025	Federal Aid		\$400,000			\$400,000
	from 175th Ave W approx. 0.3 miles; S29 T69 R06		Regional					,
	Bridge Replacement		Swap					
45122	BROS-C056(121)8J-56	FHWA Approved	Total		\$501,000			\$501,000
Lee County	On 115TH ST, Over HELL HOLLOW CREEK, from	11/18/2025	-		\$500,000			\$501,000
Lee County	280th Ave W approx. 0.7 miles; S12 T69 R05	11/10/2023	Federal Aid		Ψ300,000			Ψ300,000
	Bridge Replacement		Regional					
FF4.07	PDC 0044(00) C0 44	ELDAVA Assessed	Swap		#4 040 000			<b>#4 040 000</b>
55107	BRS-C044(99)60-44	FHWA Approved	Total		\$1,210,000			\$1,210,000
Henry County	On IOWA AVE, Over BIG CREEK, S28 T72 R06	11/17/2026	Federal Aid		\$960,000			\$960,000
	Bridge Replacement-PPCB		Regional					
			Swap					
55109	BROS-C044(#80)8J-44	FHWA Approved	Total			\$710,000		\$710,000
Henry County	On 200TH ST, Over LYNN CREEK, S29 T72 R06		Federal Aid			\$700,000		\$700,000
	Bridge Replacement-CCS		Regional					
			Swap					

Project ID	Project Number	Approval Level		2025	2026	2027	2028	Totals
Sponsor	Location	Letting Date						
STIP ID	Work Codes							
НВР								
53315	BROS-C056()8J-56	FHWA Approved	Total			\$301,000		\$301,000
Lee County	On 270TH AVE, Over LAMALEES CREEK, from		Federal Aid			\$300,000		\$300,000
	J82 N approx. 0.6 miles; S35 T66 R05  Bridge Replacement		Regional					
	Bridge Replacement		Swap					
3508	BROS-C056(63)5F-56	FHWA Approved	Total			\$1,401,000		\$1,401,000
Lee County	On Chalk Ridge Rd, Over Devil's Creek, from	1/19/2028	Federal Aid			\$1,400,000		\$1,400,000
	265th Ave east approx. 220 Feet; NW1/4 S26 T68		Regional					
	Bridge Replacement		Swap					
53316	BROS-C056()5F-56	FHWA Approved	Total				\$276,000	\$276,000
Lee County	On 165TH ST, Over PITMAN CREEK, from J40 NE approx. 0.2 miles; S3 T68 R05		Federal Aid				\$275,000	\$275,000
	Bridge Replacement		Regional					
55229	BROS-C056()8J-56	FHWA Approved	Swap				\$381,000	\$381,000
Lee County	On 165TH AVE, Over SUGAR CREEK, from 110th	PHVVA Approved	-				\$381,000	\$380,000
Lee County	St. N Approx. 0.4 miles, S6 T69 R06		Federal Aid				Ψ300,000	Ψ300,000
	Bridge Replacement		Regional					
47050	DD 0000(D040) 00 00	=::::::::::::::::::::::::::::::::::::::	Swap				44 000 000	** ***
47052	BRS-C029(PG16)60-29	FHWA Approved	Total				\$1,000,000	\$1,000,000
Des Moines County	On BEAVERDALE RD, Over FLINT RIVER, S23		Federal Aid				\$800,000	\$800,000
	Bridge Replacement		Regional				\$200,000	\$200,000
	,		Swap				\$200,000	\$200,000
HSIP								
55596	HSIPX-218()3L-56	FHWA Approved	Total	\$3,360,000				\$3,360,000
Iowa Department of	US 218: Approx 0.3 mi S of Co Rd J38 to Big Creek		Federal Aid	\$3,024,000				\$3,024,000
Transportation	Bridge (SB)		Regional					
25283	Pave		Swap					

Project ID	Project Number	Approval Level	2025	2026	2027	2028	Totals
Sponsor	Location	Letting Date					
STIP ID	Work Codes						

## ILL

52923	ILL-2697()93-56	FHWA Approved	Total	\$10,304,000			\$10,304,000
Fort Madison	In the city of Fort Madison, On AVE H and AVE L		Federal Aid				
25088	from 18TH ST to 20TH ST, and on 18TH ST and 20TH ST from AVE H to AVE L		Regional				
	Grade and Pave, Outside Services Engineering, Ped/Bike Grade & Ded/Bike Gr		Swap				
53123	ILL-C044(W55)92-44	FHWA Approved	Total	\$3,100,000			\$3,100,000
Henry County	On W55, Skunk River bridge to Old Hwy 34		Federal Aid				
25191	PCC Pavement - Replace		Regional				
			Swap				
52926	ILL-3942()93-56	FHWA Approved	Total		\$30,000,000		\$30,000,000
Keokuk	In the city of Keokuk, Keokuk Rail Bridge over Mississippi River		Federal Aid				
	Bridge Repair, Pier Repair, Bridge Painting		Regional				
	blidge Repail, Flet Repail, blidge Failthing		Swap				
55133	ILL-4930()93-29	FHWA Approved	Total		\$3,830,000		\$3,830,000
Mediapolis	In the city of Mediapolis, On MAIN ST from Harrison St E to Lofgren Dr		Federal Aid				
	PCC Pavement - Grade and Replace, Outside		Regional				
	Services Engineering, Ped/Bike Grade & Duside		Swap				
53136	ILL-C044(J20)92-44	FHWA Approved	Total			\$4,500,000	\$4,500,000
Henry County	On Salem Rd (J20), from W55 E to HWY 218		Federal Aid				
	PCC Pavement - Replace		Regional				
			Swap				
53124	ILL-C044(Old 34)92-44	FHWA Approved	Total			\$1,200,000	\$1,200,000
Henry County	On OLD HWY 34, from Franklin Avenue E 1 mile to		Federal Aid				
	Bridge PCC Pavement - Replace		Regional				
	roc ravellietit - Replace		Swap				

Project ID	Project Number	Approval Level		2025	2026	2027	2028	Totals
Sponsor	Location	<b>Letting Date</b>						
STIP ID	Work Codes							
ILL			<u> </u>		<u> </u>			
53143	ILL-C044(X23)92-44	FHWA Approved	Total				\$4,600,000	\$4,600,000
Henry County	On Racine Avenue (X23), from the intersection		Federal Aid					
	of X23 & H28 S to intersection of X23 & 260th St.		Regional					
	PCC Pavement - Replace		Swap					
NHPP				'	'	'		
55716	NHSX-034()3H-44	FHWA Approved	Total	\$2,250,000				\$2,250,000
Iowa Department of	US 34: E US 218 Interchange to E of Nebraska		Federal Aid	\$1,800,000				\$1,800,000
Transportation	Ave (WB)		Regional					
25215	Pave		Swap					
38226	NHSX-061()3H-29	FHWA Approved	Total	\$24,917,000	\$1,461,000			\$26,378,000
Iowa Department of	US 61: S of 210th St to N of Mediapolis		Federal Aid	\$19,933,600	\$1,168,800			\$21,102,400
Transportation	Pave		Regional					
25214			Swap					
39230	NHSX-061()3H-29	FHWA Approved	Total	\$3,514,000	\$33,859,000	\$374,000		\$37,747,000
Iowa Department of	US 61: N of Mediapolis to 0.5 mi N of IA 78		Federal Aid	\$2,811,200	\$27,087,200	\$299,200		\$30,197,600
Transportation	Pave		Regional					
25216			Swap					
48607	NHSX-061()3H-58	FHWA Approved	Total		\$8,110,000	\$98,903,000		\$107,013,000
Iowa Department of	US 61: 0.5 mi N of IA 78 to 2.0 mi S of IA 92		Federal Aid		\$6,488,000	\$79,122,400		\$85,610,400
Transportation	Grade and Pave, Culvert New, Grading		Regional					
			Swap					
PRF			-					
52639	BRFN-019()39-56	FHWA Approved	Total	\$20,000	\$20,000	\$20,000	\$20,000	\$80,000
Iowa Department of	IA 136: Mississippi River in Keokuk (State Share)		Federal Aid					
Transportation	.		Regional					
25278	Bridge Cleaning		Swap					
45265	BRFN-034()39-29	FHWA Approved	Total	\$1,392,000				\$1,392,000
Iowa Department of	US 34: WB Ramp to US 34 0.4 mi W of IL in		Federal Aid					
Transportation	Burlington  Dridge Deals Quarley		Regional					
25219	Bridge Deck Overlay		Swap					

Project ID	Project Number	Approval Level	2025	2026	2027	2028	Totals
Sponsor	Location	<b>Letting Date</b>					
STIP ID	Work Codes						

### PRF

48593	BRFN-034()39-29	FHWA Approved	Total	\$228,000				\$228,000
Iowa Department of	US 34: W Burlington Ave 0.5 mi W of US 61 (WB)		Federal Aid					
Transportation	Bridge Rehabilitation		Regional					
25220			Swap					
37924	BRFN-034()39-29	FHWA Approved	Total	\$50,000	\$50,000	\$50,000	\$50,000	\$200,000
Iowa Department of	US 34: Mississippi River in Burlington (State Share)		Federal Aid					
Transportation	Bridge Cleaning		Regional					
25280			Swap					
48451	BRFN-034()39-29	FHWA Approved	Total	\$766,000				\$766,000
Iowa Department of	US 34: W Burlington Ave 0.5 mi W of US 61 (EB)		Federal Aid					
Transportation	Bridge Deck Overlay		Regional					
25281			Swap					
48459	BRFN-061()39-29	FHWA Approved	Total	\$1,937,000				\$1,937,000
Iowa Department of	US 61: US 34 in Burlington		Federal Aid					
Transportation	Bridge Deck Overlay		Regional					
25279			Swap					
45358	BRFN-218()39-44	FHWA Approved	Total	\$4,897,000				\$4,897,000
Iowa Department of Transportation	US 218: North Fish Creek 1.1 mi N of Co Rd J20 (NB)		Federal Aid					
25221	Bridge Replacement		Regional Swap					
48427	STPN-078()2J-44	FHWA Approved	Total	\$999,000				\$999,000
Iowa Department of	IA 78: Stream 0.3 mi W of E Jct Co Rd W66		Federal Aid					
Transportation	Culvert Replacement, Right of Way		Regional					
25282			Swap					
52701	BRFN-016()39-56	FHWA Approved	Total		\$596,000			\$596,000
Iowa Department of	IA 16: Little Cedar Creek 1.7 mi E of Co Rd W46		Federal Aid					
Transportation	Bridge Deck Overlay		Regional					
			Swap					

Project ID	Project Number	Approval Level	2025	2026	2027	2028	Totals
Sponsor	Location	<b>Letting Date</b>					
STIP ID	Work Codes						

### PRF

52702	BRFN-061()39-58	FHWA Approved	Total	\$418,000		\$418,000
Iowa Department of	US 61: DME RR 3.4 mi N of W Jct IA 92 (NB)		Federal Aid			
Transportation	Bridge Deck Overlay		Regional			
			Swap			
52646	BRFN-092()39-58	FHWA Approved	Total	\$614,000		\$614,000
Iowa Department of Transportation	IA 92: Main St and Collins Rd 0.3 mi W of IA 70 in Columbus Jct		Federal Aid			
Transportation	Bridge Deck Overlay	_	Regional			
	Bridge Deck Overlay		Swap			
52647	BRFN-218()39-56	FHWA Approved	Total	\$807,000		\$807,000
Iowa Department of	US 218: BNSF RR 4.4 mi S of US 61		Federal Aid			
Transportation	Bridge Deck Overlay		Regional			
			Swap			
55592	BRFN-019()39-56	FHWA Approved	Total		\$50,000	\$50,000
lowa Department of	IA 136: Mississippi River in Keokuk		Federal Aid			
Transportation	Pave		Regional			
			Swap			
55590	BRFN-034()39-29	FHWA Approved	Total		\$250,000	\$250,000
Iowa Department of Transportation	US 34: Broadway Ave 1.0 mi W of US 61 in West Burlington (EB)		Federal Aid			
	Pave		Regional			
55593	DDEN 0240, 20 20	ELINA/A Ammunus d	Swap		\$250.000	<b>#250.000</b>
lowa Department of	BRFN-034()39-29 US 34: Gear Ave 1.6 mi W of US 61 in West	FHWA Approved	Total		\$250,000	\$250,000
Transportation	Burlington		Federal Aid			
	Pave		Regional			
			Swap			
55717	BRFN-034()39-29	FHWA Approved	Total		\$500,000	\$500,000
Iowa Department of Transportation	US 34: BNSF RR 0.3 mi W of US 61 in West Burlington (EB/WB)		Federal Aid			
- 1	Pave		Regional			
			Swap			

Project ID	Project Number	Approval Level		2025	2026	2027	2028	Totals
Sponsor	Location	Letting Date						
STIP ID	Work Codes							
PRF				'	'	'	<u>'</u>	
55720	BRFN-034()39-29	FHWA Approved	Total				\$250,000	\$250,000
Iowa Department of	US 34: 5th St 2.0 mi E of US 61 in Burlington		Federal Aid					
Transportation	Pave		Regional					
			Swap					
55719	BRFN-034()39-29	FHWA Approved	Total				\$250,000	\$250,000
Iowa Department of	US 34: 4th St 2.1 mi E of US 61 in Burlington		Federal Aid					
Transportation	Pave		Regional					
			Swap					
55718	BRFN-061()39-58	FHWA Approved	Total				\$1,190,000	\$1,190,000
Iowa Department of	US 61: Iowa River 4.2 mi S of IA 92		Federal Aid					
Transportation	Pave		Regional					
			Swap					
55591	BRFN-092()39-58	FHWA Approved	Total				\$440,000	\$440,000
Iowa Department of	IA 92: Monkey Run Creek 0.6 mi W of IA 70 in		Federal Aid					
Transportation	Columbus Jct		Regional					
	Pave		Swap					
STBG		I						
48606	BRF-061()38-29	FHWA Approved	Total	\$4,201,000	\$1,401,000			\$5,602,000
Iowa Department of	US 61: Branch Smith Creek 1.0 mi S of Louisa Co	T TTVA Approved	Federal Aid	\$3,360,800	\$1,120,800			\$4,481,600
Transportation	Culvert Replacement, Right of Way	_	Regional					Ţ 1, 10 <u>1,</u> 000
25218	- Canada a a a a a a a a a a a a a a a a a		Swap					
48419	BRF-218()38-44	FHWA Approved	Total	\$2,425,000				\$2,425,000
lowa Department of	US 218: South Fish Creek 0.7 mi N of Co Rd J20	T TTVA Approved	Federal Aid	\$1,940,000				\$1,940,000
Transportation	(NB)			- 41,0 10,000				Ψ <u>2</u> ,0-10,000
25217	Bridge Replacement, Right of Way		Regional Swap					
949	DODI DA16(DTD) ST 00	FLIMA Approved		¢2EC CE2	¢2EC CE2	¢2EC CE2	¢2EC CE2	¢1 026 609
RPA 16	RGPL-PA16(RTP)ST-00 SEIRPC: RPA 16 TRANSPORTATION PLANNING	FHWA Approved	Total	<b>\$256,652</b> \$205,321	<b>\$256,652</b> \$205,321	<b>\$256,652</b> \$205,321	<b>\$256,652</b> \$205,321	\$1,026,608 \$821,284
25015	Trans Planning	_	Federal Aid	\$205,321	\$205,321	\$205,321	\$205,321	\$821,284
20010	Trans railing		Regional	Ψ200,321	Ψ203,321	Ψ200,321	Ψ200,321	Ψυζ1,204
			Swap					

Project ID	Project Number	Approval Level		2025	2026	2027	2028	Totals
Sponsor	Location	Letting Date						
STIP ID	Work Codes							
STBG								
24843	STP-S-C029(98)5E-29	FHWA Approved	Total	\$3,800,000				\$3,800,000
Des Moines County	On X 99, from Pond Street to Meeker's Landing	1/22/2025	Federal Aid	\$1,642,756				\$1,642,756
25595	Road		Regional	\$1,642,756				\$1,642,756
	Pavement Rehab		Swap					
52699	BRF-002()38-56	FHWA Approved	Total		\$1,028,000			\$1,028,000
Iowa Department of	IA 2: Big Sugar Creek 3.4 mi W of W Jct US 61		Federal Aid		\$822,400			\$822,400
Transportation	Bridge Deck Overlay		Regional					
			Swap					
50896	STP-S-C058(X99)5E-58	FHWA Approved	Total		\$2,800,000			\$2,800,000
Louisa County	On X 99, FROM COUNTY LINE TO E AVENUE		Federal Aid		\$1,625,073			\$1,625,073
	HMA Resurfacing with Milling		Regional		\$1,625,073			\$1,625,073
			Swap					
52723	STP-U-5292()70-44	FHWA Approved	Total		\$3,260,440			\$3,260,440
Mount Pleasant	In the city of Mount Pleasant, On Winfield Ave from		Federal Aid		\$1,840,863			\$1,840,863
	Broadway St to Grand Ave; Trail on Grand Ave from Winfield to Baker		Regional		\$1,840,863			\$1,840,863
	Grade and Pave, Outside Services Engineering, Ped/Bike Grade & Deck Pave		Swap					
PA Note: Project inclu	ides TAP funding for a trail, along both Winfield Ave and	d Grand Ave.				I		
54679	BRF-034()38-29	FHWA Approved	Total			\$2,109,000		\$2,109,000
Iowa Department of	US 34: BNSF RR and City Streets 1.4 mi E of US		Federal Aid			\$1,687,200		\$1,687,200
Transportation	61 in Burlington		Regional					
	Bridge Rehabilitation		Swap					
DOT Note: Will use Y	237		-					
54667	BRF-034()38-29	FHWA Approved	Total			\$1,080,000		\$1,080,000
Iowa Department of	US 34: Broadway Ave 1.0 mi W of US 61 in		Federal Aid			\$864,000		\$864,000
Transportation	Burlington (WB)		Regional					
	Bridge Deck Overlay		Swap					

Project ID	Project Number	Approval Level		2025	2026	2027	2028	Totals
Sponsor	Location	Letting Date						
STIP ID	Work Codes							
STBG								
54579	BRF-034()38-29	FHWA Approved	Total			\$4,959,000		\$4,959,000
Iowa Department of Transportation	US 34: BNSF RR and City Streets 1.5 mi E of US 61 in Burlington		Federal Aid			\$3,967,200		\$3,967,200
	Bridge Rehabilitation		Regional					
			Swap					
DOT Note: Will use Y								
52645	BRF-061()38-29	FHWA Approved	Total			\$1,588,000		\$1,588,000
Iowa Department of Transportation	US 61: Skunk River 0.5 mi N of IA 16 (SB)		Federal Aid			\$1,270,400		\$1,270,400
Transportation	Bridge Deck Overlay		Regional					
			Swap					
45883	STP-S-C056()5E-56	FHWA Approved	Total			\$4,125,029		\$4,125,029
Lee County	On W 62, from Hwy 27 E approx. 9.5 miles to Hwy		Federal Aid			\$1,658,074		\$1,658,074
	61		Regional			\$1,658,074		\$1,658,074
	Pavement Rehab		Swap					
54541	BRF-016()38-56	FHWA Approved	Total				\$3,269,000	\$3,269,000
Iowa Department of	IA 16: Sugar Creek 0.3 mi W of US 218		Federal Aid				\$2,615,200	\$2,615,200
Transportation	Bridge New, Right of Way		Regional					
			Swap					
52521	BRF-061()38-56	FHWA Approved	Total				\$3,708,000	\$3,708,000
Iowa Department of	US 61: Lost Creek 2.4 mi S of IA 16 (NB)		Federal Aid				\$2,966,400	\$2,966,400
Transportation	Bridge Replacement		Regional					
			Swap					
55773	BRF-061()38-58	FHWA Approved	Total				\$500,000	\$500,000
Iowa Department of	US 61: Drainage Ditch 2.7 mi S of Co Rd X99		Federal Aid				\$400,000	\$400,000
Transportation	Pave		Regional					
			Swap					
55598	BRF-078()38-44	FHWA Approved	Total				\$1,260,000	\$1,260,000
Iowa Department of	IA 78: Stream 2.0 mi W of W Jct Co Rd W66	PP 3 3 2	Federal Aid				\$1,008,000	\$1,008,000
Transportation	Pave		Regional					
			Swap					
			σναρ					

Project ID	Project Number	Approval Level		2025	2026	2027	2028	Totals
Sponsor	Location	Letting Date						
STIP ID	Work Codes							
STBG		'		'	'	<u>'</u>		
55772	BRF-092()38-58	FHWA Approved	Total				\$3,740,000	\$3,740,000
Iowa Department of	IA 92: Iowa River 0.5 mi E of IA 70		Federal Aid				\$2,992,000	\$2,992,000
Transportation	Pave		Regional					
			Swap					
55721	BRF-218()38-44	FHWA Approved	Total				\$820,000	\$820,000
Iowa Department of	US 218: US 218 Ramp G 3.3 mi N of S Jct US 34		Federal Aid				\$656,000	\$656,000
Transportation	Pave		Regional					
			Swap					
37505	STP-S-C044(170th)5E-44	FHWA Approved	Total				\$2,930,000	\$2,930,000
Henry County	On H-28 from Hwy 218 E 5.5 miles to Oasis Ave		Federal Aid				\$1,658,073	\$1,658,073
	PCC Overlay		Regional				\$1,658,073	\$1,658,073
			Swap					
SWAP-HSIP		<u> </u>	•	l				
55245	HSIP-SWAP-C056(119)FJ-56	DOT Approved	Total	\$535,600				\$535,600
Lee County	On W62, from HWY 27 SE 3.9 miles to 340th St	11/19/2024	Federal Aid					
	HMA Paved Shoulder - New		Regional					
			Swap	\$400,000				\$400,000
CWAD CTDC			σναρ					
SWAP-STBG								
36915	STBG-SWAP-0977(671)SG-29	DOT Approved	Total	\$4,500,000				\$4,500,000
Burlington	In the city of Burlington, On WASHINGTON ST, from Front Street W to approximately 100 feet east of	2/18/2025	Federal Aid					
	Hawkeye Street		Regional	\$867,275				\$867,275
	Grade and Pave, Outside Services Engineering, Ped/Bike Grade & Damp; Pave		Swap	\$867,275				\$867,275
38312	STBG-SWAP-2697(638)SG-56	DOT Approved	Total	\$2,066,700				\$2,066,700
Fort Madison	In the city of Fort Madison, On AVE L, from 20th St. W to approx. 82 ft W of 29th St	7/15/2025	Federal Aid	\$790,000				¢700.000
	PCC Overlay, Outside Services Engineering, Ped/Bike Grade & Damp: Pave		Regional Swap	\$780,000 \$780,000				\$780,000 \$780,000

Project ID	Project Number	Approval Level	2025	2026	2027	2028	Totals
Sponsor	Location	Letting Date					
STIP ID	Work Codes						

### SWAP-STBG

48640	STBG-SWAP-2697()SG-56	DOT Approved	Total	\$1,998,000			\$1,998,000
Fort Madison	In the city of Fort Madison, On AVE L, from 30th St		Federal Aid				
	W to 35th St, and on AVE O from 36th St W to 41st St		Regional	\$1,387,932			\$1,387,932
	Pavement Rehab, Outside Services Engineering, Ped/Bike Grade & Deve	-	Swap	\$1,387,932			\$1,387,932
54737	STBG-SWAP-0977()SG-29	DOT Approved	Total		\$2,230,000		\$2,230,000
Burlington	In the city of Burlington, on SUNNYSIDE AVE, from		Federal Aid				
	Roosevelt Ave to Osborn St		Regional		\$1,356,606		\$1,356,606
	Grade and Pave, HMA Resurfacing, Outside Services Engineering		Swap		\$1,356,606		\$1,356,606
55866	STBG-SWAP-8255()SG-29	DOT Approved	Total			\$2,708,758	\$2,708,758
West Burlington	In the city of West Burlington, On MT PLEASANT		Federal Aid				
	ST, from approx. 550 ft east of US 34 Ramp E west to City Limits		Regional			\$1,356,606	\$1,356,606
	Pavement Rehab, Outside Services Engineering, Ped/Bike Paving		Swap			\$1,356,606	\$1,356,606

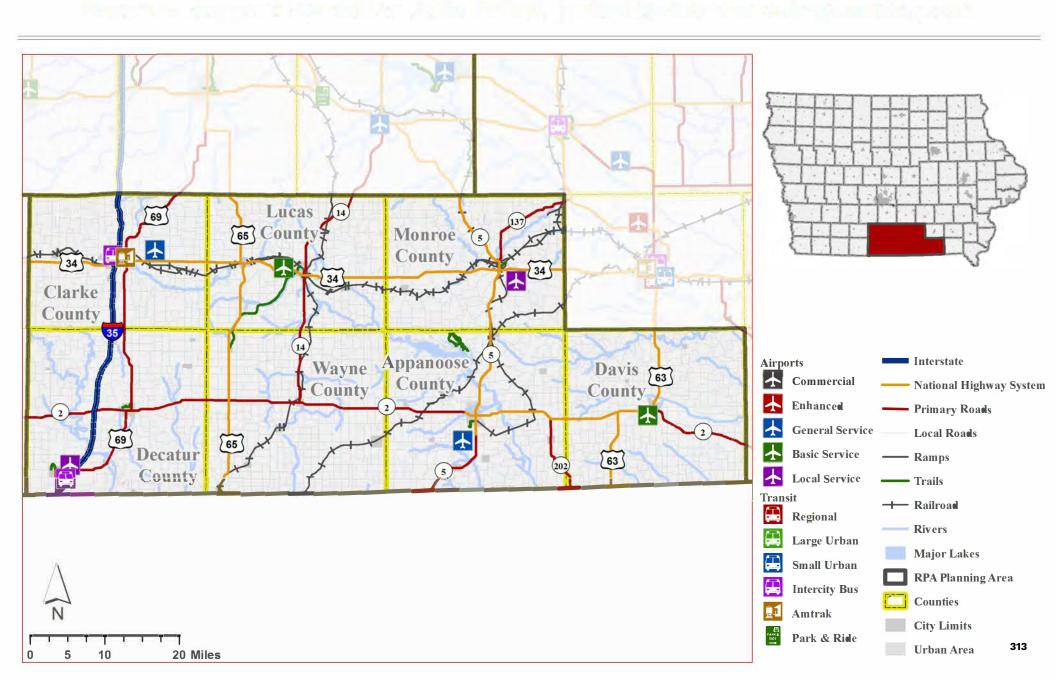
#### TAP

45448	TAP-U-3942(618)8I-56	FHWA Approved	Total	\$1,182,371		\$1,182,371
Keokuk	In the city of Keokuk, trail along Mississippi River	1/22/2025	Federal Aid	\$347,534		\$347,534
25113	from Victory Park S 1.0 mi. to boat launch		Regional	\$347,534		\$347,534
	Subdrains, Outside Services Engineering, Ped/Bike					
	Grade & amp; Pave		Swap			

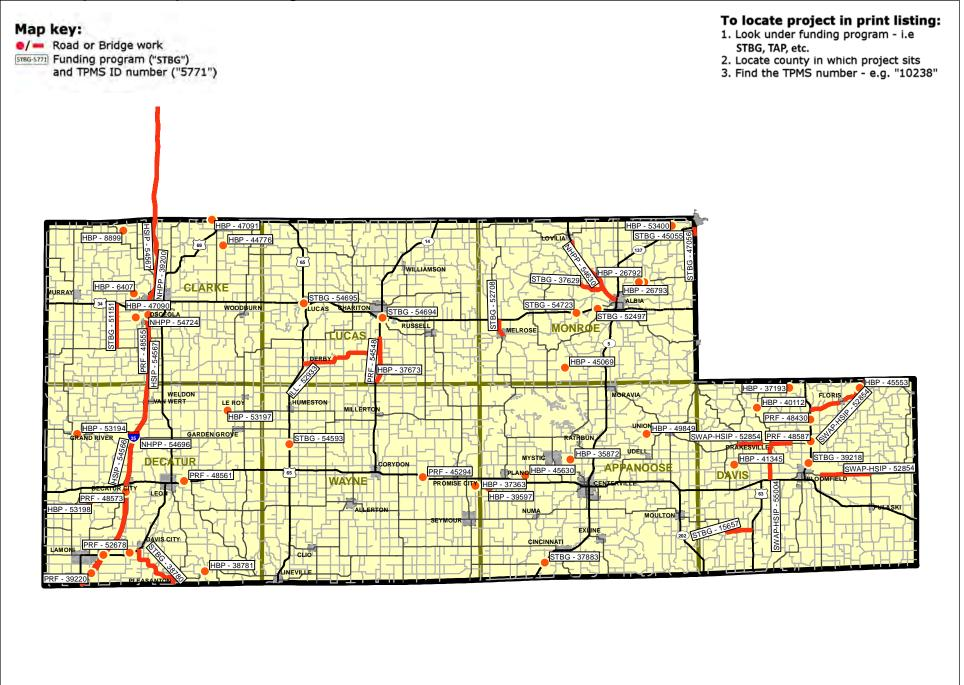
# **Chariton Valley Planning & Development (RPA 17)**

308 North 12th Street, Centerville, IA 52544

Phone: 641-437-4359 | www.cvpdcog.com



### **2025 Transportation Improvement Program**



**RPA-17 - Chariton Valley Planning and Development** 

# **RPA 17**

Project ID	Project Number	Approval Level		2025	2026	2027	2028	Totals
Sponsor	Location	Letting Date						
STIP ID	Work Codes	_						
Grant				<u> </u>	<u> </u>	·		
1040	HDP-C059(28)6B-59	FHWA Approved	Total		\$3,250,000			\$3,250,000
Lucas County	On H 50, Over UP RR, S21 T71 R21	6/16/2026	Federal Aid		\$2,560,000			\$2,560,000
	Bridge Replacement		Regional					
			Swap					
Grant Application				·				
26793	DGA-C068()XT-68	FHWA Approved	Total		\$5,379,900			\$5,379,900
Monroe County On H27, 165th st, Over BNSF RR, from 685th Ave	1/22/2025	Federal Aid						
	W .1 miles to said Bridge S6 T72 R16		Regional					
Bridge	Bridge Replacement		Swap					
			Grant App		\$4,304,000			\$4,304,000
26792	DGA-C068()XT-68	FHWA Approved	Total		\$1,430,100			\$1,430,100
Monroe County	On H 27, Over UP RR, from 677th Ave W 0.1 miles	1/22/2025	Federal Aid					
	to Bridge S12 T72 R17 Bridge Removal		Regional					
			Swap					
			Grant App		\$1,144,100			\$1,144,100
54929	DGA-C059(74)XT-59	FHWA Approved	Total				\$8,010,000	\$8,010,000
Lucas County	On S 23 (200th Avenue), Over BNSF RR, from	6/20/2028	Federal Aid					
	495th Lane N 0.3 miles to 505th Lane S15 T72 R22		Regional					
	Bridge Replacement		Swap					
			Grant App				\$6,410,000	\$6,410,000
HBP								
35872	BROS-C004(105)5F-04	FHWA Approved	Total	\$1,400,000				\$1,400,000
Appanoose County		12/17/2024	Federal Aid	\$1,400,000				\$1,400,000
25197	Street S 0.7 miles to Clarkdale Bridge S14 T69 R18		Regional					
	Bridge Replacement		Swap					

Project ID	Project Number	Approval Level		2025	2026	2027	2028	Totals
Sponsor	Location Work Codes	Letting Date						
STIP ID								
HBP								
47090	BROS-C020(126)5F-20	FHWA Approved	Total	\$850,000				\$850,000
Clarke County	On HOOVER ST, Over WHITE BREAST CREEK,	5/20/2025	Federal Aid	\$850,000				\$850,000
25481	S26 T72 R26	_	Regional					
	Bridge Replacement		Swap					
55071	BROS-C059(76)5F-59	FHWA Approved	Total	\$750,000				\$750,000
Lucas County	On 480TH Lane, Over Branch to White Breast	10/21/2025	Federal Aid	\$750,000				\$750,000
25572	Creek, S20 T72 R22 Bridge Replacement		Regional					
			Swap					
55470	BROS-C068(96)5F-68	FHWA Approved	Total	\$850,000				\$850,000
Monroe County	On T 39, Over GRAYS CREEK, from IA Hwy 137 N	6/17/2025	Federal Aid	\$850,000				\$850,000
25516	approx.1 miles to Bridge S24 T73 R17  Bridge Replacement	_	Regional					
			Swap					
37363	BROS-C093(97)8J-93	FHWA Approved	Total	\$750,000				\$750,000
Wayne County	On 245th St, Over Walnut Creek, S36 T69 R20	1/22/2025	Federal Aid	\$750,000				\$750,000
25446	Bridge Replacement		Regional					
			Swap					
45739	BRS-C027(92)60-27	FHWA Approved	Total	\$1,800,000				\$1,800,000
Decatur County	On J 20, Over WELDON RIVER, S33 T70 R24	6/17/2025	Federal Aid	\$1,440,000				\$1,440,000
25192	Bridge Replacement		Regional					
			Swap	\$360,000				\$360,000
37213	BROS-C004(131)5F-04	FHWA Approved	Total		\$700,000			\$700,000
Appanoose County	On 130th Ave, Over Cooper Crk, from HWY J46 N	12/16/2025	Federal Aid		\$700,000			\$700,000
	1.25 miles to Bridge S10 T68N R19W	-	Regional					
	Bridge Replacement		Swap					

Project ID	Project Number	Approval Level		2025	2026	2027	2028	Totals	
Sponsor	Location	<b>Letting Date</b>							
STIP ID	Work Codes								
НВР									
41345	BROS-C026(131)5F-26	FHWA Approved	Total		\$650,000			\$650,000	
Davis County	On 202ND ST, Over FOX RIVER, S23 T69 R15	11/18/2025	Federal Aid		\$650,000			\$650,000	
	Bridge Replacement		Regional						
			Swap						
53400	BROS-C068()5F-68	FHWA Approved	Total		\$1,250,000			\$1,250,000	
Monroe County	On H 16, Over STREAM, from 697th Avenue E 2.0		Federal Aid		\$1,250,000			\$1,250,000	
	miles to said bridge S3 T73 R16		Regional						
	Bridge Replacement		Swap						
45553	BRS-C026(125)60-26	FHWA Approved	Total		\$2,000,000			\$2,000,000	
Davis County	On J 15, Over SOAP CREEK, S7 T70 R12	10/21/2025	Federal Aid		\$1,600,000			\$1,600,000	
	Bridge Replacement		Regional						
			Swap		\$400,000			\$400,000	
38781	BRS-C027(81)60-27	FHWA Approved	Total		\$2,286,000			\$2,286,000	
Decatur County	On J66, Over Little River, in SE S13 T67 R25 Bridge Replacement	7/15/2025	Federal Aid		\$1,828,800			\$1,828,800	
		Bridge Replacement		Regional					
			Swap		\$457,200			\$457,200	
53194	BHS-C027()63-27	FHWA Approved	Total			\$750,000		\$750,000	
Decatur County	On J 20, Over GRAND RIVER, S34 T70 R27		Federal Aid			\$600,000		\$600,000	
	Bridge Deck Overlay		Regional						
			Swap			\$150,000		\$150,000	
8899	BROS-C020()8J-20	FHWA Approved	Total			\$500,000		\$500,000	
Clarke County	On SCOTT ST, Over LOCAL CREEK, S9 T73 R26	4/20/2027	Federal Aid			\$500,000		\$500,000	
	Bridge Replacement		Regional						
			Swap						
53197	BROS-C027()5F-27	FHWA Approved	Total			\$500,000		\$500,000	
Decatur County	On J 22, Over WELDON RIVER, S16 T70 R24		Federal Aid			\$500,000		\$500,000	
	Bridge Replacement-CCS		Regional						
			Swap						

Project ID	Project Number	Approval Level		2025	2026	2027	2028	Totals
Sponsor	Location	Letting Date						
STIP ID	Work Codes							
HBP								
37673	BROS-C059(66)8J-59	FHWA Approved	Total			\$720,000		\$720,000
Lucas County	On 220TH AVE, Over WOLF CREEK, in the SE1/4	5/18/2027	Federal Aid			\$720,000		\$720,000
	S25 T71 R22		Regional					
	Bridge Replacement		Swap					
40112	BRS-C026()60-26	FHWA Approved	Total			\$900,000		\$900,000
Davis County	On V 17, Over SMALL STREAM, S19 T70 R14		Federal Aid			\$720,000		\$720,000
	Bridge Replacement		Regional					
			Swap			\$180,000		\$180,000
55472	BRS-C068()60-68	FHWA Approved	Total			\$850,000		\$850,000
Monroe County	On T 13, Over MOFFAT BRANCH, from 255th St. S		Federal Aid			\$680,000		\$680,000
	approx. 0.5 miles to Bridge S20 T71 R18		Regional					
	Bridge Replacement		Swap			\$170,000		\$170,000
55126	BRS-C093()60-93	FHWA Approved	Total			\$1,000,000		\$1,000,000
Wayne County	On S 40, Over vacated RR ROW		Federal Aid			\$800,000		\$800,000
	Bridge Removal		Regional					
			Swap			\$200,000		\$200,000
54927	BHS-C004()63-04	FHWA Approved	Total				\$400,000	\$400,000
Appanoose County	On T14, near NW Cor S9-T69N-R18W and near W		Federal Aid				\$320,000	\$320,000
	1/4 Cor S16-T69N-R18W, and On J29, near SE Cor S2-T69N-R18W		Regional					
	Bridge Deck Overlay		Swap				\$80,000	\$80,000
53198	BROS-C027()5F-27	FHWA Approved	Total				\$1,600,000	\$1,600,000
Decatur County	On 150TH AVE, Over ELK CREEK, S11 T68 R27		Federal Aid				\$1,600,000	\$1,600,000
	Bridge Replacement-PPCB		Regional					
			Swap					
34825	BROS-C068()5F-68	FHWA Approved	Total				\$1,050,000	\$1,050,000
Monroe County	On T55, Over Soap Creek, from 690th Ave. W 0.4		Federal Aid				\$1,050,000	\$1,050,000
	miles to Said Bridge S31 T71 R16		Regional					
	Bridge Replacement		Swap					

Project ID	Project Number	Approval Level		2025	2026	2027	2028	Totals
Sponsor	Location	Letting Date						
STIP ID	Work Codes							
HBP			<u> </u>	·	<u>'</u>	·		
55458	BRS-C020()60-20	FHWA Approved	Total				\$950,000	\$950,000
Clarke County	On R15, Over SOUTH RIVER, S15 T73 R27		Federal Aid				\$760,000	\$760,000
	Bridge Replacement		Regional					
			Swap				\$190,000	\$190,000
NHPP				'	'	'	'	
39200	IMX-035()02-20	FHWA Approved	Total	\$3,402,000				\$3,402,000
Iowa Department of	I 35: 0.5 mi N of US 34 to Warren Co		Federal Aid	\$3,061,800				\$3,061,800
Transportation	Pavement Rehab		Regional					
25276			Swap					
54724	IMX-035()02-20	FHWA Approved	Total			\$2,286,000		\$2,286,000
Iowa Department of	I 35: White Breast Creek 1.3 mi S of US 34 (NB/SB)		Federal Aid			\$2,057,400		\$2,057,400
Transportation	Bridge Rehabilitation		Regional					
			Swap					
54696	IMX-035()02-27	FHWA Approved	Total			\$838,000		\$838,000
Iowa Department of	I 35: At the Co Rd J20 Interchange		Federal Aid			\$754,200		\$754,200
Transportation	Bridge Deck Overlay		Regional					
			Swap					
PRF					'			
48573	IMN-035()0E-27	FHWA Approved	Total	\$720,000				\$720,000
Iowa Department of	I 35: Co Rd R30 1.0 mi S of IA 2		Federal Aid					
Transportation	Bridge Deck Overlay		Regional					
25367			Swap					
38083	IMN-035()0E-27	FHWA Approved	Total	\$100,000	\$100,000	\$100,000	\$100,000	\$400,000
Iowa Department of	I 35: Missouri to Polk Co		Federal Aid					
Transportation	Guardrail		Regional					
25368			Swap					
48430	NHSN-063()2R-26	FHWA Approved	Total	\$1,007,000				\$1,007,000
Iowa Department of	US 63: North Chequest Creek 2.6 mi N of Co Rd		Federal Aid					
Transportation	J3T Cultiert Paneir Birtht of Way		Regional					
25369	Culvert Repair, Right of Way		Swap					

Project ID	Project Number	Approval Level	2025	2026	2027	2028	Totals
Sponsor	Location	Letting Date					
STIP ID	Work Codes						
PRF							

48587	NHSN-063()2R-26	FHWA Approved	Total	\$2,615,000			\$2,615,000
Iowa Department of	US 63: Middle Chequest Creek 0.2 mi N of 180th St		Federal Aid				
Transportation	Bridge Replacement, Right of Way		Regional				
25370							
			Swap				
52678	BRFN-069()39-27	FHWA Approved	Total		\$839,000		\$839,000
Iowa Department of	US 69: Dickersons Branch 1.1 mi S of Co Rd J66		Federal Aid				
Transportation	Bridge Deck Overlay		Regional				
			Swap				

### STBG

1001	RGPL-PA17(RTP)ST-00	FHWA Approved	Total	\$98,000	\$49,000	\$49,000	\$49,000	\$245,000
RPA 17	RPA 17: RPA 17 TRANSPORTATION PLANNING		Federal Aid	\$66,000	\$33,000	\$33,000	\$33,000	\$165,000
25010	Trans Planning		Regional	\$66,000	\$33,000	\$33,000	\$33,000	\$165,000
			Swap					
55714	STP-069()2C-20	FHWA Approved	Total	\$9,163,000				\$9,163,000
Iowa Department of	US 69: S of Co Rd R35 to N of Warren Co Line		Federal Aid	\$7,330,400				\$7,330,400
Transportation	Pave		Regional					
25275			Swap					
55712	STP-137()2C-68	FHWA Approved	Total	\$7,451,000				\$7,451,000
Iowa Department of	IA 137: IA 5 to Heartland Dr near Eddyville		Federal Aid	\$5,960,800				\$5,960,800
Transportation	Pave		Regional					
25277			Swap					
15657	STP-S-C026(106)5E-26	FHWA Approved	Total	\$1,800,000				\$1,800,000
Davis County	On 276TH ST, from Hwy 63 to Dewberry Ave	11/19/2024	Federal Aid	\$1,440,000				\$1,440,000
25165	PCC Pavement - New		Regional	\$1,440,000				\$1,440,000
			Swap					

Project ID	Project Number	Approval Level		2025	2026	2027	2028	Totals
Sponsor	Location	Letting Date						
STIP ID	Work Codes							
STBG								
55491	STP-S-C068()5E-68	FHWA Approved	Total	\$250,000				\$250,000
Monroe County	T61 (Monroe-Wapello Road) from CP Railroad		Federal Aid	\$200,000				\$200,000
25515	Tracks north approx. 4.5 miles to Hwy 34	-	Regional	\$200,000				\$200,000
			Swap					
45055	STP-S-C068(98)5E-68	FHWA Approved	Total	\$425,000				\$425,000
Monroe County	On T 61, from State Hwy 137 S 1 miles to 170th St	4/15/2025	Federal Aid	\$340,000				\$340,000
25514	HMA Pavement - New		Regional	\$340,000				\$340,000
			Swap					
52677	STP-069()2C-27	FHWA Approved	Total		\$524,000			\$524,000
Iowa Department of	US 69: I-35 Interchange		Federal Aid		\$419,200			\$419,200
Transportation	Bridge Deck Overlay	-	Regional					
			Swap					
44836	STP-S-C093()5E-93	FHWA Approved	Total		\$3,080,000			\$3,080,000
Wayne County	On S 60, from HWY 2 S 3.8 miles to NCL Seymour	7/15/2025	Federal Aid		\$780,000			\$780,000
	PCC Overlay - Unbonded		Regional		\$780,000			\$780,000
			Swap					
52497	BRF-034()38-68	FHWA Approved	Total			\$3,130,000		\$3,130,000
Iowa Department of	US 34: Coal Creek 2.0 mi W of IA 5		Federal Aid			\$2,504,000		\$2,504,000
Transportation	Bridge Replacement	-	Regional					
			Swap					
54723	BRF-034()38-68	FHWA Approved	Total			\$1,139,000		\$1,139,000
Iowa Department of	US 34: Cedar Creek 4.4 mi W of IA 5		Federal Aid			\$911,200		\$911,200
Transportation	Bridge Rehabilitation		Regional					
			Swap					
54593	BRF-065()38-93	FHWA Approved	Total			\$167,000		\$167,000
Iowa Department of	US 65: Drainage Ditch 2.8 mi N of IA 2	1.1	Federal Aid			\$133,600		\$133,600
Transportation	Pave	-	Regional					
			Swap					
			Jiiup					

Project ID	Project Number	Approval Level	2025	2026	2027	2028	Totals
Sponsor	Location	<b>Letting Date</b>					
STIP ID	Work Codes						

#### STBG

51151	STP-S-C020(R25)5E-20	FHWA Approved	Total	\$4,000,000		\$4,000,000
Clarke County	On R 25, from H45 N 5.0 miles to Hwy 34		Federal Aid	\$1,000,000		\$1,000,000
	Pavement Rehab		Regional	\$1,000,000		\$1,000,000
			Swap			
2882	STP-S-C059(35)5E-59	FHWA Approved	Total	\$600,000		\$600,000
Lucas County	On 500th Street, from Chariton to 320th Avenue	6/15/2027	Federal Aid	\$350,000		\$350,000
	Subdrains		Regional	\$350,000		\$350,000
			Swap			
55668	BRF-005()38-04	FHWA Approved	Total		\$640,000	\$640,000
Iowa Department of	IA 5: Drainage Ditch 0.4 mi N of Co Rd T30		Federal Aid		\$512,000	\$512,000
Transportation	Pave		Regional			
			Swap			
55599	BRF-014()38-59	FHWA Approved	Total		\$4,380,000	\$4,380,000
Iowa Department of	IA 14: At the Jct US 34 in Chariton		Federal Aid		\$3,504,000	\$3,504,000
Transportation	Pave		Regional			
			Swap			
54695	BRF-034()38-59	FHWA Approved	Total		\$1,593,000	\$1,593,000
Iowa Department of	US 34: BNSF RR 0.1 mi E of W Jct US 65 in Lucas		Federal Aid		\$1,274,400	\$1,274,400
Transportation	Bridge Deck Overlay		Regional			
			Swap			
54694	BRF-034()38-59	FHWA Approved	Total		\$2,465,000	\$2,465,000
Iowa Department of Transportation	US 34: Russell Blvd, BNSF RR, and UP RR E of IA 14 in Chariton		Federal Aid		\$1,972,000	\$1,972,000
Transportation	Bridge Deck Overlay		Regional			
	Bridge Beek Overlay		Swap			
38780	STP-S-C027()5E-27	FHWA Approved	Total		\$4,492,000	\$4,492,000
Decatur County	On J 66, from HWY 69 SE 6.9 miles to Missouri State Line		Federal Aid		\$1,900,000	\$1,900,000
	HMA Resurfacing with Milling		Regional		\$1,900,000	\$1,900,000
	THIS RESULTACING WILL WILLING		Swap			

Project ID	Project Number	Approval Level	2025	2026	2027	2028	Totals
Sponsor	Location	<b>Letting Date</b>					
STIP ID	Work Codes						

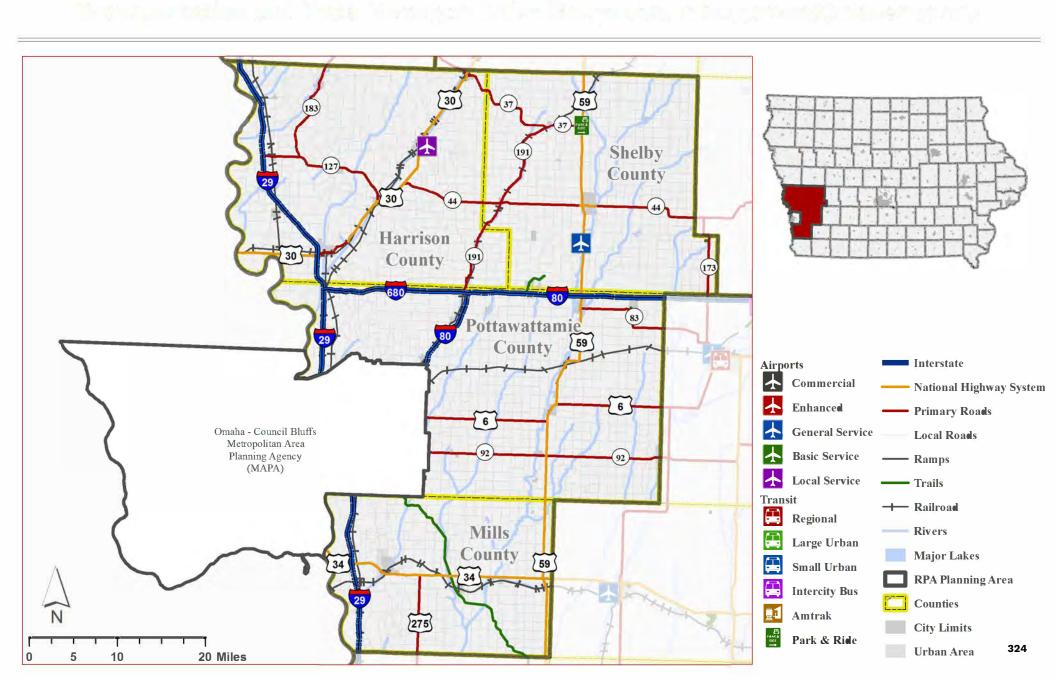
#### SWAP-HSIP

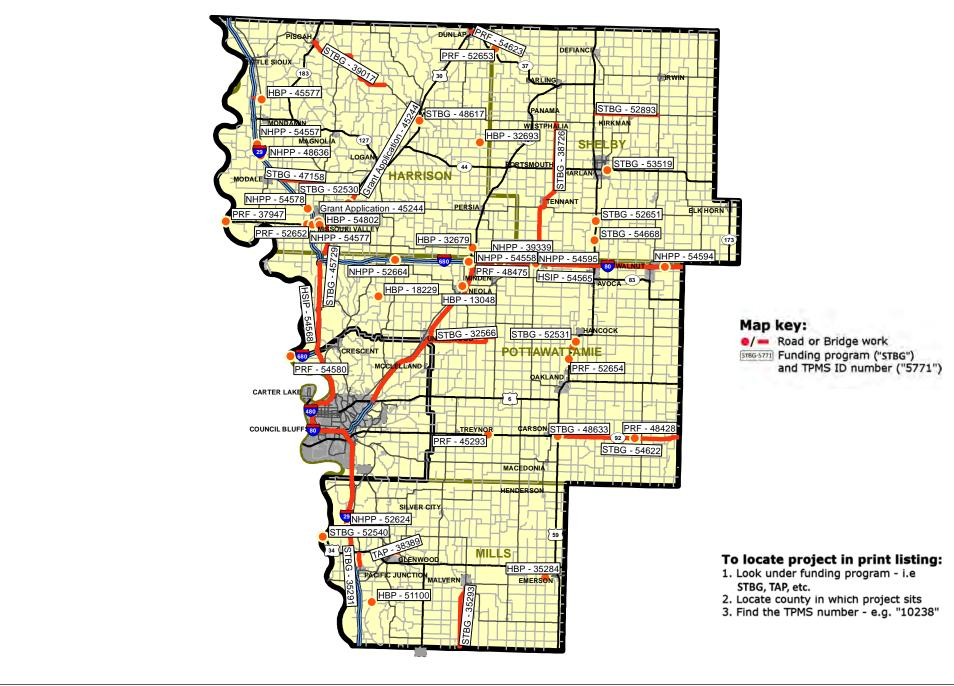
55257	HSIP-SWAP-C004(129)FJ-04	DOT Approved	Total	\$150,000	\$150,000
Appanoose County	On T20 from SCL Cincinnati to Missouri State Line,	11/19/2024	Federal Aid		
	and on T30 from IA-5 to Missouri State Line , 9.2 miles		Regional		
	Pavement Markings		Swap	\$120,000	\$120,000
55004	HSIP-SWAP-C026(139)FJ-26	DOT Approved	Total	\$420,000	\$420,000
Davis County	On Ice Ave, from Hwy 63 North to 180th St & on	7/16/2024	Federal Aid		
	180th St, from Ice Ave East to Kelp Ave	_	Regional		
	Seal Coat		Swap	\$420,000	\$420,000

# **MAPA Transportation Planning Affiliation (RPA 18)**

2222 Cuming Street, Omaha, NE 68102

Phone: 402-444-6866 | www.mapacog.org





**RPA-18 - Metropolitan Area Planning Agency** 

## **RPA 18**

Project Number	Approval Level		2025	2026	2027	2028	Totals
Location	<b>Letting Date</b>						
Work Codes							
HDP-C078(210)6B-78	FHWA Approved	Total	\$5,500,000				\$5,500,000
On MAGNOLIA RD, Over Mosquito Creek, from 260TH E 1 mile	3/18/2025	Federal Aid	\$4,400,000				\$4,400,000
PCC Pavement - Replace, Bridge Replacement							
		Swap					
BROS-C078(177)8J-78	FHWA Approved	Total	\$1,800,000				\$1,800,000
On 210TH ST, Over PIGEON CREEK, S27 T77	4/15/2025	Federal Aid	\$1,800,000				\$1,800,000
	-	Regional					
вниде керіасеттеті		Swap					
BROS-C043(100)5F-43	FHWA Approved	Total		\$1,800,000			\$1,800,000
On F 66, Over MOSQUITO CREEK, on N. Line of 32-78-41	11/18/2025	Federal Aid		\$1,800,000			\$1,800,000
Bridge Replacement-PPCB	_						
	FHWA Approved	Total					\$750,000
On 215TH ST, Over CREEK, S10 T71 R43	_	Federal Aid		\$750,000			\$750,000
Bridge Replacement		Regional					
		Swap					
BRS-C078()60-78	FHWA Approved	Total		\$2,000,000			\$2,000,000
On G 18, Over BNSF RR, S19 T77 R41		Federal Aid		\$1,600,000			\$1,600,000
Bridge Removal		Regional					
		Swap		\$400,000			\$400,000
BHM-5130()8K-43	FHWA Approved	Total			\$1,000,000		\$1,000,000
In the city of Missouri Valley, On 335TH ST, Over		Federal Aid			\$800,000		\$800,000
·	_	Regional					
Bridge New					\$200,000		\$200,000
	Location Work Codes  HDP-C078(210)6B-78 On MAGNOLIA RD, Over Mosquito Creek, from 260TH E 1 mile PCC Pavement - Replace, Bridge Replacement  BROS-C078(177)8J-78 On 210TH ST, Over PIGEON CREEK, S27 T77 R43 Bridge Replacement  BROS-C043(100)5F-43 On F 66, Over MOSQUITO CREEK, on N. Line of 32-78-41 Bridge Replacement-PPCB  BROS-C065()5F-65 On 215TH ST, Over CREEK, S10 T71 R43 Bridge Replacement  BRS-C078()60-78 On G 18, Over BNSF RR, S19 T77 R41 Bridge Removal  BHM-5130()8K-43	Location Work Codes  HDP-C078(210)6B-78 On MAGNOLIA RD, Over Mosquito Creek, from 260TH E 1 mile PCC Pavement - Replace, Bridge Replacement  BROS-C078(177)8J-78 On 210TH ST, Over PIGEON CREEK, S27 T77 R43 Bridge Replacement  BROS-C043(100)5F-43 On F 66, Over MOSQUITO CREEK, on N. Line of 32-78-41 Bridge Replacement-PPCB  BROS-C065()5F-65 On 215TH ST, Over CREEK, S10 T71 R43 Bridge Replacement  BRS-C078()60-78 On G 18, Over BNSF RR, S19 T77 R41 Bridge Removal  BHM-5130()8K-43 In the city of Missouri Valley, On 335TH ST, Over WILLOW RIVER, S16 T78 R44	Location Work Codes  HDP-C078(210)6B-78 On MAGNOLIA RD, Over Mosquito Creek, from 260TH E 1 mile PCC Pavement - Replace, Bridge Replacement  BROS-C078(177)8J-78 On 210TH ST, Over PIGEON CREEK, S27 T77 R43 Bridge Replacement  BROS-C043(100)5F-43 On F 66, Over MOSQUITO CREEK, on N. Line of 32-78-41 Bridge Replacement-PPCB  BROS-C065()5F-65 On 215TH ST, Over CREEK, S10 T71 R43 Bridge Replacement  BRS-C078()60-78 On G 18, Over BNSF RR, S19 T77 R41 Bridge Removal  BHM-5130()8K-43 In the city of Missouri Valley, On 335TH ST, Over WILLOW RIVER, S16 T78 R44  Bridge Regional Swap  FHWA Approved Total Regional Swap FHWA Approved Total Federal Aid Regional Swap FHWA Approved Total FHWA Approved Total Federal Aid Regional Swap	Location Work Codes  HDP-C078(210)6B-78 On MAGNOLIA RD, Over Mosquito Creek, from 260TH E 1 mile PCC Pavement - Replace, Bridge Replacement  BROS-C078(177)8J-78 On 210TH ST, Over PIGEON CREEK, S27 T77 R43 Bridge Replacement  BROS-C043(100)5F-43 On F 66, Over MOSQUITO CREEK, on N. Line of 32-78-41 Bridge Replacement-PPCB BROS-C065()5F-65 On 215TH ST, Over CREEK, S10 T71 R43 Bridge Replacement  BROS-C078()60-78 On G 18, Over BNSF RR, S19 T77 R41 Bridge Removal  BROS-C078()8K-43 FHWA Approved Total Regional Swap FHWA Approved Total Federal Aid Regional Swap	Location   Work Codes	Location   Work Codes	Letting Date   Work Codes   Letting Date     Letting Date     Work Codes     Letting Date     Letting Date     Letting Date     Letting Date   Letting Date   Letting Date   Letting Date   Letting Date   Letting Date   Letting Date   Letting Date   Letting Date   Letting Date   Letting Date   Letting Date   Letting Date   Letting Date   Letting Date   Letting Date   Letting Date   Letting Date   Letting Date   Letting Date   Letting Date   Letting Date   Letting Date   Letting Date   Letting Date   Letting Date   Letting Date   Letting Date   Letting Date   Letting Date   Letting Date   Letting Date   Letting Date   Letting Date   Letting Date   Letting Date   Letting Date   Letting Date   Letting Date   Letting Date   Letting Date   Letting Date   Letting Date   Letting Date   Letting Date   Letting Date   Letting Date   Letting Date   Letting Date   Letting Date   Letting Date   Letting Date   Letting Date   Letting Date   Letting Date   Letting Date   Letting Date   Letting Date   Letting Date   Letting Date   Letting Date   Letting Date   Letting Date   Letting Date   Letting Date   Letting Date   Letting Date   Letting Date   Letting Date   Letting Date   Letting Date   Letting Date   Letting Date   Letting Date   Letting Date   Letting Date   Letting Date   Letting Date   Letting Date   Letting Date   Letting Date   Letting Date   Letting Date   Letting Date   Letting Date   Letting Date   Letting Date   Letting Date   Letting Date   Letting Date   Letting Date   Letting Date   Letting Date   Letting Date   Letting Date   Letting Date   Letting Date   Letting Date   Letting Date   Letting Date   Letting Date   Letting Date   Letting Date   Letting Date   Letting Date   Letting Date   Letting Date   Letting Date   Letting Date   Letting Date   Letting Date   Letting Date   Letting Date   Letting Date   Letting Date   Letting Date   Letting Date   Letting Date   Letting Date   Letting Date   Letting Date   Letting Date   Letting Date   Letting Date   Letting Date   Letting Date   Letting Date   Letting Dat

Project ID	Project Number	Approval Level	2025	2026	2027	2028	Totals
Sponsor	Location	<b>Letting Date</b>					
STIP ID	Work Codes						
HBP							

32693	BROS-C043(Cass2)8J-43	FHWA Approved	Total	\$580,000		\$580,000
Harrison County	On VIENNA AVE, Over PIGEON CREEK, from		Federal Aid	\$580,000		\$580,000
	220th St. S 0.3 miles		Regional			
	Bridge Replacement		Swap			
50891	BROS-C005()8J-05	FHWA Approved	Total		\$300,000	\$300,000
Shelby County	On ZINNIA RD, Over ELKHORN CREEK, S6 T78		Federal Aid		\$300,000	\$300,000
	Bridge Replacement		Regional			
	Bridge Replacement		Swap			
52338	BROS-C043(Lcn4)5F-43	FHWA Approved	Total		\$950,000	\$950,000
Harrison County	On F14 (110th Street), Over WILLOW RIVER, 0.25 mi. W. Quay Ave.		Federal Aid		\$950,000	\$950,000
			Regional			
	Bridge Replacement-PPCB		Swap			
53468	BRS-C043(Mag9)60-43	FHWA Approved	Total		\$400,000	\$400,000
Harrison County	On L 23, Over ALLEN CREEK, S17 T80 R43		Federal Aid		\$320,000	\$320,000
	Bridge Replacement		Regional			
			Swap		\$80,000	\$80,000
52899	BRS-C083()60-83	FHWA Approved	Total		\$600,000	\$600,000
Shelby County	On F 58, Over SILVER CREEK		Federal Aid		\$480,000	\$480,000
	Bridge Replacement-CCS		Regional			
			Swap		\$120,000	\$120,000

### ILL

53326	ILL-C078()92-78	FHWA Approved	Total		\$3,000,000	\$3,000,000
Pottawattamie	On OLD MORMON BRG RD (G37), from I29 E to		Federal Aid			
County	OLD LINCOLN HIGHWAY (L20)		Regional			
	PCC Pavement - Replace		Swap			

Project ID	Project Number	Approval Level		2025	2026	2027	2028	Totals
Sponsor	Location	<b>Letting Date</b>						
STIP ID	Work Codes							
LL								
53336	ILL-C078()92-78	FHWA Approved	Total				\$20,000,000	\$20,000,000
Pottawattamie County	On Tamarack Road (G18), from Railroad Highway (G8L) E to Highway 59		Federal Aid					
County	HMA Pavement - Replace		Regional					
	Tima Pavement - Replace		Swap					
MISC								
54896	MISC-USFWD1R11()XX-	FHWA Approved	Total	\$500,000				\$500,000
U.S. Fish and Wildlife	DeSoto NWR: Rehabilitate Southgate Rec Area and		Federal Aid	\$500,000				\$500,000
Service 25641	Gravel Improvement to Boat Ramp Parking Miscellaneous		Regional					
25041	Miscellarieous		Swap					
NHPP		1			'		'	
55617	IMX-029()02-65	FHWA Approved	Total	\$6,093,000				\$6,093,000
Iowa Department of	I 29: Fremont Co Line to 0.7 mi S of US 34 (SB)		Federal Aid	\$5,483,700				\$5,483,700
Transportation	Pave		Regional					
25355			Swap					
39339	IMX-080()02-78	FHWA Approved	Total	\$3,818,000				\$3,818,000
lowa Department of	I 80: Keg Creek 0.8 mi E of Co Rd L66 (EB/WB)		Federal Aid	\$3,436,200				\$3,436,200
Transportation 25354	Bridge Widening, Right of Way		Regional					
25354			Swap					
55692	IMX-080()02-78	FHWA Approved	Total		\$1,500,000			\$1,500,000
Iowa Department of Transportation	I 80: 0.4 mi NE of Rest Area to Cass Co Line – Various Locations		Federal Aid		\$1,350,000			\$1,350,000
Transportation	Pave		Regional					
	rave		Swap					
52664	IMX-880()02-78	FHWA Approved	Total		\$1,777,000			\$1,777,000
Iowa Department of	I 880: Co Rd L34 Interchange		Federal Aid		\$1,599,300			\$1,599,300
Transportation	Bridge Deck Overlay		Regional					
			Swap					

Project ID	Project Number	Approval Level		2025	2026	2027	2028	Totals
Sponsor	Location	Letting Date						
STIP ID	Work Codes							
NHPP								
54558	IMX-880()02-78	FHWA Approved	Total		\$1,948,000			\$1,948,000
Iowa Department of	I 880: Mosquito Creek 0.5 mi E of IA 191 (EB)		Federal Aid		\$1,753,200			\$1,753,200
Transportation	Pave		Regional					
			Swap					
52691	IMX-880()02-78	FHWA Approved	Total		\$3,523,000			\$3,523,000
Iowa Department of	I 880: BNSF RR 0.3 mi E of IA 191		Federal Aid		\$3,170,700			\$3,170,700
Transportation	Bridge Rehabilitation		Regional					
			Swap					
45244	NHSX-030()3H-43	FHWA Approved	Total		\$9,929,000	\$52,698,000		\$62,627,000
Iowa Department of	US 30: Missouri Valley Bypass		Federal Aid		\$7,943,200	\$42,158,400		\$50,101,600
Transportation	Pave, Bridge New, Grading		Regional					
			Swap					
54577	IMX-029()02-43	FHWA Approved	Total			\$2,960,000		\$2,960,000
Iowa Department of	I 29: At the US 30 Interchange (SB)		Federal Aid			\$2,664,000		\$2,664,000
Transportation	Bridge Rehabilitation		Regional					
			Swap					
54578	IMX-029()02-43	FHWA Approved	Total			\$2,619,000		\$2,619,000
Iowa Department of	I 29: Allen Creek 1.9 mi N of US 30 (NB/SB)		Federal Aid			\$2,357,100		\$2,357,100
Transportation	Bridge Rehabilitation		Regional					
			Swap					
54557	IMX-029()02-43	FHWA Approved	Total			\$4,500,000		\$4,500,000
Iowa Department of	I 29: Burcham Creek 2.7 mi S of IA 127 (NB/SB)		Federal Aid			\$4,050,000		\$4,050,000
Transportation	Bridge Replacement		Regional					
			Swap					
54594	IMX-080()02-78	FHWA Approved	Total			\$1,125,000		\$1,125,000
Iowa Department of	I 80: Stream 1.6 mi E of Co Rd M47	P.F. 1100	Federal Aid			\$1,012,500		\$1,012,500
Transportation	Pave		Regional			-		. ,
			Regional					

Swap

Project ID	Project Number	Approval Level		2025	2026	2027	2028	Totals
Sponsor	Location	Letting Date						
STIP ID	Work Codes							
NHPP				<u> </u>			·	
54595	IMX-080()02-78	FHWA Approved	Total			\$576,000		\$576,000
lowa Department of	I 80: Drainage Ditch 0.3 mi W of Co Rd M16		Federal Aid			\$518,400		\$518,400
Transportation	Pave		Regional					
			Swap					
55619	IMX-029()02-78	FHWA Approved	Total				\$2,690,000	\$2,690,000
lowa Department of	I 29: At the I-880 Interchange (NB/SB)		Federal Aid				\$2,421,000	\$2,421,000
Transportation	Pave		Regional					
			Swap					
55618	IMX-080()02-78	FHWA Approved	Total				\$5,081,000	\$5,081,000
Iowa Department of	I 80: W Nishnabotna River to 0.7 mi E of Rest Area		Federal Aid				\$4,572,900	\$4,572,900
Transportation	(EB)		Regional					
	Pave		Swap					
55616	IMX-880()02-78	FHWA Approved	Total				\$750,000	\$750,000
Iowa Department of	I 880: At the IA 191 Interchange (WB)		Federal Aid				\$675,000	\$675,000
Transportation	Pave		Regional					
			Swap					
55615	IMX-880()02-78	FHWA Approved	Total				\$2,500,000	\$2,500,000
Iowa Department of	I 880: UP RR and Co Rd L20 0.5 mi E of I-29		Federal Aid				\$2,250,000	\$2,250,000
Transportation	(EB/WB)		Regional					
	Pave		Swap					
55693	NHSX-059()3H-78	FHWA Approved	Total				\$6,517,000	\$6,517,000
Iowa Department of	US 59: In Avoca, Pershing St to S of Co Rd F66		Federal Aid				\$5,213,600	\$5,213,600
Transportation	Pave		Regional					
			Swap					
PRF				'	<u> </u>		-	
37947	BRFN-030()39-43	FHWA Approved	Total	\$35,000	\$35,000	\$35,000	\$35,000	\$140,000
Iowa Department of	US 30: Missouri River E of Blair Nebraska (State		Federal Aid					
Transportation	Share)		Regional					
25237	Bridge Cleaning		Swap					

Project ID	Project Number	Approval Level	2025	2026	2027	2028	Totals
Sponsor	Location	Letting Date					
STIP ID	Work Codes						

#### PRF

37979	BRFN-034()39-65	FHWA Approved	Total	\$25,000	\$25,000	\$25,000	\$25,000	\$100,000
Iowa Department of	US 34: Missouri River N of Plattsmouth Nebraska (State Share)		Federal Aid					
Transportation	_		Regional					
25238	Bridge Cleaning		Swap					
55620	IMN-029()0E-43	FHWA Approved	Total	\$235,000				\$235,000
Iowa Department of	I 29: Mitigation - Old Soldier River Ditch RCB Culvert		Federal Aid					
Transportation	Wetland Mitigation		Regional					
25234			Swap					
48577	IMN-080()0E-78	FHWA Approved	Total	\$3,323,000				\$3,323,000
Iowa Department of Transportation	I 80: Abandoned RR 3.0 mi E of I-880 (Bridge Removal) (EB/WB)		Federal Aid					
25235			Regional					
25235	Grading, Right of Way		Swap					
55696	NHSN-030()2R-43	FHWA Approved	Total	\$128,000				\$128,000
Iowa Department of	US 30: Mitigation - Stream 3.4 mi E of IA 44 Culvert		Federal Aid					
Transportation	Wetland Mitigation		Regional					
25236			Swap					
48536	STPN-034()2J-65	FHWA Approved	Total	\$512,000				\$512,000
Iowa Department of	US 34: Missouri River N of Plattsmouth Nebraska		Federal Aid					
Transportation	Traffic Signs		Regional					
25353			Swap					
48428	STPN-092()2J-78	FHWA Approved	Total	\$1,406,000				\$1,406,000
Iowa Department of	IA 92: Indian Creek 0.7 mi W of Co Rd M47		Federal Aid					
Transportation	Culvert Replacement, Right of Way		Regional					
25239			Swap					
55695	STPN-092()2J-78	FHWA Approved	Total	\$178,000				\$178,000
Iowa Department of	IA 92: Mitigation - Indian Creek RCB Culvert		Federal Aid					
Transportation	Wetland Mitigation		Regional					
25352			Swap					

Project ID	Project Number	Approval Level		2025	2026	2027	2028	Totals
Sponsor	Location	Letting Date						
STIP ID	Work Codes							
PRF								
52652	BRFN-030()39-43	FHWA Approved	Total		\$441,000			\$441,000
Iowa Department of	US 30: Allen Creek 0.9 mi W of I-29		Federal Aid					
Transportation	Bridge Deck Overlay		Regional					
			Swap					
52653	BRFN-037()39-83	FHWA Approved	Total		\$909,000			\$909,000
Iowa Department of	IA 37: Mill Creek 3.7 mi E of US 30		Federal Aid					
Transportation	Bridge Deck Overlay		Regional					
			Swap					
52654	BRFN-059()39-78	FHWA Approved	Total		\$245,000			\$245,000
Iowa Department of	US 59: Drainage Ditch 2.4 mi N of N Jct US 6		Federal Aid					
Transportation	Bridge Deck Overlay		Regional					
			Swap					
48475	IMN-080()0E-78	FHWA Approved	Total		\$1,377,000			\$1,377,000
Iowa Department of Transportation	I 80: 0.4 mi E of I-880 to 0.1 mi W of Silver Creek Bridge (WB)		Federal Aid					
Transportation	Pavement Rehab		Regional					
	T dverilent rends		Swap					
52650	IMN-029()0E-78	FHWA Approved	Total				\$3,276,000	\$3,276,000
Iowa Department of	I 29: Co Rd L19 Interchange		Federal Aid					
Transportation	Bridge New		Regional					
			Swap					
STBG								
48617	BRF-030()38-43	FHWA Approved	Total	\$1,126,852				\$1,126,852
Iowa Department of	US 30: Stream 3.4 mi E of IA 44		Federal Aid	\$901,482				\$901,482
Transportation	RCB Culvert Replacement - Twin Box, Right of		Regional					
25232	Way		Swap					
48633	BRF-059()38-78	FHWA Approved	Total	\$1,103,000	\$4,116,000			\$5,219,000
Iowa Department of	US 59: At Jct IA 92		Federal Aid	\$882,400	\$3,292,800			\$4,175,200
Transportation	Bridge Replacement, Right of Way		Regional					

Regional

Swap

25233

Project ID	Project Number	Approval Level	2025	2026	2027	2028	Totals
Sponsor	Location	<b>Letting Date</b>					
STIP ID	Work Codes						

### STBG

45729	STP-S-C043(99)5E-43	FHWA Approved	Total	\$1,105,000		\$1,105,000
Harrison County	On Loess Hills Trail, Under CCP RR, from Pott Co.	4/15/2025	Federal Aid	\$884,000		\$884,000
25444	Line N 3.4 miles to North of 1st Ave		Regional	\$884,000		\$884,000
	HMA Resurfacing		Swap			
38726	STP-S-C083(88)5E-83	FHWA Approved	Total	\$2,250,000		\$2,250,000
Shelby County	On M-16, from City Limits of Shelby, Iowa North to	5/20/2025	Federal Aid	\$1,800,000		\$1,800,000
25571	County Road F-32		Regional	\$1,800,000		\$1,800,000
	Pavement Rehab		Swap			
53519	TAP-R-3275(606)8T-83	FHWA Approved	Total	\$506,000		\$506,000
Harlan	In the city of Harlan, water trail improvements on the	2/18/2025	Federal Aid	\$273,000		\$273,000
25078	West Nishnabotna River at Maple Road.		Regional	\$273,000		\$273,000
			Swap			
52530	BRF-030()38-43	FHWA Approved	Total		\$1,800,000	\$1,800,000
lowa Department of	US 30: Stream 0.8 mi E of Co Rd F58		Federal Aid		\$1,440,000	\$1,440,000
Transportation	Bridge New, Right of Way		Regional			
			Swap			
52540	BRF-034()38-65	FHWA Approved	Total		\$6,390,000	\$6,390,000
Iowa Department of Transportation	US 34: Missouri River N of Plattsmouth, Nebraska (State Share)		Federal Aid		\$5,112,000	\$5,112,000
	Bridge Deck Overlay		Regional Swap			
52532	BRF-059()38-78	FHWA Approved	Total		\$1,884,000	\$1,884,000
Iowa Department of	US 59: Stream 1.5 mi S of Co Rd G30		Federal Aid		\$1,507,200	\$1,507,200
Transportation	Bridge New, Wetland Mitigation, Right of Way		Regional			
			Swap			
52531	BRF-059()38-78	FHWA Approved	Total		\$2,017,000	\$2,017,000
Iowa Department of	US 59: Stream 0.9 mi S of Co Rd G30		Federal Aid		\$1,613,600	\$1,613,600
Transportation	Bridge New, Right of Way		Regional			
			Swap			

Project ID	Project Number	Approval Level	202	5 2026	2027	2028	Totals
Sponsor	Location	<b>Letting Date</b>					
STIP ID	Work Codes						

#### STBG

52651	BRF-059()38-83	FHWA Approved	Total	\$961,000		\$961,000
Iowa Department of	US 59: West Nishnabotna River 0.8 mi S of Co Rd F58		Federal Aid	\$768,800		\$768,800
Transportation		_	Regional			
	Bridge Deck Overlay		Swap			
47158	STP-S-C043(F50)5E-43	FHWA Approved	Total	\$1,440,000		\$1,440,000
Harrison County	On F-50 (270th St.), from I-29 E 4.7 miles to Loess		Federal Aid	\$640,000		\$640,000
	Hills Trail	_	Regional	\$640,000		\$640,000
	HMA Pavement - Replace		Swap			
35293	STP-S-C065()5E-65	FHWA Approved	Total	\$2,000,000		\$2,000,000
Mills County	On L 63, from Malvern city limits south		Federal Aid	\$1,250,000		\$1,250,000
	approximately 4 miles to Paddock Ave	_	Regional	\$1,250,000		\$1,250,000
	HMA Resurfacing		Swap			
54668	BRF-059()38-83	FHWA Approved	Total		\$848,000	\$848,000
Iowa Department of	US 59: Drainage Ditch 2.6 mi N of I-80		Federal Aid		\$678,400	\$678,400
Transportation	Pave		Regional			
			Swap			
32117	STP-S-C043(LHTrl2)5E-43	FHWA Approved	Total		\$1,200,000	\$1,200,000
Harrison County	On L 20, from Missour Valley N 4.3 miles to L23		Federal Aid		\$550,000	\$550,000
	HMA Resurfacing, HMA Paved Shoulder - New		Regional		\$550,000	\$550,000
			Swap			
32566	STP-S-C078()5E-78	FHWA Approved	Total		\$1,925,000	\$1,925,000
Pottawattamie County			Federal Aid		\$325,000	\$325,000
	E 8 miles to 340th Street (L66)	_	Regional		\$325,000	\$325,000
	HMA Pavement - Replace, Patching, Pavement Planing		Swap			
52893	STP-S-C083()5E-83	FHWA Approved	Total		\$2,100,000	\$2,100,000
Shelby County	On F-32, from Highway 59 E to M-47		Federal Aid		\$1,063,589	\$1,063,589
	HMA Pavement - Replace		Regional		\$1,063,589	\$1,063,589
			Swap			

Project ID	Project Number	Approval Level		2025	2026	2027	2028	Totals
Sponsor	Location	<b>Letting Date</b>						
STIP ID	Work Codes							
STBG								
55694	BRF-037()38-43	FHWA Approved	Total				\$4,875,000	\$4,875,000
Iowa Department of	IA 37: Boyer River 0.1 mi W of US 30		Federal Aid				\$3,900,000	\$3,900,000
Transportation	Bridge New, Right of Way		Regional					
			Swap					
55697	BRF-059()38-65	FHWA Approved	Total				\$3,750,000	\$3,750,000
Iowa Department of	US 59: At the Jct US 34		Federal Aid				\$3,000,000	\$3,000,000
Transportation	Pave		Regional					
			Swap					
39017	STP-S-C043(F20L)5E-43	FHWA Approved	Total				\$2,145,000	\$2,145,000
Harrison County	On F20-F20L, from Soldier River bridge in Pisgah		Federal Aid				\$1,145,000	\$1,145,000
	SE 11 miles to Willow Creek Bridge		Regional				\$1,145,000	\$1,145,000
	HMA Resurfacing		Swap					
36974	STP-S-C065()5E-65	FHWA Approved	Total				\$1,975,000	\$1,975,000
Mills County	M16 (360th St.) from US HWY 34 south 6 miles		Federal Aid				\$975,000	\$975,000
	through the city of Hastings to Paddock Ave		Regional				\$975,000	\$975,000
	Pavement Rehab/Widen		Swap					
53380	STP-S-C078()5E-78	FHWA Approved	Total				\$3,170,000	\$3,170,000
Pottawattamie County	On L 34, from 750' South of G30 N to Potato Creek		Federal Aid				\$2,270,000	\$2,270,000
	Bridge		Regional				\$2,270,000	\$2,270,000
	HMA Pavement - Replace		Swap					
TAP								
55569	TAP-R-4482()8T-43	FHWA Approved	Total	\$1,231,771				\$1,231,771
Logan	In the city of Logan, trail connection from 4th St N		Federal Aid	\$985,417				\$985,417
25179	along IA 127 to Logan-Magnolia School		Regional	\$333,205				\$333,205
	PCC Sidewalk/Trail		Swap					
PA Note: Statewide TA	Set Aside \$652,212							
26699	TAP-R-C078(184)8T-78	FHWA Approved	Total	\$936,000				\$936,000
Pottawattamie County	On Railroad Highway, from Council Bluffs N 27 Miles	1/21/2026	Federal Aid	\$200,000				\$200,000
Conservation Board 25105	to Neola and Crescent		Regional	\$200,000				\$200,000
20100	Ped/Bike Miscellaneous, Ped/Bike Development		Swap					

Project ID	Project Number	Approval Level		2025	2026	2027	2028	Totals
Sponsor	Location	on Letting Date						
STIP ID	Work Codes							
TAP								
55911	TAP-R-C083(90)8T-83	FHWA Approved	Total	\$965,607				\$965,607
Shelby County	In Shelby County, trail connection from 1380th St N	2/18/2025	Federal Aid	\$247,694				\$247,694
Board of Supervisors	along IA 191 to F32		Regional	\$247,694				\$247,694
25673	PCC Sidewalk/Trail		Swap					
39439	TAP-U-2955(608)8I-65	FHWA Approved	Total	\$141,250				\$141,250
Glenwood	In the city of Glenwood, On East Sharp Street	7/15/2025	Federal Aid	\$113,000				\$113,000
25114	walking/bike trail, from Vine Street to Lake Drive		Regional	\$113,000				\$113,000
	Ped/Bike Paving		Swap					
38389	TAP-U-2955(609)8I-65	FHWA Approved	Total	\$1,255,000				\$1,255,000
Glenwood	In the city of Glenwood, On Pedestrian trail south of E	7/15/2025	Federal Aid	\$72,000				\$72,000
25115	Sharp Street in Glenwood Lake Park for 2.5 Miles		Regional	\$72,000				\$72,000
	Ped/Bike Grade & Ded/Bike Structures, Ped/Bike Development		Swap					



# FEDERAL TRANSIT ADMINISTRATION PROGRAMS

### RPA 0 / Statewide

Project ID Sponsor	Funds Approval Level	Project Type	Description Options Vehicle Unit Number		2025	2026	2027	2028	Totals
11242	5311	Operations	Intercity Bus Assistance Program	Total	\$7,026,446				\$7,026,446
RPA 0 / Statewide	FTA Approved			FA	\$3,513,223				\$3,513,223
				DOT					
11243	5311	Operations	RTAP Program	Total	\$294,938				\$294,938
RPA 0 / Statewide	FTA Approved			FA	\$294,938				\$294,938
				DOT					
11244	STA	Operations	Urban Fellowships	Total	\$125,000				\$125,000
RPA 0 / Statewide	FTA Approved			FA					
				DOT	\$125,000				\$125,000
11245	5311	Operations	Interregional Express Bus (IRXB)	Total	\$1,596,000				\$1,596,000
RPA 0 / Statewide	FTA Approved			FA	\$1,596,000				\$1,596,000
				DOT					

#### MPO 22 / AAMPO

Project ID Sponsor	Funds Approval Level	Project Type	Description Options Vehicle Unit Number		2025	2026	2027	2028	Totals
11415	5339	Capital	Heavy Duty Bus (40-42 ft)	Total	\$591,741				\$591,741
Ames Transit Agency (CyRide)	FTA Approved		UFRC,Low Floor,Biodiesel	FA	\$502,979				\$502,979
(Cyrtide)			Unit # 09070	DOT					
11416	5339	Capital	Heavy Duty Bus (40-42 ft)	Total	\$591,741				\$591,741
Ames Transit Agency (CyRide)	FTA Approved		UFRC,Low Floor,Biodiesel	FA	\$502,979				\$502,979
(Cyrtiac)			Unit # 09071	DOT					
11417	5339	Capital	Heavy Duty Bus (40-42 Ft.)	Total	\$591,741				\$591,741
Ames Transit Agency (CyRide)	FTA Approved		UFRC,Low Floor,Biodiesel	FA	\$502,979				\$502,979
(=):=)			Unit # 09072	DOT					
11421	5339	Capital	Heavy Duty Bus (40-42 ft.)	Total	\$591,741				\$591,741
Ames Transit Agency (CyRide)	FTA Approved		UFRC,Low Floor,Biodiesel	FA	\$502,979				\$502,979
(O)rtido)			Unit # 09073	DOT					
11422	5339	Capital	Heavy Duty Bus (40-42 ft.)	Total	\$591,741				\$591,741
Ames Transit Agency (CyRide)	ansit Agency FTA Approved UFRC,Lc	UFRC,Low Floor,Biodiesel	FA	\$502,979				\$502,979	
(Cyrtide)			Unit # 09074	DOT					
11423	5339	Capital	Heavy Duty Bus (40-42 ft.)	Total	\$591,741				\$591,741
Ames Transit Agency (CyRide)	FTA Approved		UFRC,Low Floor,Biodiesel	FA	\$502,979				\$502,979
(Cyrtiae)			Unit # 09075	DOT					
11424	5339	Capital	Heavy Duty Bus (40-42 ft.)	Total	\$591,741				\$591,741
Ames Transit Agency (CyRide)	FTA Approved		UFRC,Low Floor,Biodiesel	FA	\$502,979				\$502,979
(Cyrtiae)			Unit # 09076	DOT					
11425	5339	Capital	Heavy Duty Bus (40-42 ft.)	Total	\$591,741				\$591,741
Ames Transit Agency (CyRide)	FTA Approved		UFRC,Low Floor,Biodiesel	FA	\$502,979				\$502,979
(Cyrtide)			Unit # 09077	DOT					
11426	5339	Capital	Heavy Duty Bus (40-42 ft.)	Total	\$639,300				\$639,300
Ames Transit Agency (CyRide)	FTA Approved		UFRC,Low Floor,Biodiesel	FA	\$543,405				\$543,405
(O) (ide)			Unit # 00504	DOT					
11427	5339	Capital	Heavy Duty Bus (40-42 ft.)	Total	\$639,300				\$639,300
Ames Transit Agency	FTA Approved		UFRC,Low Floor,Biodiesel	FA	\$543,405				\$543,405
(CyRide)			Unit# 00186	DOT					

Project ID Sponsor	Funds Approval Level	Project Type	Description Options Vehicle Unit Number		2025	2026	2027	2028	Totals
11428	5339	Capital	Heavy Duty Bus (40-42 ft.)	Total	\$639,300				\$639,300
Ames Transit Agency (CyRide)	FTA Approved		UFRC,Low Floor,Biodiesel	FA	\$543,405				\$543,405
(O)rtido)			Unit # 00187	DOT					
11429	5339	Capital	Heavy Duty Bus (40-42 ft.)	Total	\$639,300				\$639,300
Ames Transit Agency (CyRide)	FTA Approved		UFRC,Low Floor,Biodiesel	FA	\$543,405				\$543,405
(0). (10)			Unit # 00188	DOT					
11430	5339	Capital	Heavy Duty Bus (40-42 ft.)	Total	\$639,300				\$639,300
Ames Transit Agency (CyRide)	FTA Approved		UFRC,Low Floor,Biodiesel	FA	\$543,405				\$543,405
(-))			Unit # 00189	DOT					
11432	5310,5339	Capital	Light Duty Low-Floor Bus (176" wb)	Total	\$202,975				\$202,975
Ames Transit Agency (CyRide)	FTA Approved		UFRC,VSS,Low Floor	FA	\$172,529				\$172,529
(-)/			Unit # 00390	DOT					
11434	5310,5339	Capital	Light Duty Low-Floor Bus (176" wb)	Total	\$202,975				\$202,975
Ames Transit Agency (CyRide)	Transit Agency FTA Approved UFRC,VSS,Low F	UFRC,VSS,Low Floor	FA	\$172,529				\$172,529	
(Cyrtiae)			Unit # 00391	DOT					
11435	5310,ICAAP	Capital	Light Duty Low-Floor Bus (176" wb)	Total	\$200,680				\$200,680
Ames Transit Agency (CyRide)	FTA Approved		VSS,Low Floor,Biodiesel	FA	\$168,507				\$168,507
(0). ((0))			Unit # 07654	DOT					
11436	5339,ICAAP	Capital	Heavy Duty Bus (40-42 ft.)	Total	\$545,097				\$545,097
Ames Transit Agency (CyRide)	FTA Approved		UFRC,Low Floor,Biodiesel	FA	\$461,958				\$461,958
(0). (10)			Unit # 00953	DOT					
11437	5339,ICAAP	Capital	Heavy Duty Bus (40-42 ft.)	Total	\$545,097				\$545,097
Ames Transit Agency (CyRide)	FTA Approved		UFRC,Low Floor,Biodiesel	FA	\$461,958				\$461,958
(O)rtido)			Unit # 00954	DOT					
11438	5339	Capital	Heavy Duty Bus (40-42 ft.)	Total	\$639,300				\$639,300
Ames Transit Agency (CyRide)	FTA Approved		UFRC,Low Floor,Biodiesel	FA	\$543,405				\$543,405
(0,1100)			Unit # 00126	DOT					
11439	5339	Capital	Heavy Duty Bus (40-42 ft.)	Total	\$639,300				\$639,300
Ames Transit Agency (CyRide)	FTA Approved		UFRC,Low Floor,Biodiesel	FA	\$543,405				\$543,405
(Oyrtide)			Unit# 00127	DOT					

Project ID Sponsor	Funds Approval Level	Project Type	Description Options Vehicle Unit Number		2025	2026	2027	2028	Totals
11440	5339	Capital	Heavy Duty Bus (40-42 ft.)	Total	\$639,300				\$639,300
Ames Transit Agency (CyRide)	FTA Approved		UFRC,Low Floor,Biodiesel	FA	\$543,405				\$543,405
(Cyrride)			Unit # 00128	DOT					
11441	5339	Capital	Heavy Duty Bus (40-42 ft.)	Total	\$639,300				\$639,300
Ames Transit Agency (CyRide)	FTA Approved		UFRC,Low Floor,Biodiesel	FA	\$543,405				\$543,405
(6). 1146)			Unit # 00418	DOT					
11442	5339	Capital	Heavy Duty Bus (40-42 ft.)	Total	\$639,300				\$639,300
Ames Transit Agency (CyRide)	FTA Approved		UFRC,Low Floor,Biodiesel	FA	\$543,405				\$543,405
(Cyrtiae)			Unit # 00419	DOT					
11443	5339	Capital	Heavy Duty Bus (40-42 ft.)	Total	\$639,300				\$639,300
Ames Transit Agency (CyRide)	FTA Approved		UFRC,Low Floor,Biodiesel	FA	\$543,405				\$543,405
(Cyrtiae)			Unit # 00420	DOT					
11444	5339	Capital	Heavy Duty Bus (40-42 ft.)	Total	\$639,300				\$639,300
Ames Transit Agency (CyRide)	FTA Approved		UFRC,Low Floor,Biodiesel	FA	\$543,405				\$543,405
(Cyride)			Unit # 00421	DOT					
11445	5339	Capital	Heavy Duty Bus (40-42 ft.)	Total	\$639,300				\$639,300
Ames Transit Agency (CyRide)	FTA Approved		UFRC,Low Floor,Biodiesel	FA	\$543,405				\$543,405
(Cyrtiae)			Unit # 00422	DOT					
11446	5339	Capital	Heavy Duty Bus (40-42 ft.)	Total	\$639,300				\$639,300
Ames Transit Agency (CyRide)	FTA Approved		UFRC,Low Floor,Biodiesel	FA	\$543,405				\$543,405
(Cyrtiae)			Unit # 00423	DOT					
11447	5339	Capital	Heavy Duty Bus (40-42 ft.)	Total	\$639,300				\$639,300
Ames Transit Agency (CyRide)	FTA Approved		UFRC,Low Floor,Biodiesel	FA	\$543,405				\$543,405
(Cyrtide)			Unit # 00424	DOT					
11448	5339	Capital	Heavy Duty Bus (40-42 ft.)	Total	\$639,300				\$639,300
Ames Transit Agency (CyRide)	FTA Approved		UFRC,Low Floor,Biodiesel	FA	\$543,405				\$543,405
(Syriac)			Unit # 00425	DOT					
11450	5339	Capital	Battery Electric Heavy Duty Bus (40-42 ft.)	Total	\$1,228,412				\$1,228,412
Ames Transit Agency (CyRide)	FTA Approved		UFRC,Low Floor,Biodiesel,Electric	FA	\$1,044,150				\$1,044,150
(O)Trac)			Unit # 00430	DOT					

Project ID Sponsor	Funds Approval Level	Project Type	Description Options Vehicle Unit Number		2025	2026	2027	2028	Totals
11452	5339	Capital	Battery Electric Heavy Duty Bus (40-42 ft.)	Total	\$1,228,412				\$1,228,412
Ames Transit Agency (CyRide)	FTA Approved		UFRC,Low Floor,Biodiesel,Electric	FA	\$1,044,150				\$1,044,150
(O)rtido)			Unit # 00429	DOT					
11454	5339	Capital	Battery Electric Heavy Duty Bus (40-42 ft.)	Total	\$1,228,412				\$1,228,412
Ames Transit Agency (CyRide)	FTA Approved		UFRC,Low Floor,Biodiesel,Electric	FA	\$1,044,150				\$1,044,150
(5). 1135)			Unit # 00431	DOT					
11456	5339	Capital	Battery Electric Heavy Duty Bus (40-42 ft.)	Total	\$1,228,412				\$1,228,412
Ames Transit Agency (CyRide)	FTA Approved		UFRC,Low Floor,Biodiesel,Electric	FA	\$1,044,150				\$1,044,150
(0). 1140)			Unit # 00432	DOT					
11458	PTIG	Other	Fire Mitigation Building Improvements	Total	\$750,000				\$750,000
Ames Transit Agency (CyRide)	FTA Approved			FA					
(O)rtido)				DOT	\$600,000				\$600,000
11478	STBG	Capital	Heavy Duty Bus (40-42 ft.)	Total	\$471,313				\$471,313
Ames Transit Agency (CyRide)	FTA Approved		Diesel,UFRC,VSS,Low Floor,Electric	FA	\$377,050				\$377,050
(O)rtido)			Unit # 09071	DOT					
914	5307,STA	Operations	General Operations	Total	\$15,485,879	\$16,105,314	\$16,739,526	\$17,419,507	\$65,750,226
Ames Transit Agency (CyRide)	FTA Approved			FA	\$4,194,044	\$4,500,000	\$4,500,000	\$4,500,000	\$17,694,044
(6). (10)				DOT	\$1,112,075	\$1,145,437	\$1,179,800	\$1,215,194	\$4,652,506
919	5310	Other	Contracted Paratransit Service	Total	\$285,729	\$375,000	\$375,000	\$375,000	\$1,410,729
Ames Transit Agency (CyRide)	FTA Approved			FA	\$228,583	\$300,000	\$300,000	\$300,000	\$1,128,583
(-)/				DOT					
920	5310	Capital	Associated Transit Improvements	Total	\$80,000	\$80,000	\$80,000	\$80,000	\$320,000
Ames Transit Agency (CyRide)	FTA Approved			FA	\$64,000	\$64,000	\$64,000	\$64,000	\$256,000
(-)/				DOT					
6012	5310	Operations	Annunciator Annual Service Fees	Total	\$132,697	\$136,679	\$140,779	\$145,002	\$555,157
Ames Transit Agency (CyRide)	FTA Approved			FA	\$106,158	\$109,343	\$112,623	\$116,002	\$444,126
(-, )				DOT					
11457	5310	Capital	Infotainment Signage for Annunciators	Total	\$98,661	\$101,621	\$104,670	\$107,810	\$412,762
Ames Transit Agency (CyRide)	FTA Approved			FA	\$78,929	\$81,297	\$83,736	\$86,248	\$330,210
(=), ((=))				DOT					

Project ID Sponsor	Funds Approval Level	Project Type	Description Options Vehicle Unit Number		2025	2026	2027	2028	Totals
11459	5339	Capital	Maintenance/Administrative Facility Expansion Construction	Total		\$15,475,209			\$15,475,209
Ames Transit Agency (CyRide)	FTA Approved			FA		\$12,380,168			\$12,380,168
(5): (35)				DOT					
11460	5339	Capital	Miscellaneous Equipment	Total		\$826,693			\$826,693
Ames Transit Agency (CyRide)	FTA Approved			FA		\$721,354			\$721,354
(5)				DOT					
11465	5339	Other	Workforce Development	Total		\$333,201			\$333,201
Ames Transit Agency (CyRide)	FTA Approved			FA		\$266,561			\$266,561
(-7:)				DOT					
11466	5339	Capital	Heavy Duty Bus (40-42 ft.)	Total		\$664,872			\$664,872
Ames Transit Agency (CyRide)	FTA Approved		UFRC,Low Floor,Biodiesel	FA		\$565,141			\$565,141
(Cyrtiac)			Unit # 00105	DOT					
11467	5339	Capital	Heavy Duty Bus (40-42 ft.)	Total		\$664,872			\$664,872
Ames Transit Agency (CyRide)	FTA Approved		UFRC,Low Floor,Biodiesel	FA		\$565,141			\$565,141
(cyrtiae)			Unit # 00106	DOT					
11468	5339	Capital	Heavy Duty Bus (40-42 ft.)	Total		\$664,872			\$664,872
Ames Transit Agency (CyRide)	FTA Approved		UFRC,Low Floor,Biodiesel	FA		\$565,141			\$565,141
(5)			Unit # 00107	DOT					
11469	5339	Capital	Heavy Duty Bus (40-42 ft.)	Total		\$664,872			\$664,872
Ames Transit Agency (CyRide)	FTA Approved		UFRC,Low Floor,Biodiesel	FA		\$565,141			\$565,141
(5)			Unit # 00108	DOT					
11470	5339	Capital	Heavy Duty Bus (40-42 ft.)	Total		\$664,872			\$664,872
Ames Transit Agency (CyRide)	FTA Approved		UFRC,Low Floor,Biodiesel	FA		\$565,141			\$565,141
(cyrtiae)			Unit # 00109	DOT					
11471	5339	Capital	Heavy Duty Bus (40-42 ft.)	Total		\$664,872			\$664,872
Ames Transit Agency (CyRide)	FTA Approved		UFRC,Low Floor,Biodiesel	FA		\$565,141			\$565,141
(5)1140)			Unit # 00110	DOT					
11472	5339	Capital	Heavy Duty Bus (40-42 ft.)	Total		\$664,872			\$664,872
Ames Transit Agency (CyRide)	FTA Approved		UFRC,Low Floor,Biodiesel	FA		\$565,141			\$565,141
(Office)			Unit # 00180	DOT					

Project ID Sponsor	Funds Approval Level	Project Type	Description Options Vehicle Unit Number		2025	2026	2027	2028	Totals
11473	5339	Capital	Heavy Duty Bus (40-42 ft.)	Total		\$664,872			\$664,872
Ames Transit Agency (CyRide)	FTA Approved		UFRC,Low Floor,Biodiesel	FA		\$565,141			\$565,141
(=): ===)			Unit # 00181	DOT					
11474	5339	Capital	Heavy Duty Bus (40-42 ft.)	Total		\$664,872			\$664,872
Ames Transit Agency (CyRide)	FTA Approved		UFRC,Low Floor,Biodiesel	FA		\$565,141			\$565,141
(0)			Unit # 00182	DOT					
11475	5339	Capital	Heavy Duty Bus (40-42 ft.)	Total		\$664,872			\$664,872
Ames Transit Agency (CyRide)	FTA Approved		UFRC,Low Floor,Biodiesel	FA		\$565,141			\$565,141
(0). 1100)			Unit # 00184	DOT					
11476	5339	Capital	Heavy Duty Bus (40-42 ft.)	Total		\$1,062,445			\$1,062,445
Ames Transit Agency (CyRide)	FTA Approved		UFRC,Low Floor,Biodiesel	FA		\$901,765			\$901,765
(-)/			Unit # 00660	DOT					
11477	5339	Capital	Heavy Duty Bus (40-42 ft.)	Total		\$1,062,445			\$1,062,445
Ames Transit Agency (CyRide)	FTA Approved		UFRC,Low Floor,Biodiesel	FA		\$901,765			\$901,765
(6): 1146)			Unit # 00661	DOT					
11485	5339	Capital	Heavy Duty Bus (40-42 ft)	Total		\$664,872			\$664,872
Ames Transit Agency (CyRide)	FTA Approved		UFRC,Low Floor,Biodiesel	FA		\$565,141			\$565,141
(-,)			Unit # 00183	DOT					

#### **MPO 23 / CMPO**

Project ID Sponsor	Funds Approval Level	Project Type	Description Options Vehicle Unit Number		2025	2026	2027	2028	Totals
6228	5307	Capital	Replace paratransit bus 2877	Total	\$287,000				\$287,000
Cedar Rapids Transit	FTA Approved		Diesel	FA	\$230,000				\$230,000
			Unit # 2877	DOT					
6229	5307	Capital	Replace Heavy Duty Bus 2452	Total	\$548,000				\$548,000
Cedar Rapids Transit	FTA Approved		Diesel	FA	\$438,000				\$438,000
			Unit # 2452	DOT					
11067	5307	Capital	Replace Heavy Duty Bus 2451	Total	\$548,000				\$548,000
Cedar Rapids Transit	FTA Approved		Diesel	FA	\$438,000				\$438,000
			Unit # 2451	DOT					
10368	5307,5310,ST	AOperations	General Ops./Maint./Admin.	Total	\$11,712,000	\$11,812,000	\$11,912,000	\$12,012,000	\$47,448,000
Cedar Rapids Transit	FTA Approved			FA	\$4,662,000	\$4,662,000	\$4,662,000	\$4,662,000	\$18,648,000
				DOT	\$750,000	\$750,000	\$750,000	\$750,000	\$3,000,000
9958	5307	Capital	Replace paratransit bus 2879	Total		\$301,000			\$301,000
Cedar Rapids Transit	FTA Approved		Diesel	FA		\$240,000			\$240,000
			Unit # 2879	DOT					
9960	5339	Capital	Replace Heavy Duty Bus 2441	Total		\$816,290			\$816,290
Cedar Rapids Transit	FTA Approved		Diesel, Hybrid	FA		\$516,290			\$516,290
			Unit # 2441	DOT					
10379	5339	Capital	Replace Heavy Duty Bus 2442	Total		\$575,500			\$575,500
Cedar Rapids Transit	FTA Approved		Diesel, Hybrid	FA		\$436,000			\$436,000
			Unit # 2442	DOT					
11068	5339	Capital	Replace Heavy Duty Bus 2443	Total		\$595,000			\$595,000
Cedar Rapids Transit	FTA Approved		Diesel, Hybrid	FA		\$483,000			\$483,000
			Unit # 2443	DOT					
11069	5339	Capital	Replace Heavy Duty Bus 2444	Total		\$595,000			\$595,000
Cedar Rapids Transit	FTA Approved		Diesel, Hybrid	FA		\$483,000			\$483,000
			Unit # 2444	DOT					
11070	5339	Capital	Replace Heavy Duty Bus 2445	Total		\$575,500			\$575,500
Cedar Rapids Transit	FTA Approved		Diesel, Hybrid	FA		\$436,000			\$436,000
			Unit # 2445	DOT					

#### MPO 23 / CMPO (Cont.)

Project ID Sponsor	Funds Approval Level	Project Type	Description Options Vehicle Unit Number		2025	2026	2027	2028	Totals
10377	5307	Capital	Replace Paratransit Bus 2880	Total			\$316,000		\$316,000
Cedar Rapids Transit	FTA Approved		Diesel	FA			\$252,000		\$252,000
			Unit # 2880	DOT					
11071	5307	Capital	Replace Heavy Duty Bus 2453	Total			\$634,500		\$634,500
Cedar Rapids Transit	FTA Approved		Diesel	FA			\$507,500		\$507,500
			Unit # 2453	DOT					
11072	5307	Capital	Replace Heavy Duty Bus 2454	Total			\$634,500		\$634,500
Cedar Rapids Transit	FTA Approved		Diesel	FA			\$507,500		\$507,500
			Unit # 2454	DOT					
11073	5307	Capital	Replace Heavy Duty Bus 2455	Total				\$666,000	\$666,000
Cedar Rapids Transit	FTA Approved		Diesel	FA				\$532,500	\$532,500
			Unit # 2455	DOT					
11074	5307	Capital	Replace Paratransit Bus 2881	Total				\$332,000	\$332,000
Cedar Rapids Transit	FTA Approved		Diesel	FA				\$265,000	\$265,000
				DOT					
11590	5307	Capital	Replace Heavy Duty Bus 2481	Total				\$666,000	\$666,000
Cedar Rapids Transit	FTA Approved		Diesel,UFRC,VSS,Low Floor	FA				\$532,500	\$532,500
			Unit # 2481	DOT					

#### MPO 24 / MAPA

Project ID Sponsor	Funds Approval Level	Project Type	Description Options Vehicle Unit Number		2025	2026	2027	2028	Totals
3796	5310	Other	Council Bluffs Special Transit Service (STS) Contracting	Total	\$160,000				\$160,000
Council Bluffs Transit	FTA Approved			FA	\$80,000				\$80,000
				DOT					
6087	5310	Capital	Light Duty Bus (158" wb)	Total	\$103,750				\$103,750
Council Bluffs Transit	FTA Approved		Diesel	FA	\$83,000				\$83,000
			Unit # AG8	DOT					

#### MPO 25 / BSRC

Project ID Sponsor	Funds Approval Level	Project Type	Description Options Vehicle Unit Number		2025	2026	2027	2028	Totals
11536	STA	Operations	Transit Comprehensive Operations Analysis	Total	\$400,000				\$400,000
Davenport Public Transit (CitiBus)	FTA Approved			FA	\$320,000				\$320,000
()				DOT					
979	5307,STA	Operations	General Operations	Total	\$4,950,000	\$4,950,000	\$4,950,000	\$4,950,000	\$19,800,000
Davenport Public Transit (CitiBus)	FTA Approved			FA	\$2,935,000	\$2,935,000	\$2,935,000	\$2,935,000	\$11,740,000
(Olabas)				DOT					
981	5310	Operations	ADA Paratransit Assistance	Total	\$1,600,000	\$1,600,000	\$1,600,000	\$1,600,000	\$6,400,000
Davenport Public Transit (CitiBus)	FTA Approved			FA	\$150,000	\$150,000	\$150,000	\$150,000	\$600,000
(Ollibas)				DOT					
985	5307,ARPA	Operations	General Operations	Total	\$840,000	\$875,000	\$915,000	\$955,000	\$3,585,000
Bettendorf Transit	FTA Approved			FA	\$724,500	\$532,000	\$424,500	\$444,350	\$2,125,350
				DOT					
987	5307	Capital	Preventative Maintenance	Total	\$155,000	\$157,500	\$161,250	\$166,250	\$640,000
Bettendorf Transit	FTA Approved			FA	\$124,000	\$126,000	\$129,000	\$133,000	\$512,000
				DOT					
993	5307	Planning	Transit Planning	Total	\$20,000	\$22,000	\$20,250	\$21,250	\$83,500
Bettendorf Transit	FTA Approved			FA	\$16,000	\$17,600	\$16,200	\$17,000	\$66,800
				DOT					
2203	5303	Planning	MPO Transit Planning	Total	\$95,263	\$95,263	\$95,263	\$95,263	\$381,052
MPO 25 / BSRC	FTA Approved			FA	\$76,210	\$76,210	\$76,210	\$76,210	\$304,840
				DOT					
3022	FTA Approved	Operations	JARC Projects, Sat Sub Service, IP Route	Total	\$370,000	\$370,000	\$370,000	\$370,000	\$1,480,000
Davenport Public Transit (CitiBus)				FA					
(Ollibus)				DOT					
3787	5307,5310,ST	AOperations	ADA Operations	Total	\$420,000	\$425,000	\$431,250	\$436,250	\$1,712,500
Bettendorf Transit	FTA Approved			FA	\$366,570	\$362,400	\$375,000	\$381,250	\$1,485,220
				DOT					
5657	5307	Operations	ADP Software	Total	\$5,000	\$5,000	\$5,000	\$5,000	\$20,000
Bettendorf Transit	FTA Approved			FA	\$4,000	\$4,000	\$4,000	\$4,000	\$16,000
				DOT					

#### MPO 25 / BSRC (Cont.)

Project ID Sponsor	Funds Approval Level	Project Type	Description Options Vehicle Unit Number		2025	2026	2027	2028	Totals
10768	5307	Capital	Preventative Maintenance	Total	\$800,000	\$800,000	\$800,000	\$800,000	\$3,200,000
Davenport Public Transit (CitiBus)	FTA Approved			FA	\$640,000	\$640,000	\$640,000	\$640,000	\$2,560,000
				DOT					
10770	5339	Capital	CAD/AVL Software	Total	\$28,000	\$28,000	\$28,000	\$28,000	\$112,000
Davenport Public Transit (CitiBus)	FTA Approved			FA	\$22,400	\$22,400	\$22,400	\$22,400	\$89,600
				DOT					
11535	5339	Capital	Transit Planning and Operations Software	Total	\$24,000	\$24,000	\$24,000	\$24,000	\$96,000
Davenport Public Transit (CitiBus)	FTA Approved			FA	\$19,200	\$19,200	\$19,200	\$19,200	\$76,800
,				DOT					
6540	5307,5339	Capital	Heavy Duty Bus (35-39 ft.)	Total		\$1,800,000	\$1,400,000	\$1,400,000	\$4,600,000
Davenport Public Transit (CitiBus)	FTA Approved			FA		\$1,530,000	\$1,120,000	\$1,120,000	\$3,770,000
				DOT					

#### MPO 26 / DMAMPO

Project ID Sponsor	Funds Approval Level	Project Type	Description Options Vehicle Unit Number		2025	2026	2027	2028	Totals
10538	STBG	Capital	Transit Bus Shelters	Total	\$287,285				\$287,285
Des Moines Area Regional Transit Authority (DART)	FTA Approved			FA	\$229,825				\$229,825
, ,				DOT					
10551	5307	Other	Administrative Staff Compensation Study	Total	\$100,000				\$100,000
Des Moines Area Regional Transit Authority (DART)	FTA Approved			FA	\$80,000				\$80,000
,				DOT					
11343	5307	Planning	Reimagine DART - Planning Study	Total	\$1,000,000				\$1,000,000
Des Moines Area Regional Transit Authority (DART)	FTA Approved			FA	\$800,000				\$800,000
raneit/tailerity (5/11/1)				DOT					
11344	5307,5339	Capital	New Maintenance & Operations Facility - Phase 1	Total	\$13,762,500	\$15,037,500			\$28,800,000
Des Moines Area Regional Transit Authority (DART)	FTA Approved			FA	\$10,862,500	\$12,137,500	)		\$23,000,000
rander addenty (57 av.)				DOT					
11345	5307	Capital	Mobile Ticketing Platform	Total	\$200,000	\$200,000	\$300,000		\$700,000
Des Moines Area Regional Transit Authority (DART)	FTA Approved			FA	\$160,000	\$160,000	\$240,000		\$560,000
,				DOT					
995	STA	Operations	General Operations/Maintenance/Administration	Total	\$2,215,000	\$2,260,000	\$2,305,000	\$2,350,000	\$9,130,000
Des Moines Area Regional Transit Authority (DART)	FTA Approved			FA					
, ,				DOT	\$2,215,000	\$2,260,000	\$2,305,000	\$2,350,000	\$9,130,000
996	5311	Operations	Operations for Rural Services	Total	\$29,850	\$30,625	\$31,250	\$31,875	\$123,600
Des Moines Area Regional Transit Authority (DART)	FTA Approved			FA	\$23,880	\$24,500	\$25,000	\$25,500	\$98,880
, ,				DOT					
997	5310	Operations	Subcontracted Paratransit Operations	Total	\$450,000	\$472,500	\$496,125	\$525,000	\$1,943,625
Des Moines Area Regional Transit Authority (DART)	FTA Approved			FA	\$360,000	\$378,000	\$396,900	\$420,000	\$1,554,900
, ,				DOT					
1020	5307	Operations	Preventive Maintenance	Total	\$3,250,000	\$4,500,000	\$4,500,000	\$4,500,000	\$16,750,000
Des Moines Area Regional Transit Authority (DART)	FTA Approved			FA	\$2,600,000	\$3,600,000	\$3,600,000	\$3,600,000	\$13,400,000
				DOT					
1021	5307	Operations	ADA Paratransit	Total	\$625,000	\$625,000	\$625,000	\$625,000	\$2,500,000
Des Moines Area Regional Transit Authority (DART)	FTA Approved			FA	\$500,000	\$500,000	\$500,000	\$500,000	\$2,000,000
				DOT					

#### MPO 26 / DMAMPO (Cont.)

Project ID Sponsor	Funds Approval Level	Project Type	Description Options Vehicle Unit Number		2025	2026	2027	2028	Totals
1024	5307	Capital	Admin and Passenger Facility Engineering and Design	Total	\$25,000	\$38,000	\$25,000	\$38,000	\$126,000
Des Moines Area Regional Transit Authority (DART)	FTA Approved			FA	\$20,000	\$30,400	\$20,000	\$30,400	\$100,800
,				DOT					
1026	5307	Capital	Facility Renovations	Total	\$350,000	\$400,000	\$275,000	\$250,000	\$1,275,000
Des Moines Area Regional Transit Authority (DART)	FTA Approved			FA	\$280,000	\$320,000	\$220,000	\$200,000	\$1,020,000
, ,				DOT					
1027	5307	Capital	Security/Safety Improvements at Facilities	Total	\$165,500	\$174,700	\$178,350	\$182,500	\$701,050
Des Moines Area Regional Transit Authority (DART)	FTA Approved			FA	\$132,400	\$139,760	\$142,680	\$146,000	\$560,840
, ,				DOT					
1028	5307	Capital	Shop and Garage Equipment	Total	\$1,500,000	\$1,500,000	\$50,000	\$50,000	\$3,100,000
Des Moines Area Regional Transit Authority (DART)	FTA Approved			FA	\$1,200,000	\$1,200,000	\$40,000	\$40,000	\$2,480,000
, ,				DOT					
1032	5307	Capital	Associated Transit Improvements	Total	\$200,000	\$200,000	\$200,000	\$200,000	\$800,000
Des Moines Area Regional Transit Authority (DART)	FTA Approved			FA	\$160,000	\$160,000	\$160,000	\$160,000	\$640,000
, ,				DOT					
1042	5307	Capital	Support Vehicles	Total	\$450,000	\$150,000	\$50,000	\$50,000	\$700,000
Des Moines Area Regional Transit Authority (DART)	FTA Approved			FA	\$360,000	\$120,000	\$40,000	\$40,000	\$560,000
,				DOT					
2480	5307	Capital	Twenty Lease Buses - 20 (2015 Lease)	Total	\$812,500	\$812,500	\$812,500	\$812,500	\$3,250,000
Des Moines Area Regional Transit Authority (DART)	FTA Approved			FA	\$650,000	\$650,000	\$650,000	\$650,000	\$2,600,000
,				DOT					
2482	5307	Capital	Computer Software	Total	\$250,000	\$1,000,000	\$350,000	\$250,000	\$1,850,000
Des Moines Area Regional Transit Authority (DART)	FTA Approved			FA	\$200,000	\$800,000	\$280,000	\$200,000	\$1,480,000
,				DOT					
4292	5307,5310	Capital	Less Than 30' Buses w/Surv., Fareboxes & AVL	Total	\$2,210,000	\$1,452,625	\$2,460,150	\$2,600,400	\$8,723,175
Des Moines Area Regional Transit Authority (DART)	FTA Approved		Low Floor	FA	\$1,878,500	\$1,234,125	\$2,091,000	\$2,210,000	\$7,413,625
				DOT					
4762	5307,CRP,ST	B Capital	Heavy-Duty Fixed Route Buses w/Surv. & AVL	Total	\$6,592,000	\$5,529,485	\$5,795,441	\$7,651,000	\$25,567,926
Des Moines Area Regional Transit Authority (DART)	FTA Approved			FA	\$5,525,075	\$4,501,500	\$4,723,000	\$6,400,000	\$21,149,575
, ( )				DOT					

#### MPO 26 / DMAMPO (Cont.)

Project ID Sponsor	Funds Approval Level	Project Type	Description Options Vehicle Unit Number		2025	2026	2027	2028	Totals
6506	5310	Operations	Mobility On Demand Operating	Total	\$312,000	\$350,000	\$370,000	\$390,000	\$1,422,000
Des Moines Area Regional Transit Authority (DART)	FTA Approved			FA	\$156,000	\$175,000	\$185,000	\$195,000	\$711,000
randar addensy (57 att)				DOT					
10133	5307,5339	Capital	Operations & Maint Facility Engineering and Design	Total	\$4,200,000	\$1,250,000	\$1,250,000	\$1,250,000	\$7,950,000
Des Moines Area Regional Transit Authority (DART)	FTA Approved			FA	\$3,360,000	\$1,000,000	\$1,000,000	\$1,000,000	\$6,360,000
ransar automy (57 avr.)				DOT					
10139	5307	Capital	Passenger Information Displays & Signs	Total	\$125,000	\$10,000	\$10,000	\$10,000	\$155,000
Des Moines Area Regional Transit Authority (DART)	FTA Approved			FA	\$100,000	\$8,000	\$8,000	\$8,000	\$124,000
,				DOT					
10536	STBG	Capital	Bike Share Equipment	Total	\$62,500	\$62,500	\$62,500	\$62,500	\$250,000
Des Moines Area Regional Transit Authority (DART)	FTA Approved			FA	\$50,000	\$50,000	\$50,000	\$50,000	\$200,000
,				DOT					
11386	5307	Operations	Operating Support	Total		\$2,250,000	\$2,250,000		\$4,500,000
Des Moines Area Regional Transit Authority (DART)	FTA Approved			FA		\$1,800,000	\$1,800,000		\$3,600,000
,				DOT					
1030	5307	Capital	Computer Hardware	Total		\$250,000	\$1,000,000	\$250,000	\$1,500,000
Des Moines Area Regional Transit Authority (DART)	FTA Approved			FA		\$200,000	\$800,000	\$200,000	\$1,200,000
,				DOT					
1046	5307	Capital	RideShare Vehicles (Repl/Exp)	Total		\$150,000		\$150,000	\$300,000
Des Moines Area Regional Transit Authority (DART)	FTA Approved			FA		\$120,000		\$120,000	\$240,000
,				DOT					
10134	5307	Capital	Customer Communications Applications	Total			\$1,750,000		\$1,750,000
Des Moines Area Regional Transit Authority (DART)	FTA Approved			FA			\$1,400,000		\$1,400,000
,				DOT					
10135	5307	Capital	Bus Stop Signage	Total			\$1,000,000		\$1,000,000
Des Moines Area Regional Transit Authority (DART)	FTA Approved			FA			\$800,000		\$800,000
, (=)				DOT					
5115	5339	Capital	New Maintenance & Operations Facility - Phase 2	Total			\$18,500,000	\$18,500,000	\$37,000,000
Des Moines Area Regional Transit Authority (DART)	FTA Approved			FA			\$15,000,000	\$15,000,000	\$30,000,000
., (=)				DOT					

#### MPO 26 / DMAMPO (Cont.)

Project ID Sponsor	Funds Approval Level	Project Type	Description Options Vehicle Unit Number		2025	2026	2027	2028	Totals
6505	5307	Capital	5 x 40' Heavy-Duty Electric Bus W/Surv., Farebox & AVL	Total			\$7,500,000	\$7,500,000	\$15,000,000
Des Moines Area Regional Transit Authority (DART)	FTA Approved			FA			\$6,375,000	\$6,375,000	\$12,750,000
				DOT					

#### MPO 27 / DMATS

Project ID Sponsor	Funds Approval Level	Project Type	Description Options Vehicle Unit Number		2025	2026	2027	2028	Totals
11497	5339	Capital	Bus Shelter with Solar Lighting	Total	\$26,000				\$26,000
Dubuque (Keyline Transit)	FTA Approved			FA	\$26,000				\$26,000
				DOT					
11498	5307	Operations	5307 FTA Formula Funding	Total	\$3,788,698				\$3,788,698
Dubuque (Keyline Transit)	FTA Approved			FA	\$1,894,349				\$1,894,349
				DOT					
11499	5310	Operations	5310 Preventative Maintenance	Total	\$45,560				\$45,560
Dubuque (Keyline Transit)	FTA Approved			FA	\$45,560				\$45,560
				DOT					
11501	5339	Capital	New Project Unit #: 2690	Total	\$1,278,357				\$1,278,357
Dubuque (Keyline Transit)	FTA Approved		Diesel	FA	\$1,079,053				\$1,079,053
			Unit # 2690	DOT					
11502	5339	Capital	Electric Bus Charging Station at JOTC	Total	\$125,000				\$125,000
Dubuque (Keyline Transit)	FTA Approved			FA	\$100,000				\$100,000
				DOT					
11503	5339	Planning	Areas of Persistent Poverty Planning Grant	Total	\$250,000				\$250,000
Dubuque (Keyline Transit)	FTA Approved			FA	\$250,000				\$250,000
				DOT					
11505	5339	Capital	Dubuque Sec. 5339 LWNO Grant	Total	\$1,198,865				\$1,198,865
Dubuque (Keyline Transit)	FTA Approved		Electric	FA	\$1,019,036				\$1,019,036
			Unit # 2692	DOT					
11507	5339	Capital	Dubuque Sec. 5339 LWNO Grant	Total	\$1,198,865				\$1,198,865
Dubuque (Keyline Transit)	FTA Approved		Electric	FA	\$1,019,036				\$1,019,036
			Unit # 2691	DOT					
11508	5339	Capital Electric bus charging infrastructure and employee education/training	Electric bus charging infrastructure and employee education/training	Total	\$370,000				\$370,000
Dubuque (Keyline Transit)	FTA Approved			FA	\$321,000				\$321,000
				DOT					

#### MPO 28 / MPOJC

Project ID Sponsor	Funds Approval Level	Project Type	Description Options Vehicle Unit Number		2025	2026	2027	2028	Totals
11248	5307,STA	Operations	ations Operating Assistance	Total	\$2,682,033				\$2,682,033
Coralville Transit System	FTA Approved			FA	\$875,000				\$875,000
				DOT	\$337,138				\$337,138
11249	5310	Operations	Operations Contracted services for persons with special needs (5310)	Total	\$447,600				\$447,600
Coralville Transit System	FTA Approved			FA	\$58,318				\$58,318
				DOT					
11250	5339	Capital	Associated capital bus maintenance (spare parts)	Total	\$100,000				\$100,000
Coralville Transit System	FTA Approved			FA	\$80,000				\$80,000
				DOT					
11251	5339	Capital Design and construction of Intermodal Transportation Center - Phase II	Total	\$14,883,750				\$14,883,750	
Coralville Transit System	FTA Approved			FA	\$11,907,000				\$11,907,000
				DOT					
11252	5339	Capital	Purchase 40' heavy-duty bus w/ cameras (8) and fixed route configuration for service expansion  UFRC,VSS	Total	\$650,200				\$650,200
Coralville Transit System	FTA Approved			FA	\$552,670				\$552,670
				DOT					
11253	5339	Capital Purchase 40' heavy-duty bus w/ cameras (8) and fixed route configuration for service expansion  UFRC,VSS	Total	\$650,200				\$650,200	
Coralville Transit System	FTA Approved			FA	\$552,670				\$552,670
				DOT					
11254	5339	Capital	expansion  UFRC,VSS	Total	\$650,200				\$650,200
Coralville Transit System	FTA Approved			FA	\$552,670				\$552,670
				DOT					
11255		Capital	Purchase 40' heavy-duty bus (Unit # 108) w/ cameras (8) and fixed route configuration for	Total	\$650,200				\$650,200
Coralville Transit System			replacement  UFRC,VSS  Unit # 108	FA	\$552,670				\$552,670
				DOT					
11256	5339	Capital Purchase 40' heavy-duty bus (Unit # 109) w/ cameras (8) and fixed route configuration for replacement  UFRC,VSS  Unit # 109	Total	\$650,200				\$650,200	
Coralville Transit System	FTA Approved			FA	\$552,670				\$552,670
				DOT					
11257	5339	Capital	Purchase 40' heavy-duty bus (Unit # 110) w/ cameras (8) and fixed route configuration for	Total	\$650,200				\$650,200
Coralville Transit System	FTA Approved		replacement	FA	\$552,670				\$552,670
			UFRC,VSS	DOT	Ψ002,010				ψ552,010
			Unit # 110	וטטו					

#### MPO 28 / MPOJC (Cont.)

Project ID Sponsor	Funds Approval Level	Project Type	Description Options Vehicle Unit Number		2025	2026	2027	2028	Totals	
	5339	Capital	Purchase 40' heavy-duty bus (Unit # 111) w/ cameras (8) and fixed route configuration for replacement  UFRC,VSS  Unit # 111	Total	\$650,200				\$650,200	
	FTA Approved			FA	\$552,670				\$552,670	
				DOT						
11259	5339	Capital	replacement	Total	\$650,200				\$650,200	
Coralville Transit System	FTA Approved			FA	\$552,670				\$552,670	
			Unit # 112	DOT						
11260	5339	Capital	Purchase 176" light-duty expansion bus w/ cameras (6)	Total	\$168,900				\$168,900	
Coralville Transit System	FTA Approved		vss	FA	\$143,565				\$143,565	
				DOT						
11261	5339	Capital	Purchase 176" light-duty expansion bus w/ cameras (6)	Total	\$168,900				\$168,900	
Coralville Transit System	FTA Approved	ed	VSS	FA	\$143,565				\$143,565	
				DOT						
11262	5339	Capital Purchase 176" light-duty expansion bus w/ cameras (6)  VSS	Total	\$168,900				\$168,900		
Coralville Transit System	FTA Approved		vss	FA	\$143,565				\$143,565	
				DOT						
11263	5339		Capital	Capital Purchase 176" light-duty expansion bus w/ cameras (6)	Total	\$168,900				\$168,900
Coralville Transit System	FTA Approved		VSS	FA	\$143,565				\$143,565	
				DOT						
11265	5339		Purchase 176" light-duty expansion electric bus w/ cameras (6)  VSS,Electric	Total	\$600,000				\$600,000	
Coralville Transit System	FTA Approved			FA	\$510,000				\$510,000	
				DOT						
11267	5339	Capital	Capital Purchase 176" light-duty expansion electric bus w/ cameras (6)  UFRC, Electric	Total	\$600,000				\$600,000	
Coralville Transit System	FTA Approved			FA	\$510,000				\$510,000	
				DOT						
11268	5339	Capital Purchase 176" light-duty replacement bus (Unit #344) w/ cameras (6)  VSS	Total	\$168,900				\$168,900		
Coralville Transit System	FTA Approved		vss	FA	\$143,565				\$143,565	
				DOT						
11269	5339	Capital	Purchase 176" light-duty replacement bus (Unit #366) w/ cameras (6)	Total	\$168,900				\$168,900	
Coralville Transit System	FTA Approved		VSS	FA	\$143,565				\$143,565	
			Unit # 366	DOT						

#### MPO 28 / MPOJC (Cont.)

Project ID Sponsor	Funds Approval Level	Project Type	Description Options Vehicle Unit Number		2025	2026	2027	2028	Totals	
11270	5339 Ca	Capital	Construct New Transit Facility - Phase II	Total	\$2,126,250				\$2,126,250	
Coralville Transit System	FTA Approved			FA	\$1,701,000				\$1,701,000	
				DOT						
11271	5339	Capital		Total	\$37,422				\$37,422	
Coralville Transit System	FTA Approved			FA	\$29,938				\$29,938	
				DOT						
11272	5339	Capital	Purchase 6 passenger shelters and associated improvements	Total	\$112,266				\$112,266	
Coralville Transit System	FTA Approved			FA	\$89,813				\$89,813	
				DOT						
11273	5339	Capital	Purchase shop equipment (armature, lathe, misc.)	Total	\$89,250				\$89,250	
Coralville Transit System	FTA Approved			FA	\$71,400				\$71,400	
				DOT						
11274	5339	Capital	Capital Puro	Purchase replacement fare collection system	Total	\$400,000				\$400,000
Coralville Transit System	FTA Approved			FA	\$320,000				\$320,000	
				DOT						
11275	5307,STA	Operations	Operating Assistance (5307)	Total	\$14,911,050				\$14,911,050	
Iowa City Transit	FTA Approved			FA	\$3,100,000				\$3,100,000	
				DOT	\$694,847				\$694,847	
11276	5310	Operations	Operations	erations Contracted services for persons with special needs (5310)	Total	\$2,000,000				\$2,000,000
Iowa City Transit	FTA Approved			FA	\$201,510				\$201,510	
				DOT						
11278	5339	Capital Purchase bus shelters	Purchase bus shelters	Total	\$50,000				\$50,000	
Iowa City Transit	FTA Approved			FA	\$42,500				\$42,500	
				DOT						
11279	5339	Capital	Associated capital bus maintenance (spare parts)	Total	\$500,000				\$500,000	
Iowa City Transit	FTA Approved			FA	\$425,000				\$425,000	
				DOT						
11280	5339	Capital	Capital Transit Storage and Maintenance Facility	Total	\$36,706,517				\$36,706,517	
Iowa City Transit	FTA Approved			FA	\$19,733,293				\$19,733,293	
				DOT						

Project ID Sponsor	Funds Approval Level	Project Type	Description Options Vehicle Unit Number		2025	2026	2027	2028	Totals
11282	5339	Capital	Purchase 40' heavy-duty battery-electric replacement bus (Unit #660) w/ cameras (7), low	Total	\$1,686,000				\$1,686,000
Iowa City Transit	FTA Approved		floor, fixed route configuration, and charging equipment UFRC,VSS,Low Floor,Electric	FA	\$1,288,600				\$1,288,600
			Unit # 660	DOT					
11284	5339	Capital	Purchase 40' heavy-duty battery-electric replacement bus (Unit #656) w/ cameras (7), low floor, fixed route configuration, and charging equipment	Total	\$1,686,000				\$1,686,000
Iowa City Transit	FTA Approved		UFRC.VSS.Low Floor, Electric	FA	\$1,288,600				\$1,288,600
			Unit # 656	DOT					
11286	5339	Capital	Purchase 40' heavy-duty battery-electric replacement bus (Unit #661) w/ cameras (7), low	Total	\$1,686,000				\$1,686,000
Iowa City Transit	FTA Approved		floor, fixed route configuration, and charging equipment UFRC,VSS,Low Floor,Electric	FA	\$1,288,600				\$1,288,600
			Unit # 661	DOT					
11288	5339	Capital	Purchase 40' heavy-duty battery-electric replacement bus (Unit #658) w/ cameras (7), low	Total	\$1,686,000				\$1,686,000
Iowa City Transit	FTA Approved		floor, fixed route configuration, and charging equipment UFRC,VSS,Low Floor,Electric	FA	\$1,288,600				\$1,288,600
			Unit # 658	DOT					
11290	5339	Capital	Purchase 40' heavy-duty battery-electric replacement bus (Unit #671) w/ cameras (7), low	Total	\$1,686,000				\$1,686,000
Iowa City Transit	FTA Approved		floor, fixed route configuration, and charging equipment UFRC,VSS,Low Floor,Electric	FA	\$1,288,600				\$1,288,600
			Unit # 671	DOT					
11292	5339	Capital	Purchase 40' heavy-duty battery-electric replacement bus (Unit #667) w/ cameras (7), low	Total	\$1,686,000				\$1,686,000
Iowa City Transit	FTA Approved		floor, fixed route configuration, and charging equipment UFRC,VSS,Low Floor,Electric	FA	\$1,288,600				\$1,288,600
			Unit # 667	DOT					
11294	5339	Capital	Purchase 40' heavy-duty battery-electric replacement bus (Unit #669) w/ cameras (7), low	Total	\$1,686,000				\$1,686,000
Iowa City Transit	FTA Approved		floor, fixed route configuration, and charging equipment UFRC,VSS,Low Floor,Electric	FA	\$1,288,600				\$1,288,600
			Unit # 669	DOT					
11296	5339	Capital	Purchase 40' heavy-duty battery-electric replacement bus (Unit #670) w/ cameras (7), low	Total	\$1,686,000				\$1,686,000
Iowa City Transit	FTA Approved		floor, fixed route configuration, and charging equipment  UFRC,VSS,Low Floor,Electric	FA	\$1,288,600				\$1,288,600
			Unit # 670	DOT					
11298	5339	Capital	Purchase 40' heavy-duty battery-electric replacement bus (Unit #668) w/ cameras (7), low	Total	\$1,686,000				\$1,686,000
Iowa City Transit	FTA Approved		floor, fixed route configuration, and charging equipment UFRC,VSS,Low Floor,Electric	FA	\$1,288,600				\$1,288,600
			Unit # 668	DOT					
11300	5339	Capital	Purchase 40' heavy-duty battery-electric replacement bus (Unit #672) w/ cameras (7), low	Total	\$1,686,000				\$1,686,000
Iowa City Transit	FTA Approved		floor, fixed route configuration, and charging equipment	FA	\$1,288,600				\$1,288,600
			UFRC,VSS,Low Floor,Electric Unit # 672	DOT					

Project ID Sponsor	Funds Approval Level	Project Type	Description Options Vehicle Unit Number		2025	2026	2027	2028	Totals
11301	5339	Capital	Purchase 176" light-duty replacement bus w/ cameras (5)	Total	\$158,100				\$158,100
Iowa City Transit	FTA Approved		VSS	FA	\$134,385				\$134,385
				DOT					
11302	5339	Capital	Purchase 176" light-duty replacement bus w/ cameras (5)	Total	\$158,100				\$158,100
Iowa City Transit	FTA Approved		VSS	FA	\$134,385				\$134,385
				DOT					
11303	5339	Capital	Purchase 176" light-duty replacement bus w/ cameras (5)	Total	\$158,100				\$158,100
Iowa City Transit	FTA Approved		VSS	FA	\$134,385				\$134,385
				DOT					
11304	5339	Capital	Purchase 176" light-duty replacement bus w/ cameras (5)	Total	\$158,100				\$158,100
Iowa City Transit	FTA Approved		VSS	FA	\$134,385				\$134,385
				DOT					
11305	5339	Capital	Purchase 176" light-duty replacement bus w/ cameras (5)	Total	\$158,100				\$158,100
Iowa City Transit	FTA Approved		VSS	FA	\$134,385				\$134,385
				DOT					
11306	5339	Capital	Purchase 176" light-duty replacement bus w/ cameras (5)	Total	\$158,100				\$158,100
Iowa City Transit	FTA Approved		VSS	FA	\$134,385				\$134,385
				DOT					
11307	5339	Capital	Purchase 176" light-duty replacement bus w/ cameras (5)	Total	\$158,100				\$158,100
Iowa City Transit	FTA Approved		VSS	FA	\$134,385				\$134,385
				DOT					
11308	5339	Capital	Purchase 176" light-duty replacement bus w/ cameras (5)	Total	\$158,100				\$158,100
Iowa City Transit	FTA Approved		VSS	FA	\$134,385				\$134,385
				DOT					
11309	5339	Capital	Purchase 176" light-duty replacement bus w/ cameras (5)	Total	\$158,100				\$158,100
Iowa City Transit	FTA Approved		VSS	FA	\$134,385				\$134,385
				DOT					
11310	5339	Capital	Purchase 176" light-duty replacement bus w/ cameras (5)	Total	\$158,100				\$158,100
Iowa City Transit	FTA Approved		VSS	FA	\$134,385				\$134,385
				DOT					

Project ID Sponsor	Funds Approval Level	Project Type	Description Options Vehicle Unit Number		2025	2026	2027	2028	Totals
11311	5307,STA	Operations	Operating Assistance	Total	\$5,230,000				\$5,230,000
University of Iowa (Cambus)	FTA Approved			FA	\$1,200,000				\$1,200,000
				DOT	\$890,728				\$890,728
11312	FTA Approved	Operations	Paratransit operating assistance (5310)	Total	\$250,000				\$250,000
University of Iowa (Cambus)				FA					
				DOT					
11313	5339	Capital	Purchase in-ground hoist system	Total	\$120,000				\$120,000
University of Iowa (Cambus)	FTA Approved			FA	\$96,000				\$96,000
				DOT					
11314	5339	Capital	Associated capital bus maintenance (spare parts)	Total	\$200,000				\$200,000
University of Iowa (Cambus)	FTA Approved			FA	\$160,000				\$160,000
				DOT					
11315	5339	Capital	Purchase 6 replacement passenger shelters	Total	\$90,000				\$90,000
University of Iowa (Cambus)	FTA Approved			FA	\$72,000				\$72,000
				DOT					
11316	5339	Capital	Purchase replacement forklift for maintenance	Total	\$75,000				\$75,000
University of Iowa (Cambus)	FTA Approved			FA	\$60,000				\$60,000
				DOT					
11317	5339	Capital	Expand and upgrade the maintenance facility and equip it for the conversion to electric	Total	\$13,500,000				\$13,500,000
University of Iowa (Cambus)	FTA Approved		buses	FA	\$10,800,000				\$10,800,000
				DOT					
11318	5339	Capital	Purchase 30' heavy-duty replacement bus (Unit #11) w/ cameras (8), low floors, and fixed	Total	\$608,500				\$608,500
University of Iowa (Cambus)	FTA Approved		route configuration UFRC,VSS,Low Floor	FA	\$517,225				\$517,225
			Unit # 11	DOT					
11321	5339	Capital	Purchase 40' heavy-duty replacement electric bus (Unit #95) w/ cameras (8), low floors, and	Total	\$1,345,000				\$1,345,000
University of Iowa (Cambus)	FTA Approved		fixed route configuration	FA	\$1,143,250				\$1,143,250
			UFRC,VSS,Low Floor,Electric Unit # 95	DOT	. , . ,				. , . ,
11323	5339	Capital	Purchase 40' heavy-duty replacement electric bus (Unit #96) w/ cameras (8), low floors, and	Total	\$1,345,000				\$1,345,000
University of Iowa (Cambus)	FTA Approved	o aprior	fixed route configuration	FA	\$1,143,250				\$1,143,250
,			UFRC,VSS,Low Floor,Electric		φ1,143,230				φ1,143,250
			Unit # 96	DOT					

Project ID Sponsor	Funds Approval Level	Project Type	Description Options Vehicle Unit Number		2025	2026	2027	2028	Totals
11325	5339	Capital	Purchase 40' heavy-duty replacement electric bus (Unit #97) w/ cameras (8), low floors, and fixed route configuration	Total	\$1,345,000				\$1,345,000
University of Iowa (Cambus)	FTA Approved		UFRC,VSS,Low Floor,Electric	FA	\$1,143,250				\$1,143,250
			Unit # 97	DOT					
11327	5339	Capital	Purchase 40' heavy-duty replacement electric bus (Unit #99) w/ cameras (8), low floors, and fixed route configuration	Total	\$1,345,000				\$1,345,000
University of Iowa (Cambus)	FTA Approved		UFRC,VSS,Low Floor,Electric	FA	\$1,143,250				\$1,143,250
			Unit # 99	DOT					
11329	5339	Capital	Purchase 40' heavy-duty replacement electric bus (Unit #103) w/ cameras (8), low floors, and fixed route configuration	Total	\$1,345,000				\$1,345,000
University of Iowa (Cambus)	FTA Approved		UFRC,VSS,Low Floor,Electric	FA	\$1,143,250				\$1,143,250
			Unit # 103	DOT					
11331	5339	Capital	Purchase 40' heavy-duty replacement electric bus (Unit #105) w/ cameras (8), low floors,	Total	\$1,345,000				\$1,345,000
University of Iowa (Cambus)	FTA Approved		and fixed route configuration UFRC,VSS,Low Floor,Electric	FA	\$1,143,250				\$1,143,250
			Unit # 105	DOT					
11332	5339	Capital	Purchase 40' heavy-duty replacement diesel bus (Unit #94) w/cameras (8), low floors, and	Total	\$650,200				\$650,200
University of Iowa (Cambus)	FTA Approved		fixed route configuration  Diesel,UFRC,VSS,Low Floor	FA	\$552,670				\$552,670
		Die	Unit # 94	DOT					
11333	5339	Capital	Purchase 40' heavy-duty replacement diesel bus (Unit #98) w/cameras (8), low floors, and fixed route configuration	Total	\$650,200				\$650,200
University of Iowa (Cambus)	FTA Approved		Diesel,UFRC,VSS,Low Floor	FA	\$552,670				\$552,670
			Unit # 98	DOT					
11334	5339	Capital	Purchase 40' heavy-duty replacement diesel bus (Unit #100) w/cameras (8), low floors, and	Total	\$650,200				\$650,200
University of Iowa (Cambus)	FTA Approved		fixed route configuration  Diesel,UFRC,VSS,Low Floor	FA	\$552,670				\$552,670
			Unit # 100	DOT					
11335	5339	Capital	Purchase 40' heavy-duty replacement diesel bus (Unit #101) w/cameras (8), low floors, and	Total	\$650,200				\$650,200
University of Iowa (Cambus)	FTA Approved		fixed route configuration  Diesel,UFRC,VSS,Low Floor	FA	\$552,670				\$552,670
			Unit # 101	DOT					
11336	5339	Capital	Purchase 40' heavy-duty replacement diesel bus (Unit #102) w/cameras (8), low floors, and	Total	\$650,200				\$650,200
University of Iowa (Cambus)	FTA Approved		fixed route configuration  Diesel,UFRC,VSS,Low Floor	FA	\$552,670				\$552,670
			Unit # 102	DOT					
11337	5339	Capital	Purchase 40' heavy-duty replacement diesel bus (Unit #104) w/cameras (8), low floors, and fixed route configuration	Total	\$650,200				\$650,200
University of Iowa (Cambus)	FTA Approved		Diesel,UFRC,VSS,Low Floor	FA	\$552,670				\$552,670
			Unit # 104	DOT					

Project ID Sponsor	Funds Approval Level	Project Type	Description Options Vehicle Unit Number		2025	2026	2027	2028	Totals
11338	5339	Capital	Purchase 40' heavy-duty replacement diesel bus (Unit #106) w/cameras (8), low floors, and fixed route configuration	Total	\$650,200				\$650,200
University of Iowa (Cambus)	FTA Approved		Diesel,UFRC,VSS,Low Floor	FA	\$552,670				\$552,670
			Unit # 106	DOT					
11339	5339	Capital	Purchase 40' heavy-duty replacement diesel bus (Unit #107) w/cameras (8), low floors, and	Total	\$650,200				\$650,200
University of Iowa (Cambus)	FTA Approved		fixed route configuration  Diesel.UFRC.VSS.Low Floor	FA	\$552,670				\$552,670
			Unit # 107	DOT					
11340	5339	Capital	Purchase 40' heavy-duty replacement diesel bus (Unit #108) w/cameras (8), low floors, and fixed route configuration	Total	\$650,200				\$650,200
University of Iowa (Cambus)	FTA Approved		Diesel,UFRC,VSS,Low Floor	FA	\$552,670				\$552,670
			Unit # 108	DOT					
11341	5310	Capital	Purchase 176" light-duty low floor replacement bus (Unit #17) w/cameras (6)	Total	\$188,600				\$188,600
University of Iowa (Cambus)	FTA Approved		VSS,Low Floor	FA	\$160,310				\$160,310
			Unit # 17	DOT					
11342	5310,5339	Capital	Purchase 176" light-duty low floor replacement bus (Unit #18) w/cameras (6)	Total	\$188,600				\$188,600
University of Iowa (Cambus)	FTA Approved		VSS,Low Floor	FA	\$160,310				\$160,310
			Unit # 18	DOT					

#### MPO 29 / SIMPCO

Project ID Sponsor	Funds Approval Level	Project Type	Description Options Vehicle Unit Number		2025	2026	2027	2028	Totals
11127	5339	Capital	Low Floor Light-Duty Bus (176" wb)	Total	\$182,100				\$182,100
Sioux City Transit System	FTA Approved		Low Floor	FA	\$154,785				\$154,785
			Unit # 1324	DOT					
11128	5339	Capital	Low Floor Light-Duty Bus (176" wb)	Total	\$182,100				\$182,100
Sioux City Transit System	FTA Approved		Low Floor	FA	\$154,785				\$154,785
			Unit # 1325	DOT					
11129	5339	Capital	Heavy Duty Bus (35-39 ft.)	Total	\$900,000				\$900,000
Sioux City Transit System	FTA Approved		Low Floor	FA	\$765,000				\$765,000
			Unit # 1326	DOT					
11131	5339	Capital	35' HD Low Floor-ZEB	Total	\$1,200,000				\$1,200,000
Sioux City Transit System	FTA Approved		Electric	FA	\$960,000				\$960,000
			Unit # 1332	DOT					
11133	5339	Capital	Heavy Duty Bus (35-39 ft.)-ZEB	Total	\$1,200,000				\$1,200,000
Sioux City Transit System	FTA Approved		Electric	FA	\$960,000				\$960,000
			Unit # 1338	DOT					
11134	5339	Capital	Heavy Duty Bus (35-39 ft.)	Total	\$607,400				\$607,400
Sioux City Transit System	FTA Approved		Unit # 1339	FA	\$516,290				\$516,290
				DOT					
11135	5339	Capital	Heavy Duty Bus (35-39 ft.)	Total	\$607,400				\$607,400
Sioux City Transit System	FTA Approved		Unit # 1340	FA	\$516,290				\$516,290
				DOT					
11137	5339	Capital	35' HD Low Floor-ZEB	Total	\$1,200,000				\$1,200,000
Sioux City Transit System	FTA Approved		Electric	FA	\$960,000				\$960,000
			Unit # 1341	DOT					
11138	5339	Capital	Low Floor Light-duty bus (176" wb)	Total	\$182,100				\$182,100
Sioux City Transit System	FTA Approved		Low Floor	FA	\$154,785				\$154,785
			Unit # 1348	DOT					
11139	5339	Capital	Low Floor Light-duty bus (176" wb)	Total	\$182,100				\$182,100
Sioux City Transit System	FTA Approved		Low Floor	FA	\$154,785				\$154,785
			Unit # 1349	DOT					

### MPO 29 / SIMPCO (Cont.)

Project ID Sponsor	Funds Approval Level	Project Type	Description Options Vehicle Unit Number		2025	2026	2027	2028	Totals
11141	5339	Capital	Heavy-duty bus (40-42 ft.)	Total	\$639,300				\$639,300
Sioux City Transit System	FTA Approved		Unit # 1353	FA	\$543,405				\$543,405
				DOT					
11142	5339	Capital	Heavy Duty Bus (40-42 ft.)	Total	\$639,300				\$639,300
Sioux City Transit System	FTA Approved		Unit # 1354	FA	\$543,405				\$543,405
				DOT					
11143	5339	Capital	Low Floor Light-duty bus (176" wb)	Total	\$182,100				\$182,100
Sioux City Transit System	FTA Approved		Low Floor	FA	\$154,785				\$154,785
			Unit # 1355	DOT					
11144	5310	Capital	Low Floor Light-duty bus (176" wb)	Total	\$182,100				\$182,100
Sioux City Transit System	FTA Approved		Low Floor	FA	\$154,785				\$154,785
			Unit # 1356	DOT					
11145	5310,5339	Capital	Low Floor Light-duty bus (176" wb)	Total	\$182,100				\$182,100
Sioux City Transit System	FTA Approved		Low Floor	FA	\$154,785				\$154,785
			Unit # 1357	DOT					
11146	5310,5339	Capital	Low Floor Light-duty bus (176" wb)	Total	\$182,100				\$182,100
Sioux City Transit System	FTA Approved		Low Floor	FA	\$154,785				\$154,785
			Unit # 1358	DOT					
11147	5307,STA	Operations	Governor's apportionment for 5307 from IA, NE, & SD plus Iowa STA	Total	\$6,250,481				\$6,250,481
Sioux City Transit System	FTA Approved			FA	\$2,877,765				\$2,877,765
				DOT	\$494,951				\$494,951
11148	5339	Capital	Replacement of Transit Maintenance & Storage Facility - NEW BUILDING	Total	\$14,416,801				\$14,416,801
Sioux City Transit System	FTA Approved			FA	\$11,533,441				\$11,533,441
				DOT					
11149	5339	Capital	Install (3) level two charging stations & related electrical upgrades in Transit Garage	Total	\$162,250				\$162,250
Sioux City Transit System	FTA Approved			FA	\$129,800				\$129,800
				DOT					
11150	5307	Capital	Floor Scrubber for Vehicle Maintenance Buildiing	Total	\$75,000				\$75,000
Sioux City Transit System	FTA Approved			FA	\$60,000				\$60,000
				DOT					

### MPO 29 / SIMPCO (Cont.)

Project ID Sponsor	Funds Approval Level	Project Type	Description Options Vehicle Unit Number		2025	2026	2027	2028	Totals
11151	5307	Capital	Shop Maintenance Truck w/ Compressor and Snow Plow	Total	\$95,000				\$95,000
Sioux City Transit System	FTA Approved			FA	\$76,000				\$76,000
				DOT					
11152	5307	Capital	Vehicle Maintenance Equipment (lift, tools, jacks)	Total	\$75,000				\$75,000
Sioux City Transit System	FTA Approved			FA	\$60,000				\$60,000
				DOT					
11153	PTIG	Capital	MLK heat pumps replacement (17 units) & associated piping	Total	\$835,000				\$835,000
Sioux City Transit System	FTA Approved			FA					
				DOT	\$600,000				\$600,000
11154	5339	Capital	Heavy Duty Bus (35-39 ft.) #1331	Total	\$607,400				\$607,400
Sioux City Transit System	FTA Approved			FA	\$516,290				\$516,290
				DOT					
11155	5307	Capital	MLK Cooling Tower Replacement	Total	\$226,000				\$226,000
Sioux City Transit System	FTA Approved			FA	\$180,800				\$180,800
				DOT					
11156	5307	Operations	Mobile Fare Collection	Total	\$400,000				\$400,000
Sioux City Transit System	FTA Approved			FA	\$320,000				\$320,000
				DOT					
11157	STA	Capital	MLK structural rehabilitation; concrete sealing and repairs	Total	\$75,000				\$75,000
Sioux City Transit System	FTA Approved			FA					
				DOT	\$60,000				\$60,000
11158	PTIG	Capital	Replacement Bus Wash Equipment for Transit Garage	Total	\$300,000				\$300,000
Sioux City Transit System	FTA Approved			FA					
				DOT	\$240,000				\$240,000
11159	5310	Operations	Capital projects & Services exceeding ADA requirements & Saturday SSC Rides	Total	\$44,835				\$44,835
Sioux City Transit System	FTA Approved			FA	\$44,835				\$44,835
				DOT					
11160	5310,5339	Capital	Low Floor Light-duty bus (176" wb)	Total	\$182,100				\$182,100
Sioux City Transit System	FTA Approved		Low Floor	FA	\$154,785				\$154,785
			Unit # 1362	DOT					

### MPO 29 / SIMPCO (Cont.)

Project ID Sponsor	Funds Approval Level	Project Type	Description Options Vehicle Unit Number		2025	2026	2027	2028	Totals
11161	5310,5339	Capital	Low Floor Light-duty bus (176" wb)	Total	\$182,100				\$182,100
Sioux City Transit System	FTA Approved		Low Floor	FA	\$154,785				\$154,785
			Unit # 1366	DOT					
11162	5310,5339	Capital	Light Duty Bus (176" wb)	Total	\$182,100				\$182,100
Sioux City Transit System	FTA Approved		Low Floor	FA	\$154,785				\$154,785
			Unit # 1367	DOT					
11163	5310,5339	Capital	Low Floor Light-duty bus (176" wb)	Total	\$182,100				\$182,100
Sioux City Transit System	FTA Approved		Low Floor	FA	\$154,785				\$154,785
			Unit # 1368	DOT					
11165	PTIG	Capital	MLK Boilers Replacement (2)	Total	\$150,650				\$150,650
Sioux City Transit System	FTA Approved			FA					
				DOT	\$120,000				\$120,000
11166	CRP	Capital	Transit Maintenance Garage Electrification Project	Total	\$199,750				\$199,750
Sioux City Transit System	FTA Approved			FA	\$160,000				\$160,000
				DOT					
11167	5339	Capital	LoNo 50 kW Mobile Plug-In Charger	Total	\$70,000				\$70,000
Sioux City Transit System	FTA Approved			FA	\$56,000				\$56,000
				DOT					
11538	5339	Capital	NE 5339 Apportionment-New Transit Facility A&E Design	Total	\$281,820				\$281,820
Sioux City Transit System	FTA Approved			FA	\$225,456				\$225,456
				DOT					
10528	5311	Planning	FTA Planning	Total	\$6,250	\$6,250	\$6,250	\$6,250	\$25,000
MPO 29 / SIMPCO	FTA Approved			FA	\$5,000	\$5,000	\$5,000	\$5,000	\$20,000
				DOT					

### MPO 30 / INRCOG

Project ID Sponsor	Funds Approval Level	Project Type	Description Options Vehicle Unit Number		2025	2026	2027	2028	Totals
11041	5339	Capital	Light Duty Bus (176" wb)	Total	\$171,338				\$171,338
Black Hawk MET	FTA Approved		VSS	FA	\$145,638				\$145,638
			Unit # 515	DOT					
11043	5339	Capital	Light Duty Bus (176" wb)	Total	\$171,338				\$171,338
Black Hawk MET	FTA Approved		VSS	FA	\$145,638				\$145,638
			Unit # 615	DOT					
11055	5339	Capital	Light Duty Bus (176" wb)	Total	\$171,338				\$171,338
Black Hawk MET	FTA Approved		VSS	FA	\$145,638				\$145,638
			Unit # 415	DOT					
11059	5339	Capital	Heavy Duty Bus (30-34 ft.)	Total	\$671,453				\$671,453
Black Hawk MET	FTA Approved		Diesel,UFRC,VSS,Low Floor	FA	\$570,735				\$570,735
			Unit # 903	DOT					
11539	CARES	Capital	Bus Wash/Vacuum Building Upgrades/Replacement	Total	\$1,100,000				\$1,100,000
Black Hawk MET	FTA Approved			FA	\$1,100,000				\$1,100,000
				DOT					
1168	5307	Operations	General Operations/Maintenance/Administration/Planning	Total	\$4,700,000	\$4,700,000	\$4,700,000	\$4,700,000	\$18,800,000
Black Hawk MET	FTA Approved			FA	\$2,350,000	\$2,350,000	\$2,350,000	\$2,350,000	\$9,400,000
				DOT					
2128	5303	Planning	Planning	Total	\$96,000	\$96,000	\$96,000	\$96,000	\$384,000
Black Hawk MET	FTA Approved			FA	\$96,000	\$96,000	\$96,000	\$96,000	\$384,000
				DOT					
2278	5310	Operations	Preventative Maintenance and Mobility Coordinator Support	Total	\$134,085	\$134,085	\$134,085	\$134,085	\$536,340
Black Hawk MET	FTA Approved			FA	\$107,268	\$107,268	\$107,268	\$107,268	\$429,072
				DOT					
2279	STA	Operations	State Transit Operating	Total	\$358,000	\$369,000	\$380,000	\$392,000	\$1,499,000
Black Hawk MET	FTA Approved			FA					
				DOT	\$358,000	\$369,000	\$380,000	\$392,000	\$1,499,000
6320	5339	Capital	Heavy Duty Bus (35-39 ft.)	Total		\$660,795			\$660,795
Black Hawk MET	FTA Approved		Unit # 214	FA		\$561,676			\$561,676
				DOT					

### MPO 30 / INRCOG (Cont.)

Project ID Sponsor	Funds Approval Level	Project Type	Description Options Vehicle Unit Number		2025	2026	2027	2028	Totals
11035	5339	Capital	Light Duty Bus (176" wb)	Total		\$171,338			\$171,338
Black Hawk MET	FTA Approved		VSS	FA		\$145,638			\$145,638
			Unit # 116	DOT					
11037	5339	Capital	Light Duty Bus (176" wb)	Total		\$171,338			\$171,338
Black Hawk MET	FTA Approved		VSS	FA		\$145,638			\$145,638
			Unit # 216	DOT					
11045	5339	Capital	Light Duty Bus (176" wb)	Total		\$171,337			\$171,337
Black Hawk MET	FTA Approved		VSS	FA		\$145,637			\$145,637
			Unit # 118	DOT					
11047	5339	Capital	Light Duty Bus (176" wb)	Total		\$171,338			\$171,338
Black Hawk MET	FTA Approved		vss	FA		\$145,638			\$145,638
			Unit # 218	DOT					
11048	5339	Capital	Medium Duty Bus (to 28 ft.)	Total		\$265,612			\$265,612
Black Hawk MET	FTA Approved		Diesel, VSS	FA		\$225,770			\$225,770
			Unit # 315	DOT					
11050	5339	Capital	Medium Duty Bus (to 28 ft.)	Total		\$265,612			\$265,612
Black Hawk MET	FTA Approved		Diesel,VSS	FA		\$225,770			\$225,770
			Unit # 115	DOT					
11051	5339	Capital	Medium Duty Bus (to 28 ft.)	Total		\$265,612			\$265,612
Black Hawk MET	FTA Approved		Diesel,VSS	FA		\$225,770			\$225,770
			Unit # 215	DOT					
11053	5339	Capital	Heavy Duty Bus (30-34 ft.)	Total		\$660,795			\$660,795
Black Hawk MET	FTA Approved		Diesel,UFRC,VSS,Low Floor	FA		\$561,676			\$561,676
				DOT					
11057	5339	Capital	Heavy Duty Bus (30-34 ft.)	Total		\$660,795			\$660,795
Black Hawk MET	FTA Approved		Diesel,UFRC,VSS,Low Floor	FA		\$561,676			\$561,676
				DOT					
11060	5339	Capital	Heavy Duty Bus (35-39 ft.)	Total		\$671,453			\$671,453
Black Hawk MET	FTA Approved		Diesel,UFRC,VSS,Low Floor	FA		\$570,735			\$570,735
			Unit # 410	DOT					

### MPO 30 / INRCOG (Cont.)

Project ID Sponsor	Funds Approval Level	Project Type	Description Options Vehicle Unit Number		2025	2026	2027	2028	Totals
11061	5339	Capital	Heavy Duty Bus (35-39 ft.)	Total		\$671,453			\$671,453
Black Hawk MET	FTA Approved		Diesel,UFRC,VSS,Low Floor	FA		\$570,735			\$570,735
			Unit # 510D	DOT					
11063	5339	Capital	Heavy Duty Bus (30-34 ft.)	Total		\$660,795			\$660,795
Black Hawk MET	FTA Approved		Diesel,UFRC,VSS,Low Floor	FA		\$561,676			\$561,676
			Unit # 113	DOT					
11065	5339	Capital	Light Duty Bus (176" wb)	Total		\$179,574			\$179,574
Black Hawk MET	FTA Approved		UFRC,VSS	FA		\$152,638			\$152,638
			Unit # 120	DOT					
5702	5339	Capital	Heavy Duty Bus (30-34 ft.)	Total			\$660,795		\$660,795
Black Hawk MET	FTA Approved		Unit # 114	FA			\$561,676		\$561,676
				DOT					
6326	5339	Capital	Light Duty Bus (176" wb)	Total			\$171,338		\$171,338
Black Hawk MET	FTA Approved		Unit # 820	FA			\$145,638		\$145,638
				DOT					
11049	5339	Capital	Medium Duty Bus (to 28 ft.)	Total			\$265,612		\$265,612
Black Hawk MET	FTA Approved		Diesel, VSS	FA			\$225,770		\$225,770
			Unit # 117	DOT					
6322	5339	Capital	Light Duty Bus (176" wb)	Total				\$171,338	\$171,338
Black Hawk MET	FTA Approved		Unit # 420	FA				\$145,638	\$145,638
				DOT					
6323	5339	Capital	Light Duty Bus (176" wb)	Total				\$171,338	\$171,338
Black Hawk MET	FTA Approved		Unit # 520	FA				\$145,638	\$145,638
				DOT					
6324	5339	Capital	Light Duty Bus (176" wb)	Total				\$171,338	\$171,338
Black Hawk MET	FTA Approved		Unit # 620	FA				\$145,638	\$145,638
				DOT					
6325	5339	Capital	Light Duty Bus (176" wb)	Total				\$171,338	\$171,338
Black Hawk MET	FTA Approved		Unit # 720	FA				\$145,638	\$145,638
				DOT					

### MPO 30 / INRCOG (Cont.)

Project ID Sponsor	Funds Approval Level	Project Type	Description Options Vehicle Unit Number		2025	2026	2027	2028	Totals
10480	5339	Capital	Light Duty Bus (176" wb)	Total				\$171,338	\$171,338
Black Hawk MET	FTA Approved		VSS	FA				\$145,638	\$145,638
			Unit # 121	DOT					

Project ID Sponsor	Funds Approval Level	Project Type	Description Options Vehicle Unit Number		2025	2026	2027	2028	Totals
6562	5339	Capital	Light Duty Bus (176" wb)	Total	\$151,610				\$151,610
Northeast Iowa Community Action Corporation - Transit	FTA Approved		VSS	FA	\$131,835				\$131,835
7. Guerra Corporation Francisco			Unit # 16181	DOT					
6563	5339	Capital	Light Duty Bus (176" wb)	Total	\$151,610				\$151,610
Northeast Iowa Community Action Corporation - Transit	FTA Approved		VSS	FA	\$131,835				\$131,835
			Unit # 16182	DOT					
6564	5339	Capital	Light Duty Bus (176" wb)	Total	\$151,610				\$151,610
Northeast Iowa Community Action Corporation - Transit	FTA Approved		VSS	FA	\$131,835				\$131,835
			Unit # 16183	DOT					
6566	5339	Capital	Light Duty Bus (176" wb)	Total	\$151,610				\$151,610
Northeast Iowa Community Action Corporation - Transit	FTA Approved		VSS	FA	\$131,835				\$131,835
			Unit # 17182	DOT					
11571	5311	Operations	FTA 5311 Funding	Total	\$624,956				\$624,956
Northeast Iowa Community Action Corporation - Transit	FTA Approved			FA	\$624,956				\$624,956
				DOT					
11572	STA	Operations	STA Funding	Total	\$465,233				\$465,233
Northeast Iowa Community Action Corporation - Transit	FTA Approved			FA					
				DOT	\$465,233				\$465,233
11575	5339	Capital	Replacing LD Bus	Total	\$94,231				\$94,231
Northeast Iowa Community Action Corporation - Transit	FTA Approved		VSS	FA	\$81,940				\$81,940
			Unit # 10187	DOT					
11577	5339	Capital	LD Bus	Total	\$94,231				\$94,231
Northeast Iowa Community Action Corporation - Transit	FTA Approved		VSS	FA	\$81,940				\$81,940
			Unit # 10185	DOT					
11579	5339	Capital	LD Bus	Total	\$94,231				\$94,231
Northeast Iowa Community Action Corporation - Transit	FTA Approved		VSS	FA	\$81,940				\$81,940
2			Unit # 11184	DOT					
10719	5339	Capital	Light Duty Bus (176" wb)	Total		\$154,152			\$154,152
Northeast Iowa Community Action Corporation - Transit	FTA Approved		VSS	FA		\$134,045			\$134,045
			Unit # 15182	DOT					

Project ID Sponsor	Funds Approval Level	Project Type	Description Options Vehicle Unit Number		2025	2026	2027	2028	Totals
10720	5339	Capital	Light Duty Bus (176" wb)	Total		\$154,152			\$154,152
Northeast Iowa Community Action Corporation - Transit	FTA Approved		vss	FA		\$134,045			\$134,045
			Unit # 15181	DOT					
11581	5339	Capital	Light-duty bus (176") wb	Total		\$162,510			\$162,510
Northeast Iowa Community Action Corporation - Transit	FTA Approved		vss	FA		\$142,238			\$142,238
			Unit # 12186	DOT					
11583	5339	Capital	Light Duty Bus (176" wb)	Total		\$155,422			\$155,422
Northeast Iowa Community Action Corporation - Transit	FTA Approved		vss	FA		\$135,150			\$135,150
			Unit # 15181	DOT					
6561	5339	Capital	Light Duty Bus (176" wb)	Total			\$154,152		\$154,152
Northeast Iowa Community Action Corporation - Transit	FTA Approved		vss	FA			\$134,045		\$134,045
			Unit # 15183	DOT					
6565	5339	Capital	Conversion Van	Total			\$94,231		\$94,231
Northeast Iowa Community Action Corporation - Transit	FTA Approved		VSS	FA			\$81,940		\$81,940
Tallon			Unit # 17071	DOT					

Project ID Sponsor	Funds Approval Level	Project Type	Description Options Vehicle Unit Number		2025	2026	2027	2028	Totals
6126	FTA Approved	Capital	Light Duty Bus (176" wb)	Total					
North Iowa Area Regional Transit System				FA					
nanon oyotom				DOT					
6127	FTA Approved	Capital	Light Duty Bus (158" wb)	Total					
North Iowa Area Regional Transit System				FA					
··-··				DOT					
6128	FTA Approved	Capital	Light Duty Bus (158" wb)	Total					
North Iowa Area Regional Transit System				FA					
··-··				DOT					
6129	FTA Approved	Capital	Light Duty Bus (158" wb)	Total					
North Iowa Area Regional Transit System				FA					
Transit System				DOT					
6130	FTA Approved	Capital	Light Duty Bus (158" wb)	Total					
North Iowa Area Regional Transit System				FA					
nanon oyotom				DOT					
6131	FTA Approved	Capital	Light Duty Bus (158" wb)	Total					
North Iowa Area Regional Transit System				FA					
nanon oyotom				DOT					
6132	FTA Approved	Capital	Light Duty Bus (158" wb)	Total					
North Iowa Area Regional Transit System				FA					
nanon oyotom				DOT					
6133	FTA Approved	Capital	Light Duty Bus (158" wb)	Total					
North Iowa Area Regional Transit System				FA					
Transit System				DOT					
6134	FTA Approved	Capital	Light Duty Bus (158" wb)	Total					
North Iowa Area Regional Transit System				FA					
				DOT					
6135	FTA Approved	Capital	Light Duty Bus (158" wb)	Total					
North Iowa Area Regional Transit System				FA					
				DOT					

Project ID Sponsor	Funds Approval Level	Project Type	Description Options Vehicle Unit Number		2025	2026	2027	2028	Totals
6136	FTA Approved	Capital	Light Duty Bus (158" wb)	Total					
North Iowa Area Regional Transit System				FA					
				DOT					
6137	FTA Approved	Capital	Light Duty Bus (158" wb)	Total					
North Iowa Area Regional Transit System				FA					
				DOT					
6138	FTA Approved	Capital	Light Duty Bus (158" wb)	Total					
North Iowa Area Regional Transit System				FA					
,				DOT					
6140	FTA Approved	Capital	Light Duty Bus (176" wb)	Total					
North Iowa Area Regional Transit System			Unit # S026	FA					
				DOT					
6141	FTA Approved	Capital	Light Duty Bus (158" wb)	Total					
North Iowa Area Regional Transit System			Unit # 2009	FA					
				DOT					
6142	FTA Approved	Capital	Light Duty Bus (158" wb)	Total					
North Iowa Area Regional Transit System			Unit # G021	FA					
,				DOT					
6143	FTA Approved	Capital	Light Duty Bus (158" wb)	Total					
North Iowa Area Regional Transit System			Unit # A007	FA					
				DOT					
6144	FTA Approved	Capital	Light Duty Bus (158" wb)	Total					
North Iowa Area Regional Transit System			Unit # M007	FA					
,				DOT					
6145	FTA Approved	Capital	Light Duty Bus (158" wb)	Total					
North Iowa Area Regional Transit System			Unit # D097	FA					
				DOT					
6146	FTA Approved	Capital	Light Duty Bus (158" wb)	Total					
North Iowa Area Regional Transit System			Unit # W006	FA					
,				DOT					

Project ID Sponsor	Funds Approval Level	Project Type	Description Options Vehicle Unit Number		2025	2026	2027	2028	Totals
6147	FTA Approved	Capital	Light Duty Bus (158" wb)	Total					
North Iowa Area Regional Transit System			Unit # G023	FA					
Transit dystem				DOT					
6148	FTA Approved	Capital	Light Duty Bus (158" wb)	Total					
North Iowa Area Regional Transit System			Unit # G022	FA					
,				DOT					
6149	FTA Approved	Capital	Light Duty Bus (158" wb)	Total					
North Iowa Area Regional Transit System			Unit # T002	FA					
,				DOT					
6150	FTA Approved	Capital	Light Duty Bus (176" wb)	Total					
North Iowa Area Regional Transit System			Unit # D098	FA					
,				DOT					
6247	FTA Approved	Capital	Light Duty Bus (158" wb)	Total					
North Iowa Area Regional Transit System			Unit # 9025	FA					
,				DOT					
6248	FTA Approved	Capital	Light Duty Bus (176" wb)	Total					
North Iowa Area Regional Transit System			Unit # B024	FA					
,				DOT					
6249	FTA Approved	Capital	Light Duty Bus (176" wb)	Total					
North Iowa Area Regional Transit System			Unit # E012	FA					
				DOT					
6250	FTA Approved	Capital	Light Duty Bus (176" wb)	Total					
North Iowa Area Regional Transit System			Unit # E013	FA					
				DOT					
6251	FTA Approved	Capital	Light Duty Bus (176" wb)	Total					
North Iowa Area Regional Transit System			Unit # E014	FA					
				DOT					
6550	FTA Approved	Capital	Light Duty Bus (176" wb)	Total					
North Iowa Area Regional Transit System				FA					
				DOT					

Project ID Sponsor	Funds Approval Level	Project Type	Description Options Vehicle Unit Number		2025	2026	2027	2028	Totals
4878	5339	Capital	Light Duty Bus (176" wb)	Total	\$214,000				\$214,000
Mason City Transit	FTA Approved		UFRC,VSS,Low Floor	FA	\$182,100				\$182,100
			Unit # 51	DOT					
4880	5339	Capital	Light Duty Bus (176" wb)	Total	\$214,000				\$214,000
Mason City Transit	FTA Approved		UFRC,VSS,Low Floor	FA	\$182,100				\$182,100
			Unit # 53	DOT					
4881	5339	Capital	Light Duty Bus (176" wb)	Total	\$214,000				\$214,000
Mason City Transit	FTA Approved		UFRC,VSS,Low Floor	FA	\$182,100				\$182,100
			Unit # 54	DOT					
11076	5339	Capital	Light Duty Bus (176" wb)	Total	\$214,000				\$214,000
Mason City Transit	FTA Approved		UFRC,VSS,Low Floor	FA	\$182,100				\$182,100
			Unit # 49	DOT					
11078	5339	Capital	Light Duty Bus (176" wb)	Total	\$214,000				\$214,000
Mason City Transit	FTA Approved		UFRC,VSS,Low Floor	FA	\$182,100				\$182,100
			Unit # 50	DOT					
4697	5311,STA	Operations	General Operations	Total	\$1,846,553	\$1,901,949	\$1,959,005	\$2,017,774	\$7,725,281
Mason City Transit	FTA Approved			FA	\$757,572	\$780,299	\$803,707	\$827,818	\$3,169,396
				DOT	\$331,409	\$341,351	\$351,591	\$362,138	\$1,386,489
5430	5339	Capital	Light Duty Bus (176" wb)	Total		\$214,000			\$214,000
Mason City Transit	FTA Approved		UFRC,VSS,Low Floor	FA		\$182,100			\$182,100
			Unit # 56	DOT					
7820	5339	Capital	Light Duty Bus (176" wb)	Total		\$214,000			\$214,000
Mason City Transit	FTA Approved		UFRC,VSS,Low Floor	FA		\$182,100			\$182,100
			Unit # 57	DOT					
7822	5339	Capital	Light Duty Bus (176" wb)	Total		\$214,000			\$214,000
Mason City Transit	FTA Approved		UFRC,VSS,Low Floor	FA		\$182,100			\$182,100
			Unit # 59	DOT					
7823	5339	Capital	Light Duty Bus (176" wb)	Total		\$214,000			\$214,000
Mason City Transit	FTA Approved		UFRC,VSS,Low Floor	FA		\$182,100			\$182,100
			Unit # 60	DOT					

Project ID Sponsor	Funds Approval Level	Project Type	Description Options Vehicle Unit Number		2025	2026	2027	2028	Totals
11080	5339	Capital	Light Duty Bus (176" wb)	Total			\$214,000		\$214,000
Mason City Transit	FTA Approved		UFRC,VSS,Low Floor	FA			\$182,100		\$182,100
			Unit#61	DOT					
11082	5339	Capital	Light Duty Bus (176" wb)	Total			\$214,000		\$214,000
Mason City Transit	FTA Approved		UFRC,VSS,Low Floor	FA			\$182,100		\$182,100
			Unit # 62	DOT					
11084	5339	Capital	Light Duty Bus (176" wb)	Total			\$214,000		\$214,000
Mason City Transit	FTA Approved		UFRC,VSS,Low Floor	FA			\$182,100		\$182,100
			Unit # 63	DOT					
11086	5339	Capital	Light Duty Bus (176" wb)	Total			\$214,000		\$214,000
Mason City Transit	FTA Approved		UFRC,VSS,Low Floor	FA			\$182,100		\$182,100
			Unit#64	DOT					
11088	5339	Capital	Light Duty Bus (176" wb)	Total			\$214,000		\$214,000
Mason City Transit	FTA Approved		UFRC,VSS,Low Floor	FA			\$182,100		\$182,100
			Unit # 65	DOT					
11090	5339	Capital	Light Duty Bus (176" wb)	Total			\$214,000		\$214,000
Mason City Transit	FTA Approved		UFRC,VSS,Low Floor	FA			\$182,100		\$182,100
			Unit # 66	DOT					

Project ID Sponsor	Funds Approval Level	Project Type	Description Options Vehicle Unit Number		2025	2026	2027	2028	Totals
6337	5311,STA	Operations	Operations/Maintenance/Administration	Total	\$3,513,838				\$3,513,838
Regional Transit Authority (RIDES)	FTA Approved			FA	\$782,527				\$782,527
(/				DOT	\$606,311				\$606,311
11418	5311,STA	Operations		Total		\$3,575,000			\$3,575,000
Regional Transit Authority (RIDES)	FTA Approved			FA		\$800,000			\$800,000
,				DOT		\$625,000			\$625,000
11387	5339	Capital	Minivan	Total			\$91,410		\$91,410
Regional Transit Authority (RIDES)	FTA Approved		Unit # 1501	FA			\$77,698		\$77,698
,				DOT					
11388	5339	Capital	Light Duty Bus (158" wb)	Total			\$143,393		\$143,393
Regional Transit Authority (RIDES)	FTA Approved		Unit # 1602	FA			\$121,884		\$121,884
()				DOT					
11390	5339	Capital	Minivan	Total			\$91,410		\$91,410
Regional Transit Authority (RIDES)	FTA Approved		Unit # 1704	FA			\$77,698		\$77,698
(/				DOT					
11391	5339	Capital	Minivan	Total			\$91,410		\$91,410
Regional Transit Authority (RIDES)	FTA Approved		Unit # 1702	FA			\$77,698		\$77,698
,				DOT					
11392	5339	Capital	Minivan	Total			\$91,410		\$91,410
Regional Transit Authority (RIDES)	FTA Approved		Unit # 1701	FA			\$77,698		\$77,698
,				DOT					
11393	5339	Capital	Minivan	Total			\$91,410		\$91,410
Regional Transit Authority (RIDES)	FTA Approved		Unit # 1700	FA			\$77,698		\$77,698
,				DOT					
11394	5339	Capital	Minivan	Total			\$91,410		\$91,410
Regional Transit Authority (RIDES)	FTA Approved		Unit # 1801	FA			\$77,698		\$77,698
-/				DOT					
11399	5339	Capital	Light Duty Bus (158" wb)	Total			\$143,392		\$143,392
Regional Transit Authority (RIDES)	FTA Approved		Unit # 1802	FA			\$121,884		\$121,884
,				DOT					

Project ID Sponsor	Funds Approval Level	Project Type	Description Options Vehicle Unit Number		2025	2026	2027	2028	Totals
11401	5339	Capital	Light Duty Bus (158" wb)	Total			\$143,392		\$143,392
Regional Transit Authority (RIDES)	FTA Approved		vss	FA			\$121,884		\$121,884
(525)			Unit # 1805	DOT					
11403	5339	Capital	Light Duty Bus (158" wb)	Total			\$143,392		\$143,392
Regional Transit Authority (RIDES)	FTA Approved		Unit # 1807	FA			\$121,884		\$121,884
,				DOT					
11405	5339	Capital	Light Duty Bus (176" wb)	Total			\$143,392		\$143,392
Regional Transit Authority (RIDES)	FTA Approved		Unit # 1806	FA			\$121,884		\$121,884
				DOT					
11407	5339	Capital	Light Duty Bus (176" wb)	Total			\$143,392		\$143,392
Regional Transit Authority (RIDES)	FTA Approved		Unit # 1806	FA			\$121,884		\$121,884
,				DOT					
11409	5339	Capital	Light Duty Bus (176" wb)	Total			\$143,392		\$143,392
Regional Transit Authority (RIDES)	FTA Approved		Unit # 1808	FA			\$121,884		\$121,884
,				DOT					
11411	5339	Capital	Light Duty Bus (176" wb)	Total			\$143,392		\$143,392
Regional Transit Authority (RIDES)	FTA Approved		Unit # 1813	FA			\$121,884		\$121,884
,				DOT					
11414	5339	Capital	Light Duty Bus (158" wb)	Total			\$143,392		\$143,392
Regional Transit Authority (RIDES)	FTA Approved		Unit # 1602	FA			\$121,884		\$121,884
				DOT					
11419	5311,STA	Operations		Total			\$3,610,000		\$3,610,000
Regional Transit Authority (RIDES)	FTA Approved			FA			\$810,000		\$810,000
				DOT			\$650,000		\$650,000
11527	5339	Capital	176" wb Ford El Dorado	Total			\$143,391		\$143,391
Regional Transit Authority (RIDES)	FTA Approved		Unit # 0917	FA			\$121,883		\$121,883
,				DOT					
11529	5339	Operations	176" wb Ford El Dorado	Total			\$143,391		\$143,391
Regional Transit Authority (RIDES)	FTA Approved		Unit # 0915	FA			\$121,883		\$121,883
,				DOT					

Project ID Sponsor	Funds Approval Level	Project Type	Description Options Vehicle Unit Number		2025	2026	2027	2028	Totals
11531	5339	Operations	Unit # 0926	Total			\$143,391		\$143,391
Regional Transit Authority (RIDES)	FTA Approved			FA			\$121,883		\$121,883
(1.11220)				DOT					
11533	5339	Operations	Unit # 0931	Total			\$143,392		\$143,392
Regional Transit Authority (RIDES)	FTA Approved			FA			\$121,884		\$121,884
,				DOT					
11534	5339	Operations	158 wb vehicle 929	Total			\$143,393		\$143,393
Regional Transit Authority (RIDES)	FTA Approved			FA			\$121,884		\$121,884
,				DOT					
10606	5339	Capital	Ford Glavel 158 E450	Total				\$143,393	\$143,393
Regional Transit Authority (RIDES)	FTA Approved		Unit # 1814	FA				\$121,884	\$121,884
(===/				DOT					
10704	5339	Capital	Ford Glavel 158 E450	Total				\$143,393	\$143,393
Regional Transit Authority (RIDES)	FTA Approved		Unit # 1812	FA				\$121,884	\$121,884
(MBLO)				DOT					
10705	5339	Capital	Ford Glavel 158 E450	Total				\$143,393	\$143,393
Regional Transit Authority (RIDES)	FTA Approved		Unit # 1811	FA				\$121,884	\$121,884
(220)				DOT					
10706	5339	Capital	Ford Glavel 158 E450	Total				\$143,393	\$143,393
Regional Transit Authority (RIDES)	FTA Approved		Unit # 1810	FA				\$121,884	\$121,884
(1.11220)				DOT					
10707	5339	Capital	Ford Glavel 158 E450	Total				\$143,393	\$143,393
Regional Transit Authority (RIDES)	FTA Approved		Unit # 1809	FA				\$121,884	\$121,884
(===/				DOT					
10708	5339	Capital	Ford Glavel 158 E450	Total				\$143,393	\$143,393
Regional Transit Authority (RIDES)	FTA Approved		Unit # 1804	FA				\$121,884	\$121,884
(				DOT					
10709	5339	Capital	Ford Glavel 158 E450	Total				\$143,393	\$143,393
Regional Transit Authority (RIDES)	FTA Approved		Unit # 1803	FA				\$121,884	\$121,884
(				DOT					

Project ID Sponsor	Funds Approval Level	Project Type	Description Options Vehicle Unit Number		2025	2026	2027	2028	Totals
11420	5311,STA	Operations		Total				\$3,620,000	\$3,620,000
Regional Transit Authority (RIDES)	FTA Approved			FA				\$820,000	\$820,000
				DOT				\$650,000	\$650,000

Project ID Sponsor	Funds Approval Level	Project Type	Description Options Vehicle Unit Number		2025	2026	2027	2028	Totals
10987	5339	Capital	2015 FORD WINNEBAGO #7550A, 1FDFE4FS4FDA08417	Total	\$155,000	\$158,000			\$313,000
Siouxland Regional Transit System	FTA Approved		VSS	FA	\$131,750	\$134,300			\$266,050
- Cycle			Unit # 7550A	DOT					
10988	5339	Capital	New Forklift, Bus Storage and Shop Floor Scrubber	Total	\$90,000	\$90,000			\$180,000
Siouxland Regional Transit System	FTA Approved			FA	\$72,000	\$72,000			\$144,000
				DOT					
2132	5311	Planning	FTA Planning	Total	\$25,001	\$25,001	\$25,001	\$25,001	\$100,004
RPA 4	FTA Approved			FA	\$20,001	\$20,001	\$20,001	\$20,001	\$80,004
				DOT					
6271	5311	Operations	FTA operating 5310\5311 formula	Total	\$808,136	\$808,136	\$808,136	\$808,136	\$3,232,544
Siouxland Regional Transit System	FTA Approved			FA	\$404,068	\$404,068	\$404,068	\$404,068	\$1,616,272
- Cycle				DOT					
6272	STA	Operations	STA state operating	Total	\$375,175	\$375,175	\$375,175	\$375,175	\$1,500,700
Siouxland Regional Transit System	FTA Approved			FA					
- Cycle				DOT	\$375,175	\$375,175	\$375,175	\$375,175	\$1,500,700
10207	5311	Operations	5311 Nebraska Funds to Iowa DOT	Total	\$660,220	\$660,220	\$660,220	\$660,220	\$2,640,880
Siouxland Regional Transit System	FTA Approved			FA	\$330,110	\$330,110	\$330,110	\$330,110	\$1,320,440
- Cycle				DOT					
11093	5339	Capital	2016 FORD Glaval E450, 7556, 1FDFE4FS1GDC41141	Total		\$158,000			\$158,000
Siouxland Regional Transit System	FTA Approved		VSS	FA		\$134,300			\$134,300
			Unit # 7556	DOT					
11094	5339	Capital	2016 FORD Glaval E450, 7557, 1FDFE4FS1GDC43388	Total			\$160,000		\$160,000
Siouxland Regional Transit System	FTA Approved		VSS	FA			\$136,000		\$136,000
- Cycle			Unit # 7557	DOT					
11095	5339	Capital	2016 FORD Glaval E450, 7558, 1FDFE4FS3GDC43389	Total			\$160,000		\$160,000
Siouxland Regional Transit System	FTA Approved		VSS	FA			\$136,000		\$136,000
_,			Unit # 7558	DOT					
11096	5339	Capital	2016 FORD Glaval E450, 7559, 1FDFE4FSXGDC43390	Total			\$160,000		\$160,000
Siouxland Regional Transit System	FTA Approved		VSS	FA			\$136,000		\$136,000
-,			Unit # 7559	DOT					

Project ID Sponsor	Funds Approval Level	Project Type	Description Options Vehicle Unit Number		2025	2026	2027	2028	Totals
11097	5339	Capital	2017 FORD Glaval E450, 7560A, 1FDFE4FS5HDC07401	Total				\$162,000	\$162,000
Siouxland Regional Transit System	FTA Approved		vss	FA				\$137,700	\$137,700
,			Unit # 7560A	DOT					
11098	5339	Capital	2017 FORD Glaval E450, 7561, 1FDFE4FS7HDC07402	Total				\$162,000	\$162,000
Siouxland Regional Transit System	FTA Approved		vss	FA				\$137,700	\$137,700
			Unit # 7561	DOT					

Project ID Sponsor	Funds Approval Level	Project Type	Description Options Vehicle Unit Number		2025	2026	2027	2028	Totals
6401	5339	Capital	Light Duty Bus (176" wb)	Total	\$165,700				\$165,700
Fort Dodge (DART)	FTA Approved		UFRC,VSS	FA	\$140,845				\$140,845
			Unit # FD67	DOT					
11515	5339	Capital	Light Duty Bus (176" wb)	Total	\$165,700				\$165,700
Fort Dodge (DART)	FTA Approved		UFRC,VSS	FA	\$140,845				\$140,845
			Unit # FD66	DOT					
11517	5339	Capital	Light Duty Bus (176" wb)	Total	\$158,100				\$158,100
MIDAS Transit	FTA Approved		VSS	FA	\$134,385				\$134,385
			Unit # 13-2	DOT					
11518	5339	Capital	Light Duty Bus (176" wb)	Total	\$158,100				\$158,100
MIDAS Transit	FTA Approved		vss	FA	\$134,385				\$134,385
			Unit # 14-3	DOT					
1314	5311,STA	Operations	General Operations/Maintenance/Administration	Total	\$665,421	\$692,037	\$719,718	\$748,507	\$2,825,683
MIDAS Transit	FTA Approved			FA	\$303,560	\$315,702	\$328,330	\$341,463	\$1,289,055
				DOT	\$361,861	\$376,335	\$391,388	\$407,044	\$1,536,628
1331	5311,STA	Operations	General Operations/Maintenance/Administration	Total	\$794,208	\$825,976	\$859,015	\$893,376	\$3,372,575
Fort Dodge (DART)	FTA Approved			FA	\$497,424	\$517,321	\$538,014	\$559,535	\$2,112,294
				DOT	\$296,784	\$308,655	\$321,001	\$333,841	\$1,260,281
1350	5311	Planning	RPA Transportation Planning	Total	\$41,044	\$42,685	\$44,393	\$46,169	\$174,291
MIDAS Transit	FTA Approved			FA	\$32,835	\$34,148	\$35,514	\$36,935	\$139,432
				DOT					
3261	5311	Operations	Intercity Bus Marketing Funds	Total	\$9,375	\$9,375	\$9,375	\$9,375	\$37,500
Fort Dodge (DART)	FTA Approved			FA	\$7,500	\$7,500	\$7,500	\$7,500	\$30,000
				DOT					
6402	5339	Capital	Light Duty Bus (176" wb)	Total		\$172,329			\$172,329
Fort Dodge (DART)	FTA Approved		UFRC,VSS	FA		\$146,479			\$146,479
			Unit # FD70	DOT					
6403	5339	Capital	Light Duty Bus (176" wb)	Total		\$172,329			\$172,329
Fort Dodge (DART)	FTA Approved		UFRC,VSS	FA		\$146,479			\$146,479
			Unit # FD68	DOT					

Project ID Sponsor	Funds Approval Level	Project Type	Description Options Vehicle Unit Number		2025	2026	2027	2028	Totals
11519	5339	Capital	Conversion Van	Total		\$100,569			\$100,569
MIDAS Transit	FTA Approved		VSS	FA		\$85,483			\$85,483
			Unit # 14-2	DOT					
11521	5339	Capital	Light Duty Bus (176" wb)	Total		\$164,424			\$164,424
MIDAS Transit	FTA Approved		VSS	FA		\$139,760			\$139,760
			Unit # 17-1	DOT					
9978	5339	Capital	Medium Duty Bus (29-32 ft)	Total			\$252,770		\$252,770
Fort Dodge (DART)	FTA Approved		UFRC,VSS	FA			\$214,854		\$214,854
			Unit # FD65	DOT					
9979	5339	Capital	Light Duty Bus (176" wb)	Total			\$179,222		\$179,222
Fort Dodge (DART)	FTA Approved		UFRC,VSS	FA			\$152,338		\$152,338
			Unit # FD71	DOT					
11522	5339	Capital	Light Duty Bus (176" wb)	Total			\$171,002		\$171,002
MIDAS Transit	FTA Approved		vss	FA			\$145,351		\$145,351
			Unit # 18-1	DOT					
11523	5339	Capital	Minivan	Total			\$109,891		\$109,891
MIDAS Transit	FTA Approved		VSS	FA			\$93,407		\$93,407
			Unit # 15-1	DOT					
9980	5339	Capital	Light Duty Bus (176" wb)	Total				\$186,390	\$186,390
Fort Dodge (DART)	FTA Approved		UFRC,VSS	FA				\$158,431	\$158,431
			Unit # FD73	DOT					
11516	5339	Capital	Light Duty Bus (176" wb)	Total				\$186,390	\$186,390
Fort Dodge (DART)	FTA Approved		UFRC,VSS	FA				\$158,431	\$158,431
			Unit # FD74	DOT					
11524	5339	Capital	Light Duty Bus (176" wb)	Total				\$177,842	\$177,842
MIDAS Transit	FTA Approved		vss	FA				\$151,165	\$151,165
			Unit # 18-2	DOT					
11525	5339	Capital	Light Duty Bus (176" wb)	Total				\$177,842	\$177,842
MIDAS Transit	FTA Approved		vss	FA				\$151,165	\$151,165
			Unit # 19-1	DOT					

Project ID Sponsor	Funds Approval Level	Project Type	Description Options Vehicle Unit Number		2025	2026	2027	2028	Totals
11347	5339	Capital	Replace #109	Total	\$608,500				\$608,500
Marshalltown Municipal Transit	FTA Approved		Diesel, VSS	FA	\$517,225				\$517,225
			Unit # 109	DOT					
1280	5310,STA	Operations	General Operations/Maintenance/Administration	Total	\$1,200,000	\$1,205,000	\$1,211,000	\$911,000	\$4,527,000
Region Six Planning Commission (Peoplerides)	FTA Approved			FA	\$200,667	\$202,000	\$204,000	\$206,000	\$812,667
				DOT	\$299,380	\$302,000	\$304,000	\$705,000	\$1,610,380
2134	5310,STA	Operations	General Operations/Maintenance/Administration	Total	\$1,266,569	\$1,105,000	\$1,113,000	\$1,119,000	\$4,603,569
Marshalltown Municipal Transit	FTA Approved			FA	\$402,312	\$402,000	\$404,000	\$406,000	\$1,614,312
				DOT	\$295,257	\$300,000	\$304,000	\$306,000	\$1,205,257
11348	5339	Capital	Replace #991	Total		\$650,200			\$650,200
Marshalltown Municipal Transit	FTA Approved		Diesel,VSS	FA		\$552,670			\$552,670
Tanon.			Unit # 991	DOT					
11349	5339	Capital	Replace #013	Total		\$650,200			\$650,200
Marshalltown Municipal Transit	FTA Approved		Diesel,VSS	FA		\$552,670			\$552,670
· · · · · · · · · · · · · · · · · · ·			Unit # 013	DOT					

Project ID Sponsor	Funds Approval Level	Project Type	Description Options Vehicle Unit Number		2025	2026	2027	2028	Totals
11553	5339	Capital	Light Duty Bus (176" wb)	Total	\$171,339				\$171,339
Iowa Northland Regional Transit Commission	FTA Approved		VSS	FA	\$145,638				\$145,638
			Unit # 1201	DOT					
11554	5339	Capital	Light Duty Bus (176" wb)	Total	\$171,339				\$171,339
Iowa Northland Regional Transit Commission	FTA Approved		vss	FA	\$145,638				\$145,638
			Unit # 1402	DOT					
11555	5339	Capital	Light Duty Bus (176" wb)	Total	\$171,339				\$171,339
Iowa Northland Regional Transit Commission	FTA Approved		vss	FA	\$145,638				\$145,638
			Unit # 1401	DOT					
1377	5311,STA	Operations	General Operations/Maintenance/Administration	Total	\$1,555,409	\$1,555,409	\$1,555,409	\$1,555,409	\$6,221,636
Iowa Northland Regional Transit Commission	FTA Approved			FA	\$295,641	\$295,641	\$295,641	\$295,641	\$1,182,564
				DOT	\$309,768	\$309,768	\$309,768	\$309,768	\$1,239,072
3500	5304	Planning	RPA Transportation Planning	Total	\$41,529	\$41,529	\$41,529	\$41,529	\$166,116
Iowa Northland Regional Transit Commission	FTA Approved			FA	\$33,223	\$33,223	\$33,223	\$33,223	\$132,892
				DOT					
11018	STBG	Capital	vss	Total				\$140,000	\$140,000
Iowa Northland Regional Transit Commission	FTA Approved		Unit # 1601	FA				\$112,000	\$112,000
				DOT					

Project ID Sponsor	Funds Approval Level	Project Type	Description Options Vehicle Unit Number		2025	2026	2027	2028	Totals
10989	5311	Capital	5339 funding for replacing Light Duty Buses (176" wb) (Bus numbers: 486)	Total	\$178,545				\$178,545
Region 8 Regional Transit Authority	FTA Approved		VSS,Biodiesel	FA	\$134,045				\$134,045
			Unit # 486	DOT					
10990	5311,STA	Operations	Operations	Total	\$985,398				\$985,398
Region 8 Regional Transit Authority	FTA Approved			FA	\$492,006				\$492,006
				DOT	\$493,392				\$493,392
11486	5311,STA	Operations	Operations	Total	\$2,488,779				\$2,488,779
Clinton Municipal Transit Administration	FTA Approved			FA	\$941,157				\$941,157
				DOT	\$281,931				\$281,931
11487	5311	Capital	Replace 178" WB ADA bus	Total	\$170,000				\$170,000
Clinton Municipal Transit Administration	FTA Approved		UFRC,VSS,Low Floor	FA	\$144,500				\$144,500
			Unit # 1658	DOT					
11488	5311	Capital	Replace 178" WB ADA bus	Total	\$170,000				\$170,000
Clinton Municipal Transit Administration	FTA Approved		UFRC,VSS,Low Floor,Electric	FA	\$144,500				\$144,500
			Unit # 1657	DOT					
11489	5311	Capital	Replace 35" HD low floor bus	Total	\$526,380				\$526,380
Clinton Municipal Transit Administration	FTA Approved		Diesel,UFRC,VSS,Low Floor	FA	\$447,423				\$447,423
			Unit # 0942	DOT					
11494	5311	Capital	Replace 2010 29' Gillig ADA LF bus	Total	\$498,893				\$498,893
Clinton Municipal Transit Administration	FTA Approved		Diesel,UFRC,VSS,Low Floor,Biodiesel	FA	\$498,893				\$498,893
			Unit # 1047	DOT					
11496	5311	Capital	Replace 2010 29' Gillig ADA LF bus	Total	\$498,893				\$498,893
Clinton Municipal Transit Administration	FTA Approved		Diesel,UFRC,VSS,Low Floor,Biodiesel	FA	\$498,893				\$498,893
			Unit # 1049	DOT					

Project ID Sponsor	Funds Approval Level	Project Type	Description Options Vehicle Unit Number		2025	2026	2027	2028	Totals
1484	FTA Approved	Planning	Transit Planning	Total					
RPA 9				FA					
				DOT					
6518	5339	Capital	Light Duty Bus (176" wb)	Total	\$300,000				\$300,000
MuscaBus	FTA Approved		UFRC,VSS,Low Floor,Electric	FA	\$255,000				\$255,000
			Unit # 253	DOT					
9965	5339	Capital	Light Duty Bus (176" wb)	Total	\$300,000				\$300,000
MuscaBus	FTA Approved		UFRC,VSS,Low Floor,Electric	FA	\$255,000				\$255,000
				DOT					
10410	5311,STA	Operations	2025 Operatios	Total	\$5,240,578				\$5,240,578
River Bend Transit	FTA Approved			FA	\$439,935				\$439,935
				DOT	\$538,266				\$538,266
10713	5311,STA	Operations	Transit Operations	Total	\$1,280,100				\$1,280,100
MuscaBus	FTA Approved			FA	\$566,073				\$566,073
				DOT	\$312,646				\$312,646
11020	5339	Capital	Light Duty Bus (158" wb)	Total	\$161,500				\$161,500
River Bend Transit	FTA Approved		VSS	FA	\$137,275				\$137,275
			Unit # 812	DOT					
11021	5339	Capital	Light Duty Bus (158" wb)	Total	\$161,500				\$161,500
River Bend Transit	FTA Approved		VSS	FA	\$137,275				\$137,275
			Unit # 813	DOT					
11022	5339	Capital	Light Duty Bus (158" wb)	Total	\$161,500				\$161,500
River Bend Transit	FTA Approved		VSS	FA	\$137,275				\$137,275
			Unit # 814	DOT					
11023	5339	Capital	Light Duty Bus (158" wb)	Total	\$161,500				\$161,500
River Bend Transit	FTA Approved		vss	FA	\$137,275				\$137,275
			Unit # 815	DOT					
11024	5339	Capital	Light Duty Bus (158" wb)	Total	\$161,500				\$161,500
River Bend Transit	FTA Approved		vss	FA	\$137,275				\$137,275
			Unit # 817	DOT					

Project ID Sponsor	Funds Approval Level	Project Type	Description Options Vehicle Unit Number		2025	2026	2027	2028	Totals
11025	5339	Capital	Light Duty Bus (158" wb)	Total	\$161,500				\$161,500
River Bend Transit	FTA Approved		vss	FA	\$137,275				\$137,275
			Unit # 818	DOT					
11026	5339	Capital	Light Duty Bus (158" wb)	Total	\$161,500				\$161,500
River Bend Transit	FTA Approved		VSS	FA	\$137,275				\$137,275
			Unit # 819	DOT					
11027	5339	Capital	Light Duty Bus (176" wb)	Total	\$160,200				\$160,200
River Bend Transit	FTA Approved		VSS	FA	\$136,170				\$136,170
			Unit # 820	DOT					
11028	5339	Capital	Light Duty Bus (158" wb)	Total	\$161,500				\$161,500
River Bend Transit	FTA Approved		vss	FA	\$137,275				\$137,275
			Unit # 821	DOT					
11029	5339	Capital	Light Duty Bus (158" wb)	Total	\$161,500				\$161,500
River Bend Transit	FTA Approved		vss	FA	\$137,275				\$137,275
			Unit # 825	DOT					
11030	5339	Capital	Light Duty Bus (158" wb)	Total	\$161,500				\$161,500
River Bend Transit	FTA Approved		vss	FA	\$137,275				\$137,275
			Unit # 826	DOT					
11031	5339	Capital	Light Duty Bus (176" wb)	Total	\$160,200				\$160,200
River Bend Transit	FTA Approved		vss	FA	\$136,170				\$136,170
			Unit # 827	DOT					
11032	5339	Capital	Light Duty Bus (158" wb)	Total	\$161,500				\$161,500
River Bend Transit	FTA Approved		vss	FA	\$137,275				\$137,275
			Unit # 828	DOT					
11033	5339	Capital	Light Duty Bus (158" wb)	Total	\$161,500				\$161,500
River Bend Transit	FTA Approved		vss	FA	\$137,275				\$137,275
			Unit # 829	DOT					
11099	5339	Capital	Light Duty Bus (176")	Total	\$196,200				\$196,200
MuscaBus	FTA Approved		UFRC,VSS,Low Floor	FA	\$166,770				\$166,770
			Unit # 244	DOT					

Project ID Sponsor	Funds Approval Level	Project Type	Description Options Vehicle Unit Number		2025	2026	2027	2028	Totals
11100	5339	Capital	Garage 120X40	Total	\$340,000				\$340,000
MuscaBus	FTA Approved			FA	\$272,000				\$272,000
				DOT					
11101	5339	Capital	Charging Stations	Total	\$74,250				\$74,250
MuscaBus	FTA Approved			FA	\$67,500				\$67,500
				DOT					
11102	5339	Other	Workforce Development for Electric Bus Maintenance	Total	\$55,000				\$55,000
MuscaBus	FTA Approved			FA	\$44,000				\$44,000
				DOT					
11511	PTIG	Capital	RBT-25-04 PTIG for Bus Storage Facility	Total	\$137,000				\$137,000
River Bend Transit	FTA Approved			FA					
				DOT	\$109,600				\$109,600
6170	5339	Capital	Light Duty Bus (158" wb)	Total		\$166,345			\$166,345
River Bend Transit	FTA Approved		VSS	FA		\$141,393			\$141,393
			Unit # 946	DOT					
6185	5339	Capital	Light Duty Bus (176" wb)	Total		\$165,006			\$165,006
River Bend Transit	FTA Approved		VSS	FA		\$140,255			\$140,255
			Unit # 914	DOT					
6188	5339	Capital	Light Duty Bus (158" wb)	Total		\$166,345			\$166,345
River Bend Transit	FTA Approved		VSS	FA		\$141,393			\$141,393
			Unit # 932	DOT					
6189	5339	Capital	Light Duty Bus (158" wb)	Total		\$166,345			\$166,345
River Bend Transit	FTA Approved		VSS	FA		\$141,393			\$141,393
			Unit # 934	DOT					
6192	5339	Capital	Light Duty Bus (158" wb)	Total		\$166,345			\$166,345
River Bend Transit	FTA Approved		VSS	FA		\$141,393			\$141,393
			Unit # 936	DOT					
6203	5339	Capital	Light Duty Bus (158" wb)	Total		\$166,345			\$166,345
River Bend Transit	FTA Approved		VSS	FA		\$141,393			\$141,393
			Unit # 933	DOT					

Project ID Sponsor	Funds Approval Level	Project Type	Description Options Vehicle Unit Number	2	025 202	6 2027	2028	Totals
6204	5339	Capital	Light Duty Bus (158" wb)	Total	\$166,34	5		\$166,345
River Bend Transit	FTA Approved		VSS	FA	\$141,39	3		\$141,393
			Unit # 937	DOT				
6205	5339	Capital	Light Duty Bus (158" wb)	Total	\$166,34	5		\$166,345
River Bend Transit	FTA Approved		VSS	FA	\$141,39	3		\$141,393
			Unit # 945	DOT				
6206	5339	Capital	Light Duty Bus (158" wb)	Total	\$166,34	5		\$166,345
River Bend Transit	FTA Approved		vss	FA	\$141,39	3		\$141,393
			Unit # 944	DOT				
6207	5339	Capital	Light Duty Bus (176" wb)	Total	\$165,00	6		\$165,006
River Bend Transit	FTA Approved		VSS	FA	\$140,25	5		\$140,255
			Unit # 915	DOT				
6208	5339	Capital	Light Duty Bus (158" wb)	Total	\$166,34	5		\$166,345
River Bend Transit	FTA Approved		vss	FA	\$141,39	3		\$141,393
			Unit # 940	DOT				
10253	5339	Capital	ADA Conversion Van	Total	\$101,50	0		\$101,500
MuscaBus	FTA Approved		VSS	FA	\$86,27	5		\$86,275
			Unit # 256	DOT				
10254	5339	Capital	Light Duty Low Floor Bus (176" wb)	Total	\$206,00	0		\$206,000
MuscaBus	FTA Approved		UFRC,VSS,Low Floor	FA	\$175,10	0		\$175,100
			Unit # 255	DOT				
10411	5311,STA	Operations	2026 Operations	Total	\$5,240,57	8		\$5,240,578
River Bend Transit	FTA Approved			FA	\$439,93	5		\$439,935
				DOT	\$538,26	6		\$538,266
10714	5311,STA	Operations	Transit Operations	Total	\$1,318,50	0		\$1,318,500
MuscaBus	FTA Approved			FA	\$577,40	0		\$577,400
				DOT	\$318,90	0		\$318,900
6041	5339	Capital	Light Duty Low Floor Bus (158")	Total		\$216,300		\$216,300
MuscaBus	FTA Approved		UFRC,VSS,Low Floor	FA		\$183,855		\$183,855
			Unit # 258	DOT				

Project ID Sponsor	Funds Approval Level	Project Type	Description Options Vehicle Unit Number		2025	2026	2027	2028	Totals
6517	5339	Capital	Light Duty Low Floor Bus (176" wb)	Total			\$216,300		\$216,300
MuscaBus	FTA Approved		UFRC,VSS,Low Floor	FA			\$183,855		\$183,855
			Unit # 257	DOT					
7824	5339	Capital	Light Duty Bus (158" wb)	Total			\$171,335		\$171,335
River Bend Transit	FTA Approved		VSS	FA			\$145,635		\$145,635
			Unit # 1020	DOT					
7825	5339	Capital	Light Duty Bus (158" wb)	Total			\$171,335		\$171,335
River Bend Transit	FTA Approved		VSS	FA			\$145,635		\$145,635
			Unit # 1021	DOT					
7826	5339	Capital	Light Duty Bus (158" wb)	Total			\$171,335		\$171,335
River Bend Transit	FTA Approved		VSS	FA			\$145,635		\$145,635
			Unit # 1022	DOT					
7827	5339	Capital	Light Duty Bus (158" wb)	Total			\$171,335		\$171,335
River Bend Transit	FTA Approved		vss	FA			\$145,635		\$145,635
			Unit # 1025	DOT					
7828	5339	Capital	Light Duty Bus (158" wb)	Total			\$171,335		\$171,335
River Bend Transit	FTA Approved		VSS	FA			\$145,635		\$145,635
			Unit # 1026	DOT					
7829	5339	Capital	Light Duty Bus (158" wb)	Total			\$171,335		\$171,335
River Bend Transit	FTA Approved		VSS	FA			\$145,635		\$145,635
			Unit # 1027	DOT					
7830	5339	Capital	Light Duty Bus (158" wb)	Total			\$171,335		\$171,335
River Bend Transit	FTA Approved		vss	FA			\$145,635		\$145,635
			Unit # 1028	DOT					
7831	5339	Capital	Light Duty Bus (158" wb)	Total			\$171,335		\$171,335
River Bend Transit	FTA Approved		vss	FA			\$145,635		\$145,635
			Unit # 1029	DOT					
7832	5339	Capital	Light Duty Bus (158" wb)	Total			\$171,335		\$171,335
River Bend Transit	FTA Approved		vss	FA			\$145,635		\$145,635
			Unit # 1030	DOT					

#### RPA 9 (Cont.)

Project ID Sponsor	Funds Approval Level	Project Type	Description Options Vehicle Unit Number		2025	2026	2027	2028	Totals
7833	5339	Capital	Light Duty Bus (158" wb)	Total			\$171,335		\$171,335
River Bend Transit	FTA Approved		vss	FA			\$145,635		\$145,635
			Unit # 1031	DOT					
7834	5339	Capital	Light Duty Bus (158" wb)	Total			\$171,335		\$171,335
River Bend Transit	FTA Approved		VSS	FA			\$145,635		\$145,635
			Unit # 1061	DOT					
7835	5339	Capital	Light Duty Bus (158" wb)	Total			\$171,335		\$171,335
River Bend Transit	FTA Approved		VSS	FA			\$145,635		\$145,635
			Unit # 1062	DOT					
10412	5311,STA	Operations	2027 Operations	Total			\$5,240,578		\$5,240,578
River Bend Transit	FTA Approved			FA			\$439,935		\$439,935
				DOT			\$538,266		\$538,266
11124	5311,STA	Operations	Transit Operations	Total			\$1,358,100		\$1,358,100
MuscaBus	FTA Approved			FA			\$589,000		\$589,000
				DOT			\$325,300		\$325,300
6042	5339	Capital	Light Duty Low Floor Bus (176" wb)	Total				\$227,100	\$227,100
MuscaBus	FTA Approved		UFRC,VSS,Low Floor	FA				\$193,035	\$193,035
			Unit # 259	DOT					
9964	5311,STA	Operations	Transit Operations	Total				\$1,399,900	\$1,399,900
MuscaBus	FTA Approved			FA				\$600,800	\$600,800
				DOT				\$331,900	\$331,900
10395	5339	Capital	1102 2021 FORD Eldorado E450	Total				\$175,055	\$175,055
River Bend Transit	FTA Approved		VSS	FA				\$148,797	\$148,797
			Unit # 1102	DOT					
10396	5339	Capital	1103 2021 FORD Eldorado E450	Total				\$176,475	\$176,475
River Bend Transit	FTA Approved		VSS	FA				\$150,004	\$150,004
			Unit # 1103	DOT					
10397	5339	Capital	1109 2021 FORD Eldorado E450	Total				\$176,475	\$176,475
River Bend Transit	FTA Approved		vss	FA				\$150,004	\$150,004
			Unit # 1109	DOT					

# RPA 9 (Cont.)

Project ID Sponsor	Funds Approval Level	Project Type	Description Options Vehicle Unit Number		2025	2026	2027	2028	Totals
10398	5339	Capital	1110 - 2021 Ford Eldorado E450	Total				\$176,475	\$176,475
River Bend Transit	FTA Approved		VSS	FA				\$150,004	\$150,004
			Unit # 1110	DOT					
10399	5339	Capital	1113 - 2021 Ford Eldorado E450	Total				\$176,475	\$176,475
River Bend Transit	FTA Approved		VSS	FA				\$150,004	\$150,004
			Unit # 1113	DOT					
10400	5339	Capital	1121 - 2021 Ford Eldorado E450	Total				\$176,475	\$176,475
River Bend Transit	FTA Approved		VSS	FA				\$150,004	\$150,004
			Unit # 1121	DOT					
10401	5339	Capital	1133 - 2021 Ford Eldorado E450	Total				\$176,475	\$176,475
River Bend Transit	FTA Approved		VSS	FA				\$150,004	\$150,004
			Unit # 1133	DOT					
10402	5339	Capital	1131 - 2021 Ford Eldorado E450	Total				\$176,475	\$176,475
River Bend Transit	FTA Approved		vss	FA				\$150,004	\$150,004
			Unit # 1131	DOT					
10403	5339	Capital	1134 - 2021 Ford Eldorado E450	Total				\$175,055	\$175,055
River Bend Transit	FTA Approved		vss	FA				\$148,797	\$148,797
			Unit # 1134	DOT					
10404	5339	Capital	1137 - 2021 Ford Eldorado E450	Total				\$176,475	\$176,475
River Bend Transit	FTA Approved		VSS	FA				\$150,004	\$150,004
			Unit # 1137	DOT					
10405	5339	Capital	1139 - 2021 Ford Eldorado E450	Total				\$176,475	\$176,475
River Bend Transit	FTA Approved		vss	FA				\$150,004	\$150,004
			Unit # 1139	DOT					
10406	5339	Capital	1141 - 2021 Ford Eldorado E450	Total				\$176,475	\$176,475
River Bend Transit	FTA Approved		vss	FA				\$150,004	\$150,004
			Unit # 1141	DOT					
10407	5339	Capital	1142- 2021 Ford Eldorado E450	Total				\$176,475	\$176,475
River Bend Transit	FTA Approved		vss	FA				\$150,004	\$150,004
			Unit # 1142	DOT					

# RPA 9 (Cont.)

Project ID Sponsor	Funds Approval Level	Project Type	Description Options Vehicle Unit Number		2025	2026	2027	2028	Totals
10408	5339	Capital	1143 - 2021 Ford Eldorado E450	Total				\$176,475	\$176,475
River Bend Transit	FTA Approved		VSS	FA				\$150,004	\$150,004
			Unit # 1143	DOT					
11125	5339	Capital	Light Duty Low Floor Bus (176" wb)	Total				\$227,100	\$227,100
MuscaBus	FTA Approved		UFRC,VSS,Low Floor	FA				\$193,035	\$193,035
				DOT					
11169	5311,STA	Operations	2028 Operations	Total				\$5,240,578	\$5,240,578
River Bend Transit	FTA Approved			FA				\$439,935	\$439,935
				DOT				\$538,266	\$538,266
11171	5339	Capital	1135 Light Duty (158" wb)	Total				\$176,475	\$176,475
River Bend Transit	FTA Approved		VSS	FA				\$150,004	\$150,004
				DOT					

Project ID Sponsor	Funds Approval Level	Project Type	Description Options Vehicle Unit Number		2025	2026	2027	2028	Totals
1485	5311	Operations	General Operations/Maintenance/Administration	Total	\$2,402,758				\$2,402,758
CorridorRides	FTA Approved			FA	\$688,908				\$688,908
				DOT					
1540	5311	Planning	RPA Transportation Planning	Total	\$144,560				\$144,560
CorridorRides	FTA Approved			FA	\$72,280				\$72,280
				DOT					
3576	5310	Operations	General Operations/Maintenance/Contracted Service	Total	\$2,402,757				\$2,402,757
CorridorRides	FTA Approved			FA	\$761,188				\$761,188
				DOT					
5809	5339	Capital	Light Duty Bus (176" wb)	Total	\$160,300				\$160,300
CorridorRides	FTA Approved		VSS	FA	\$136,255				\$136,255
			Unit # 490	DOT					
11103	5339	Capital	Light Duty Bus (158" wb)	Total	\$161,600				\$161,600
CorridorRides	FTA Approved		VSS	FA	\$137,360				\$137,360
			Unit # 483	DOT					
11104	5339	Capital	Light Duty Bus (138" wb)	Total	\$157,700				\$157,700
CorridorRides	FTA Approved		VSS	FA	\$134,045				\$134,045
			Unit # 484	DOT					
11105	5339	Capital	Light Duty Bus (138" wb)	Total	\$157,700				\$157,700
CorridorRides	FTA Approved		VSS	FA	\$134,045				\$134,045
			Unit # 486	DOT					
11106	5339	Capital	Light Duty Bus (138" wb)	Total	\$157,700				\$157,700
CorridorRides	FTA Approved		VSS	FA	\$134,045				\$134,045
			Unit # 487	DOT					
11107	5339	Capital	Light Duty Bus (176" wb)	Total	\$160,300				\$160,300
CorridorRides	FTA Approved		VSS	FA	\$136,255				\$136,255
			Unit # 488	DOT					
11108	5339	Capital	Light Duty Bus (158" wb)	Total	\$161,600				\$161,600
CorridorRides	FTA Approved		VSS	FA	\$137,360				\$137,360
			Unit # 489	DOT					

Project ID Sponsor	Funds Approval Level	Project Type	Description Options Vehicle Unit Number		2025	2026	2027	2028	Totals
11109	5339	Capital	Minivan	Total	\$101,600				\$101,600
CorridorRides	FTA Approved		VSS	FA	\$86,360				\$86,360
			Unit # 491	DOT					
11114	5339	Capital	Medium Duty Bus (29-32 ft.)	Total	\$226,100				\$226,100
CorridorRides	FTA Approved		Diesel,VSS	FA	\$192,185				\$192,185
			Unit # 46L	DOT					
11115	5339	Capital	Medium Duty Bus (29-32 ft.)	Total	\$226,100				\$226,100
CorridorRides	FTA Approved		Diesel,VSS	FA	\$192,185				\$192,185
			Unit # 264	DOT					
11116	5339	Capital	Medium Duty Bus (29-32 ft.)	Total	\$226,100				\$226,100
CorridorRides	FTA Approved		Diesel,VSS	FA	\$192,185				\$192,185
			Unit # 266	DOT					
11117	5339	Capital	Medium Duty Bus (29-32 ft.)	Total	\$226,100				\$226,100
CorridorRides	FTA Approved		Diesel, VSS	FA	\$192,185				\$192,185
			Unit # 265	DOT					
11118	5339	Capital	Medium Duty Bus (29-32 ft.)	Total	\$226,100				\$226,100
CorridorRides	FTA Approved		Diesel,VSS	FA	\$192,185				\$192,185
			Unit # 267	DOT					
11119	5339	Capital	Light Duty Bus (176" wb)	Total	\$160,300				\$160,300
CorridorRides	FTA Approved		Diesel,VSS	FA	\$136,255				\$136,255
			Unit # 268	DOT					
11120	5339	Capital	Light Duty Bus (176" wb)	Total	\$160,300				\$160,300
CorridorRides	FTA Approved		Diesel,VSS	FA	\$136,255				\$136,255
			Unit # 269	DOT					
11354	5339	Capital	Light Duty Bus (158" wb)	Total	\$161,600				\$161,600
CorridorRides	FTA Approved		vss	FA	\$137,360				\$137,360
			Unit # 246	DOT					
11355	5339	Capital	Light Duty Bus (158" wb)	Total	\$161,600				\$161,600
CorridorRides	FTA Approved		vss	FA	\$137,360				\$137,360
			Unit # 341	DOT					

Project ID Sponsor	Funds Approval Level	Project Type	Description Options Vehicle Unit Number		2025	2026	2027	2028	Totals
11356	5339	Capital	Light Duty Bus (138" wb)	Total	\$157,700				\$157,700
CorridorRides	FTA Approved		VSS	FA	\$134,045				\$134,045
			Unit # 342	DOT					
11357	5339	Capital	Light Duty Bus (138" wb)	Total	\$157,700				\$157,700
CorridorRides	FTA Approved		VSS	FA	\$134,045				\$134,045
			Unit # 343	DOT					
11358	5339	Capital	Light Duty Bus (138" wb)	Total	\$157,700				\$157,700
CorridorRides	FTA Approved		vss	FA	\$134,045				\$134,045
			Unit # 344	DOT					
11360	5339	Capital	Light Duty Bus (176" wb)	Total	\$160,300				\$160,300
CorridorRides	FTA Approved		vss	FA	\$136,255				\$136,255
			Unit # 331	DOT					
11361	5339	Capital	Light Duty Bus (176" wb)	Total	\$160,300				\$160,300
CorridorRides	FTA Approved		vss	FA	\$136,255				\$136,255
			Unit # 332	DOT					
11362	5339	Capital	Light Duty Bus (176" wb)	Total	\$160,300				\$160,300
CorridorRides	FTA Approved		vss	FA	\$136,255				\$136,255
			Unit # 333	DOT					
11366	5339	Capital	Minivan	Total	\$101,600				\$101,600
CorridorRides	FTA Approved		vss	FA	\$86,360				\$86,360
			Unit # 219	DOT					
11367	5339	Capital	Minivan	Total	\$101,600				\$101,600
CorridorRides	FTA Approved		vss	FA	\$86,360				\$86,360
			Unit # 310	DOT					
11368	5339	Capital	Light Duty Bus (176" wb)	Total	\$160,300				\$160,300
CorridorRides	FTA Approved		vss	FA	\$136,255				\$136,255
			Unit # 311	DOT					
11369	5339	Capital	Light Duty Bus (158" wb)	Total	\$161,600				\$161,600
CorridorRides	FTA Approved		vss	FA	\$137,360				\$137,360
			Unit # 312	DOT					

Project ID Sponsor	Funds Approval Level	Project Type	Description Options Vehicle Unit Number		2025	2026	2027	2028	Totals
11370	5339	Capital	Light Duty Bus (158" wb)	Total	\$149,524				\$149,524
CorridorRides	FTA Approved		vss	FA	\$125,284				\$125,284
			Unit # 313	DOT					
11375	5339	Capital	Light Duty Bus (138" wb)	Total	\$157,700				\$157,700
CorridorRides	FTA Approved		VSS	FA	\$134,045				\$134,045
			Unit # 309	DOT					
11376	5339	Capital	Light Duty Bus (138" wb)	Total	\$157,700				\$157,700
CorridorRides	FTA Approved		VSS	FA	\$134,045				\$134,045
			Unit # 400	DOT					
11377	5339	Capital	Light Duty Bus (138" wb)	Total	\$157,700				\$157,700
CorridorRides	FTA Approved		VSS	FA	\$134,045				\$134,045
			Unit # 401	DOT					
11378	5339	Capital	Light Duty Bus (158" wb)	Total	\$161,600				\$161,600
CorridorRides	FTA Approved		vss	FA	\$137,360				\$137,360
			Unit # 402	DOT					
11379	5339	Capital	Minivan	Total	\$101,600				\$101,600
CorridorRides	FTA Approved		VSS	FA	\$86,360				\$86,360
			Unit # 403	DOT					
11380	5339	Capital	Minivan	Total	\$101,600				\$101,600
CorridorRides	FTA Approved		vss	FA	\$86,360				\$86,360
			Unit # 404	DOT					
11384	5339	Capital	Minivan	Total	\$101,600				\$101,600
CorridorRides	FTA Approved		VSS	FA	\$86,360				\$86,360
				DOT					
5452	5339	Capital	Light Duty Bus (138" wb)	Total		\$157,700			\$157,700
CorridorRides	FTA Approved		VSS	FA		\$134,045			\$134,045
			Unit # 345	DOT					
5453	5339	Capital	Light Duty Bus (138" wb)	Total		\$157,700			\$157,700
CorridorRides	FTA Approved		VSS	FA		\$134,045			\$134,045
			Unit # 346	DOT					

Project ID Sponsor	Funds Approval Level	Project Type	Description Options Vehicle Unit Number		2025	2026	2027	2028	Totals
5782	5339	Capital	Light Duty Bus (176" wb)	Total		\$160,300			\$160,300
CorridorRides	FTA Approved		VSS	FA		\$136,255			\$136,255
			Unit # 335	DOT					
5783	5339	Capital	Light Duty Bus (176" wb)	Total		\$160,300			\$160,300
CorridorRides	FTA Approved		VSS	FA		\$136,255			\$136,255
			Unit # 336	DOT					
5784	5339	Capital	Light Duty Bus (176" wb)	Total		\$160,300			\$160,300
CorridorRides	FTA Approved		VSS	FA		\$136,255			\$136,255
			Unit # 337	DOT					
5789	5339	Capital	Light Duty Bus (138" wb)	Total		\$157,700			\$157,700
CorridorRides	FTA Approved		Unit # 347	FA		\$134,045			\$134,045
				DOT					
6259	5339	Capital	Light Duty Bus (158" wb)	Total		\$161,600			\$161,600
CorridorRides	FTA Approved		vss	FA		\$137,360			\$137,360
			Unit # 492	DOT					
6260	5339	Capital	Light Duty Bus (176" wb)	Total		\$160,300			\$160,300
CorridorRides	FTA Approved		vss	FA		\$136,255			\$136,255
			Unit # 493	DOT					
6286	5339	Capital	Minivan	Total		\$101,600			\$101,600
CorridorRides	FTA Approved		vss	FA		\$86,360			\$86,360
			Unit # 349	DOT					
6287	5339	Capital	Minivan	Total		\$101,600			\$101,600
CorridorRides	FTA Approved		Unit # 440	FA		\$86,360			\$86,360
				DOT					
6288	5339	Capital	Minivan	Total		\$101,600			\$101,600
CorridorRides	FTA Approved		vss	FA		\$86,360			\$86,360
			Unit # 338	DOT					
11359	5339	Capital	Minivan	Total		\$101,600			\$101,600
CorridorRides	FTA Approved		vss	FA		\$86,360			\$86,360
			Unit # 348	DOT					

Project ID Sponsor	Funds Approval Level	Project Type	Description Options Vehicle Unit Number		2025	2026	2027	2028	Totals
11371	5339	Capital	Light Duty Bus (158" wb)	Total		\$161,600			\$161,600
CorridorRides	FTA Approved		VSS	FA		\$137,360			\$137,360
			Unit # 314	DOT					
11372	5339	Capital	Light Duty Bus (176" wb)	Total		\$160,300			\$160,300
CorridorRides	FTA Approved		VSS	FA		\$136,255			\$136,255
			Unit # 315	DOT					
11373	5339	Capital	Minivan	Total		\$101,600			\$101,600
CorridorRides	FTA Approved		vss	FA		\$86,360			\$86,360
			Unit # 316	DOT					
11374	5339	Capital	Light Duty Bus (158" wb)	Total		\$161,600			\$161,600
CorridorRides	FTA Approved		vss	FA		\$137,360			\$137,360
			Unit # 317	DOT					
11381	5317	Capital	Minivan	Total		\$101,600			\$101,600
CorridorRides	FTA Approved		vss	FA		\$86,360			\$86,360
			Unit # 405	DOT					
11382	5339	Capital	Light Duty Bus (138" wb)	Total		\$157,700			\$157,700
CorridorRides	FTA Approved		vss	FA		\$134,045			\$134,045
			Unit # 406	DOT					
11383	5339	Capital	Light Duty Bus (138" wb)	Total		\$157,700			\$157,700
CorridorRides	FTA Approved		vss	FA		\$134,045			\$134,045
			Unit # 407	DOT					
6262	5339	Capital	Medium Duty Bus (29-32 ft.)	Total			\$226,100		\$226,100
CorridorRides	FTA Approved		Diesel, VSS	FA			\$192,185		\$192,185
			Unit # 350	DOT					
6263	5339	Capital	Medium Duty Bus (29-32 ft.)	Total			\$226,100		\$226,100
CorridorRides	FTA Approved		Diesel,VSS	FA			\$192,185		\$192,185
			Unit # 351	DOT					
11110	5339	Capital	Minivan	Total			\$101,600		\$101,600
CorridorRides	FTA Approved		vss	FA			\$86,360		\$86,360
			Unit # 494	DOT					

Project ID Sponsor	Funds Approval Level	Project Type	Description Options Vehicle Unit Number		2025	2026	2027	2028	Totals
11121	5339	Capital	Light Duty Bus (176" wb)	Total			\$160,300		\$160,300
CorridorRides	FTA Approved		VSS	FA			\$136,255		\$136,255
			Unit # 352	DOT					
11363	5339	Capital	Light Duty Bus (176" wb)	Total			\$160,300		\$160,300
CorridorRides	FTA Approved		VSS	FA			\$136,255		\$136,255
			Unit # 339	DOT					
11364	5339	Capital	Light Duty Bus (176" wb)	Total			\$160,300		\$160,300
CorridorRides	FTA Approved		VSS	FA			\$136,255		\$136,255
			Unit # 420	DOT					
11365	5339	Capital	Light Duty Bus (176" wb)	Total			\$160,300		\$160,300
CorridorRides	FTA Approved		VSS	FA			\$136,255		\$136,255
			Unit # 421	DOT					
11385	5339	Capital	Light Duty Bus (176" wb)	Total			\$160,300		\$160,300
CorridorRides	FTA Approved		VSS	FA			\$136,255		\$136,255
			Unit # 408	DOT					
11111	5339	Capital	Light Duty Bus (158" wb)	Total				\$161,600	\$161,600
CorridorRides	FTA Approved		VSS	FA				\$137,360	\$137,360
			Unit # 495	DOT					
11112	5339	Capital	Light Duty Bus (158" wb)	Total				\$161,600	\$161,600
CorridorRides	FTA Approved		VSS	FA				\$137,360	\$137,360
			Unit # 496	DOT					
11113	5339	Capital	Light Duty Bus (176" wb)	Total				\$160,300	\$160,300
CorridorRides	FTA Approved		VSS	FA				\$136,255	\$136,255
			Unit # 497	DOT					
11122	5339	Capital	Medium Duty Bus (29-32 ft.)	Total				\$226,100	\$226,100
CorridorRides	FTA Approved		Diesel,VSS	FA				\$192,185	\$192,185
			Unit # 353	DOT					
11123	5339	Capital	Medium Duty Bus (29-32 ft.)	Total				\$226,100	\$226,100
CorridorRides	FTA Approved		Diesel,VSS	FA				\$192,185	\$192,185
			Unit # 354	DOT					

Project ID Sponsor	Funds Approval Level	Project Type	Description Options Vehicle Unit Number		2025	2026	2027	2028	Totals
5991	5339	Capital	LD 138 to EV Ford Transit	Total	\$93,900				\$93,900
Heart of Iowa Regional Transit Agency	FTA Approved		VSS,Electric	FA	\$79,815				\$79,815
Transit Agency			Unit # 5522	DOT					
6216	5339	Capital	Light Duty Bus (158" wb)	Total	\$155,000				\$155,000
Heart of Iowa Regional Transit Agency	FTA Approved		VSS	FA	\$131,750				\$131,750
Trailor typinay			Unit # 3329	DOT					
8845	5339	Capital	LD 176 to Ford Transit	Total	\$93,900				\$93,900
Heart of Iowa Regional Transit Agency	FTA Approved		Unit # 2234	FA	\$79,815				\$79,815
				DOT					
8846	5339	Capital	LD 138 to EV Ford Transit	Total	\$93,900				\$93,900
Heart of Iowa Regional Transit Agency	FTA Approved		VSS,Hybrid	FA	\$79,815				\$79,815
3 ,			Unit # 2232	DOT					
8848	5339	Capital	Light Duty Bus (176" wb) to (158"wb)	Total	\$155,000				\$155,000
Heart of Iowa Regional Transit Agency	FTA Approved		VSS	FA	\$131,750				\$131,750
,			Unit # 2233	DOT					
11542	5311	Operations	FTA 5311 Operating Assistance	Total	\$847,478				\$847,478
Heart of Iowa Regional Transit Agency	FTA Approved			FA	\$423,739				\$423,739
0 ,				DOT					
11543	STA	Operations	State Operating Assistance	Total	\$333,025				\$333,025
Heart of Iowa Regional Transit Agency	FTA Approved			FA					
				DOT	\$333,025				\$333,025
11545	5339	Capital	176" to E-Jest	Total	\$290,000				\$290,000
Heart of Iowa Regional Transit Agency	FTA Approved		VSS,Electric	FA	\$130,645				\$130,645
3 ,			Unit # 2228	DOT					
11591	STBG	Other	Capital - Mobility Management	Total	\$200,000				\$200,000
Heart of Iowa Regional Transit Agency	FTA Approved			FA	\$160,000				\$160,000
,				DOT					
5988	5339	Capital	Light Duty Bus (176" wb)	Total		\$153,895			\$153,895
Heart of Iowa Regional Transit Agency	FTA Approved		vss	FA		\$130,645			\$130,645
			Unit # 4422	DOT					

Project ID Sponsor	Funds Approval Level	Project Type	Description Options Vehicle Unit Number		2025	2026	2027	2028	Totals
5990	5339	Capital	Light Duty Bus (176" wb)	Total		\$153,700			\$153,700
Heart of Iowa Regional Transit Agency	FTA Approved		VSS	FA		\$130,645			\$130,645
,			Unit # 5523	DOT					
5994	5339	Capital	Light Duty Bus (158" wb)	Total		\$155,000			\$155,000
Heart of Iowa Regional Transit Agency	FTA Approved		VSS	FA		\$131,750			\$131,750
,			Unit # 8728	DOT					
8844	5339	Capital	Conversion Van to Ford Transit	Total		\$93,900			\$93,900
Heart of Iowa Regional Transit Agency	FTA Approved		VSS,Electric	FA		\$79,815			\$79,815
,			Unit # 8801	DOT					
8868	5339	Capital	Light Duty Bus (176" wb)	Total		\$153,700			\$153,700
Heart of Iowa Regional Transit Agency	FTA Approved		vss	FA		\$130,645			\$130,645
Transit Agonoy			Unit # 1151	DOT					
8869	5339	Capital	Light Duty Bus (176" wb)	Total		\$153,700			\$153,700
Heart of Iowa Regional Transit Agency	FTA Approved		vss	FA		\$130,645			\$130,645
Transit Agency			Unit # 1152	DOT					
8870	5339	Capital	LD 176 to Ford Transit	Total		\$93,900			\$93,900
Heart of Iowa Regional Transit Agency	FTA Approved		vss	FA		\$79,815			\$79,815
Transit Agency			Unit # 7651	DOT					
8871	5339	Capital	LD 176 to Ford Transit	Total		\$93,900			\$93,900
Heart of Iowa Regional Transit Agency	FTA Approved		vss	FA		\$79,815			\$79,815
Transit Agency			Unit # 7652	DOT					
8873	5339	Capital	Light Duty Bus (176" wb) to Light Duty Bus (158" wb)	Total		\$155,000			\$155,000
Heart of Iowa Regional Transit Agency	FTA Approved		vss	FA		\$131,750			\$131,750
Transit Agonoy			Unit # 1153	DOT					
8874	5339	Capital	Light Duty Bus (176" wb)	Total		\$153,700			\$153,700
Heart of Iowa Regional Transit Agency	FTA Approved		vss	FA		\$130,645			\$130,645
Transit Agency			Unit # 1155	DOT					
8875	5339	Capital	Light Duty Bus (176" wb) to (158"wb)	Total		\$155,000			\$155,000
Heart of Iowa Regional Transit Agency	FTA Approved		vss	FA		\$131,750			\$131,750
Transit Agency			Unit # 1154	DOT					

Project ID Sponsor	Funds Approval Level	Project Type	Description Options Vehicle Unit Number		2025	2026	2027	2028	Totals
8877	5339	Capital	Light Duty Bus (176" wb)	Total		\$153,700			\$153,700
Heart of Iowa Regional Transit Agency	FTA Approved		VSS	FA		\$130,645			\$130,645
Transit rigority			Unit # 3331	DOT					
8878	5339	Capital	Light Duty Bus (176" wb)	Total		\$153,700			\$153,700
Heart of Iowa Regional Transit Agency	FTA Approved		VSS	FA		\$130,645			\$130,645
Transit rigority			Unit # 3332	DOT					
8879	5339	Capital	Light Duty Bus (176" wb)	Total		\$153,700			\$153,700
Heart of Iowa Regional Transit Agency	FTA Approved		VSS	FA		\$130,645			\$130,645
			Unit # 3333	DOT					
8880	5339	Capital	Light Duty Bus (176" wb) to (158"wb)	Total		\$155,000			\$155,000
Heart of Iowa Regional Transit Agency	FTA Approved		VSS	FA		\$131,750			\$131,750
Transity igoney			Unit # 3334	DOT					
8883	5339	Capital	Light Duty Bus (176" wb) to (158"wb)	Total		\$155,000			\$155,000
Heart of Iowa Regional Transit Agency	FTA Approved		vss	FA		\$131,750			\$131,750
Transit rigority			Unit # 4423	DOT					
8884	5339	Capital	Minivan to Ford Transit	Total		\$93,900			\$93,900
Heart of Iowa Regional Transit Agency	FTA Approved		VSS,Hybrid	FA		\$79,815			\$79,815
Transity igoney			Unit # 4424	DOT					
8899	5339	Capital	Mini-Van to Hybrid Mini-Van	Total		\$98,800			\$98,800
Heart of Iowa Regional Transit Agency	FTA Approved		VSS,Hybrid	FA		\$83,980			\$83,980
			Unit # 5524	DOT					
8901	5339	Capital	Mini-Van to Hybrid Mini-Van	Total		\$93,900			\$93,900
Heart of Iowa Regional Transit Agency	FTA Approved		VSS,Hybrid	FA		\$79,815			\$79,815
Transity igoney			Unit # 3330	DOT					
8902	5339	Capital	Light Duty Bus (158" wb)	Total		\$155,000			\$155,000
Heart of Iowa Regional Transit Agency	FTA Approved		VSS	FA		\$131,750			\$131,750
			Unit # 2235	DOT					
10272	5339	Capital	Mini-Van to EV Ford Transit	Total		\$93,900			\$93,900
Heart of Iowa Regional Transit Agency	FTA Approved		VSS,Hybrid	FA		\$79,815			\$79,815
			Unit # 7648	DOT					

Project ID Sponsor	Funds Approval Level	Project Type	Description Options Vehicle Unit Number		2025	2026	2027	2028	Totals
8839	5339	Capital	Light Duty Bus (176" wb) to (158"wb)	Total			\$155,000		\$155,000
Heart of Iowa Regional Transit Agency	FTA Approved		VSS	FA			\$131,750		\$131,750
Transit rigority			Unit # 2237	DOT					
8849	5339	Capital	LD 176 to Ford Transit	Total			\$93,900		\$93,900
Heart of Iowa Regional Transit Agency	FTA Approved		VSS	FA			\$79,815		\$79,815
ranen igeney			Unit # 6528	DOT					
8872	5339	Capital	Light Duty Bus (176" wb)	Total			\$153,700		\$153,700
Heart of Iowa Regional Transit Agency	FTA Approved		VSS	FA			\$130,645		\$130,645
			Unit # 7653	DOT					
8876	5339	Capital	Light Duty Bus (176" wb)	Total			\$153,700		\$153,700
Heart of Iowa Regional Transit Agency	FTA Approved		vss	FA			\$130,645		\$130,645
ranen rigerie,			Unit # 2236	DOT					
8885	5339	Capital	Light Duty Bus (176" wb) to (158"wb)	Total			\$155,000		\$155,000
Heart of Iowa Regional Transit Agency	FTA Approved		vss	FA			\$131,750		\$131,750
ranen igeney			Unit # 5525	DOT					
8886	5339	Capital	Light Duty Bus (158" wb)	Total			\$155,000		\$155,000
Heart of Iowa Regional Transit Agency	FTA Approved		VSS	FA			\$131,750		\$131,750
			Unit # 5526	DOT					
8900	5339	Capital	Light Duty Bus (158" wb)	Total			\$155,000		\$155,000
Heart of Iowa Regional Transit Agency	FTA Approved		vss	FA			\$131,750		\$131,750
3 ,			Unit # 8730	DOT					
8887	5339	Capital	Minivan to Hybrid Minivan	Total				\$98,800	\$98,800
Heart of Iowa Regional Transit Agency	FTA Approved		VSS,Hybrid	FA				\$83,980	\$83,980
3 ,			Unit # 5527	DOT					
8888	5339	Capital	Light Duty Bus (176" wb)	Total				\$153,700	\$153,700
Heart of Iowa Regional Transit Agency	FTA Approved		vss	FA				\$130,645	\$130,645
,			Unit # 6530	DOT					
8890	5339	Capital	Conversion Van	Total				\$93,900	\$93,900
Heart of Iowa Regional Transit Agency	FTA Approved		vss	FA				\$79,815	\$79,815
			Unit # 7656	DOT					

Project ID Sponsor	Funds Approval Level	Project Type	Description Options Vehicle Unit Number		2025	2026	2027	2028	Totals
8891	5339	Capital	Light Duty Bus (176" wb)	Total				\$153,700	\$153,700
Heart of Iowa Regional Transit Agency	FTA Approved		vss	FA				\$130,645	\$130,645
3 ,			Unit # 7657	DOT					
8892	5339	Capital	Light Duty Bus (158" wb)	Total				\$153,700	\$153,700
Heart of Iowa Regional Transit Agency	FTA Approved		vss	FA				\$130,645	\$130,645
			Unit # 7658	DOT					
8893	5339	Capital	Light Duty Bus (176" wb)	Total				\$153,700	\$153,700
Heart of Iowa Regional Transit Agency	FTA Approved		vss	FA				\$130,645	\$130,645
3 ,			Unit # 7659	DOT					
8894	5339	Capital	Light Duty Bus (176" wb)	Total				\$153,700	\$153,700
Heart of Iowa Regional Transit Agency	FTA Approved		vss	FA				\$130,645	\$130,645
,			Unit # 7660	DOT					
8897	5339	Capital	Light Duty Bus (176" wb)	Total				\$153,700	\$153,700
Heart of Iowa Regional Transit Agency	FTA Approved		vss	FA				\$130,645	\$130,645
			Unit # 7661	DOT					
8898	5339	Capital	Light Duty Bus (176" wb)	Total				\$153,700	\$153,700
Heart of Iowa Regional Transit Agency	FTA Approved		vss	FA				\$130,645	\$130,645
,			Unit # 7662	DOT					

Project ID Sponsor	Funds Approval Level	Project Type	Description Options Vehicle Unit Number		2025	2026	2027	2028	Totals
1585	5339,STA	Operations	Operations/Maintenance/Administration	Total	\$2,396,506				\$2,396,506
Western Iowa Transit	FTA Approved			FA	\$1,319,956				\$1,319,956
				DOT					
10754	5339	Capital	JJ03	Total	\$96,400				\$96,400
Western Iowa Transit	FTA Approved		VSS	FA	\$81,940				\$81,940
			Unit # JJ03	DOT					
11173	5339	Capital	1301	Total	\$167,557				\$167,557
Western Iowa Transit	FTA Approved		VSS	FA	\$134,045				\$134,045
			Unit # 1301	DOT					
11174	5339	Capital	JJ02	Total	\$102,425				\$102,425
Western Iowa Transit	FTA Approved		VSS	FA	\$81,940				\$81,940
			Unit # JJ02	DOT					
11176	5339	Capital	0901	Total	\$167,557				\$167,557
Western Iowa Transit	FTA Approved		VSS	FA	\$134,945				\$134,945
			Unit # 0901	DOT					
11177	5339	Capital	1507	Total	\$102,425				\$102,425
Western Iowa Transit	FTA Approved		VSS	FA	\$81,940				\$81,940
			Unit # 1507	DOT					
11179	5339	Capital	1302	Total	\$167,557				\$167,557
Western Iowa Transit	FTA Approved		VSS	FA	\$134,045				\$134,045
			Unit # 1302	DOT					
5367	5339	Capital	Conversion Van	Total		\$102,425			\$102,425
Western Iowa Transit	FTA Approved		VSS	FA		\$81,940			\$81,940
			Unit # JJ04	DOT					
5887	5339	Capital	Conversion Van	Total		\$102,425			\$102,425
Western Iowa Transit	FTA Approved		VSS	FA		\$81,940			\$81,940
			Unit # 1401	DOT					
6389	5339	Capital	Light Duty Bus (176" wb)	Total		\$167,557			\$167,557
Western Iowa Transit	FTA Approved		vss	FA		\$134,045			\$134,045
			Unit # 1104	DOT					

Project ID Sponsor	Funds Approval Level	Project Type	Description Options Vehicle Unit Number	2	025 2026	2027	2028	Totals
6392	5339	Capital	Conversion Van	Total	\$102,425			\$102,425
Western Iowa Transit	FTA Approved		VSS	FA	\$81,940			\$81,940
			Unit # 1508	DOT				
10009	5339	Capital	1509	Total	\$102,425			\$102,425
Western Iowa Transit	FTA Approved		VSS	FA	\$81,940			\$81,940
			Unit # 1509	DOT				
10013	5339	Capital	1604	Total	\$102,425			\$102,425
Western Iowa Transit	FTA Approved		vss	FA	\$81,940			\$81,940
			Unit # 1604	DOT				
10755	5339	Capital	1504	Total	\$102,425			\$102,425
Western Iowa Transit	FTA Approved		vss	FA	\$81,940			\$81,940
			Unit # 1504	DOT				
10756	5339	Capital	1402	Total	\$102,425			\$102,425
Western Iowa Transit	FTA Approved		vss	FA	\$81,940			\$81,940
			Unit # 1402	DOT				
6388	5339	Capital	Light Duty Bus (176" wb)	Total		\$167,557		\$167,557
Western Iowa Transit	FTA Approved		vss	FA		\$134,045		\$134,045
			Unit # 1103	DOT				
6394	5339	Capital	Light Duty Bus (176" wb)	Total		\$167,557		\$167,557
Western Iowa Transit	FTA Approved		VSS	FA		\$134,045		\$134,045
			Unit # 1506	DOT				
10007	5339	Capital	1505	Total		\$102,425		\$102,425
Western Iowa Transit	FTA Approved		vss	FA		\$81,940		\$81,940
			Unit # 1505	DOT				
11541	5339	Capital	1505	Total		\$102,425		\$102,425
Western Iowa Transit	FTA Approved		vss	FA		\$81,940		\$81,940
			Unit # 1505	DOT				
6393	5339	Capital	Conversion Van	Total			\$102,425	\$102,425
Western Iowa Transit	FTA Approved		vss	FA			\$81,940	\$81,940
			Unit # 1601	DOT				

Project ID Sponsor	Funds Approval Level	Project Type	Description Options Vehicle Unit Number		2025	2026	2027	2028	Totals
10011	5339	Capital	1605	Total				\$102,425	\$102,425
Western Iowa Transit	FTA Approved		vss	FA				\$81,940	\$81,940
			Unit # 1605	DOT					
11540	5339	Capital	1704	Total				\$102,425	\$102,425
Western Iowa Transit	FTA Approved		VSS	FA				\$81,940	\$81,940
			Unit # 1704	DOT					

Project ID Sponsor	Funds Approval Level	Project Type	Description Options Vehicle Unit Number		2025	2026	2027	2028	Totals
11184	5339	Capital	Vehicle replacement	Total	\$96,980				\$96,980
Southwest Iowa Transit Agency	FTA Approved		Unit # 1401	FA	\$83,980				\$83,980
				DOT					
11186	5339	Capital	Replacement	Total	\$150,645				\$150,645
Southwest Iowa Transit Agency	FTA Approved		Unit # 1304	FA	\$130,645				\$130,645
3 ,				DOT					
11187	STA	Operations	STA FY25	Total	\$865,118				\$865,118
Southwest Iowa Transit Agency	FTA Approved			FA					
3 ,				DOT	\$865,118				\$865,118
11188	5311	Operations	FTA FY25	Total	\$2,301,955				\$2,301,955
RPA 13	FTA Approved			FA	\$2,301,955				\$2,301,955
				DOT					
11190	5339	Capital	Replacement	Total	\$150,645				\$150,645
Southwest Iowa Transit Agency	FTA Approved		Unit # 1305	FA	\$130,645				\$130,645
3 ,				DOT					
11192	5339	Capital	Replacement 1307	Total	\$150,645				\$150,645
Southwest Iowa Transit Agency	FTA Approved		Unit # 1307	FA	\$130,645				\$130,645
3 ,				DOT					
11194	5339	Capital	Replacement 1308	Total	\$150,645				\$150,645
Southwest Iowa Transit Agency	FTA Approved		Unit # 1308	FA	\$130,645				\$130,645
				DOT					
11196	5339	Capital	Replacement 1405	Total	\$150,645				\$150,645
Southwest Iowa Transit Agency	FTA Approved		Unit # 1405	FA	\$130,645				\$130,645
3 ,				DOT					
11198	5339	Capital	Replacement 1407	Total	\$150,645				\$150,645
Southwest Iowa Transit Agency	FTA Approved		Unit # 1407	FA	\$130,645				\$130,645
,				DOT					
11201	5339	Capital	Replacement 1408	Total	\$150,645				\$150,645
Southwest Iowa Transit Agency	FTA Approved		Unit # 1408	FA	\$130,645				\$130,645
,				DOT					

Project ID Sponsor	Funds Approval Level	Project Type	Description Options Vehicle Unit Number		2025	2026	2027	2028	Totals
11202	5339	Capital	Replacement 1501	Total	\$98,980				\$98,980
Southwest Iowa Transit Agency	FTA Approved		Unit # 1501	FA	\$83,980				\$83,980
				DOT					
11203	5339	Capital	Replacement 1503	Total	\$155,645				\$155,645
Southwest Iowa Transit Agency	FTA Approved		Unit # 1503	FA	\$130,645				\$130,645
				DOT					
11204	5339	Capital	Replacement 1504	Total	\$155,645				\$155,645
Southwest Iowa Transit Agency	FTA Approved		Unit # 1504	FA	\$130,645				\$130,645
				DOT					
11205	5339	Capital	Replacement 1505	Total	\$155,645				\$155,645
Southwest Iowa Transit Agency	FTA Approved		Unit # 1505	FA	\$130,645				\$130,645
rigonoy				DOT					
11206	5339	Capital	Replacement 1506	Total	\$155,645				\$155,645
Southwest Iowa Transit Agency	FTA Approved		Unit # 1506	FA	\$130,645				\$130,645
rigonoy				DOT					
11547	5310	Capital	1705 replacement 5310	Total	\$98,980				\$98,980
Southwest Iowa Transit Agency	FTA Approved		Unit # 1705	FA	\$83,980				\$83,980
rigoney				DOT					
11549	5310	Capital	1805 Replacement 5310	Total	\$98,980				\$98,980
Southwest Iowa Transit Agency	FTA Approved		Unit # 1805	FA	\$83,980				\$83,980
rigonoy				DOT					
11552	5310	Capital	1806 replacement 5310	Total	\$98,980				\$98,980
Southwest Iowa Transit Agency	FTA Approved		Unit # 1806	FA	\$83,980				\$83,980
rigonoy				DOT					
11207	5339	Capital	Replacement 1822	Total		\$311,120			\$311,120
Southwest Iowa Transit Agency	FTA Approved		Unit # 1822	FA		\$261,120			\$261,120
				DOT					
11209	5339	Capital	Replacement 1601	Total		\$155,645			\$155,645
Southwest Iowa Transit Agency	FTA Approved		Unit # 1601	FA		\$130,645			\$130,645
951103				DOT					

Project ID Sponsor	Funds Approval Level	Project Type	Description Options Vehicle Unit Number		2025	2026	2027	2028	Totals
11210	5339	Capital	Replacement 1603	Total		\$98,980			\$98,980
Southwest Iowa Transit Agency	FTA Approved		Unit # 1603	FA		\$83,980			\$83,980
,				DOT					
11211	5339	Capital	Replacement 1604	Total		\$98,980			\$98,980
Southwest Iowa Transit Agency	FTA Approved		Unit # 1604	FA		\$83,980			\$83,980
				DOT					
11212	5339	Capital	Replacement 1605	Total		\$98,980			\$98,980
Southwest Iowa Transit Agency	FTA Approved		Unit # 1605	FA		\$83,980			\$83,980
,				DOT					
11213	5339	Capital	Replacement 1701	Total		\$98,980			\$98,980
Southwest Iowa Transit Agency	FTA Approved		Unit # 1701	FA		\$83,980			\$83,980
Agency				DOT					
11215	5339	Capital	Replacement 1703	Total		\$130,645			\$130,645
Southwest Iowa Transit Agency	FTA Approved		Unit # 1703	FA		\$130,645			\$130,645
Agency				DOT					
11216	5339	Capital	Replacement 1805	Total		\$98,980			\$98,980
Southwest Iowa Transit Agency	FTA Approved		Unit # 1805	FA		\$83,980			\$83,980
, igo.io,				DOT					
11217	5339	Capital	Replacement 1806	Total		\$98,980			\$98,980
Southwest Iowa Transit Agency	FTA Approved		Unit # 1806	FA		\$83,980			\$83,980
,				DOT					
11218	5339	Capital	Replacement 1704	Total		\$98,980			\$98,980
Southwest Iowa Transit Agency	FTA Approved		Unit # 1704	FA		\$83,980			\$83,980
				DOT					
11220	5339	Capital	Replacement 1706	Total		\$219,975			\$219,975
Southwest Iowa Transit Agency	FTA Approved		Unit # 1706	FA		\$189,975			\$189,975
				DOT					
11222	5339	Capital	Replacement 1707	Total		\$155,645			\$155,645
Southwest Iowa Transit Agency	FTA Approved		Unit # 1707	FA		\$130,645			\$130,645
				DOT					

Project ID Sponsor	Funds Approval Level	Project Type	Description Options Vehicle Unit Number		2025	2026	2027	2028	Totals
11223	5339	Capital	Replacement 1708	Total		\$155,645			\$155,645
Southwest Iowa Transit Agency	FTA Approved		Unit # 1708	FA		\$130,645			\$130,645
, ige.ie,				DOT					
11224	5339	Capital	Replacement 1709	Total		\$155,645			\$155,645
Southwest Iowa Transit Agency	FTA Approved		Unit # 1709	FA		\$130,645			\$130,645
				DOT					
11225	5339	Capital	Replacement 1710	Total		\$155,645			\$155,645
Southwest Iowa Transit Agency	FTA Approved		Unit # 1710	FA		\$130,645			\$130,645
,				DOT					
11226	5339	Capital	Replacement 1711	Total		\$98,980			\$98,980
Southwest Iowa Transit Agency	FTA Approved		Unit # 1711	FA		\$83,980			\$83,980
, ige.ie,				DOT					
11227	5339	Capital	Replacement 1807	Total		\$155,645			\$155,645
Southwest Iowa Transit Agency	FTA Approved		Unit # 1807	FA		\$130,645			\$130,645
, ige.ie,				DOT					
11228	5339	Capital	Replacement 1808	Total		\$155,645			\$155,645
Southwest Iowa Transit Agency	FTA Approved		Unit # 1808	FA		\$130,645			\$130,645
, igency				DOT					
11229	5339	Capital	Replacement 1808	Total		\$155,645			\$155,645
Southwest Iowa Transit Agency	FTA Approved		Unit # 1808	FA		\$130,645			\$130,645
, ige.ie,				DOT					
11230	5339	Capital	Replacement 1809	Total		\$155,645			\$155,645
Southwest Iowa Transit Agency	FTA Approved		Unit # 1809	FA		\$130,645			\$130,645
, ige.ie,				DOT					
11231	5339	Capital	Replacement 1810	Total		\$155,645			\$155,645
Southwest Iowa Transit Agency	FTA Approved		Unit # 1810	FA		\$130,645			\$130,645
91				DOT					
11232	5339	Capital	Replacement 1811	Total		\$155,645			\$155,645
Southwest Iowa Transit Agency	FTA Approved		Unit # 1811	FA		\$130,645			\$130,645
				DOT					

Project ID Sponsor	Funds Approval Level	Project Type	Description Options Vehicle Unit Number		2025	2026	2027	2028	Totals
11233	5339	Capital	Replacement 1812	Total		\$155,645			\$155,645
Southwest Iowa Transit Agency	FTA Approved		Unit # 1812	FA		\$130,645			\$130,645
, igolie,				DOT					
11234	5339	Capital	Replacement 1813	Total		\$155,645			\$155,645
Southwest Iowa Transit Agency	FTA Approved		Unit # 1813	FA		\$130,645			\$130,645
,				DOT					
11235	5339	Capital	Replacement 1814	Total		\$155,645			\$155,645
Southwest Iowa Transit Agency	FTA Approved		Unit # 1814	FA		\$130,645			\$130,645
,				DOT					
11236	5339	Capital	Replacement 1815	Total		\$155,645			\$155,645
Southwest Iowa Transit Agency	FTA Approved		Unit # 1815	FA		\$130,645			\$130,645
,				DOT					
11237	5339	Capital	Replacement 1816	Total		\$155,645			\$155,645
Southwest Iowa Transit Agency	FTA Approved		Unit # 1816	FA		\$130,645			\$130,645
				DOT					
11239	5339	Capital	Replacement 1705	Total		\$98,980			\$98,980
Southwest Iowa Transit Agency	FTA Approved		Unit # 1705	FA		\$83,980			\$83,980
,				DOT					
11238	5339	Capital	Replacement 1817	Total			\$98,980		\$98,980
Southwest Iowa Transit Agency	FTA Approved		Unit # 1817	FA			\$83,980		\$83,980
				DOT					
11240	5339	Capital	Replacement 2115	Total			\$311,120		\$311,120
Southwest Iowa Transit Agency	FTA Approved		Unit # 2115	FA			\$261,120		\$261,120
3				DOT					
11247	5339	Capital	Replacement 2115	Total			\$306,120		\$306,120
Southwest Iowa Transit Agency	FTA Approved		Unit # 2115	FA			\$261,120		\$261,120
3,				DOT					

Project ID Sponsor	Funds Approval Level	Project Type	Description Options Vehicle Unit Number		2025	2026	2027	2028	Totals
11346	5311,STA	Operations	5311 and STA	Total	\$781,856				\$781,856
Southern Iowa Trolley	FTA Approved			FA	\$404,181				\$404,181
				DOT	\$377,675				\$377,675
11353	5339	Planning	Transit Facility	Total	\$1,920,000				\$1,920,000
Southern Iowa Trolley	FTA Approved			FA	\$1,600,000				\$1,600,000
				DOT					
11479	5339	Capital	Light Duty Bus (158" wb)	Total	\$175,000				\$175,000
Southern Iowa Trolley	FTA Approved		VSS	FA	\$135,150				\$135,150
			Unit # S-18	DOT					
11481	5339	Capital	Light Duty Bus (158" wb)	Total	\$175,000				\$175,000
Southern Iowa Trolley	FTA Approved		VSS	FA	\$135,150				\$135,150
			Unit # 21-S	DOT					
3771	5339	Capital	Minivan	Total		\$105,552			\$105,552
Southern Iowa Trolley	FTA Approved		vss	FA		\$86,105			\$86,105
			Unit # 28-S	DOT					
4139	5339	Capital	Conversion Van	Total		\$109,400			\$109,400
Southern Iowa Trolley	FTA Approved		vss	FA		\$81,940			\$81,940
			Unit # 29S	DOT					
11480	5339	Capital	Light Duty Bus (158" wb)	Total		\$175,000			\$175,000
Southern Iowa Trolley	FTA Approved		vss	FA		\$135,150			\$135,150
			Unit # 22-S	DOT					
11483	5339	Capital	Light Duty Bus (176" wb)	Total		\$175,000			\$175,000
Southern Iowa Trolley	FTA Approved		vss	FA		\$135,150			\$135,150
			Unit # 23-S	DOT					
11484	5339	Capital	Light Duty Bus (176"wb)	Total		\$175,000			\$175,000
Southern Iowa Trolley	FTA Approved		vss	FA		\$135,150			\$135,150
			Unit # 25-B	DOT					
3250	5339	Capital	Light Duty Bus (158" wb)	Total			\$175,000		\$175,000
Southern Iowa Trolley	FTA Approved		vss	FA			\$135,150		\$135,150
			Unit # S-27	DOT					

Project ID Sponsor	Funds Approval Level	Project Type	Description Options Vehicle Unit Number		2025	2026	2027	2028	Totals
5335	5339	Capital	Minivan	Total			\$105,552		\$105,552
Southern Iowa Trolley	FTA Approved		VSS	FA			\$86,105		\$86,105
			Unit # 30S	DOT					
5336	5339	Capital	Minivan	Total			\$109,662		\$109,662
Southern Iowa Trolley	FTA Approved		VSS	FA			\$86,105		\$86,105
			Unit # 31S	DOT					
5337	5339	Capital	Minivan	Total			\$109,662		\$109,662
Southern Iowa Trolley	FTA Approved		VSS	FA			\$86,105		\$86,105
			Unit # 32S	DOT					
11482	5339	Capital	Light Duty Bus (176" wb)	Total			\$175,000		\$175,000
Southern Iowa Trolley	FTA Approved		VSS	FA			\$135,150		\$135,150
			Unit # S-26	DOT					
4138	5339	Capital	Light Duty Bus (176" wb)	Total				\$175,000	\$175,000
Southern Iowa Trolley	FTA Approved		vss	FA				\$135,150	\$135,150
			Unit # 101	DOT					
4629	5339	Capital	Light Duty Bus (176" wb)	Total				\$175,000	\$175,000
Southern Iowa Trolley	FTA Approved		VSS	FA				\$135,150	\$135,150
			Unit # 102	DOT					
4630	5339	Capital	Light Duty Bus (176" wb)	Total				\$175,000	\$175,000
Southern Iowa Trolley	FTA Approved		VSS	FA				\$135,150	\$135,150
			Unit # 103	DOT					
4631	5339	Capital	Light Duty Bus (176" wb)	Total				\$175,000	\$175,000
Southern Iowa Trolley	FTA Approved		VSS	FA				\$135,150	\$135,150
			Unit # 104	DOT					
5332	5339	Capital	Light Duty Bus (176" wb)	Total				\$175,000	\$175,000
Southern Iowa Trolley	FTA Approved		vss	FA				\$135,150	\$135,150
			Unit # 107	DOT					
5333	5339	Capital	Light Duty Bus (176" wb)	Total				\$175,000	\$175,000
Southern Iowa Trolley	FTA Approved		vss	FA				\$135,150	\$135,150
			Unit # 105	DOT					

Project ID Sponsor	Funds Approval Level	Project Type	Description Options Vehicle Unit Number		2025	2026	2027	2028	Totals
5334	5339	Capital	Light Duty Bus (176" wb)	Total				\$175,000	\$175,000
Southern Iowa Trolley	FTA Approved		VSS	FA				\$135,150	\$135,150
			Unit # 106	DOT					
5338	5339	Capital	Minivan	Total				\$113,937	\$113,937
Southern Iowa Trolley	FTA Approved		VSS	FA				\$86,105	\$86,105
			Unit # 33S	DOT					
5716	5339	Capital	Light Duty Bus (176" wb)	Total				\$180,854	\$180,854
Southern Iowa Trolley	FTA Approved		VSS	FA				\$135,150	\$135,150
			Unit # 108	DOT					
6186	5339	Capital	Light Duty Bus (138" wb)	Total				\$176,467	\$176,467
Southern Iowa Trolley	FTA Approved		vss	FA				\$131,835	\$131,835
			Unit # 109	DOT					
6193	5339	Capital	Minivan	Total				\$113,937	\$113,937
Southern Iowa Trolley	FTA Approved		vss	FA				\$86,105	\$86,105
			Unit # 34S	DOT					
6194	5339	Capital	Minivan	Total				\$113,937	\$113,937
Southern Iowa Trolley	FTA Approved		vss	FA				\$86,105	\$86,105
			Unit # 35S	DOT					
6195	5339	Capital	Light Duty Bus (158" wb)	Total				\$180,854	\$180,854
Southern Iowa Trolley	FTA Approved		vss	FA				\$135,150	\$135,150
			Unit # 110	DOT					
6196	5339	Capital	Light Duty Bus (158" wb)	Total				\$180,854	\$180,854
Southern Iowa Trolley	FTA Approved		vss	FA				\$135,150	\$135,150
			Unit # 111	DOT					
6197	5339	Capital	Light Duty Bus (158" wb)	Total				\$180,854	\$180,854
Southern Iowa Trolley	FTA Approved		vss	FA				\$135,150	\$135,150
			Unit # 113	DOT					
6199	5339	Capital	Light Duty Bus (158" wb)	Total				\$176,467	\$176,467
Southern Iowa Trolley	FTA Approved		vss	FA				\$131,835	\$131,835
			Unit # 112	DOT					

Project ID Sponsor	Funds Approval Level	Project Type	Description Options Vehicle Unit Number		2025	2026	2027	2028	Totals
6546	5339	Capital	Minivan	Total				\$113,937	\$113,937
Southern Iowa Trolley	FTA Approved		VSS	FA				\$86,105	\$86,105
			Unit # 36-S	DOT					
6547	5339	Capital	Minivan	Total				\$113,937	\$113,937
Southern Iowa Trolley	FTA Approved		VSS	FA				\$86,105	\$86,105
			Unit # 37-S	DOT					
6548	5339	Capital	Minivan	Total				\$113,937	\$113,937
Southern Iowa Trolley	FTA Approved		vss	FA				\$86,105	\$86,105
			Unit # 38-S	DOT					
8919	5339	Capital	Minivan 39-S	Total				\$109,662	\$109,662
Southern Iowa Trolley	FTA Approved		VSS	FA				\$86,105	\$86,105
			Unit # 39-S	DOT					
8921	5339	Capital	Light Duty Bus (176"wb)	Total				\$180,854	\$180,854
Southern Iowa Trolley	FTA Approved		VSS	FA				\$135,150	\$135,150
			Unit # 114	DOT					
8922	5339	Capital	Light Duty Bus (176"wb)	Total				\$180,854	\$180,854
Southern Iowa Trolley	FTA Approved		VSS	FA				\$135,150	\$135,150
			Unit # 115	DOT					
11350	5339	Capital	vss	Total				\$180,854	\$180,854
Southern Iowa Trolley	FTA Approved		Unit # 117	FA				\$135,150	\$135,150
				DOT					
11351	5339	Capital	vss	Total				\$180,854	\$180,854
Southern Iowa Trolley	FTA Approved		Unit # 118	FA				\$135,150	\$135,150
				DOT					
11352	5339	Capital	REPLACE 116	Total				\$180,854	\$180,854
Southern Iowa Trolley	FTA Approved		VSS	FA				\$135,150	\$135,150
				DOT					

Project ID Sponsor	Funds Approval Level	Project Type	Description Options Vehicle Unit Number		2025	2026	2027	2028	Totals
11557	5311	Planning	RPA Transportation Planning	Total	\$38,600				\$38,600
RPA 15	FTA Approved			FA	\$30,880				\$30,880
				DOT					
11558	5310,STA	Operations	10-15 Operations	Total	\$5,004,988				\$5,004,988
10-15 Regional Transit Agency	FTA Approved			FA	\$1,714,076				\$1,714,076
3 ,				DOT	\$865,912				\$865,912
11559	5310,STA	Operations	Ottumwa Operatons	Total	\$1,092,069				\$1,092,069
10-15 Regional Transit Agency	FTA Approved			FA	\$509,137				\$509,137
3 ,				DOT	\$507,932				\$507,932
11560	STBG	Capital	New Bus	Total	\$200,000				\$200,000
10-15 Regional Transit Agency	FTA Approved			FA	\$160,000				\$160,000
				DOT					
11564	5339	Capital	179C Replacement	Total	\$86,105				\$86,105
10-15 Regional Transit Agency			FA	\$73,189				\$73,189	
rigonoy			Unit # 179C	DOT					
11565	5339	Capital	178 Replacement	Total	\$86,105				\$86,105
10-15 Regional Transit Agency	FTA Approved	·	VSS	FA	\$73,189				\$73,189
rigonoj			Unit # 178	DOT					
11566	5339	Capital	189C Replacement	Total	\$86,105				\$86,105
10-15 Regional Transit Agency	FTA Approved		VSS	FA	\$73,189				\$73,189
rigonoy			Unit # 189C	DOT					
11567	5339	Capital	189D Replacement	Total	\$86,105				\$86,105
10-15 Regional Transit Agency	FTA Approved		vss	FA	\$73,189				\$73,189
rigorioy			Unit # 189D	DOT					
11568	5339	Capital	189E Replacement	Total	\$86,105				\$86,105
10-15 Regional Transit Agency	FTA Approved		vss	FA	\$73,189				\$73,189
, igonoy				DOT					
11569	5339	Capital	199A Replacement	Total	\$86,105				\$86,105
10-15 Regional Transit Agency	FTA Approved		vss	FA	\$73,189				\$73,189
/ igorioy			Unit # 199A	DOT					

Project ID Sponsor	Funds Approval Level	Project Type	Description Options Vehicle Unit Number		2025	2026	2027	2028	Totals
11570	5339	Capital	199B Replacement	Total	\$86,105				\$86,105
10-15 Regional Transit Agency	FTA Approved		vss	FA	\$73,189				\$73,189
			Unit # 199B	DOT					

Project ID Sponsor	Funds Approval Level	Project Type	Description Options Vehicle Unit Number		2025	2026	2027	2028	Totals
11009	5339	Capital	Light Duty Bus (176" wb)	Total	\$158,100				\$158,100
SEIBUS	FTA Approved		VSS	FA	\$134,385				\$134,385
			Unit # 111	DOT					
11010	5339	Capital	Light Duty Bus (176" wb)	Total	\$158,100				\$158,100
SEIBUS	FTA Approved		VSS	FA	\$134,385				\$134,385
			Unit # 112	DOT					
11011	PTIG	Capital	West Burlington Bus Storage Facility - Secure Parking Lot Paving	Total	\$80,000				\$80,000
SEIBUS	FTA Approved			FA					
				DOT	\$64,000				\$64,000
11013	5339	Capital	Medium Duty Bus (29-32 ft.)	Total	\$233,700				\$233,700
Burlington Urban Service	FTA Approved		UFRC,VSS	FA	\$198,645				\$198,645
			Unit # 730	DOT					
11014	5339	Capital	Medium Duty Bus (29-32 ft.)	Total	\$233,700				\$233,700
Burlington Urban Service	FTA Approved		UFRC,VSS	FA	\$198,645				\$198,645
			Unit # 724	DOT					
11015	5339	Capital	Medium Duty Bus (29-32 ft.)	Total	\$233,700				\$233,700
Burlington Urban Service	FTA Approved		UFRC,VSS	FA	\$198,645				\$198,645
			Unit # 731	DOT					
11016	5339	Capital	Light Duty Bus (176" wb)	Total	\$165,700				\$165,700
Burlington Urban Service	FTA Approved		UFRC,VSS	FA	\$140,845				\$140,845
			Unit # 732	DOT					
11017	5339	Capital	Light Duty Bus (176" wb)	Total	\$165,700				\$165,700
Burlington Urban Service	FTA Approved		UFRC,VSS	FA	\$140,845				\$140,845
			Unit # 736	DOT					
1670	5311,STA	Operations	General Operations/Maintenance/Administration	Total	\$1,090,203	\$1,090,203	\$1,090,203	\$1,090,203	\$4,360,812
Burlington Urban Service	FTA Approved			FA	\$464,079	\$464,079	\$464,079	\$464,079	\$1,856,316
				DOT	\$276,124	\$276,124	\$276,124	\$276,124	\$1,104,496
1675	5311,STA	Operations	General Operations/Maintenance/Administration	Total	\$1,367,999	\$1,367,999	\$1,367,999	\$1,367,999	\$5,471,996
SEIBUS	FTA Approved			FA	\$503,711	\$503,711	\$503,711	\$503,711	\$2,014,844
				DOT	\$414,288	\$414,288	\$414,288	\$414,288	\$1,657,152

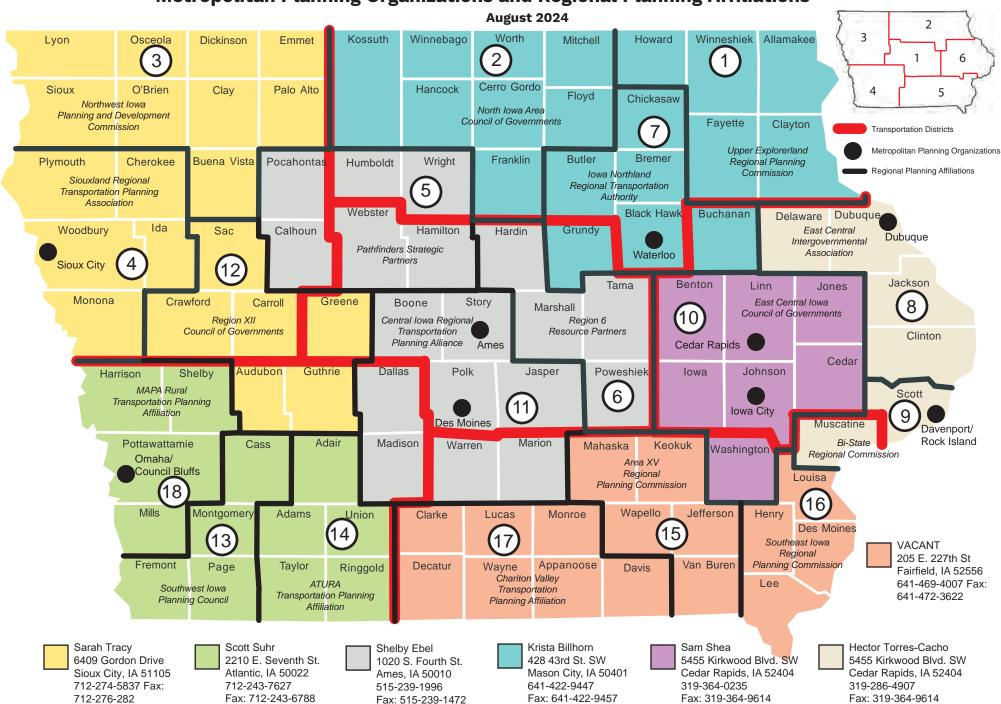
Project ID Sponsor	Funds Approval Level	Project Type	Description Options Vehicle Unit Number		2025	2026	2027	2028	Totals
1694	5311	Planning	RPA Transportation Planning	Total	\$38,598	\$38,598	\$38,598	\$38,598	\$154,392
RPA 16	FTA Approved			FA	\$30,878	\$30,878	\$30,878	\$30,878	\$123,512
				DOT					

Project ID Sponsor	Funds Approval Level	Project Type	Description Options Vehicle Unit Number		2025	2026	2027	2028	Totals
11561	STBG	Capital	New Bus	Total	\$200,000				\$200,000
10-15 Regional Transit Agency	FTA Approved			FA	\$160,000				\$160,000
			DOT						
11562	STBG	Capital	New Bus	Total	\$200,000				\$200,000
10-15 Regional Transit Agency	FTA Approved			FA	\$160,000				\$160,000
				DOT					
11563	STBG	Capital	New Bus	Total	\$200,000				\$200,000
10-15 Regional Transit Agency	FTA Approved			FA	\$160,000				\$160,000
				DOT					
11586	5311	Planning	RPA Transportation Planning	Total	\$37,500	\$37,500	\$37,500	\$37,500	\$150,000
RPA 17	FTA Approved		FA	\$37,500	\$37,500	\$37,500	\$37,500	\$150,000	
				DOT					



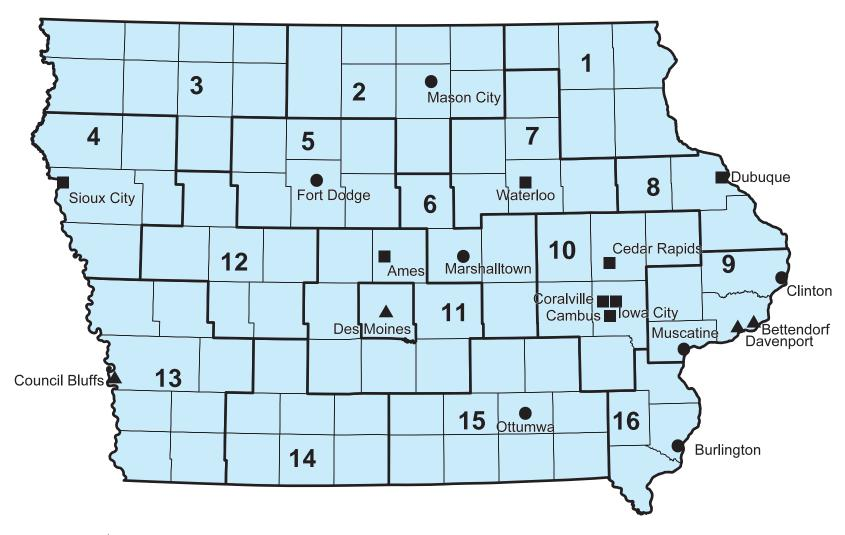
# **APPENDIX**

# District Transportation Planners' Areas of Responsibility IOWA | DOT Metropolitan Planning Organizations and Regional Planning Affiliations





# **Iowa's Public Transit System**



- ▲ 4 Transit Systems in urbanized areas > 200,000 population
- 8 Transit Systems in urbanized areas 50,000 to 200,000 population
- 7 Transit Systems in small urban areas < 50,000 population
- ☐ 16 Regional Transit Systems



#### **ADVANCE CONSTRUCTION PROJECTS - STIP Number 25001**

# **BRIDGE FORMULA PROGRAM**

County	Project Number	Amount	County	<b>Project Number</b>	Amount
Benton	BRF-150-2(023)38-06	\$423,442	Keokuk	BRF-078-1(022)38-54	\$758,520
Carroll	BRF-030-2(172)38-14	\$2,314,612	Linn	BRF-030-7(211)38-57	\$938,444
Cerro Gordo	BRF-065-8(077)38-17	\$317,542	Linn	BRF-030-7(213)38-57	\$1,289,773
Cerro Gordo	BRF-018-5(151)38-17	\$398,935	Linn	BRF-030-7(206)38-57	\$1,812,468
Cerro Gordo	BRF-018-5(152)38-17	\$568,766	Montgomery	BRF-034-2(065)38-69	\$524,106
Clinton	BRF-030-9(186)38-23	\$10,123,554	Polk	IM-035-4(246)9913-77	\$2,072,365
Clinton	BRF-030-9(198)38-23	\$2,191,013	Polk	BRF-065-4(162)38-77	\$1,249,744
Clinton	BRF-030-9(205)38-23	\$4,230,161	Scott	BRF-461-1(9)38-82	\$3,912,024
Clinton	BRF-136-1(99)38-23	\$731,343	Scott	BRF-461-1(15)38-82	\$1,568,602
Clinton	BRF-136-1(101)38-23	\$706,242	Shelby	BRF-044-2(048)38-83	\$865,809
Clinton	BRF-136-1(103)38-23	\$967,334	Story	BRF-069-5(120)38-85	\$1,290,741
Clinton	BRF-136-1(105)38-23	\$626,437	Story	NHSX-030-5(277)3H-85	\$2,763,053
Crawford	BRF-030-2(168)38-24	\$1,574,160	Van Buren	BRF-002-9(40)38-89	\$1,423,764
Crawford	BRF-030-2(171)38-24	\$1,907,963	Wapello	BRF-034-7(148)38-90	\$3,449,822
Crawford	BRF-030-2(176)38-24	\$1,285,430	Wapello	BRF-063-2(161)38-90	\$1,807,449
Davis	BRF-063-1(91)38-26	\$3,092,260	Wapello	NHSX-063-2(137)3H-90	\$2,007,909
Des Moines	BRF-034-9(231)38-29	\$3,504,213	Warren	BRF-005-4(077)38-91	\$610,819
Franklin	BRF-003-5(082)38-35	\$350,911	Wayne	BRF-065-1(32)38-93	\$2,478,292
Harrison	BRF-030-1(166)38-43	\$1,104,008	Webster	BRF-007-5(024)38-94	\$450,018
Humboldt	BRF-169-7(047)38-46	\$568,308	Woodbury	BRF-020-1(193)38-97	\$966,214



## **ADVANCE CONSTRUCTION PROJECTS - STIP Number 25001**

#### **NATIONAL HIGHWAY PERFORMANCE PROGRAM**

County	Project Number	Amount	County	Project Number	Amount
Benton	NHSX-030-6(185)3H-06	\$40,249	Polk	IM-080-4(107)13813-77	\$988,690
Benton	IMX-380-7(127)4402-06	\$7,767,925	Polk	IM-080-3(273)12613-77	\$1,435,262
Black Hawk	NHSX-020-6(83)3H-07	\$49,423	Polk	IM-080-3(268)12613-77	\$1,879,475
Buchanan	IMX-380-7(128)5002-10	\$7,621,017	Polk	IM-NHS-080-4(81)13903-77	\$2,214,813
Cedar	NHSX-030-8(51)3H-16	\$3,597,914	Polk	IM-NHS-080-4(82)13903-77	\$2,433,954
Cerro Gordo	NHSX-065-8(75)3H-17	\$36,366	Polk	IM-080-3(267)12513-77	\$4,804,495
Cerro Gordo	NHSX-065-8(74)3H-17	\$864,360	Polk	IM-NHS-080-4(80)13803-77	\$13,979,768
Cerro Gordo	NHSX-065-8(73)3H-17	\$7,879,746	Polk	IM-NHS-035-4(248)10003-77	\$19,669,125
Dallas	IM-080-3(240)11013-25	\$141,609	Polk	BRF-069-4(115)38-77	\$986,863
Des Moines	NHSX-061-2(108)3H-29	\$139,875	Polk	IM-080-3(264)12413-77	\$44,742,776
Des Moines	NHSX-061-2(107)3H-29	\$347,437	Pottawattamie	IMX-029-4(116)7202-78	\$2,455
Des Moines	NHSX-061-2(106)3H-29	\$23,034,710	Pottawattamie	IMX-029-4(115)7202-78	\$58,834
Harrison	IMX-029-5(263)8502-43	\$1,460,193	Poweshiek	NHSX-063-4(54)3H-79	\$67,310
Henry	BRF-218-2(158)38-44	\$1,803,544	Scott	NHS-067-1(169)19-82	\$3,600,000
Johnson	IM-NHS-380-6(435)1103-52	\$80,633,803	Story	IM-035-4(313)10313-85	\$103,455
Johnson	IM-080-6(488)24213-52	\$0.03	Story	IMX-035-5(136)11802-85	\$2,686,784
Linn	IM-380-6(362)2513-57	\$865,029	Story	NHSX-030-5(261)3H-85	\$300,033
Linn	IM-380-6(360)2513-57	\$906,924	Warren	IM-035-2(451)6113-91	\$6,211
Linn	IM-380-6(361)2513-57	\$911,411	Warren	IM-035-2(450)5713-91	\$6,617
Linn	IM-380-6(358)2513-57	\$12,401,474	Woodbury	IMX-029-6(297)12702-97	\$196,469
Louisa	NHSX-061-3(79)3H-58	\$2,437,366	Woodbury	NHSX-012-1(45)3H-97	\$2,328,932
Polk	IM-080-4(098)13813-77	\$944,447			



#### **ADVANCE CONSTRUCTION PROJECTS - STIP Number 25001**

#### **RAIL-HIGHWAY CROSSING PROGRAM**

County	<b>Project Number</b>	Amount	County	<b>Project Number</b>	Amount
Statewide	RRP-RR00(219)8A-00	\$292,500	Statewide	RRP-RR02(233)8A-00	\$416,000
Statewide	RRP-RR01(220)8A-00	\$427,500	Statewide	RRP-RR02(236)8A-00	\$416,000
Statewide	RRP-RR01(225)8A-00	\$33,781	Statewide	RRP-RR01(226)8A-00	\$442,000
Statewide	RRP-RR00(238)8A-00	\$100,000	Statewide	RRP-RR01(230)8A-00	\$468,000
Statewide	RRP-RR00(235)8A-00	\$260,000	Statewide	RRP-RR01(228)8A-00	\$488,800
Statewide	RRP-RR04(228)8A-00	\$364,000	Statewide	RRP-RR01(234)8A-00	\$494,000
Statewide	RRP-RR02(234)8A-00	\$390,000	Statewide	RRP-RR04(233)8A-00	\$494,000
Statewide	RRP-RR03(233)8A-00	\$390,000	Statewide	RRP-RR05(228)8A-00	\$499,200
Statewide	RRP-RR00(227)8A-00	\$400,000	Statewide	RRP-RR03(236)8A-00	\$520,000
Statewide	RRP-RR01(229)8A-00	\$416,000	Statewide	RRP-RR04(236)8A-00	\$520,000
Statewide	RRP-RR01(236)8A-00	\$416,000	Statewide	RRP-RR05(236)8A-00	\$572,000
Statewide	RRP-RR02(226)8A-00	\$416,000	Statewide	RRP-RR02(225)8A-00	\$998,000

#### **CARBON REDUCTION PROGRAM**

County	Project Number	Amount	County	Project Number	Amount
Ida	NHSX-059-6(046)3H-47	\$349,985	Woodbury	NHSX-075-1(116)3H-97	\$2,006,637
Monona	STP-141-2(069)2C-67	\$536,312			

#### **NATIONAL HIGHWAY FREIGHT PROGRAM**

County	Project Number	Amount	County	Project Number	Amount
Polk	IM-080-3(264)12413-77	\$44,742,776			



#### **ADVANCE CONSTRUCTION PROJECTS - STIP Number 25001**

#### **SURFACE TRANSPORTATION BLOCK GRANT**

County	Project Number	Amount	County	Project Number	Amount
Allamakee	STP-009-9(83)2C-03	\$40,878	Hamilton	STP-069-6(25)2C-40	\$896,852
Allamakee	STP-009-9(84)2C-03	\$49,304,303	Pocahontas	BRF-003-3(67)38-76	\$850,047
Appanoose	BRF-005-1(71)38-04	\$5,782,441	Pocahontas	STP-015-1(6)2C-76	\$2,578,494
Benton	STP-218-6(60)2C-06	\$1,114,530	Ringgold	STP-025-1(11)2C-80	\$56,688
Bremer	BRF-003-6(69)38-09	\$7,128,334	Ringgold	BRF-169-1(046)38-80	\$1,409,915
Butler	STP-057-1(042)2C-12	\$872,625	Sac	STP-110-1(12)2C-81	\$6,012,807
Cerro Gordo	NHSX-065-8(73)3H-17	\$1,000,000	Statewide	ER-EMER(231)28-00	\$29,070
Chickasaw	BRF-018-7(67)38-19	\$1,721,818	Statewide	NSTI(314)26-00	\$1,100
Clay	BRF-018-2(131)38-21	\$2,353,460	Statewide	NSTI(314)26-00	\$63,883
Clayton	STP-056-2(010)2C-22	\$1,038,961	Statewide	ER-EMER(231)28-00	\$29,070
Delaware	STP-038-4(045)2C-28	\$327,374	Statewide	NSTI(259)26-00	\$1,100
Delaware	STP-038-4(044)2C-28	\$693,222	Statewide	NSTI(314)26-00	\$63,883
Fayette	STP-056-1(005)2C-33	\$2,451,116	Wapello	BRF-034-7(150)38-90	\$2,550,225
Floyd	BRF-014-8(23)38-34	\$1,622,866	Wright	BRF-069-7(042)38-99	\$475,645

#### HIGHWAY SAFETY IMPROVEMENT PROGRAM

County	Project Number	Amount	County Project Number		Amount	
Statewide	HSIPX-000-T(340)3L-00	\$112,364	Harrison	IHSIPX-029-4(141)7208-43	\$1,265,550	
Statewide	HSIPX-000-T(354)3L-00	\$216,335	Harrison	HSIPX-183-1(051)3L-43	\$1,373,543	
Statewide	HSIPX-000-T(360)3L-00	\$636,715	Page	HSIPX-059-1(035)3L-73	\$699,903	
Statewide	HSIPX-000-T(358)3L-00	\$833,727	Woodbury	IHSIPX-029-6(321)12708-97	\$501,818	
Statewide	HSIPX-000-T(330)3L-00	\$360,000	Pottawattamie	IHSIPX-680-1(199)008-78	\$126,220	
Cedar	HSIPX-038-2(052)3L-16	\$1,200,492	Pottawattamie	IHSIPX-880-1(008)008-78	\$680,794	
Fremont	IHSIPX-029-1(150)008-36	\$1,524,422				



# **LIST OF AUTHORIZED PROJECTS - FEDERAL AID**

# RPA 0 / Statewide

Project ID	Project Number	Approval Level		2024	2025	2026	2027	Totals
Sponsor	Location	<b>Letting Date</b>						
STIP ID	Work Codes	-						
CRP								
23405	CRP-000s()8P-00	Authorized	Total	\$7,500,000	\$3,800,000	\$3,800,000	\$3,800,000	\$18,900,000
Iowa Department of	Bus Replacement: Large Urban and Rural Areas		Federal Aid	\$6,000,000	\$3,000,000	\$3,000,000	\$3,000,000	\$15,000,000
Transportation 24456	Transit Investments		Regional					
24450			Swap					
ER								
15055	ER-000T()58-00	Authorized	Total	\$12,669,000				\$12,669,000
Iowa Department of	STATEWIDE: EMERGENCY RELIEF PROGRAM		Federal Aid	\$12,669,000				\$12,669,000
Transportation	PROJECTS TO BE DETERMINED	-	Regional					
24457	Miscellaneous		Swap					
Grant				1				
55804	EDP-NERC(605)7Y-03	Authorized	Total	\$917,584				\$917,584
Northeast IA RC&D	Interpreting the Intrinsic Qualities and Resources		Federal Aid	\$714,224				\$714,224
24561	along all of Iowa's 14 Byways	-	Regional					
	Scenic or Historic Hwy.		Swap					
DOT Note: \$153,483	.20 Authorized 9/20							
55015	HDP-000-T()3C-00	Authorized	Total	\$30,950,000				\$30,950,000
Iowa Department of	Rebuilding Bridges: Building Blocks of Economic		Federal Aid	\$24,760,000				\$24,760,000
Transportation 24499	and Community Progress	_	Regional					
24499	Bridge Replacement		Swap					
DOT Note: RAISE 23				-				
HSIP								
25371	HSIP-000T()2H-00	Authorized	Total	\$2,000,000	\$2,000,000	\$2,000,000	\$2,000,000	\$8,000,000
Iowa Department of	Statewide Interstate Guardrail Repair		Federal Aid	\$1,800,000	\$1,800,000	\$1,800,000	\$1,800,000	\$7,200,000
Transportation	Guardrail Repair		Regional					
24458								

Project ID	Project Number	Approval Level	2024	2025	2026	2027	Totals
Sponsor	Location	<b>Letting Date</b>					
STIP ID	Work Codes						

#### HSIP

8109	HSIP-000T()2H-00	Authorized	Total	\$500,000	\$500,000	\$500,000	\$500,000	\$2,000,000
Iowa Department of	Statewide Railroad Crossings		Federal Aid	\$450,000	\$450,000	\$450,000	\$450,000	\$1,800,000
Transportation	Miscellaneous		Regional					
24459			Swap					
54603	HSIPX-000()3L-00	Authorized	Total	\$530,000				\$530,000
Iowa Department of	Various Routes in District 6		Federal Aid	\$477,000				\$477,000
Transportation	Pavement Rehab		Regional					
24340			Swap					
54683	HSIPX-000()3L-00	Authorized	Total	\$2,800,000				\$2,800,000
Iowa Department of	Various Locations in District 1 and District 6		Federal Aid	\$2,520,000				\$2,520,000
Transportation	Miscellaneous		Regional					
24378			Swap					
54648	HSIPX-000-T(289)3L-00	Authorized	Total	\$2,025,808				\$2,025,808
Iowa Department of	Interchanges and Intersections - Various Locations Statewide		Federal Aid	\$1,823,227				\$1,823,227
Transportation 24369	Traffic Signs		Regional					
24369	Tranic Signs		Swap					
54996	HSIPX-000-T(340)3L-00	Authorized	Total	\$333,334				\$333,334
Iowa Department of	Various Corridors in District 4		Federal Aid	\$300,000				\$300,000
Transportation	Milled Rumble Strips		Regional					
24513			Swap					
55437	HSIPX-000-T(354)3L-00	Authorized	Total	\$1,787,000				\$1,787,000
Iowa Department of	Various Counties and Corridors in District 4		Federal Aid	\$1,787,000				\$1,787,000
Transportation	Milled Rumble Strips		Regional					
24507			Swap					

Project ID	Project Number	Approval Level		2024	2025	2026	2027	Totals
Sponsor	Location	Letting Date						
STIP ID	Work Codes							
HSIP								
54997	HSIPX-000-T(358)3L-00	Authorized	Total	\$2,100,000				\$2,100,000
Iowa Department of	Various Corridors in District 2		Federal Aid	\$2,100,000				\$2,100,000
Transportation	Milled Rumble Strips		Regional					
24514			Swap					
54998	HSIPX-000-T(359)3L-00	Authorized	Total	\$4,034,655				\$4,034,655
Iowa Department of	Various Corridors in District 3		Federal Aid	\$4,034,655				\$4,034,655
Transportation	Milled Rumble Strips		Regional					
24515			Swap					
54999	HSIPX-000-T(360)3L-00	Authorized	Total	\$708,000				\$708,000
Iowa Department of	Various Corridors in District 5		Federal Aid	\$708,000				\$708,000
Transportation	Milled Rumble Strips		Regional					
24516			Swap					
16	RRP-000T()48-00	Authorized	Total	\$6,433,926	\$6,433,926	\$6,433,926	\$6,433,926	\$25,735,704
Iowa Department of	Railroad Highway Crossing and Surface Repair		Federal Aid	\$5,790,534	\$5,790,534	\$5,790,534	\$5,790,534	\$23,162,136
Transportation	Programs	_	Regional					
24460	Pavement Rehab, Railroad Signals		Swap					
MISC		·		<u> </u>	<u> </u>	<u> </u>		
13250	MISC-000T()XX-00	Authorized	Total	\$2,500,000	\$2,500,000	\$2,500,000	\$2,500,000	\$10,000,000
Iowa Department of Transportation	Allocated Funds: Research, Tech, Min Bus, Seatbelt, Use Tax, Inv, NCPD, Etc.		Federal Aid	\$2,000,000	\$2,000,000	\$2,000,000	\$2,000,000	\$8,000,000
24461	Miscellaneous		Regional					
24401	Wiscondification		Swap					
52184	MISC-000T()XX-00	Authorized	Total	\$1,153,112				\$1,153,112
Iowa Department of Transportation	Development of Iowa's National Electric Vehicle Infrastructure (NEVI) Deployment Plan and		Federal Aid	\$922,490				\$922,490
24497	support of the NEVI program		Regional				_	
<del></del>	Planning		Swap					

Project ID	Project Number	Approval Level		2024	2025	2026	2027	Totals
Sponsor	Location	<b>Letting Date</b>						
STIP ID	Work Codes							
NHPP								
16883	IM-000T()13-00	Authorized	Total	\$500,000	\$500,000	\$500,000	\$500,000	\$2,000,000
Iowa Department of	STATEWIDE INTERSTATE LIGHTING		Federal Aid	\$450,000	\$450,000	\$450,000	\$450,000	\$1,800,000
Transportation	Lighting		Regional					
24462			Swap					
16884	IM-000T()13-00	Authorized	Total	\$1,000,000	\$1,000,000	\$1,000,000	\$1,000,000	\$4,000,000
Iowa Department of	STATEWIDE INTERSTATE SIGNING		Federal Aid	\$900,000	\$900,000	\$900,000	\$900,000	\$3,600,000
Transportation	Traffic Signs		Regional					
24463			Swap					
PROTECT		<u>'</u>						
54965	STP-000-T()2C-00	Authorized	Total	\$125,000				\$125,000
Iowa Department of	Riverine Infrastructure Database (RIDB)		Federal Aid	\$100,000				\$100,000
Transportation	Outside Services Planning		Regional					
24496			Swap					
RTP		<u>'</u>		'				
48718	NRT-000T(278)9G-00	Authorized	Total	\$1,500				\$1,500
Iowa Department of	FRT 2023 Committee Expenses		Federal Aid	\$1,000				\$1,000
Transportation	Ped/Bike Miscellaneous		Regional					
24494			Swap					
48717	NRT-000T(279)9G-00	Authorized	Total	\$7,500				\$7,500
Iowa Department of	Support for 2023 Bicycle Summit		Federal Aid	\$6,000				\$6,000
Transportation	Ped/Bike Miscellaneous		Regional					
24493			Swap					

Project ID	Project Number	Approval		2024	2025	2026	2027	Totals
Sponsor	Location	Level						
STIP ID	Work Codes	Letting Date						
RTP		'	<u>'</u>	'	'	'	'	
54978	NRT-000T(355)9G-00	Authorized	Total	\$425,000				\$425,000
Iowa Department of	Purchase OHV Maintenance Equipment		Federal Aid	\$340,000				\$340,000
Natural Resources	Miscellaneous		Regional					
24501			Swap					
SPR		'		'	'	'	'	
22190	SPR-000T()8H-00	Authorized	Total	\$15,842,283	\$16,162,000	\$16,488,110	\$16,488,110	\$64,980,503
Iowa Department of	SPR; Technology Transfer; DOT Co-op/Intern		Federal Aid	\$12,673,827	\$12,929,600	\$13,190,488	\$13,190,488	\$51,984,403
Transportation	Program; Management Systems. Snooper Trucks.		Regional					
24466	Miscellaneous		Swap					
STBG		'		'	'	'	'	
8119	STP-000T()2C-00	Authorized	Total	\$360,000	\$360,000	\$360,000	\$360,000	\$1,440,000
Iowa Department of Transportation	PREVOCATIONAL TRAINING, OJTSS, AND DBE SUPPORT SERVICES		Federal Aid	\$288,000	\$288,000	\$288,000	\$288,000	\$1,152,000
24467	Miscellaneous		Regional					
	Miscellaticous		Swap					
8252	STP-000T()2C-00	Authorized	Total	\$1,000,000	\$1,000,000	\$1,000,000	\$1,000,000	\$4,000,000
Iowa Department of	Construction Industry Training Program		Federal Aid	\$800,000	\$800,000	\$800,000	\$800,000	\$3,200,000
Transportation 24468	Miscellaneous		Regional					
24400			Swap					
54808	STP-000T()ST-00	Authorized	Total	\$3,750,000	\$3,750,000	\$3,750,000	\$3,750,000	\$15,000,000
Iowa Department of	Iowa DOT Intern Program		Federal Aid	\$3,000,000	\$3,000,000	\$3,000,000	\$3,000,000	\$12,000,000
Transportation	Work Not Assigned		Regional					
24453			Swap					
54809	STP-000T()ST-00	Authorized	Total	\$200,000	\$200,000	\$200,000	\$200,000	\$800,000
Iowa Department of	Snooper Truck Replacement		Federal Aid	\$160,000	\$160,000	\$160,000	\$160,000	\$640,000
Transportation	Work Not Assigned		Regional					
24454			Swap					

## MPO 22 / AAMPO

Project ID	Project Number	Approval Level		2024	2025	2026	2027	Totals
Sponsor	Location	Letting Date						
STIP ID	Work Codes							
CMAQ								
52478	STP-A-0155(710)86-85	Authorized	Total	\$1,869,100				\$1,869,100
Ames	In the city of Ames, Third Phase Deployment Ames	3/19/2024	Federal Aid	\$1,495,280				\$1,495,280
24065	Traffic Signal Master Plan Traffic Signals		Regional					
	Tranic Signais		Swap					
NHPP								
38248	NHSX-030()3H-85	Authorized	Total	\$11,804,000	\$358,000			\$12,162,000
Iowa Department of	US 30: 0.5 mi E of I-35 to E of 590th Ave		Federal Aid	\$9,443,200	\$286,400			\$9,729,600
Transportation	Pave, Erosion Control, Traffic Signs		Regional					
24318			Swap					
PL								
34214	RGPL-PA22(RTP)PL-85	Authorized	Total	\$160,780	\$163,780	\$165,780	\$165,780	\$656,120
MPO 22 / AAMPO	Trans Planning		Federal Aid	\$129,000	\$132,000	\$134,000	\$134,000	\$529,000
24003	Trans Planning		Regional					
			Swap					
STBG								
48395	RGPL-PA22()ST-85	Authorized	Total	\$550,000				\$550,000
MPO 22 / AAMPO	MPO Planning Activities: 2050 MTP, Transit		Federal Aid	\$440,000				\$440,000
24054	System Study		Regional	\$440,000				\$440,000
	Trans Planning		Swap					
45238	RGTR-0155()ST-85	Authorized	Total	\$850,000				\$850,000
MPO 22 / AAMPO	CyRide: Vehicle Replacement		Federal Aid	\$225,000				\$225,000
24041	Transit Investments		Regional	\$225,000				\$225,000
			Swap					

Project ID	Project Number	Approval Level		2024	2025	2026	2027	Totals
Sponsor	Location	<b>Letting Date</b>						
STIP ID	Work Codes							
STBG								
45233	STP-U-0155(711)27-85	Authorized	Total	\$2,400,000				\$2,400,000
Ames	In the city of Ames, On LINCOLN WAY, from Beedle	1/17/2024	Federal Aid	\$1,686,000				\$1,686,000
24040	Dr 0.4 miles to S Franklin Ave		Regional	\$1,686,000				\$1,686,000
	Grade and Pave		Swap					

## MPO 23 / CMPO

Project ID	Project Number	Approval Level		2024	2025	2026	2027	Totals
Sponsor	Location	<b>Letting Date</b>						
STIP ID	Work Codes							
Grant								
52610	HDP-380()3C-52	Authorized	Total	\$128,881,000		\$119,000		\$129,000,000
Iowa Department of	I 380: N of Co Rd F12/120th St to S of US 30 including Wright Brothers Interchange		Federal Aid	\$103,104,800		\$107,100		\$103,211,900
Transportation 24316	Grade and Pave, Bridge Replacement, Traffic	_	Regional					
24310	Signs		Swap					
DOT Note: 2023-202	4 Rural Surface Transportation Grant Award	'		'	·	·		
NHPP								
48531	IM-380()13-57	Authorized	Total	\$24,335,000				\$24,335,000
Iowa Department of	I 380: Boyson Rd Interchange in Hiawatha		Federal Aid	\$21,713,400				\$21,713,400
Transportation	Grade and Pave, Bridge New, Traffic Signs		Regional					
24319			Swap					
52627	IMX-380()02-57	Authorized	Total	\$4,581,000				\$4,581,000
Iowa Department of	I 380: Southbound Rest Area approx 1.4 mi N of		Federal Aid	\$4,122,900				\$4,122,900
Transportation	Co Rd F12	_	Regional					
24522	Pave, Lighting, Traffic Signs		Swap					
PL							'	
17107	RGPL-PA23()PL-57	Authorized	Total	\$472,515	\$480,515	\$487,515	\$487,515	\$1,928,060
MPO 23 / CMPO	MPO: Planning Funds		Federal Aid	\$379,000	\$387,000	\$394,000	\$394,000	\$1,554,000
24022	Trans Planning		Regional					
			Swap					
STBG								
45503	RGTR-PA23()ST-57	Authorized	Total	\$1,096,000				\$1,096,000
MPO 23 / CMPO	CR Transit Route 5 two Heavy-Duty (35' diesel)		Federal Aid	\$876,000				\$876,000
24050	Bus Replacements	_	Regional	\$876,000				\$876,000
	Transit Investments		Swap					
PA Note: Penlacing b	us numbers 2133 and 2134							

Project ID	Project Number	Approval Level		2024	2025	2026	2027	Totals
Sponsor	Location	Letting Date						
STIP ID	Work Codes							
STBG		<u>'</u>	<u> </u>		<u> </u>			
45504	RGTR-PA23()ST-57	Authorized	Total	\$273,000				\$273,000
MPO 23 / CMPO	Linn County LIFTS Bus 2024		Federal Aid	\$218,000				\$218,000
24051	Transit Investments		Regional	\$218,000				\$218,000
			Swap					
PA Note: Replacing	bus number 2876					'		
39455	TAP-U-1187(823)8I-57	Authorized	Total	\$554,000				\$554,000
Cedar Rapids	In the city of Cedar Rapids, Sidewalk, transit	11/21/2023	Federal Aid	\$325,000				\$325,000
24126	improvements west side of Edgewood Road NW from 12th Ave NW to O Ave NW		Regional	\$325,000				\$325,000
	Ped/Bike Grade & Deve, Transit Investments		Swap					
ΓAP								
29793	TAP-U-1187(819)8I-57	Authorized	Total	\$1,854,000				\$1,854,000
Cedar Rapids	In the city of Cedar Rapids, BwlngSt-10' trail-33rd	2/20/2024	Federal Aid	\$1,096,000				\$1,096,000
24109	AveN to 21stAve. 21stAve -A Ave on BwlngST. 21stAve 6' sdwlk &on-st		Regional	\$1,096,000				\$1,096,000
	Ped/Bike Grade & Development		Swap					
PA Note: Project ha	s \$624,000 in STBG and \$472,000 in TAP.	ı			ı		1	
48392	TAP-U-1187(825)8I-57	Authorized	Total	\$480,000				\$480,000
Cedar Rapids	In the city of Cedar Rapids, Sidewalk: Stoney Pt Rd:	8/20/2024	Federal Aid	\$384,000				\$384,000
24053	N of Underwood to 1st and Crossing F Ave: Jacolyn to Koudsi	rec	Regional	\$384,000				\$384,000
	Ped/Bike Grade & Dave		Swap					

## MPO 24 / MAPA

Project ID	Project Number	Approval Level		2024	2025	2026	2027	Totals
Sponsor	Location	Letting Date						
STIP ID	Work Codes							
НВР								
52799	BROS-1642(687)8J-78	Authorized	Total	\$1,100,000				\$1,100,000
Council Bluffs	In the city of Council Bluffs, On BENTON ST, Over	12/19/2023	Federal Aid	\$1,100,000				\$1,100,000
24256	INDIAN CREEK, S25 T75 R44  Bridge Replacement		Regional					
	Bridge Replacement		Swap					
HSIP				·				
55708	IHSIPX-680-1()08-78	Authorized	Total	\$140,244				\$140,244
Iowa Department of	I 680: I-680 from Missouri River to I-29		Federal Aid	\$126,220				\$126,220
Transportation	Pavement Markings		Regional					
24527			Swap					
NHFP						'	'	
52785	NHFP-1642(688)2F-78	Authorized	Total	\$1,920,000				\$1,920,000
Council Bluffs	In the city of Council Bluffs, at the crossroads of I-	6/18/2024	Federal Aid	\$1,536,000				\$1,536,000
24079	80 & I-29, bounded by ROW for the IAIS RR, BNSF RR, and CBEC RR		Regional					
	Unknown Pavement - Replace		Swap					
NHPP				·				
52488	IM-029()13-78	Authorized	Total	\$60,030,000	\$727,000			\$60,757,000
Iowa Department of	I 29: Madison Ave Interchange in Council Bluffs		Federal Aid	\$54,027,000	\$654,300			\$54,681,300
Transportation	Grade and Pave, Bridge New, Bridge Replacement		Regional					
24392			Swap					
45306	IMX-080()02-78	Authorized	Total	\$2,200,000				\$2,200,000
Iowa Department of	I 80: Idlewood Rd 4.6 mi E of US 6 (EB/WB)		Federal Aid	\$1,980,000				\$1,980,000
Transportation	Bridge Deck Overlay		Regional					
24379			Swap					

Project ID	Project Number	Approval Level		2024	2025	2026	2027	Totals
Sponsor	Location	Letting Date						
STIP ID	Work Codes							
NHPP		·						
45310	IMX-680()02-78	Authorized	Total	\$2,010,000				\$2,010,000
Iowa Department of	I 680: At W Jct I-29 (EB/WB)		Federal Aid	\$1,809,000				\$1,809,000
Transportation	Bridge Deck Overlay		Regional					
24380			Swap					
PL		'		'	'	'	'	
29733	RGPL-PA24()PL-78	Authorized	Total	\$180,045	\$183,045	\$186,045	\$186,045	\$735,180
MPO 24 / MAPA	UZA of Pottawattamie County including the City of		Federal Aid	\$144,000	\$147,000	\$150,000	\$150,000	\$591,000
24004	Council Bluffs	_	Regional					
	Trans Planning		Swap					
TAP				<u> </u>			<u> </u>	
48689	TAP-T-1142(604)8V-78	Authorized	Total	\$400,000				\$400,000
Carter Lake	In the city of Carter Lake, trail at N 5th St, Redick	4/16/2024	Federal Aid	\$320,000				\$320,000
24446	Blvd, Q Ave, and Hessman Dr, N 17th St Dorene Blvd, N 13th St	•	Regional	\$320,000				\$320,000
	Outside Services Engineering		Swap					

## MPO 25 / BSRC

Project ID	Project Number	Approval Level		2024	2025	2026	2027	Totals
Sponsor	Location	Letting Date						
STIP ID	Work Codes							
Earmark								
31021	HDP-C082(59)6B-82	Authorized	Total	\$1,050,000				\$1,050,000
Scott County	On Z30, Over SPENCER CREEK, S8 T78 RE5	3/19/2024	Federal Aid	\$840,000				\$840,000
24416	Bridge Replacement		Regional					
			Swap	\$60,000				\$60,000
PA Note: This project	was awarded a Community Project Assistance Fede	eral Funding Grant of \$	600,000.		-	-		
HBP								
52819	BROS-1827(692)8J-82	Authorized	Total	\$1,515,000				\$1,515,000
Davenport	In the city of Davenport, On UTAH AVE, Over	11/21/2023	Federal Aid	\$1,000,000				\$1,000,000
24476	DUCK CREEK		Regional					
	Bridge Replacement		Swap					
NHPP			-				l .	
54649	IMX-080()02-82	Authorized	Total	\$2,069,500				\$2,069,500
Iowa Department of	I 80: IA 130 Interchange - Westbound Entrance		Federal Aid	\$1,655,600				\$1,655,600
Transportation	Ramp		Regional					
24474	Unknown Pavement - Replace		Swap					
PL			-				ı	
16066	RGPL-PA25()PL-82	Authorized	Total	\$379,141	\$387,395	\$395,717	\$398,108	\$1,560,361
MPO 25 / BSRC	Quad Cities Urbanized Area		Federal Aid	\$304,000	\$310,000	\$316,000	\$316,000	\$1,246,000
24030	Trans Planning		Regional					
			Swap					
STBG				'		'		
45432	BRF-461()38-82	Authorized	Total	\$1,875,000				\$1,875,000
Iowa Department of	IA 461: DME RR 1.0 mi E of IA 22 in Davenport		Federal Aid	\$1,500,000				\$1,500,000
Transportation	Bridge Deck Overlay		Regional					
24299			Swap					

Project ID	Project Number	Approval Level	2024	2025	2026	2027	Totals
Sponsor	Location	<b>Letting Date</b>					
STIP ID	Work Codes						

# STBG

54878	STP-067()2C-82	Authorized	Total	\$4,500,000	\$4,500,000
Iowa Department of	US67: Centennial Bridge Improvements Study		Federal Aid	\$3,600,000	\$3,600,000
Transportation	Outside Services Planning, Preliminary Engineering		Regional		
24475			Swap		
37470	STP-S-C082(70)5E-82	Authorized	Total	\$1,050,000	\$1,050,000
Scott County	On Z30, Over SPENCER CREEK, S6 T78 RE5	3/19/2024	Federal Aid	\$840,000	\$840,000
24415	Bridge Replacement		Regional	\$652,500	\$652,500
			Swap	\$46,875	\$46,875
39481	STP-U-1827(696)70-82	Authorized	Total	\$4,445,987	\$4,445,987
Davenport	In the city of Davenport, On 3rd St, from Telegraph	7/16/2024	Federal Aid	\$3,564,718	\$3,564,718
24028	Rd to E River Dr	-	Regional	\$3,564,718	\$3,564,718
	Pave, Pavement Rehab		Swap		

## TAP

39480	TAP-T-2290(616)8V-82	Authorized	Total	\$356,000	\$356,000
Eldridge	In the city of Eldridge, shared-use path on Townsend	5/21/2024	Federal Aid	\$284,800	\$284,800
24134	Farms, from west of S 5th St to .4 Miles to east of S 1st St		Regional		
	Ped/Bike Grade & amp; Pave		Swap		

## MPO 26 / DMAMPO

Project ID	Project Number	Approval Level		2024	2025	2026	2027	Totals
Sponsor	Location	Letting Date						
STIP ID	Work Codes							
CMAQ								
52457	STP-A-3827(619)86-77	Authorized	Total	\$776,840				\$776,840
Johnston	In the city of Johnston, Merle Hay Road Corridor	10/15/2024	Federal Aid	\$621,470				\$621,470
24479	Traffic Signal Improvements		Regional					
	Traffic Signals		Swap					
52924	STP-A-7875(653)86-77	Authorized	Total	\$180,000				\$180,000
Urbandale	In the city of Urbandale, Adaptive Signal	11/21/2023	Federal Aid	\$144,000				\$144,000
24139	Coordination at various location along 100th Street		Regional					
			Swap					
55857	STP-A-PA26()86-77	Authorized	Total	\$50,000	\$50,000			\$100,000
MPO 26 / DMAMPO	DART - Technology and Ridership Promotion		Federal Aid	\$40,000	\$40,000			\$80,000
24532	Work Not Assigned		Regional					
			Swap					
55859	STP-A-PA26()86-77	Authorized	Total	\$130,980				\$130,980
MPO 26 / DMAMPO	Route 17 Extension to Bondurant		Federal Aid	\$104,784				\$104,784
24533	Work Not Assigned		Regional					
			Swap					
NHPP				'				
38071	IM-035()13-77	Authorized	Total	\$26,978,000	\$465,000			\$27,443,000
Iowa Department of	I 35: I-80/235 Interchange NE Of Des Moines		Federal Aid	\$24,280,200				\$24,280,200
Transportation	Grade and Pave, Lighting, Traffic Signs		Regional					
24391			Swap					
38111	IM-035()13-77	Authorized	Total	\$49,467,000		\$52,690,000	\$1,246,000	\$103,403,000
lowa Department of	I 35: NE 36th St to N of IA 210		Federal Aid	\$43,520,300		\$48,321,000	\$1,121,400	\$92,962,700
Transportation	Grade and Pave, Bridge Replacement, Traffic		Regional					
24317	Signs		Swap					

Project Number	Approval Level		2024	2025	2026	2027	Totals
Location	<b>Letting Date</b>						
Work Codes							
IM-035()13-77	Authorized	Total	\$28,666,000		\$23,159,000	\$24,066,000	\$75,891,000
I 35: I-35/235 Interchange NE of Des Moines to		Federal Aid	\$25,799,400		\$20,843,100	\$21,659,400	\$68,301,900
	_	Regional					
Grade and Pave, Pavement Renab, Bridge New		Swap					
IM-080()13-77	Authorized	Total	\$84,009,050	\$31,558,404			\$115,567,454
I 80: University Ave to N of Douglas Ave		Federal Aid	\$67,207,240	\$246,724			\$67,453,964
Grade and Pave, Bridge New, Bridge Widening		Regional	\$2,500,000				\$2,500,000
		Swap					
		Grant App		\$25,000,000			\$25,000,000
IMX-080()02-77	Authorized	Total	\$3,773,000				\$3,773,000
I 80: NW 72nd St 1.0 mi W of IA 28 (EB/WB)		Federal Aid	\$3,395,700				\$3,395,700
Bridge Rehabilitation		Regional					
		Swap					
					'		
RGPL-PA26()PL-77	Authorized	Total	\$1,440,254	\$1,285,640	\$1,313,299	\$1,319,261	\$5,358,454
MPO Planning Funding		Federal Aid	\$980,000	\$998,000	\$1,020,000	\$1,020,000	\$4,018,000
Miscellaneous		Regional					
		Swap					
		-					
BRF-069()38-77	Authorized	Total	\$1,490,000				\$1,490,000
US 69: Fourmile Creek 0.8 mi S of Co Rd F22		Federal Aid	\$1,192,000				\$1,192,000
Bridge Replacement		Regional					
RGPL-PA26()ST-00	Authorized	Total	\$20,016				\$20,016
Pavement data collection			\$16,680				\$16,680
Miscellaneous			\$16,680				\$16,680
	IM-035()13-77 I 35: I-35/235 Interchange NE of Des Moines to US 65 Grade and Pave, Pavement Rehab, Bridge New IM-080()13-77 I 80: University Ave to N of Douglas Ave Grade and Pave, Bridge New, Bridge Widening  IMX-080()02-77 I 80: NW 72nd St 1.0 mi W of IA 28 (EB/WB) Bridge Rehabilitation  RGPL-PA26()PL-77 MPO Planning Funding Miscellaneous  BRF-069()38-77 US 69: Fourmile Creek 0.8 mi S of Co Rd F22 Bridge Replacement  RGPL-PA26()ST-00 Pavement data collection	Letting Date  Work Codes  IM-035()13-77 I 35: I-35/235 Interchange NE of Des Moines to US 65 Grade and Pave, Pavement Rehab, Bridge New  IM-080()13-77 I 80: University Ave to N of Douglas Ave Grade and Pave, Bridge New, Bridge Widening  IMX-080()02-77 I 80: NW 72nd St 1.0 mi W of IA 28 (EB/WB) Bridge Rehabilitation  RGPL-PA26()PL-77 MPO Planning Funding Miscellaneous  Authorized  BRF-069()38-77 US 69: Fourmile Creek 0.8 mi S of Co Rd F22 Bridge Replacement  RGPL-PA26()ST-00 Pavement data collection  Authorized  Authorized	Letting Date  Work Codes  IM-035()13-77  1 35: I-35/235 Interchange NE of Des Moines to US 65  Grade and Pave, Pavement Rehab, Bridge New  IM-080()13-77  1 80: University Ave to N of Douglas Ave Grade and Pave, Bridge New, Bridge Widening  IMX-080()02-77  1 80: NW 72nd St 1.0 mi W of IA 28 (EB/WB) Bridge Rehabilitation  RGPL-PA26()PL-77  MPO Planning Funding Miscellaneous  BRF-069()38-77  US 69: Fourmile Creek 0.8 mi S of Co Rd F22 Bridge Replacement  RGPL-PA26()ST-00 Pavement data collection  Authorized  Total Federal Aid Regional Swap  Authorized  Total Federal Aid Regional Swap  Authorized  Total Federal Aid Regional Swap	IM-035()13-77	Letting Date   Lett	Letting Date   Work Codes   Letting Date     Letting Date       Letting Date       Letting Date       Letting Date       Letting Date       Letting Date     Letting Date     Letting Date     Letting Date     Letting Date     Letting Date   Letting Date   Letting Date   Letting Date   Letting Date   Letting Date   Letting Date   Letting Date   Letting Date   Letting Date   Letting Date   Letting Date   Letting Date   Letting Date   Letting Date   Letting Date   Letting Date   Letting Date   Letting Date   Letting Date   Letting Date   Letting Date   Letting Date   Letting Date   Letting Date   Letting Date   Letting Date   Letting Date   Letting Date   Letting Date   Letting Date   Letting Date   Letting Date   Letting Date   Letting Date   Letting Date   Letting Date   Letting Date   Letting Date   Letting Date   Letting Date   Letting Date   Letting Date   Letting Date   Letting Date   Letting Date   Letting Date   Letting Date   Letting Date   Letting Date   Letting Date   Letting Date   Letting Date   Letting Date   Letting Date   Letting Date   Letting Date   Letting Date   Letting Date   Letting Date   Letting Date   Letting Date   Letting Date   Letting Date   Letting Date   Letting Date   Letting Date   Letting Date   Letting Date   Letting Date   Letting Date   Letting Date   Letting Date   Letting Date   Letting Date   Letting Date   Letting Date   Letting Date   Letting Date   Letting Date   Letting Date   Letting Date   Letting Date   Letting Date   Letting Date   Letting Date   Letting Date   Letting Date   Letting Date   Letting Date   Letting Date   Letting Date   Letting Date   Letting Date   Letting Date   Letting Date   Letting Date   Letting Date   Letting Date   Letting Date   Letting Date   Letting Date   Letting Date   Letting Date   Letting Date   Letting Date   Letting Date   Letting Date   Letting Date   Letting Date   Letting Date   Letting Date   Letting Date   Letting Date   Letting Date   Letting Date   Letting Date   Letting Date   Letting Date   Letting Date   Letting Date   Lett	Location   Letting Date   Letting

Project ID	Project Number	Approval Level		2024	2025	2026	2027	Totals
Sponsor	Location	Letting Date						
STIP ID	Work Codes	_						
STBG			<u> </u>	<u> </u>		<u> </u>		
22143	RGTR-PA26()ST-00	Authorized	Total	\$6,255,000	\$1,700,000	\$1,827,000	\$1,900,000	\$11,682,000
MPO 26 /	DART: Vehicle Purchase		Federal Aid	\$4,955,000	\$1,300,000	\$1,427,000	\$1,500,000	\$9,182,000
DMAMPO	Transit Investments		Regional	\$1,355,000	\$1,300,000	\$1,427,000	\$1,500,000	\$5,582,000
24072			Swap					
32581	STP-S-C077(239)5E-77	Authorized	Total	\$950,000				\$950,000
Polk County	On NE 50TH AVE, Over MUD CREEK, E of NE	3/19/2024	Federal Aid	\$300,000				\$300,000
24278	80TH ST	_	Regional	\$300,000			-	\$300,000
	Bridge Replacement		Swap					
40171	STP-S-C077(241)5A-77	Authorized	Total	\$1,100,000				\$1,100,000
Polk County	On NE 108TH ST, Over CAMP CREEK, S26 T79	6/18/2024	Federal Aid	\$650,000				\$650,000
24275	R22		Regional	\$650,000				\$650,000
	Bridge Replacement		Swap					· ,
45479	STP-U-0132(625)70-77	Authorized	Total	\$9,468,200				\$9,468,200
Altoona	In the city of Altoona, Along 8th Street SW from	2/20/2024		\$2,881,200				\$2,881,200
24047	34th Ave SW to Venbury Drive	2/20/2024	Federal Aid	\$2,881,200				\$2,881,200
24047	Grade and Pave, Ped/Bike Grade & amp; Pave		Regional	Ψ2,001,200				Ψ2,001,200
DAN . TI:	· · · · · · · · · · · · · · · · · · ·		Swap					
	oject includes MPO STBG and TAP awards	-f Alt						
36675	ect to be authorized using all AC. Will convert upon City		<b>T</b> -4-1	#20 000 000				#20 000 000
Des Moines	STP-U-1945(858)70-77  In the city of Des Moines, Walnut Street Bridge	Authorized 12/19/2023	Total	<b>\$20,000,000</b> \$3,400,000				\$20,000,000
24432	Replacement	12/19/2023	Federal Aid	\$3,400,000				\$3,400,000 \$3,400,000
24432	Bridge Replacement	_	Regional	\$3,400,000				\$3,400,000
			Swap					
45476	STP-U-1945(872)70-77	Authorized	Total	\$1,500,000				\$1,500,000
Des Moines	In the city of Des Moines, citywide ITS upgrade Phase 4	12/19/2023	Federal Aid	\$500,000				\$500,000
24046	Traffic Signals	-	Regional	\$500,000				\$500,000
	Traine Signais		Swap					

Project ID	Project Number	Approval Level		2024	2025	2026	2027	Totals
Sponsor	Location	Letting Date						
STIP ID	Work Codes	-						
STBG								
45475	STP-U-8477(615)70-77	Authorized	Total	\$10,000,000				\$10,000,000
Windsor Heights	In the city of Windsor Heights, 73rd Street from	3/19/2024	Federal Aid	\$2,250,000				\$2,250,000
24120	University to Hickman	_	Regional	\$2,250,000				\$2,250,000
	Pavement Rehab/Widen		Swap					
TAP				<u> </u>	<u>'</u>	·	·	
48662	TAP-T-8177(601)8V-25	Authorized	Total	\$800,000				\$800,000
Waukee	In the city of Waukee, traffic signal, school crossing,	4/16/2024	Federal Aid	\$132,800				\$132,800
24127	and trail crossing improvements at 22 locations	_	Regional	\$132,800				\$132,800
			Swap					·

## MPO 27 / DMATS

Project ID	Project Number	Approval Level		2024	2025	2026	2027	Totals
Sponsor	Location	Letting Date						
STIP ID	Work Codes							
PL		·						
13239	RGPL-PA27()PL-31	Authorized	Total	\$159,921	\$174,056	\$177,056	\$177,056	\$688,089
MPO 27 / DMATS	MPO Planning: Transportation Planning in DMATS		Federal Aid	\$137,000	\$140,000	\$143,000	\$143,000	\$563,000
24006	area	_	Regional					
	Trans Planning		Swap					
STBG				·	·	·	·	
53030	STP-S-C031(121)5E-31	Authorized	Total	\$3,250,000				\$3,250,000
Dubuque County	On Old Highway Rd, from Y21 E 4.9 mi to Cousins	8/20/2024	Federal Aid	\$2,600,000				\$2,600,000
24485	Road & on Y21, from Old Highway Rd south 1.1 mi	_	Regional	\$2,600,000				\$2,600,000
	HMA Resurfacing		Swap					

## MPO 28 / MPOJC

Project ID	Project Number	Approval Level		2024	2025	2026	2027	Totals
Sponsor	Location	<b>Letting Date</b>						
STIP ID	Work Codes							
NHPP								
48578	IM-380()13-52	Authorized	Total	\$13,000,000	\$37,909,000	\$16,393,000	\$119,000	\$67,421,000
Iowa Department of	I 380: N of I-80 to N of Swan Lake Rd		Federal Aid	\$11,700,000	\$34,118,100	\$14,753,700	\$107,100	\$60,678,900
Transportation	Grade and Pave, Bridge New, Traffic Signs		Regional					
24320			Swap					
38151	IM-NHS-080()03-52	Authorized	Total	\$17,222,000	\$22,862,000	\$12,631,000	\$477,000	\$53,192,000
Iowa Department of	I 80: 1.5 mi E of IA 1 to 0.9 mi E of Co Rd X30		Federal Aid	\$14,638,700	\$19,432,700	\$10,736,350	\$405,450	\$45,213,200
Transportation	Grade and Pave, Bridge Replacement, Grading		Regional					
24314								

DOT Note: Project will utilize NHFP funds for 2024, 2025, and 2026.

#### $\mathsf{PL}$

39689	RGPL-PA28()PL-52	Authorized	Total	\$287,065	\$292,065	\$296,065	\$296,065	\$1,171,260
MPO 28 / MPOJC	JCCOG: METROPOLITAN PLANNING PL		Federal Aid	\$231,000	\$236,000	\$240,000	\$240,000	\$947,000
24034	FUNDS	-	Regional					
	Trans Planning		Swap					

Swap

## MPO 29 / SIMPCO

Project ID	Project Number	Approval Level		2024	2025	2026	2027	Totals
Sponsor	Location	Letting Date						
STIP ID	Work Codes							
CRP								
54685	NHSX-075-1(116)3H-97	Authorized	Total	\$2,030,454				\$2,030,454
Iowa Department of	US 75: US 20 Interchange to N of Co Rd C80		Federal Aid	\$1,624,363				\$1,624,363
Transportation 24553	Pavement Planing		Regional					
24555			Swap					
HSIP							<u>.                                      </u>	
39380	HSIPX-020()3L-97	Authorized	Total	\$13,000,750				\$13,000,750
Iowa Department of	US 20: Nebraska to 0.4 mi E of Co Rd D22		Federal Aid	\$11,700,675				\$11,700,675
Transportation	(EB/WB)	_	Regional					
24383	Pavement Rehab, Paved Shoulder Strengthening		Swap					
DOT Note: Project inc	cludes 3R and HSIP funds			1	'			
55585	IHSIPX-029-6()12708-97	Authorized	Total	\$666,586				\$666,586
Iowa Department of	I 29: Monona County to Sergeant Bluff	_	Federal Aid	\$599,927				\$599,927
Transportation 24556	Pavement Markings		Regional					
24330			Swap					
NHPP								
54635	NHSX-012()3H-97	Authorized	Total	\$2,000,000				\$2,000,000
Iowa Department of	IA 12: Military Rd in Sioux City to S Jct IA 3		Federal Aid	\$1,600,000				\$1,600,000
Transportation	Pavement Rehab		Regional					
24359			Swap					
PL				<u>'</u>	'			
18694	RGPL-PA29()PL-97	Authorized	Total	\$207,201	\$211,201	\$214,201	\$214,201	\$846,804
MPO 29 / SIMPCO	RGLPL: SIMPCO: MPO Planning		Federal Aid	\$179,000	\$183,000	\$186,000	\$186,000	\$734,000
24026	Trans Planning		Regional					
			Swap					

Project ID	Project Number	Approval Level	2024	2025	2026	2027	Totals
Sponsor	Location	<b>Letting Date</b>					
STIP ID	Work Codes						

# STBG

54671	BRF-012()38-97	Authorized	Total	\$2,202,000	\$2,202,000
Iowa Department of	IA 12: Gordon Dr Viaduct in Sioux City		Federal Aid	\$1,761,600	\$1,761,600
Transportation	Bridge Rehabilitation		Regional		
24376					
			Swap		
48367	STP-U-6890(612)70-97	Authorized	Total	\$2,760,000	\$2,760,000
Sergeant Bluff	In the city of Sergeant Bluff, On First Street, from	4/16/2024	Federal Aid	\$1,794,000	\$1,794,000
24498	Fareway entrance to Old Lakeport Road		Regional	\$1,794,000	\$1,794,000
	Pavement Rehab/Widen				
			Swap		
38311	STP-U-7057(711)70-97	Authorized	Total	\$1,724,900	\$1,724,900
Sioux City	In the city of Sioux City, On South Cecelia St, from	12/19/2023	Federal Aid	\$1,379,900	\$1,379,900
24112	Dodge Ave to Morningside Ave		Regional	\$1,379,900	\$1,379,900
	Pavement Rehab				
			Swap		

## TAP

39148	TAP-U-6890(611)8I-97	Authorized	Total	\$536,500	\$536,500
Sergeant Bluff	In the city of Sergeant Bluff, along Old Lakeport Rd,	4/16/2024	Federal Aid	\$429,200	\$429,200
24016	1st St to S Ridge Rd and along Baker Dr, 1st St to Baker Park		Regional	\$429,200	\$429,200
	PCC Sidewalk/Trail	-	Swap		
52361	TAP-U-7057(717)8I-97	Authorized	Total	\$654,600	\$654,600
Sioux City	In the city of Sioux City, Trl along OldLakeportRd	5/21/2024	Federal Aid	\$515,000	\$515,000
24061	from S RdgRd to DonnerAve, spur from Green Vly GC to Old LakeportRd		Regional	\$515,000	\$515,000
	Ped/Bike Grade & Pave		Swap		

## MPO 30 / INRCOG

Project ID	Project Number	Approval Level		2024	2025	2026	2027	Totals
Sponsor	Location	Letting Date						
STIP ID	Work Codes							
CMAQ								
52904	STP-A-8155(784)86-07	Authorized	Total	\$910,000				\$910,000
Waterloo	In the city of Waterloo, On ANSBOROUGH AVE,	4/15/2025	Federal Aid	\$728,000				\$728,000
24502	from Downing Ave S 2.7 miles to Fisher Dr, traffic signal improvements		Regional					
	Traffic Signals, Fiber Optic Installation		Swap					
52903	STP-A-8155(785)86-07	Authorized	Total	\$1,100,000				\$1,100,000
Waterloo	In the city of Waterloo, On BROADWAY ST, from	4/15/2025	Federal Aid	\$880,000				\$880,000
24523	1st St NW 4.0 miles to US 218 Slip Ramps, traffic signal improvements		Regional					
	Traffic Signals, Fiber Optic Installation		Swap					
Grant			-					
55026	HDP-8155(787)71-07	Authorized	Total	\$18,015,000	\$10,926,000	\$10,346,000		\$39,287,000
Waterloo	In the city of Waterloo, La Porte Rd Revitalization,	7 (01101)200	Federal Aid	\$14,325,555	\$10,118,375	\$6,136,225		\$30,580,155
24517	from E Shaulis Rd N 2.7 miles to US 218 Slip Ramp		Regional	\$4,653,255	\$2,830,500	\$2,711,900		\$10,195,655
	PCC Pavement - Replace, Ped/Bike Grade & Description of the Pave		Swap	\$115,500				\$115,500
PA Note: This is the	overall project. Reference TPMS 48388, 52427, and	 39136 for the individu	-	niects				
DOT Note: RAISE 2	· ·	33100 for the maintai	adi constituction pi	ojecto.				
HBP								
	DD 00 0455 (750) 01 07			44 050 000				44 070 000
38459	BROS-8155(759)8J-07	Authorized	Total	\$1,950,000				\$1,950,000
Waterloo	In the city of Waterloo, On Hammond Ave, Over Sink Creek, from East Orange Rd S 0.15 miles to	6/18/2024	Federal Aid	\$1,000,000				\$1,000,000
24448	structure		Regional					
	Bridge Replacement		Swap					
PL								
16106	RGPL-PA30()PL-07	Authorized	Total	\$298,638	\$303,638	\$308,638	\$308,638	\$1,219,552
MPO 30 / INRCOG	Waterloo MPO Planning: PL For Waterloo MPO		Federal Aid	\$239,000	\$244,000	\$249,000	\$249,000	\$981,000
24039	Transportation Planning		Regional					
	Trans Planning							
			Swap					

Project ID	Project Number	Approval Level		2024	2025	2026	2027	Totals
Sponsor	Location	<b>Letting Date</b>						
STIP ID	Work Codes							
STBG								
37821	STP-U-2312(605)70-07	Authorized	Total	\$2,185,500				\$2,185,500
Elk Run Heights	In the city of Elk Run Heights, On Lafayette Rd &	9/17/2024	Federal Aid	\$1,430,000				\$1,430,000
24121	Gilbertville Rd, from WCL east and southeast 0.65 miles to Amber Ln		Regional	\$1,430,000				\$1,430,000
	Grade and Pave		Swap					
45241	STP-U-2432(614)70-07	Authorized	Total	\$6,095,000				\$6,095,000
Evansdale	In the city of Evansdale, On Lafayette Rd, from	8/20/2024	Federal Aid	\$1,707,000				\$1,707,000
24043	Evans Rd E 1.4 miles to ECL	_	Regional	\$1,707,000				\$1,707,000
	PCC Pavement - Replace, Ped/Bike Paving		Swap					
45240	STP-U-PA30(605)70-07	Authorized	Total	\$625,000				\$625,000
MPO 30 / INRCOG	NE Industrial Access: NEPA & Preliminary Design		Federal Aid	\$480,000				\$480,000
24042	Outside Services Planning		Regional	\$480,000				\$480,000
			Swap					

# RPA 1

Project ID	Project Number	Approval Level		2024	2025	2026	2027	Totals
Sponsor	Location	Letting Date						
STIP ID	Work Codes	_						
НВР								
53349	BROS-C022(98)8J-22	Authorized	Total	\$400,000				\$400,000
Clayton County	On 300TH ST, Over MINERS CREEK, S12 T92 R03	6/18/2024	Federal Aid	\$400,000				\$400,000
24232	Bridge Replacement		Regional					
			Swap					
53184	BROS-C033(157)8J-33	Authorized	Total	\$560,000				\$560,000
Fayette County	On 240TH ST, Over HAUGH CREEK, S8 T94 R10	7/16/2024	Federal Aid	\$460,000				\$460,000
24401	Bridge Replacement		Regional					
			Swap					
38653	BROS-C045(94)8J-45	Authorized	Total	\$445,000				\$445,000
Howard County	On 180th St, Over Bohemian Creek, S3 T97 R11	11/21/2023	Federal Aid	\$445,000				\$445,000
24182	Bridge Replacement		Regional	-				
			Swap					
53182	BRS-4870(601)60-33	Authorized	Total	\$2,050,000				\$2,050,000
Fayette County	In the city of Maynard, On 1ST ST N, Over VOLGA	7/16/2024	Federal Aid	\$1,600,000				\$1,600,000
24399	RIVER, S14 T92 R09		Regional					,,
	Bridge Replacement		Swap	\$400,000				\$400,000
53185	BRS-C033(155)60-33	Authorized	-	\$560,000				\$560,000
Fayette County	On B44, Over SMALL DRY RUN, S9 T95 R10	4/16/2024	Total	\$368,000				\$368,000
24402	Bridge Replacement	4/10/2024	Federal Aid	Ψ300,000				Ψ300,000
24402	Bridge Replacement		Regional	\$92,000				\$92,000
			Swap					
44867	BRS-C045(92)60-45	Authorized	Total	\$2,100,000				\$2,100,000
Howard County	On V58, Over Upper Iowa River, S10 T100 R11	12/19/2023	Federal Aid	\$1,680,000				\$1,680,000
24183	Bridge Replacement		Regional					£420.000
			Swap	\$420,000				\$420,000
32136	BRS-C096(138)60-96	Authorized	Total	\$800,000				\$800,000
Winneshiek County	On W46, Over YELLOW RIVER, S9 T96 R07	4/16/2024	Federal Aid	\$640,000				\$640,000
24217	Bridge Replacement		Regional					
			Swap	\$160,000				\$160,000

Project ID	Project Number	Approval Level		2024	2025	2026	2027	Totals
Sponsor	Location	Letting Date						
STIP ID	Work Codes							
HSIP								
53181	HRRR-C033(149)5R-33	Authorized	Total	\$641,400				\$641,400
Fayette County	B40 From Highway 18 to 267th St. Intersection	1/22/2025	Federal Aid	\$491,400				\$491,400
24396	HMA Paved Shoulder - New		Regional					
			Swap					
DOT Note: Project inc	cludes \$491,000 of HRRR funds.					· ·		
NHPP								
54607	NHSX-003()3H-33	Authorized	Total	\$943,000				\$943,000
Iowa Department of	IA 3: In Oelwein, from NCL to 9th Ave SE		Federal Aid	\$754,400				\$754,400
Transportation	Pavement Rehab		Regional					
24342			Swap					
54606	NHSX-150()3H-33	Authorized	Total	\$3,610,000				\$3,610,000
Iowa Department of	IA 150: West Union to Winneshiek Co		Federal Aid	\$2,888,000				\$2,888,000
Transportation	Pavement Rehab		Regional					
24341			Swap					
STBG						'	'	
20	RGPL-PA01(RTP)ST-00	Authorized	Total	\$50,000	\$52,500	\$55,125	\$57,875	\$215,500
RPA 1	UERPC RPA-1 - TPWP supplemental STBG		Federal Aid	\$40,000	\$42,000	\$44,100	\$46,300	\$172,400
24037	Trans Planning		Regional	\$40,000	\$42,000	\$44,100	\$46,300	\$172,400
			Swap					
54609	STP-056()2C-22	Authorized	Total	\$2,817,000				\$2,817,000
Iowa Department of	IA 56: Fayette Co Line to WCL of Elkader		Federal Aid	\$2,253,600				\$2,253,600
Transportation	Pavement Rehab		Regional					
24344			Swap					
54608	STP-056()2C-33	Authorized	Total	\$3,204,000				\$3,204,000
lowa Department of	IA 56: IA 150 in West Union to Clayton Co Line		Federal Aid	\$2,563,200				\$2,563,200
Transportation	Pavement Rehab		Regional					

Swap

24343

Project ID	Project Number	Approval Level		2024	2025	2026	2027	Totals
Sponsor	Location	Letting Date						
STIP ID	Work Codes							
STBG								
37450	STP-S-C045(90)5E-45	Authorized	Total	\$4,069,000				\$4,069,000
Howard County	On V10, from Hwy 9 North 9.5 Miles to MN Boarder	2/20/2024	Federal Aid	\$2,819,000				\$2,819,000
24181	Pave		Regional	\$2,819,000				\$2,819,000
			Swap					
37438	STP-S-C096(154)5E-96	Authorized	Total	\$1,580,000				\$1,580,000
Winneshiek County	On Co. Rd. W14, from Spillville (B16) 4 miles to Fort	6/18/2024	Federal Aid	\$1,250,000				\$1,250,000
24215	Atkinson (St Hwy 24)		Regional	\$1,250,000				\$1,250,000
	Pavement Rehab		Swap					
38661	STP-S-C096(155)5E-96	Authorized	Total	\$2,170,000				\$2,170,000
Winneshiek County	On Co. Rd. A46 and Co. Rd. W14, from Ridgeway S	6/18/2024	Federal Aid	\$570,000				\$570,000
24214	7.1 miles to Spillville (B16)		Regional	\$570,000				\$570,000
	Pavement Rehab		Swap					

# RPA 2

Project ID	Project Number	Approval Level		2024	2025	2026	2027	Totals
Sponsor	Location	<b>Letting Date</b>						
STIP ID	Work Codes							
Grant								
54921	HDP-1372(623)71-17	Authorized	Total	\$300,000				\$300,000
Clear Lake	In the city of Clear Lake, On 4th Avenue South, from		Federal Aid	\$300,000				\$300,000
24504	1st Ave S. at City Park E to the Trolley Trail crossing 4th Ave. S		Regional					
	Planning Study - Other	-	Swap					
DOT Note: RAIS	E Grant, 2023			<u> </u>				

#### HBP

4465	BROS-C041(136)8J-41	Authorized	Total	\$350,000	\$350,000
Hancock County	On Crane Avenue, Over Buffalo Creek, W1/4 S04 T97	1/17/2024	Federal Aid	\$350,000	\$350,000
24164	R26		Regional		
	Bridge Replacement		Swap		
10477	BROS-C041(137)8J-41	Authorized	Total	\$225,000	\$225,000
Hancock County	On Birch Avenue, Over Lindsey Creek, S30 T97 R26	1/17/2024	Federal Aid	\$225,000	\$225,000
24165	Bridge Replacement		Regional		
			Swap		
52820	BROS-C041(138)8J-41	Authorized	Total	\$250,000	\$250,000
Hancock County	On HILL AVE, Over DD #159, S20 T94 R25	1/17/2024	Federal Aid	\$250,000	\$250,000
24166	Bridge Replacement		Regional		
			Swap		
45178	BROS-C055(200)5F-55	Authorized	Total	\$725,000	\$725,000
Kossuth County	On P30, Over FOUR MILE CREEK, S28 T95 R29	11/21/2023	Federal Aid	\$725,000	\$725,000
24229	Bridge Replacement		Regional		
			Swap		
38583	BROS-C095(86)8J-95	Authorized	Total	\$300,000	\$300,000
Winnebago County	On 200th Avenue, Over DRAINAGE DITCH, from		Federal Aid	\$300,000	\$300,000
24257	490th Street N 0.5 miles to existing structure S16 T100 R23		Regional		
	RCB Culvert Replacement - Single Box		Swap		

Project ID	Project Number	Approval Level		2024	2025	2026	2027	Totals
Sponsor	Location	Letting Date						
STIP ID	Work Codes							
НВР			·				<u>'</u>	
52846	BROS-C095(87)8J-95	Authorized	Total	\$250,000				\$250,000
Winnebago County	On 460TH ST, Over DRAINAGE DITCH, from 160th	3/19/2024	Federal Aid	\$250,000				\$250,000
24258	Ave W 0.3 miles to Existing Structure S3 T99 R24		Regional					
	RCB Culvert Replacement - Single Box		Swap					
37666	BROS-C098(85)5F-98	Authorized	Total	\$600,000				\$600,000
Worth County	On S18, Over STREAM, S3 T98 R22	8/20/2024	Federal Aid	\$600,000				\$600,000
24201	Bridge Replacement		Regional					
			Swap					
24976	BRS-C055(199)60-55	Authorized	Total	\$675,000				\$675,000
Kossuth County	P64: W. Line of 33 Buffalo Twp. over Lidner Creek	11/21/2023	Federal Aid	\$540,000				\$540,000
24228	Bridge Replacement		Regional					
			Swap	\$135,000				\$135,000
HSIP								
54718	HSIPX-003()3L-35	Authorized	Total	\$6,020,000				\$6,020,000
Iowa Department of	IA 3: I-35 to 0.15 mi W of WCL Hampton		Federal Aid	\$5,418,000				\$5,418,000
Transportation	Pavement Rehab, Paved Shoulder Strengthening		Regional					
24384			Swap					
DOT Note: Project inc	cludes 3R and HSIP funds	1		'	'	'	'	
NHPP								
45339	NHSX-065()3H-17	Authorized	Total	\$22,116,000				\$22,116,000
lowa Department of	US 65: 0.1 mi S of 27th St SW to 6th St S in Mason		Federal Aid	\$17,492,800				\$17,492,800
Transportation	City		Regional	\$1,000,000				\$1,000,000
24518	Grade and Pave, Traffic Signals, Right of Way		Swap					

Project ID	Project Number	Approval Level	2024	2025	2026	2027	Totals
Sponsor	Location	<b>Letting Date</b>					
STIP ID	Work Codes						

# STBG

39237	BRF-003()38-35	Authorized	Total	\$620,000		\$620,000
Iowa Department of	IA 3: Squaw Creek 0.6 mi E of US 65 in Hampton		Federal Aid	\$496,000		\$496,000
Transportation	Bridge Deck Overlay		Regional			
24374			Swap			
45367	BRF-014()38-34	Authorized	Total	\$1,676,000		\$1,676,000
Iowa Department of	IA 14: Flood Creek 3.6 mi S of Co Rd B45		Federal Aid	\$1,340,800		\$1,340,800
Transportation	Bridge Replacement, Right of Way		Regional			
24295			Swap			
			-			
39066	STP-S-C035(121)5E-35	Authorized	Total	\$2,200,000		\$2,200,000
Franklin County	On C13 (250th Street), from S25 (Heather Avenue)	3/19/2024	Federal Aid	\$500,000		\$500,000
24179	E 8 miles to S43 (Olive Avenue)	_	Regional	\$500,000		\$500,000
	HMA Resurfacing with Milling					
			Swap			

## TAP

48646	TAP-R-4135(605)8T-95	Authorized	Total	\$108,669	\$108,669
Lake Mills	In the city of Lake Mills, trail along Main St E, from	8/20/2024	Federal Aid	\$87,000	\$87,000
24131	existing trail west to east side of Dollar General	_	Regional	\$87,000	\$87,000
	Ped/Bike Grade & Drave				
	· ·		Swap		
52742	TAP-R-C017(118)8T-17	Authorized	Total	\$335,150	\$335,150
Cerro Gordo County	On Prairie Land Trail, from Grouse sw 1 Miles to	4/16/2024	Federal Aid	\$235,000	\$235,000
Conservation Board	Finch		Regional	\$235,000	\$235,000
24130	Ped/Bike Grading		Regional		
			Swap		

Project ID	Project Number	Approval Level		2024	2025	2026	2027	Totals
Sponsor	Location	<b>Letting Date</b>						
STIP ID	Work Codes							
TAP								
52743	TAP-U-1242(620)8I-34	Authorized	Total	\$335,000				\$335,000
Charles City	In the city of Charles City, On Charley Western Trail,	6/18/2024	Federal Aid	\$228,000				\$228,000
24071	trail from F Street W along 11th Ave to North Grand Ave.		Regional	\$228,000				\$228,000
	Ped/Bike Grade & amp; Pave		Swap					

# RPA 3

DOT Note: Project might be funded with ER. AC this project.

Project ID	Project Number	Approval Level		2024	2025	2026	2027	Totals
Sponsor	Location	Letting Date						
STIP ID	Work Codes	_						
HSIP		1		1	'	'		
38876	HRRR-C072(80)5R-72	Authorized	Total	\$6,458,000				\$6,458,000
Osceola County	L32:HWY9-MNLINE; L40:NW Blvd-A30; A22:SIBLEY-	11/21/2023	Federal Aid	\$2,717,000				\$2,717,000
24154	HWY59; A34:ASHTON-HWY59		Regional	\$1,419,000				\$1,419,000
	Pavement Rehab, Granular Shoulders		Swap					
DOT Note: Project incl	ludes \$1,298,000 of HRRR funds.				'			
NHPP								
54597	NHSX-018()3H-84	Authorized	Total	\$732,000				\$732,000
Iowa Department of	US 18: ECL Rock Valley to Hull		Federal Aid	\$585,600				\$585,600
Transportation	Patching		Regional					
24336			Swap					
54612	NHSX-060()3H-84	Authorized	Total	\$221,000				\$221,000
Iowa Department of Transportation	IA 60: 0.8 mi S of Co Rd B46 to 0.4 mi N of Co Rd B46 (NB)		Federal Aid	\$176,800				\$176,800
24345	Pavement Rehab		Regional					
			Swap					
RTP								
52791	NRT-C030(68)9G-30	Authorized	Total	\$680,220				\$680,220
Dickinson County	Extension of Spine Trail, S along 225th Ave., W	10/15/2024	Federal Aid	\$285,690				\$285,690
Board of Supervisors 24128	through Pioneer Park, S along U.S. Hwy 71 to 240th St.		Regional					
24128	Ped/Bike Grade & Pave		Swap					
STBG				'	'		'	
52505	BRF-018()38-21	Authorized	Total	\$3,426,000				\$3,426,000
Iowa Department of	US 18: Stony Creek 5.3 mi W of W Jct US 71		Federal Aid	\$2,740,800				\$2,740,800
Transportation	Bridge New, Right of Way		Regional					
24559			Swap					

Project ID	Project Number	Approval Level	2024	2025	2026	2027	Totals
Sponsor	Location	<b>Letting Date</b>					
STIP ID	Work Codes						

## STBG

141	RGPL-PA03()ST-00	Authorized	Total	\$47,500	\$47,500	\$47,500	\$47,500	\$190,000		
RPA 3	NWIPDC - RPA 3: RPA 3 FHWA PLANNING		Federal Aid	\$38,000	\$38,000	\$38,000	\$38,000	\$152,000		
24013	Trans Planning		Regional	\$38,000	\$38,000	\$38,000	\$38,000	\$152,000		
			Swap							
54599	STP-004()2C-74	Authorized	Total	\$4,700,000				\$4,700,000		
Iowa Department of	IA 4: Co Rd B63 in Mallard to 14th St in Emmetsburg		Federal Aid	\$3,760,000				\$3,760,000		
Transportation	Pavement Rehab		Regional							
24337			Swap							
54600	STP-010()2C-71	Authorized	Total	\$322,000				\$322,000		
Iowa Department of	IA 10: In Paulina, from the WCL to the ECL		Federal Aid	\$257,600				\$257,600		
Transportation	Pavement Rehab		Regional							
24338			Swap							
44830	STP-S-C030(69)5E-30	Authorized	Total	\$1,500,000				\$1,500,000		
Dickinson County	On M-27, from North of Highway #9 N	3/19/2024	Federal Aid	\$900,000				\$900,000		
24187	approximately 1.4 miles to Old RR in Lake Park		Regional	\$900,000				\$900,000		
	Pavement Rehab/Widen		Swap							
39074	STP-S-C071(89)5E-71	Authorized	Total	\$3,010,000				\$3,010,000		
Obrien County	On M-12 Vine Ave., from 320th Street S Approx. 6.9	1/17/2024	Federal Aid	\$1,008,000				\$1,008,000		
24213	miles to 390th Street  Pavement Rehab	_		_	Regional	\$1,008,000				\$1,008,000
			Swap							

Project ID	Project Number	Approval Level		2024	2025	2026	2027	Totals
Sponsor	Location	<b>Letting Date</b>						
STIP ID	Work Codes							
TAP								
39446	TAP-R-C021(155)8T-21	Authorized	Total	\$1,187,707				\$1,187,707
Clay County Board	Trail construction from existing trail at 300th St., E to	4/16/2024	Federal Aid	\$950,028				\$950,028
of Supervisors	US 71, N along US 71 ROW to 270th St.		Regional	\$950,028				\$950,028
24024	Ped/Bike Grade & Drave		Swap					

Project ID	Project Number	Approval Level		2024	2025	2026	2027	Totals
Sponsor	Location	<b>Letting Date</b>						
STIP ID	Work Codes							
CRP				·		·		
55145	NHSX-059-6(046)3H-47	Authorized	Total	\$614,000				\$614,000
Iowa Department of Transportation	Susan Lawrence Dr to Father Dailey Dr in Ida Grove		Federal Aid	\$491,200				\$491,200
24548	Pavement Planing		Regional					
	-		Swap					
55146	STP-141-2(069)2C-67	Authorized	Total	\$519,000				\$519,000
Iowa Department of	ECL Ute to Crawford Co Line	_	Federal Aid	\$415,200				\$415,200
Transportation 24549	Pavement Planing		Regional					
24549		Swa	Swap					
НВР					·	·		
47169	BROS-C018(93)5F-18	Authorized	Total	\$900,000				\$900,000
Cherokee County	On 590th Street, over Maple River, S32 T91 R39	2/20/2024	Federal Aid	\$900,000				\$900,000
24238	Bridge Replacement		Regional					
			Swap					
NHPP		·						
39379	IMX-029()02-97	Authorized	Total	\$13,766,000	\$238,000			\$14,004,000
Iowa Department of	I 29: IA 141 Interchange		Federal Aid	\$12,389,400	\$214,200			\$12,603,600
Transportation	Grade and Pave, Bridge Replacement, Lighting		Regional					
24390			Swap					
STBG								
218	RGPL-PA04(RTP)ST-00	Authorized	Total	\$56,000	\$56,000	\$56,000	\$56,000	\$224,000
RPA 4	SIMPCO - RPA 4: RPA 4 FHWA PLANNING		Federal Aid	\$46,800	\$46,800	\$46,800	\$46,800	\$187,200
24025	Trans Planning		Regional	\$46,800	\$46,800	\$46,800	\$46,800	\$187,200
			Swap					

Project ID	Project Number	Approval Level		2024	2025	2026	2027	Totals
Sponsor	Location	<b>Letting Date</b>						
STIP ID	Work Codes							
STBG								
54601	STP-143()2C-18	Authorized	Total	\$144,000				\$144,000
Iowa Department of	IA 143: E Section St to E Railroad St in Marcus		Federal Aid	\$115,200				\$115,200
Transportation	Pavement Rehab		Regional					
24339	Keulonai							
TAP				<u> </u>			·	
38952	TAP-R-4762(602)8T-18	Authorized	Total	\$412,375				\$412,375
Marcus	In the city of Marcus, PCC trail from City Park to	12/19/2023	Federal Aid	\$329,900				\$329,900
24117	Holmes St & cemetery along Fenton St, Locust St, Elm St, Highland		Regional	\$329,900				\$329,900
	Ped/Bike Grade & amp; Pave		Swap					
PA Note: Amendment	approved by Policy Board 9/28/2023	·				'		

Project ID	Project Number	Approval Level		2024	2025	2026	2027	Totals
Sponsor	Location	<b>Letting Date</b>						
STIP ID	Work Codes							
HBP								
47216	BROS-C013(106)5F-13	Authorized	Total	\$1,200,000				\$1,200,000
Calhoun County	On Valley Ave, Over West Cedar Creek, S17 T87 N	2/20/2024	Federal Aid	\$1,199,000				\$1,199,000
24169	R31 W		Regional					
	RCB Culvert Replacement - Twin Box		Swap					
38809	BROS-C040(112)5F-40	Authorized	Total	\$400,000				\$400,000
Hamilton County	On 250th St., Over Branch of South Skunk River	11/21/2023	Federal Aid	\$400,000				\$400,000
24155	(D.D. #4: Castner-Williams-Askland), in NW S23 T88N R24W		Regional					
	Bridge Replacement		Swap					
29480	BROS-C076(70)8J-76	Authorized	Total	\$988,000				\$988,000
Pocahontas County	On 160th St (Cal) / 640th St (Poc) Over South Br	11/21/2023	Federal Aid	\$950,000				\$950,000
24473	Lizard, S3 T89 R31 (Cal) / S34 T90 R31 (Poc)		Regional					,
	Bridge Replacement		Swap					
53037	BROS-C076(75)8J-76	Authorized	Total	\$483,000				\$483,000
Pocahontas County	On 210TH AVE, Over LIZARD CK DD #53, S23 T92	6/18/2024	-	\$480,000				\$480,000
24505	R33	0/10/2024	Federal Aid	\$480,000				\$460,000
24303	RCB Culvert Replacement - Twin Box		Regional					
			Swap					
52429	BROS-C076(76)8J-76	Authorized	Total	\$598,000				\$598,000
Pocahontas County	On 500TH ST, Over LIZARD CREEK, S25 T92 R33	6/18/2024	Federal Aid	\$595,000				\$595,000
24506	RCB Culvert Replacement - Twin Box		Regional					
			Swap					
HSIP		·			'	'	'	
54654	HSIPX-020()3L-94	Authorized	Total	\$600,000				\$600,000
Iowa Department of	US 20: Poplar Ave Intersection		Federal Aid	\$540,000				\$540,000
Transportation	Grade and Pave		Regional					
24373			Swap					

Project ID	Project Number	Approval Level		2024	2025	2026	2027	Totals
Sponsor	Location	Letting Date						
STIP ID	Work Codes	rk Codes						
STBG								
45356	BRF-003()38-76	Authorized	Total	\$1,208,000				\$1,208,000
Iowa Department of	IA 3: Big Cedar Creek 6.3 mi W of IA 4		Federal Aid	\$966,400				\$966,400
Transportation	Culvert Replacement, Right of Way		Regional					
24294			Swap					
54848	STP-015-6(6)2C-76	Authorized	Total	\$3,600,000				\$3,600,000
Iowa Department of	IA 15 from IA 3 to Rolfe		Federal Aid	\$2,880,000				\$2,880,000
Transportation	HMA Pavement - Miscellaneous		Regional					
24482			Swap					
38561	STP-S-C046(85)5E-46	Authorized	Total	\$2,000,000				\$2,000,000
Humboldt County	On P 66, from US Hwy 3 5.5 miles to C26	3/19/2024	Federal Aid	\$1,000,000				\$1,000,000
24167	Pavement Rehab		Regional	\$1,000,000				\$1,000,000
			Swap					
37777	STP-S-C076(74)5E-76	Authorized	Total	\$2,277,044				\$2,277,044
Pocahontas County	On C-49 (570th Street), from 100th Avenue E 12	11/21/2023	Federal Aid	\$1,500,000				\$1,500,000
24192	miles to Hwy 4 (220th Avenue)		Regional	\$1,500,000				\$1,500,000
	Pavement Rehab		Swap					
TAP				'				
48685	TAP-U-2690(638)8I-94	Authorized	Total	\$680,000				\$680,000
Fort Dodge	In the city of Fort Dodge, On N 22nd St from approx.	8/20/2024	Federal Aid	\$500,000				\$500,000
24135	700 LF north of 16th Ave N to 25th Ave N		Regional	\$500,000				\$500,000
	d/Bike Structures		Swap					
38367	TAP-U-3595(609)8I-46	Authorized	Total	\$1,370,227				\$1,370,227
Humboldt	In the city of Humboldt, On trail from east of eagle	-	Federal Aid	\$954,181				\$954,181
24091	ridge drive east and trail extension in park		Regional	\$954,181				\$954,181
	Ped/Bike Structures		Swan					

Swap

Project ID	Project Number	Approval Level		2024	2025	2026	2027	Totals
Sponsor	Location	<b>Letting Date</b>						
STIP ID	Work Codes							
НВР								
39071	BROS-C086(108)8J-86	Authorized	Total	\$525,000				\$525,000
Tama County	On P Avenue, Over BRANCH COON CREEK, S15	3/19/2024	Federal Aid	\$525,000				\$525,000
24148	T85N R14W		Regional					
	RCB Culvert Replacement - Twin Box		Swap					
39068	BROS-C086(109)8J-86	Authorized	Total	\$400,000				\$400,000
Tama County	On E Avenue, Over BRANCH WOLF CREEK, S26	5/21/2024	Federal Aid	\$400,000				\$400,000
24149	T86N R16W	_	Regional					
	RCB Culvert Replacement - Single Box		Swap					
39069	BROS-C086(110)8J-86	Authorized	Total	\$475,000				\$475,000
Tama County	On F Avenue, Over BRANCH WOLF CREEK, S25	5/21/2024	Federal Aid	\$475,000				\$475,000
24150	T86N R16W	_	Regional					
	RCB Culvert Replacement - Single Box		Swap					
39072	BROS-C086(111)8J-86	Authorized	Total	\$375,000				\$375,000
Tama County	On 220th Street, Over SIMPSON CREEK, S6 T84N	3/19/2024	Federal Aid	\$375,000				\$375,000
24151	R13	_	Regional					
	RCB Culvert Replacement - Twin Box		Swap					
50977	BRS-5832(601)60-42	Authorized	Total	\$850,000				\$850,000
Hardin County	In the city of Owasa, On ELM ST, Over BEAVER	1/17/2024	Federal Aid	\$680,000				\$680,000
24186	CREEK, S17 T88 R20	_	Regional					
	Bridge Replacement-CCS		Swap	\$170,000				\$170,000
29486	BRS-C079(66)60-79	Authorized	Total	\$525,000				\$525,000
Poweshiek County	On F29, Over Drainage, S23 T80 R13	12/19/2023	Federal Aid	\$420,000				\$420,000
24270	RCB Culvert Replacement - Single Box		Regional					
	Canada Can		Swap	\$105,000				\$105,000

Project ID	Project Number	Approval Level		2024	2025	2026	2027	Totals
Sponsor	Location	Letting Date						
STIP ID	Work Codes							
HSIP								
54633	HSIP-063()3L-86	Authorized	Total	\$956,000				\$956,000
Iowa Department of Transportation	US 63: N of the Iowa River in Tama to the NCL of Toledo		Federal Aid	\$764,800				\$764,800
24357	Pavement Rehab		Regional					
24337	r avement iterials		Swap					
DOT Note: Project in	cludes 3R and HSIP funds					·		
54551	HSIPX-146()3L-79	Authorized	Total	\$205,000				\$205,000
Iowa Department of	IA 146: Co Rd F62 Intersection near Searsboro		Federal Aid	\$184,500				\$184,500
Transportation	Grade and Pave, Right of Way		Regional					
24306			Swap					
NHPP				'	'	'		
54634	NHSX-030()3H-64	Authorized	Total	\$3,769,000				\$3,769,000
Iowa Department of Transportation	US 30: E of Durham Ave in State Center east 6.5 miles (EB)		Federal Aid	\$3,015,200				\$3,015,200
24358	Pavement Rehab	_	Regional					
24000	T dvenient rends		Swap					
45341	NHSX-063()3H-79	Authorized	Total	\$36,349,000	\$358,000			\$36,707,000
Iowa Department of	US 63: W Jct US 6 to SCL Tama		Federal Aid	\$29,079,200	\$286,400			\$29,365,600
	Pavement Rehab, Erosion Control, Right of Way		Regional					
24301			Swap					

Project ID	Project Number	Approval Level		2024	2025	2026	2027	Totals	
Sponsor	Location	<b>Letting Date</b>							
STIP ID	Work Codes								
HBP									
51018	BHS-C007(170)63-07	Authorized	Total	\$750,000				\$750,000	
Black Hawk County	On Cedar Wapsi Road (C57), Over CRANE CREEK,	12/19/2023	Federal Aid	\$600,000				\$600,000	
24231	S15 T90 R12		Regional						
	Reconstruction - Bridge Deck Replacement		Swap	\$150,000				\$150,000	
36218	BROS-C009(94)8J-09	Authorized	Total	\$900,000				\$900,000	
Bremer County	On 270th Street, Over Crane Creek, S28 T91N	12/19/2023	Federal Aid	\$900,000				\$900,000	
24206	R12W Bridge Replacement		Regional						
	впаде керіасетіеті		Swap						
44927	BROS-C019(111)5F-19	Authorized	Total	\$2,135,000				\$2,135,000	
Chickasaw County	On 310th Street, over East Fork Wapsipinicon River,	2/20/2024	Federal Aid	\$2,135,000				\$2,135,000	
Z4ZZ4	S34, T94, R12		Regional						
	Bridge Replacement	ы муст серідовінені		Swap					
37697	BROS-C038(134)8J-38	Authorized	Total	\$796,000				\$796,000	
Grundy County	On 120TH ST, Over MIDDLE FORK BEAVER	6/18/2024	Federal Aid	\$796,000				\$796,000	
24225	CREEK, S18 T89 R18		Regional						
	Bridge Replacement		Swap						
38994	BRS-C009(93)60-09	Authorized	Total	\$1,600,000				\$1,600,000	
Bremer County	On C50, Over CRANE CREEK, S21 T91N R12W	12/19/2023	Federal Aid	\$1,280,000				\$1,280,000	
24207	Bridge Replacement		Regional						
			Swap	\$320,000				\$320,000	
HSIP		I							
54556	HSIP-003()3L-09	Authorized	Total	\$2,421,200				\$2,421,200	
Iowa Department of	IA 3: 0.1 mi E of Cedar River Parkway to US 63		Federal Aid	\$1,936,800				\$1,936,800	
Transportation Pa	Pavement Rehab, PCC Paved Shoulder - Repair	-	Regional						
24313			Swap						

Project ID	Project Number	Approval Level		2024	2025	2026	2027	Totals
Sponsor	Location	<b>Letting Date</b>						
STIP ID	Work Codes							
NHPP								
54647	NHSX-020()3H-10	Authorized	Total	\$3,699,000				\$3,699,000
Iowa Department of	US 20: IA 187 to IA 38		Federal Aid	\$2,959,200				\$2,959,200
Transportation	Pavement Rehab		Regional					
24368			Swap					
54646	NHSX-063()3H-09	Authorized	Total	\$3,627,000				\$3,627,000
Iowa Department of	US 63: 0.55 mi S of Co Rd C33 to 2 mi S of		Federal Aid	\$2,901,600				\$2,901,600
Transportation	Chickasaw Co Line (SB)	_	Regional					
24367	Pavement Rehab		Swap					
52489	NHSX-218()3H-07	Authorized	Total	\$18,340,000	\$26,205,000	\$436,000		\$44,981,000
Iowa Department of	US 218: Cedar River in Janesville to IA 116 in		Federal Aid	\$14,672,000	\$20,964,000	\$348,800		\$35,984,800
Transportation	Waverly	_	Regional					
24394	Grade and Pave, Bridge New, Grading		Swap					
STBG			-					
39177	BRF-003()38-09	Authorized	Total	\$10,091,900				\$10,091,900
Iowa Department of	IA 3: Cedar River 3.7 mi E of US 218 in Waverly	Addionacd	Federal Aid	\$8,073,500				\$8,073,500
Transportation	Bridge Replacement, Right of Way	-		- 40,010,000				40,010,000
24296	Shage Replacement, Right of Way		Regional					
45357	BRF-018()38-19	Authorized	Swap Total	\$1,493,000				\$1,493,000
lowa Department of	US 18: Winters Lake Overflow 2.9 mi E of Co Rd	Authorizeu		\$1,493,000				\$1,493,000
Transportation	T76		Federal Aid	Ψ1,154,400				Ψ1,134,400
24335	Bridge Replacement		Regional					
			Swap					
1403	RGPLPA07(RTP)ST-00	Authorized	Total	\$50,000	\$50,000	\$50,000	\$50,000	\$200,000
RPA 7	RPA 7 General Transportation Planning	_	Federal Aid	\$40,000	\$40,000	\$40,000	\$40,000	\$160,000
24005	Trans Planning		Regional	\$40,000	\$40,000	\$40,000	\$40,000	\$160,000
			Swap					

Project ID	Project Number	Approval Level		2024	2025	2026	2027	Totals
Sponsor	Location	Letting Date						
STIP ID	Work Codes							
STBG								
54620	STP-057()2C-12	Authorized	Total	\$1,090,466				\$1,090,466
Iowa Department of	IA 57: In Aplington, from 13th St to 4th St, 3R Project		Federal Aid	\$872,373				\$872,373
Transportation	Pavement Rehab		Regional					
24348			Swap					
36494	STP-S-C019(113)5E-19	Authorized	Total	\$4,602,424				\$4,602,424
Chickasaw County	On V18, from U.S. Hwy. 18 North approximately 8.6	1/17/2024	Federal Aid	\$1,147,000				\$1,147,000
miles to the So Vista	miles to the South Corporate Limits of the City of Alta Vista		Regional	\$1,147,000		\$1,147,000		
	PCC Overlay		Swap					
TAP				·			·	
49792	TAP-R-C010(117)8T-10	Authorized	Total	\$280,000				\$280,000
Buchanan County	Taylors Ford Trail Bridge Rehab, Over	9/17/2024	Federal Aid	\$184,000				\$184,000
24262	WAPSIPINICON RIVER, S32 T88 R08		Regional	\$184,000				\$184,000
			Swap					
52721	TAP-R-C010(118)8T-10	Authorized	Total	\$547,674				\$547,674
Buchanan County	On Fontana Park Trail, from lake trail E to Fontana 4/16	4/16/2024	Federal Aid	\$145,133				\$145,133
Conservation Board			Regional	\$145,133				\$145,133
24067	Ped/Bike Grade & Pave		Swap					

Project ID	Project Number	Approval Level	2024	2025	2026	2027	Totals
Sponsor	Location	Letting Date					
STIP ID	Work Codes						

#### Earmark

35633	HDP-1415(634)71-23	Authorized	Total	\$17,550,000	\$22,750,000		\$40,300,000
Clinton	In the city of Clinton, On Manufacturing Drive and		Federal Aid	\$7,400,000	\$7,600,000		\$15,000,000
24108	Bluff Boulevard from US Highway 30 to 7th Avenue North		Regional	\$3,025,000			\$7,400,000
	Grade and Pave, PCC Pavement - Replace, Engineering - Design, Right of Way, Environmental Assessment, Outside Services Engineering		Swap	\$3,025,000	\$4,375,000		\$7,400,000

DOT Note: This includes all work to be done under HDP-1415(634)--71-23, HDP-1415(637)--71-23, and HDP-1415(638)--71-23. HDP-1415(637)--71-23 is on Manufacturing Drive from US 30 NE 1.6 miles to College Ave. Has funding limits of DEMO- \$7,400,000 and STBG- \$1,600,000. HDP-1415(638)--71-23 is on Manufacturing Drive from College Ave NE 2.2 miles to 7th Ave North. Has funding limits of DEMO- \$7,600,000; STBG- \$3,400,000; TSIP- \$500,000.

#### HBP

53246	BHS-C023(134)63-23	Authorized	Total	\$350,000	\$350,000
Clinton County	On Z 50, Over ELK RIVER, S15 T83 R06E	1/17/2024	Federal Aid	\$280,000	\$280,000
24171	Bridge Deck Overlay		Regional		
			Swap	\$70,000	\$70,000
53032	BROS-C028(104)5F-28	Authorized	Total	\$500,000	\$500,000
Delaware County	On X 21, Over SMALL STREAM, from 240th St S 0.6	9/17/2024	Federal Aid	\$500,000	\$500,000
24283	miles to Bridge S15 T88 R05		Regional		
	Bridge Replacement		Swap		
37304	BROS-C031(118)5F-31	Authorized	Total	\$400,000	\$400,000
Dubuque County	On Graf Road, in NE S20 T89N R1E	2/20/2024	Federal Aid	\$400,000	\$400,000
24190	Bridge Replacement		Regional		
			Swap		
51004	BROS-C031(119)5F-31	Authorized	Total	\$600,000	\$600,000
Dubuque County	On BENNETTVILLE RD, Over BUNCOMBE CREEK,	7/16/2024	Federal Aid	\$600,000	\$600,000
24191	S21 T87 R02E		Regional		
	Bridge Replacement		Swap		
45062	BROS-C049(90)8J-49	Authorized	Total	\$650,000	\$650,000
Jackson County	On 184TH AVE, Over Prairie Creek, S36 T84 R02E	3/19/2024	Federal Aid	\$650,000	\$650,000
24230	Bridge Replacement		Regional		
			Swap		

Project ID	Project Number	Approval Level		2024	2025	2026	2027	Totals
Sponsor	Location	Letting Date						
STIP ID	Work Codes							
HSIP					·			
54574	HSIPX-020()3L-28	Authorized	Total	\$3,099,000				\$3,099,000
Iowa Department of Transportation	US 20: 0.5 mi E of IA 38 to 0.2 mi W of Old Castle Rd		Federal Aid	\$2,789,100				\$2,789,100
24330	Pavement Widening		Regional Swap				-	
54555	HSIPX-020-9(275)3L-31	Authorized	Total	\$393,896				\$393,896
Iowa Department of Transportation	US 20: Wuchter Rd Intersection E of Dyersville (WB)		Federal Aid	\$354,506				\$354,506
24311	Grade and Pave, Right of Way		Regional Swap					
NHPP				,	'	'		
45273	NHSX-013()3H-28	Authorized	Total	\$31,882,932				\$31,882,932
Iowa Department of Transportation	IA 13: Honey Creek 0.2 mi N of Co Rd D13 to S Jct IA 3		Federal Aid	\$25,506,346				\$25,506,346
24310	Grade and Pave, Right of Way		Regional Swap					
54626	NHSX-067()3H-23	Authorized	Total	\$2,612,000				\$2,612,000
Iowa Department of	US 67: SCL Folllets to SCL Camanche		Federal Aid	\$2,089,600				\$2,089,600
Transportation	Pavement Rehab		Regional					
24351			Swap					
54627	NHSX-067()3H-23	Authorized	Total	\$1,513,000				\$1,513,000
Iowa Department of	US 67: Washington Blvd in Camanche to W Jct US		Federal Aid	\$1,210,400				\$1,210,400
Transportation 24352	Pavement Rehab		Regional					
24352	Pavement Renau		Swan					

Swap

Project ID	Project Number	Approval Level		2024	2025	2026	2027	Totals
Sponsor	Location	Letting Date						
STIP ID	Work Codes							
STBG								
52525	BRF-030()38-23	Authorized	Total	\$3,178,223				\$3,178,223
Iowa Department of Transportation	US 30: Calamus Drainage Ditch 1.5 mi W of Co Rd Y44		Federal Aid	\$2,542,578				\$2,542,578
24304	Bridge Replacement-PPCB, Right of Way		Regional Swap					
39204	BRF-030-9()38-23	Authorized	Total	\$10,868,417				\$10,868,417
Iowa Department of	US 30: Wapsipinicon River 1.5 mi E of Co Rd Y4E		Federal Aid	\$8,694,734				\$8,694,734
Transportation	Bridge Replacement-PPCB, Right of Way		Regional					
24300			Swap					
55891	BRF-030-9()38-23	Authorized	Total	\$4,017,774				\$4,017,774
Iowa Department of Transportation	US 30: E Channel Wapsipinicon River 2.3 mi E of Co Rd Y4E		Federal Aid	\$3,214,219				\$3,214,219
·	Bridge Replacement-PPCB		Regional					
			Swap					
DOT Note: STIP # is	missing but it was 24539							
48426	BRF-136()38-23	Authorized	Total	\$2,545,797				\$2,545,797
Iowa Department of	IA 136: Elwood Creek 3.1 mi W of US 61		Federal Aid	\$2,036,638				\$2,036,638
Transportation 24545	Bridge Replacement-CCS, Right of Way		Regional					
24545			Swap					
48615	BRF-136-1()38-23	Authorized	Total	\$1,732,318				\$1,732,318
Iowa Department of	IA 136: Branch Elwood Creek 1.9 mi N of US 61		Federal Aid	\$1,385,854				\$1,385,854
Transportation	RCB Culvert Replacement - Twin Box, Right of Way		Regional					
24540			Swap					
48635	BRF-136-1()38-23	Authorized	Total	\$1,188,310				\$1,188,310
Iowa Department of	IA 136: Branch Elwood Creek 4.0 mi N of US 61		Federal Aid	\$950,648				\$950,648
Transportation	RCB Culvert New - Twin Box, Right of Way		Regional					
24541			Swap					

Project ID	Project Number	Approval Level	2024	2025	2026	2027	Totals
Sponsor	Location	<b>Letting Date</b>					
STIP ID	Work Codes						

#### STBG

48412	BRF-136-1()38-23	Authorized	Total	\$1,510,791				\$1,510,791
Iowa Department of	IA 136: Ditch 8.6 mi N of US 61		Federal Aid	\$1,208,633				\$1,208,633
Transportation	RCB Culvert Replacement - Twin Box, Right of Way		Regional					
24542			Swap					
48429	BRF-136-1()38-23	Authorized	Total	\$2,037,381				\$2,037,381
Iowa Department of	IA 136: Branch Elwood Creek 1.2 mi N of US 61		Federal Aid	\$1,629,905				\$1,629,905
Transportation	Bridge New, Right of Way		Regional					
24544			Swap					
478	RGPL-PA08(RTP)ST-00	Authorized	Total	\$86,969	\$86,969	\$86,969	\$86,969	\$347,876
RPA 8	On ECIA Transportation Planning		Federal Aid	\$69,575	\$69,575	\$69,575	\$69,575	\$278,300
24007	Trans Planning		Regional	\$69,575	\$69,575	\$69,575		\$208,725
			Swap					
54628	STP-038()2C-28	Authorized	Total	\$735,000				\$735,000
Iowa Department of	IA 38: S of Hopkinton to N of Hopkinton		Federal Aid	\$588,000				\$588,000
Transportation	Pavement Rehab		Regional					
24353			Swap					
54629	STP-038()2C-28	Authorized	Total	\$360,000				\$360,000
Iowa Department of	IA 38: ECL to NCL in City of Delhi		Federal Aid	\$288,000				\$288,000
Transportation	Pavement Rehab		Regional					
24354			Swap					
45816	STP-S-C023(135)5E-23	Authorized	Total	\$1,990,000				\$1,990,000
Clinton County	On F 12, from Z-24 E 5 miles to Z-36	2/20/2024	Federal Aid	\$1,185,000				\$1,185,000
24170	HMA Resurfacing/Cold-in-Place Recycling		Regional	\$1,185,000				\$1,185,000
			Swap	\$240,000				\$240,000
49727	STP-U-PA08()70-49	Authorized	Total	\$12,500				\$12,500
RPA 8	On Platt St, from US 61 E 1.7 miles to HYW 64		Federal Aid	\$10,000				\$10,000
24060	Trans Planning		Regional	\$10,000				\$10,000
			Swap					

Project ID	Project Number	Approval Level		2024	2025	2026	2027	Totals
Sponsor	Location	Letting Date						
STIP ID	Work Codes							
Earmark								
52851	HDP-5330(632)71-70	Authorized	Total	\$2,002,000				\$2,002,000
Muscatine	In the city of Muscatine, On ISETT AVE, from E 5th		Federal Aid	\$2,002,000				\$2,002,000
24531	St N 1.7 miles to Hwy 61	_	Regional					
			Swap					
НВР				·			·	
36077	BROS-C070(71)8J-70	Authorized	Total	\$844,758				\$844,758
Muscatine County	On TROLLEY AVENUE, Near SE Corner NE-NE,	7/16/2024	Federal Aid	\$844,758				\$844,758
24161	S27 T77 R1W	_	Regional					
	Bridge Replacement	Authorized	Swap					
35837	BRS-C082(65)60-82	Authorized	Total	\$3,500,000				\$3,500,000
Scott County	On Y68, Over WAPSI RIVER OVERFLOW, S31	1/17/2024	Federal Aid	\$2,700,000				\$2,700,000
24491	T81N RE4	_	Regional					
	Bridge Replacement		Swap	\$300,000				\$300,000
NHPP		'		'			'	
54636	NHSX-067()3H-82	Authorized	Total	\$1,544,761				\$1,544,761
Iowa Department of	US 67: S of the Wapsipinicon River to SCL Follets		Federal Aid	\$1,235,809				\$1,235,809
Transportation	Pavement Rehab		Regional					
24360			Swap					
TAP			-					
39494	TAP-R-4497(602)8T-82	Authorized	Total	\$480,000				\$480,000
Long Grove	In the city of Long Grove, Trail Project. On 1st St,	9/19/2023	Federal Aid	\$384,000				\$384,000
24012	from E Grove Rd N 0.60 Miles to Long Grove		Regional	\$384,000				\$384,000
	Corporate Limits Ped/Bike Grade & Description of the Corporate Limits	-	Swap					

Project ID	Project Number	Approval Level		2024	2025	2026	2027	Totals
Sponsor	Location	<b>Letting Date</b>						
STIP ID	Work Codes							
HBP								
52472	BRM-8222(602)8N-92	Authorized	Total	\$1,000,000				\$1,000,000
Wellman	In the city of Wellman, On 9TH AVE, Over SMITH	9/17/2024	Federal Aid	\$800,000				\$800,000
24530	CREEK, S24 T77 R09	_	Regional					
	Work Not Assigned		Swap	\$200,000				\$200,000
32705	BROS-C006(122)8J-06	Authorized	Total	\$675,000				\$675,000
Benton County	On 21 AVE DR, Over MUD CREEK, S13 T84 R11	1/17/2024	Federal Aid	\$675,000				\$675,000
24289	Bridge Replacement		Regional					
			Swap					
52380	BROS-C006(127)8J-06	Authorized	Total	\$400,000				\$400,000
Benton County	On V 54, Over PRAIRIE CREEK, S29 T84 R11	4/16/2024	Federal Aid	\$400,000				\$400,000
24290	Bridge Replacement-CCS		Regional					
			Swap					
35294	BROS-C006(128)8J-06	Authorized	Total	\$675,000				\$675,000
Benton County	On 17th Ave, Over PRAIRIE CREEK, S32 T84 R11	4/16/2024	Federal Aid	\$675,000				\$675,000
24292	Bridge Replacement-CCS		Regional					
			Swap					
44627	BROS-C016(116)5F-16	Authorized	Total	\$600,000				\$600,000
Cedar County	On F 51, Over ELKHORN CREEK (LITTLE), S28	1/17/2024	Federal Aid	\$600,000				\$600,000
24204	T79 R01	_	Regional					
	Bridge Replacement		Swap					
52342	BROS-C048(96)8J-48	Authorized	Total	\$550,000				\$550,000
Iowa County	On 230TH ST, Over OLD MANS CREEK, S10 T79	12/19/2023	Federal Aid	\$550,000				\$550,000
24419	R10	_	Regional					,
	Bridge Replacement-CCS		Swap					
52845	BROS-C048(97)8J-48	Authorized	Total	\$1,100,000				\$1,100,000
Iowa County	On 265TH ST, Over OLD MANS CREEK, S27 T79	4/16/2024	Federal Aid	\$1,100,000				\$1,100,000
24420	R10	_	Regional					+-,,
	Bridge Replacement-PPCB							
			Swap					

Project ID	Project Number	Approval Level		2024	2025	2026	2027	Totals
Sponsor	Location	<b>Letting Date</b>						
STIP ID	Work Codes							
HBP								
52941	BROS-C057(172)8J-57	Authorized	Total	\$300,000				\$300,000
Linn County	On MARTIN CREEK RD, Over MARTIN CREEK,	5/21/2024	Federal Aid	\$300,000				\$300,000
24212	S11 T83 R06		Regional					
	Bridge Replacement		Swap					
45982	BROS-C092(125)8J-92	Authorized	Total	\$500,000				\$500,000
Washington County	On TUPELO BLVD, Over SMALL STREAM, S8 T77	9/17/2024	Federal Aid	\$500,000				\$500,000
24233	R06		Regional					
	Bridge Replacement		Swap					
52391	BRS-C052(128)60-52	Authorized	Total	\$1,300,000				\$1,300,000
Johnson County	On F20, Over BR IOWA RIVER, S21 T81 R07	12/19/2023	Federal Aid	\$1,040,000				\$1,040,000
24202	Bridge Replacement		Regional					
			Swap	\$260,000				\$260,000
HSIP				'		<u>'</u>		
54641	HSIPX-021-4(029)3L-06	Authorized	Total	\$788,078				\$788,078
Iowa Department of	IA 21: In Belle Plaine, from 1st St to 15th St		Federal Aid	\$709,270				\$709,270
Transportation	Pavement Rehab		Regional					
24362			Swap					
54719	HSIPX-218()3L-06	Authorized	Total	\$1,269,000				\$1,269,000
Iowa Department of	US 218: In Vinton, from W of IA 150 to near the WCL		Federal Aid	\$1,035,200				\$1,035,200
Transportation	Pavement Rehab, Paved Shoulder Strengthening		Regional					
24385			Swap					
DOT Note: Project inc	cludes 3R and HSIP funds	I	<u> </u>			ı		
NHPP								
39172	IMX-380()02-06	Authorized	Total	\$23,821,000				\$23,821,000
Iowa Department of	I 380: IA 150 to Black Hawk Co		Federal Aid	\$21,438,900				\$21,438,900
Transportation	HMA Resurfacing		Regional					
24534			Swap					

Project ID	Project Number	Approval Level		2024	2025	2026	2027	Totals
Sponsor	Location	Letting Date						
STIP ID	Work Codes							
NHPP								
54644	NHSX-001()3H-92	Authorized	Total	\$9,511,508				\$9,511,508
Iowa Department of	IA 1: Brighton to Washington		Federal Aid	\$7,463,000				\$7,463,000
Transportation	Pavement Rehab		Regional					
24365			Swap					
48621	NHSX-030()3H-16	Authorized	Total	\$6,473,000				\$6,473,000
Iowa Department of	US 30: W of Charles Ave E of Lisbon to WCL		Federal Aid	\$5,178,400				\$5,178,400
Transportation	Stanwood		Regional					
24538	Pavement Rehab		Swap					
54645	NHSX-030()3H-57	Authorized	Total	\$3,300,000				\$3,300,000
Iowa Department of Transportation	US 30: In Cedar Rapids, from Edgewood Rd to 6th St SW		Federal Aid	\$2,640,000				\$2,640,000
24366	Pavement Rehab		Regional					
			Swap					
54643	NHSX-092()3H-92	Authorized	Total	\$5,464,776				\$5,464,776
Iowa Department of Transportation	IA 92: 0.1 mi E of Elm Ave to IA 1		Federal Aid	\$4,227,000				\$4,227,000
24364	Pavement Rehab		Regional					
24304			Swap					
54642	NHSX-218()3H-92	Authorized	Total	\$9,380,949				\$9,380,949
Iowa Department of	US 218: IA 22 to Hills		Federal Aid	\$7,505,000				\$7,505,000
Transportation	Pavement Rehab		Regional					
24363			Swap					
STBG				<u>'</u>		·		
16834	RGPL-PA10()ST-00	Authorized	Total	\$115,000	\$124,000	\$125,000	\$130,000	\$494,000
RPA 10	Region 10-ECICOG: Region 10 Planning		Federal Aid	\$92,000	\$96,000	\$100,000	\$104,000	\$392,000
24029	Trans Planning		Regional	\$92,000	\$96,000	\$100,000	\$104,000	\$392,000
			Swap					

Project ID	Project Number	Approval Level	2024	2025	2026	2027	Totals
Sponsor	Location	<b>Letting Date</b>					
STIP ID	Work Codes						
CTDC							

#### STBG

55766	STP-038-2()2C-16	Authorized	Total	\$7,415,512	\$7,415,512
Iowa Department of	IA 38: I-80 to NCL Tipton		Federal Aid	\$6,089,100	\$6,089,100
Transportation	HMA Resurfacing, HMA Paved Shoulder - New		Regional		
24537			Swap		
35908	STP-S-C016(117)5E-16	Authorized	Total	\$1,500,000	\$1,500,000
Cedar County	On X54, from Muscatine County Line North 3.5 Miles	2/20/2024	Federal Aid	\$1,145,000	\$1,145,000
24203	to Interstate 80		Regional	\$1,145,000	\$1,145,000
	Pavement Rehab		Swap		

Project ID	Project Number	Approval Level		2024	2025	2026	2027	Totals
Sponsor	Location	<b>Letting Date</b>						
STIP ID	Work Codes							
Earmark								
52285	HDP-C063(147)6B-63	Authorized	Total	\$5,000,000				\$5,000,000
Marion County	On G28, from Hwy 14 to Pella Corp. Limit	2/20/2024	Federal Aid	\$2,000,000				\$2,000,000
24418	HMA Resurfacing with Milling		Regional					
			Swap					
HBP				·	·	·		
38606	BROS-C077(240)8J-77	Authorized	Total	\$600,000				\$600,000
Polk County	ON SE 48TH AVE, EAST OF SE POWERS DRIVE	1/17/2024	Federal Aid	\$600,000				\$600,000
24279	Bridge Replacement		Regional					
			Swap					
51027	BROS-C091(140)8J-91	Authorized	Total	\$800,000				\$800,000
Warren County	On 180TH AVE, Over COTTON CREEK, S36 T74	10/15/2024	Federal Aid	\$800,000				\$800,000
24259	R23		Regional					
	Bridge Replacement-PPCB		Swap					
49764	BRS-C050(137)60-50	Authorized	Total	\$1,600,000				\$1,600,000
Jasper County	On S 62, Over N. SKUNK RIVER, from N 107th Ave	12/19/2023	Federal Aid	\$1,280,000				\$1,280,000
24267	W N 0.1 miles S5 T81 R19		Regional					
	Bridge Replacement		Swap	\$320,000				\$320,000
HSIP				·	<u> </u>	<u> </u>	<u> </u>	
52632	HSIPX-017()3L-77	Authorized	Total	\$2,708,000				\$2,708,000
Iowa Department of	IA 17: State St Intersection in Granger		Federal Aid	\$2,437,200				\$2,437,200
Transportation	Grade and Pave		Regional					
24372			Swap					
54561	HSIPX-030()3L-08	Authorized	Total	\$200,000				\$200,000
Iowa Department of	US 30: 230th Ave Intersection		Federal Aid	\$180,000				\$180,000
Transportation	Grading		Regional					
24323			Swap					

Project ID	Project Number	Approval Level		2024	2025	2026	2027	Totals
Sponsor	Location	Letting Date						
STIP ID	Work Codes							
HSIP				<u> </u>			·	
54650	HSIPX-065()3L-91	Authorized	Total	\$350,000				\$350,000
Iowa Department of	US 65: S Co Rd G24 Intersection (SB)		Federal Aid	\$315,000				\$315,000
Transportation	Grade and Pave		Regional					
24370			Swap					
54716	HSIPX-092()3L-63	Authorized	Total	\$7,960,000				\$7,960,000
Iowa Department of	IA 92: E of Knoxville to 0.15 mi W of Co Rd T25		Federal Aid	\$7,039,000				\$7,039,000
Transportation	Grade and Pave, Pavement Rehab		Regional					
24381			Swap					
DOT Note: Project inc	cludes 3R and Safety funds							
54717	HSIPX-141()3L-25	Authorized	Total	\$11,906,800				\$11,906,800
Iowa Department of	IA 141: 0.4 mi N of 150th St to 0.6 mi W of IA 17		Federal Aid	\$10,716,200				\$10,716,200
Transportation	Pavement Rehab, Paved Shoulder Strengthening		Regional					
24382			Swap					
DOT Note: Project inc	cludes 3R and Safety	1	•	I				
54572	HSIPX-163()3L-63	Authorized	Total	\$2,600,000				\$2,600,000
Iowa Department of	IA 163: Business Hwy 163 to WCL Pella		Federal Aid	\$2,340,000				\$2,340,000
Transportation	PCC Paved Shoulder - Repair		Regional					
24328			Swap					
NHPP								
38066	IM-080()13-25	Authorized	Total	\$26,746,000	\$239,000			\$26,985,000
Iowa Department of Transportation	I 80: US 6/169 in De Soto to Co Rd R16		Federal Aid	\$24,071,400				\$24,071,400
24302	Grade and Pave, Bridge Replacement, Erosion Control		Regional					
			Swap					
55084	IMX-035-5(136)02-85	Authorized	Total	\$4,195,534	_			\$4,195,534
Iowa Department of Transportation	On I 35, 0.5 mi N of Co Rd E29 to 1.5 mi S of Co Rd E18 (NB)		Federal Aid	\$3,775,980				\$3,775,980
24521	HMA Resurfacing		Regional					
24321	THINA INESULTACING		Swap					

Project ID	Project Number	Approval Level		2024	2025	2026	2027	Totals
Sponsor	Location	Letting Date						
STIP ID	Work Codes							
NHPP							<u> </u>	
54613	NHSX-014()3H-50	Authorized	Total	\$10,000,000				\$10,000,000
Iowa Department of	IA 14: NCL of Monroe to 0.4 mi S of I-80		Federal Aid	\$8,000,000				\$8,000,000
Transportation 24346	Pavement Rehab		Regional					
24340			Swap					
54614	NHSX-069()3H-85	Authorized	Total	\$3,730,000				\$3,730,000
Iowa Department of	US 69: S of Jewel Dr to N of Bloomington Rd in		Federal Aid	\$2,984,000				\$2,984,000
Transportation 24347	Ames Pavement Rehab		Regional					
24347	Pavement Renab		Swap					
STBG								
45386	BRF-069()38-85	Authorized	Total	\$4,890,711				\$4,890,711
Iowa Department of	US 69: Walnut Creek 0.2 mi N of Co Rd E57		Federal Aid	\$3,912,569				\$3,912,569
Transportation	Bridge Replacement, Right of Way		Regional					
24312			Swap					
44747	STP-S-C077(242)5E-77	Authorized	Total	\$450,000				\$450,000
Polk County	On NE 42 St, from approx. 200' south of NE 150th	2/20/2024	Federal Aid	\$360,000				\$360,000
24276	Ave N 2 miles to approx. 100' north of NE 166th Ave		Regional	\$360,000				\$360,000
	Pavement Rehab		Swap					
45776	STP-S-C085(178)5E-85	Authorized	Total	\$1,450,000				\$1,450,000
Story County	On 650th Ave., from approx. 0.1mi north of Hwy 30	2/20/2024	Federal Aid	\$1,160,000				\$1,160,000
24250	to 190th St. and On 190th St., from 650th Ave. to 660th Ave.		Regional	\$1,160,000				\$1,160,000
	HMA Resurfacing		Swap					
TAP	, ,	1						
39406	TAP-R-5087(601)8T-91	Authorized	Total	\$370,000				\$370,000
Milo	In the city of Milo, Multi-use Path Project - From	11/21/2023	Federal Aid	\$230,000				\$230,000
24082	Southeast Warren Elementary School to Centennial Park		Regional	\$230,000				\$230,000
Park Ped/Bike (		Sw						

Project ID	Project Number	Approval Level		2024	2025	2026	2027	Totals
Sponsor	Location	<b>Letting Date</b>						
STIP ID	Work Codes							
TAP								
39399	TAP-R-C025(117)8T-25	Authorized	Total	\$462,500				\$462,500
Dallas Carrets	Duides Dahahilitation on DDVT Datuson C Eth Ct to	E/01/0004		#2F0 000				<b>#250 000</b>

39399	TAP-R-C025(117)8T-25	Authorized	Total	\$462,500	\$462,500
Dallas County	Bridge Rehabilitation on RRVT Between S 5th St to	5/21/2024	Federal Aid	\$250,000	\$250,000
Conservation Board	East S 5th St.	_	Regional	\$250,000	\$250,000
24088	Ped/Bike Structures		Swap		
48677	TAP-R-C085(171)8T-85	Authorized	Total	\$674,000	\$674,000
Story County	Heart of Iowa Nature Trail: From South Skunk River	12/19/2023	Federal Aid	\$250,000	\$250,000
Conservation Board	to 610th Ave	_	Regional	\$250,000	\$250,000
24119	Ped/Bike Grade & amp; Pave		Swap		
52767	TAP-R-C085(177)8T-85	Authorized	Total	\$514,000	\$514,000
Story County	Heart of Iowa Nature Trail: From 610th Ave to 620th	12/19/2023	Federal Aid	\$200,000	\$200,000
Conservation Board	Ave	-	Regional	\$200,000	\$200,000
24075	Ped/Bike Grade & Pave		Swap		
39483	TAP-U-0035(604)8I-25	Authorized	Total	\$519,000	\$519,000
Adel	In the city of Adel, a PCC rec. trail along Penoach	3/19/2024	Federal Aid	\$305,000	\$305,000
24477	Street, S. 12th Street, and south of Lynne Drive	_	Regional	\$305,000	\$305,000
	Ped/Bike Grade & Pave		Swap		

Project ID	Project Number	Approval Level		2024	2025	2026	2027	Totals
Sponsor	Location	<b>Letting Date</b>						
STIP ID	Work Codes							
НВР								
53038	BHOS-C039(99)5N-39	Authorized	Total	\$650,000				\$650,000
Guthrie County	On F 61, Over SOUTH RACCOON RIVER, S12 T78	3/19/2024	Federal Aid	\$650,000				\$650,000
24210	R30		Regional					
	Bridge Rehabilitation		Swap					
53164	BROS-3800(602)5F-37	Authorized	Total	\$3,400,000				\$3,400,000
Greene County	In the city of Jefferson, On S GRIMMELL RD, Over	7/16/2024	Federal Aid	\$3,400,000				\$3,400,000
24163	RACCOON RIVER, S18 T83 R30		Regional					
	Bridge Replacement		Swap					
36322	BROS-C037(84)8J-37	Authorized	Total	\$575,000				\$575,000
Greene County	On 280TH, Over SNAKE CREEK, S3 T82 R29	11/21/2023	Federal Aid	\$575,000				\$575,000
24162	Bridge Replacement		Regional					
			Swap					
36458	BROS-C081(90)8J-81	Authorized	Total	\$470,000				\$470,000
Sac County	On 270TH ST, Over SMALL STREAM, East of Otter	11/21/2023	Federal Aid	\$470,000				\$470,000
24408	Ave, NW S32 T88 R36		Regional					
	RCB Culvert New - Twin Box		Swap					
37458	BROS-C081(94)8J-81	Authorized	Total	\$400,000				\$400,000
Sac County	On 160th St., Over Boyer Creek, East of Ira Ave., on	1/17/2024	Federal Aid	\$400,000				\$400,000
24406	the Sac / BV Co. Line, S2 T89N R37W		Regional					
	RCB Culvert New - Single Box		Swap					
51041	BRS-C024(131)60-24	Authorized	Total	\$985,000				\$985,000
Crawford County	On E 16, Over SMALL STREAM, S21 T85 R41	1/17/2024	Federal Aid	\$660,000				\$660,000
24178	Bridge Replacement - Other		Regional					
			Swap	\$165,000				\$165,000

Project ID	Project Number	Approval Level	2024	2025	2026	2027	Totals
Sponsor	Location	<b>Letting Date</b>					
STIP ID	Work Codes						

#### STBG

48637	BRF-030()38-14	Authorized	Total	\$2,856,471				\$2,856,471
Iowa Department of	US 30: Storm Creek 2.5 mi W of Co Rd N41		Federal Aid	\$2,285,177				\$2,285,177
Transportation	Bridge Replacement, Right of Way		Regional					
24536			Swap					
48616	BRF-030-2()38-24	Authorized	Total	\$1,509,550				\$1,509,550
Iowa Department of	US 30: Boyer River 0.8 mi E of Co Rd M14		Federal Aid	\$1,207,640				\$1,207,640
Transportation	Reconstruction - Bridge Deck Replacement, Right		Regional					
24543	of Way		Swap					
35649	RGPL-PA12()ST-14	Authorized	Total	\$100,000	\$100,000	\$100,000	\$100,000	\$400,000
RPA 12	Regional Transportation Planning		Federal Aid	\$80,000	\$80,000	\$80,000	\$80,000	\$320,000
24017	Trans Planning		Regional	\$80,000	\$80,000	\$80,000	\$80,000	\$320,000
			Swap					
55660	STP-110-1()2C-81	Authorized	Total	\$8,570,575				\$8,570,575
Iowa Department of	IA 110: First St in Schaller to Storm Lake		Federal Aid	\$6,856,460				\$6,856,460
Transportation	Pavement Rehab		Regional					
24552			Swap					

Project ID	Project Number	Approval Level		2024	2025	2026	2027	Totals
Sponsor	Location	<b>Letting Date</b>						
STIP ID	Work Codes							
HBP								
52811	BRM-6965(618)8N-73	Authorized	Total	\$1,200,000				\$1,200,000
Shenandoah	In the city of Shenandoah, On Southwest Road,	11/21/2023	Federal Aid	\$1,000,000				\$1,000,000
24455	Over JOHNSONS RUN, S19 T69 R39		Regional					
	Work Not Assigned		Swap					
24823	BRS-C036(92)60-36	Authorized	Total	\$2,200,000				\$2,200,000
Fremont County	On J18, Over WALNUT CREEK, S13 T70 R40	7/16/2024	Federal Aid	\$1,760,000				\$1,760,000
24159	Bridge Replacement		Regional					
			Swap	\$440,000				\$440,000
HSIP		'		'		'	1	
55595	HSIPX-059-1()3L-73	Authorized	Total	\$670,000				\$670,000
Iowa Department of	US 59: Co Rd J18 to Mills Co Line		Federal Aid	\$603,000				\$603,000
Transportation	HMA Paved Shoulder - New		Regional					
24551			Swap					
55594	IHSIPX-029-1()08-36	Authorized	Total	\$1,693,802				\$1,693,802
Iowa Department of	I 29: Missouri Border to US 34		Federal Aid	\$1,524,422				\$1,524,422
Transportation	Pavement Markings		Regional					
24526			Swap					
NHPP				'			· · · · · · · · · · · · · · · · · · ·	
45350	NHSX-034()3H-69	Authorized	Total	\$12,383,000				\$12,383,000
Iowa Department of	US 34: W of IA 48 to Co Rd H34		Federal Aid	\$9,906,400				\$9,906,400
Transportation	Grade and Pave, Traffic Signals, Traffic Signs		Regional					
24321			Swap					

Project ID	Project Number	Approval Level		2024	2025	2026	2027	Totals
Sponsor	Location	<b>Letting Date</b>						
STIP ID	Work Codes							
STBG								
26730	STP-S-C069(65)5E-69	Authorized	Total	\$1,300,000				\$1,300,000
Montgomery County	On H 34, from Bridge over Red Oak Creek E	6/18/2024	Federal Aid	\$500,000				\$500,000
24239	approximately 2 miles		Regional	\$500,000				\$500,000
	HMA Pavement - Replace		Swap					
TAP		·						
48653	TAP-R-7262(605)8T-69	Authorized	Total	\$244,435				\$244,435
Stanton	In the city of Stanton, From Prospect Street to	12/19/2023	Federal Aid	\$100,000				\$100,000
24113	Frankfurt Street.		Regional	\$100,000				\$100,000
	Ped/Bike Grade & amp; Pave		Swap					

Project ID	Project Number	Approval Level		2024	2025	2026	2027	Totals
Sponsor	Location	Letting Date						
STIP ID	Work Codes	_						
HBP		'		'			'	
39121	BRS-C080(85)60-80	Authorized	Total	\$900,000				\$900,000
Ringgold County	On P14, Over Small Stream, S30 T68 R31	5/21/2024	Federal Aid	\$720,000				\$720,000
24244	RCB Culvert Replacement - Twin Box		Regional					
			Swap	\$180,000				\$180,000
NHPP				'			'	
54638	IMX-080()02-01	Authorized	Total	\$1,700,000				\$1,700,000
Iowa Department of	I 80: Cass County Line to 0.3 mi W of IA 25 (EB)		Federal Aid	\$1,530,000				\$1,530,000
Transportation	Pavement Rehab		Regional					
24361			Swap					
STBG								
37776	STP-S-C087(60)5E-87	Authorized	Total	\$1,800,000				\$1,800,000
Taylor County	On J35, Over WEST 102 RIVER, on NLINE S36 T69	3/19/2024	Federal Aid	\$1,200,000				\$1,200,000
24409	R35		Regional	\$1,200,000				\$1,200,000
	Bridge Replacement		Swap					
TAP				'			'	
50987	TAP-R-C080(86)8T-80	Authorized	Total	\$368,557				\$368,557
Ringgold County		4/16/2024	Federal Aid	\$264,367				\$264,367
24492			Regional	\$264,367				\$264,367
			Swap					

Project ID	Project Number	Approval Level		2024	2025	2026	2027	Totals
Sponsor	Location	<b>Letting Date</b>						
STIP ID	Work Codes							
HBP								
48704	BRM-2465(629)8N-51	Authorized	Total	\$2,260,000				\$2,260,000
Fairfield	In the city of Fairfield, On BUSINESS 34 SIGNED	12/19/2023	Federal Aid	\$800,000				\$800,000
24122	RTE, Over WEST CROW CREEK, S30 T72 R09		Regional	\$800,000				\$800,000
	Bridge Replacement, Ped/Bike Grade & Drave		Swap	\$1,000,000				\$1,000,000
44762	BROS-C089(102)8J-89	Authorized	Total	\$425,000				\$425,000
Van Buren County	On 210TH ST, Over TRIB COATES CREEK	1/17/2024	Federal Aid	\$425,000				\$425,000
24199	Bridge Replacement		Regional					
			Swap					
34988	BROS-C090(109)8J-90	Authorized	Total	\$1,000,000				\$1,000,000
Wapello County	On 160th Street, Over Palestine Creek, S21 T73	11/21/2023	Federal Aid	\$1,000,000				\$1,000,000
24414	R15		Regional					
	Bridge Replacement		Swap					
36333	BRS-C051(72)60-51	Authorized	Total	\$2,500,000				\$2,500,000
Jefferson County	On H43 Libertyville RD, Over BIG CEDAR CREEK,	8/20/2024	Federal Aid	\$1,900,000				\$1,900,000
24395	S3 T71 R10		Regional					
			Swap	\$100,000				\$100,000
38927	BRS-C090(108)60-90	Authorized	Total	\$1,100,000				\$1,100,000
Wapello County	On Lake Rd, Over VILLAGE CREEK, NW S10 T71N	4/16/2024	Federal Aid	\$880,000				\$880,000
24413	R14W		Regional					
	Bridge Replacement		Swap	\$220,000				\$220,000
STBG		1					<u> </u>	
45256	BRF-002()38-89	Authorized	Total	\$1,656,525				\$1,656,525
Iowa Department of	IA 2: Fox River 1.5 mi E of Co Rd V64		Federal Aid	\$1,325,220				\$1,325,220
Transportation	Reconstruction - Bridge Deck Replacement		Regional					
24554			Swap					

Project ID	Project Number	Approval Level	2024	2025	2026	2027	Totals
Sponsor	Location	<b>Letting Date</b>					
STIP ID	Work Codes						

### STBG

45267	BRF-034()38-90	Authorized	Total	\$3,442,000		\$3,442,000
Iowa Department of Transportation	US 34: BNSF RR 1.2 E of W Jct US 63 in Ottumwa (EB/WB)		Federal Aid	\$2,753,600		\$2,753,600
·	_   `		Regional			
24387	Bridge Rehabilitation		Swap			
39366	BRF-034()38-90	Authorized	Total	\$4,584,026		\$4,584,026
Iowa Department of	US 34: South Avery Creek 0.7 mi E of Co Rd T61		Federal Aid	\$3,667,221		\$3,667,221
Transportation	Bridge Replacement-PPCB		Regional			
24555			Swap			
001	DODL DATE(DTD) OT 00	A	-	<b>\$50.000</b>		<b>#F0.000</b>
881	RGPL-PA15(RTP)ST-00	Authorized	Total	\$50,000		\$50,000
RPA 15	RPA 15: RPA 15 TRANSPORTATION PLANNING		Federal Aid	\$40,000		\$40,000
24020	Trans Planning		Regional	\$40,000		\$40,000
			Swap			

Project ID	Project Number	Approval Level		2024	2025	2026	2027	Totals
Sponsor	Location	<b>Letting Date</b>						
STIP ID	Work Codes							
Grant								
55888	HDP-0977(672)71-29	Authorized	Total	\$1,339,725				\$1,339,725
Burlington	In the city of Burlington, South Main Street bridge		Federal Aid	\$1,071,780				\$1,071,780
24560	over Cascade Ravine	-	Regional					
	Outside Services Engineering		Swap					
DOT Note: National S	Scenic Byway Program funding				-			
HBP								
19579	BROS-C044(98)5F-44	Authorized	Total	\$1,010,000				\$1,010,000
Henry County	On NEBRASKA AVE, Over S. BR. BIG CREEK,	6/18/2024	Federal Aid	\$1,000,000				\$1,000,000
24158	S5 T71 R05 Bridge Replacement	_	Regional					
			Swap					
HSIP								
54575	HSIPX-218()3L-56	Authorized	Total	\$2,474,000				\$2,474,000
Iowa Department of	US 218: Approx 0.1 mi S of the Henry Co Line to		Federal Aid	\$2,226,600				\$2,226,600
Transportation	N of the Big Creek Bridge	-	Regional					
24331	PCC Paved Shoulder - Repair		Swap					
NHPP				'	'	'	'	
39230	NHSX-061()3H-29	Authorized	Total	\$20,336,000	\$3,514,000	\$33,809,000	\$374,000	\$58,033,000
Iowa Department of	US 61: N of Mediapolis to 0.5 mi N of IA 78		Federal Aid	\$16,268,800	\$2,811,200	\$27,047,200		\$46,127,200
Transportation	Pave, Culvert New, Grading		Regional					
24315			Swap					
38226	NHSX-061()3H-29	Authorized	Total	\$26,520,000		\$1,461,000		\$27,981,000
Iowa Department of	US 61: S of 210th St to N of Mediapolis		Federal Aid	\$21,216,000		\$1,168,800		\$22,384,800
Transportation	Grade and Pave, Pavement Rehab, Traffic Signs		Regional					
24525			Swap					

Project ID	Project Number	Approval Level		2024	2025	2026	2027	Totals
Sponsor	Location Work Codes	<b>Letting Date</b>						
STIP ID								
NHPP								
48607	NHSX-061()3H-58	Authorized	Total	\$7,761,000		\$59,680,000		\$67,441,000
lowa Department of	US 61: 0.5 mi N of IA 78 to 2.0 mi S of IA 92		Federal Aid	\$6,208,800		\$47,744,000		\$53,952,800
Transportation	Grade and Pave, Culvert New, Grading		Regional					
24520			Swap					
STBG				·				
52698	BRF-019()38-56	Authorized	Total	\$5,000,000				\$5,000,000
Iowa Department of	IA 136: Mississippi River in Keokuk (State Share)		Federal Aid	\$4,000,000				\$4,000,000
Transportation	Bridge Deck Overlay		Regional					
24375			Swap					
48419	BRF-218-2(158)38-44	Authorized	Total	\$2,990,817				\$2,990,817
Iowa Department of Transportation	US 218: South Fish Creek 0.7 mi N of Co Rd J20 (NB)		Federal Aid	\$2,392,653				\$2,392,653
24519	Bridge New, Right of Way	-	Regional					
			Swap					
949	RGPL-PA16(RTP)ST-00	Authorized	Total	\$189,220	\$189,220	\$189,220	\$189,220	\$756,880
RPA 16	SEIRPC: RPA 16 TRANSPORTATION PLANNING		Federal Aid	\$151,320	\$151,320	\$151,320	\$151,320	\$605,280
24018	Trans Planning		Regional	\$151,320	\$151,320	\$151,320	\$151,320	\$605,280
			Swap					
54621	STP-078()2C-44	Authorized	Total	\$4,965,000				\$4,965,000
Iowa Department of	IA 78: WCL Wayland to Olds		Federal Aid	\$3,972,000				\$3,972,000
Transportation	Pavement Rehab		Regional					
24349			Swap					
45116	STP-S-C056(114)5E-56	Authorized	Total	\$2,701,000				\$2,701,000
Lee County	On J40, from US 218 / Hwy 27 E 5.9 miles to West	11/21/2023	Federal Aid	\$1,700,299				\$1,700,299
24174	Point Corp Limits	_	Regional	\$1,700,299				\$1,700,299
	Pavement Rehab		Swap					

Project ID	Project Number	Approval Level		2024	2025	2026	2027	Totals
Sponsor STIP ID	Location	Letting Date						
	Work Codes							
STBG								
32282	STP-S-TSF-C044(96)5P-44	Authorized	Total	\$3,950,000				\$3,950,000
Henry County	On W55, from Skunk River bridge S to J20 in Salem	2/20/2024	Federal Aid	\$1,699,545				\$1,699,545
24157 HMA Paveme	HMA Pavement - Replace		Regional	\$1,699,545				\$1,699,545
			Swap					
TAP				'	'			
39158	TAP-U-2697(635)8I-56	Authorized	Total	\$625,000				\$625,000
Fort Madison	In the city of Fort Madison, trail along 48th St from	Authorized 7 2/20/2024 F	Federal Aid	\$500,000				\$500,000
24104	Avenue L north to River Valley Rd		Regional	\$375,000				\$375,000
	Pipe Culverts/Extension, Traffic Signals, Pavement Markings, Ped/Bike Grade & Dave		Swap					
48641	TAP-U-8255(611)8I-29	Authorized	Total	\$1,141,920				\$1,141,920
West Burlington	In the city of West Burlington, Trail east of S Gear Ave	12/19/2023	Federal Aid	\$548,111				\$548,111
24056	south 0.6 mi. from W Huston St to US 34 SE Ramp		Regional	\$548,111				\$548,111
	Outside Services Engineering, Ped/Bike Grade & Description of the Country of the		Swap					

Project ID	Project Number Location	Approval Level		2024	2025	2026	2027	Totals
Sponsor		<b>Letting Date</b>						
STIP ID	Work Codes							
HBP								
6407	BROS-5772(606)5F-20	Authorized	Total	\$1,000,000				\$1,000,000
Clarke County	On KANSAS ST, Over S SQUAW CREEK, S15 T72	8/20/2024	Federal Aid	\$1,000,000				\$1,000,000
24219	R26		Regional					
	Bridge Replacement		Swap					
45630	BROS-C004(121)8J-04	Authorized	Total	\$900,000				\$900,000
Appanoose County	On 150TH AVE, Over WALNUT CREEK, from IA 2 N	12/19/2023	Federal Aid	\$900,000				\$900,000
24424	0.8 miles to bridge S25 T69 R19		Regional					
	Bridge Replacement		Swap					
39597	BROS-C004(122)5F-04	Authorized	Total	\$640,000				\$640,000
Appanoose County	On 110th Ave, Over Walnut Creek, from IA 2 South 1	12/19/2023	Federal Aid	\$640,000				\$640,000
24423	1.1 Miles, on WLINE S32 T69 R19	_	Regional					
	Bridge Replacement		Swap					
44776	BROS-C020(123)5F-20	Authorized	Total	\$850,000				\$850,000
Clarke County	On PACIFIC ST, Over OTTER CREEK, S17 T73	2/20/2024	Federal Aid	\$850,000				\$850,000
24220	R24		Regional					
	Bridge Replacement		Swap					
37193	BROS-C026(114)8J-26	Authorized	Total	\$1,400,000				\$1,400,000
Davis County	On Kress Ave, 0.6 miles North of 125th St	1/17/2024	Federal Aid	\$1,400,000				\$1,400,000
24172	Bridge Replacement		Regional					
			Swap					
HSIP		I						
54566	IHSIPX-035()08-27	Authorized	Total	\$980,000				\$980,000
lowa Department of	I 35: Missouri State Line to Clarke Co Line	Autillizea	Federal Aid	\$882,000				\$882,000
Transportation	Pavement Markings			4002,000				Ψ302,000
24325	. a. oo		Regional					
			Swap					

Project ID	Project Number	Approval Level		2024	2025	2026	2027	Totals
Sponsor	Location	<b>Letting Date</b>						
STIP ID	Work Codes							
HSIP								
54567	IHSIPX-035-1(201)2408-20	Authorized	Total	\$1,918,806				\$1,918,806
Iowa Department of	I 35: Decatur Co Line to IA 92		Federal Aid	\$1,726,925				\$1,726,925
Transportation	Pavement Markings		Regional					
24326			Swap					
NHPP				·		<u>'</u>		
39200	IMX-035()02-20	Authorized	Total	\$3,700,000	\$3,402,000			\$7,102,000
Iowa Department of	I 35: S of US 34 to Warren Co		Federal Aid	\$3,300,000	\$3,061,800			\$6,361,800
Transportation	Pavement Rehab		Regional					
24355			Swap					
54630	NHSX-005()3H-68	Authorized	Total	\$4,520,000				\$4,520,000
Iowa Department of	IA 5: IA 137 to SCL of Lovilla		Federal Aid	\$3,616,000				\$3,616,000
Transportation	Pavement Rehab		Regional					
24356			Swap					
STBG								
37883	BRF-005()38-04	Authorized	Total	\$5,915,000				\$5,915,000
Iowa Department of	IA 5: North Creek 2.6 mi S of Co Rd T20		Federal Aid	\$4,732,000				\$4,732,000
Transportation	Culvert Replacement		Regional					
24332			Swap					
39218	BRF-063-1()38-26	Authorized	Total	\$3,330,000				\$3,330,000
Iowa Department of	US 63: Fox River 2.1 mi N of IA 2		Federal Aid	\$2,664,000				\$2,664,000
Transportation	Bridge Replacement-PPCB		Regional					
24546			Swap					
1001	RGPL-PA17(RTP)ST-00	Authorized	Total	\$49,000	\$49,000	\$49,000	\$49,000	\$196,000
RPA 17	RPA 17: RPA 17 TRANSPORTATION PLANNING		Federal Aid	\$33,000	\$33,000	\$33,000	\$33,000	\$132,000
24011	Trans Planning		Regional	\$33,000	\$33,000	\$33,000	\$33,000	\$132,000
			Swap					

Project ID	Project Number	Approval Level		2024	2025	2026	2027	Totals
Sponsor	Location	Letting Date						
STIP ID	Work Codes							
HBP				·		·		
35284	BROS-C065(118)8J-65	Authorized	Total	\$1,175,000				\$1,175,000
Mills County	On 400th Street, Over Indian Creek, on ELINE S27	4/16/2024	Federal Aid	\$1,150,000				\$1,150,000
24227	T72 R40	_	Regional					
	Bridge Replacement		Swap					
45577	BRS-C043(98)60-43	Authorized	Total	\$330,000				\$330,000
Harrison County	On K 45 (Austin Ave.), Over STREAM, from Eden	2/20/2024	Federal Aid	\$264,000				\$264,000
24237	Ave N 0.1 miles S13 T80 R45	_	Regional					
	Bridge Replacement		Swap	\$66,000				\$66,000
HSIP				·		ı		
55614	HSIPX-183-1()3L-43	Authorized	Total	\$2,044,000				\$2,044,000
Iowa Department of	IA 183: IA 127 to N of Pisgah		Federal Aid	\$1,839,600				\$1,839,600
Transportation			Regional					
24547			Swap					
54568	IHSIPX-029()08-65	Authorized	Total	\$1,300,000				\$1,300,000
Iowa Department of	I 29: US 34 to E I-80 Interchange and W I-80		Federal Aid	\$1,170,000				\$1,170,000
Transportation	Interchange to I-880	_	Regional					
24327	Pavement Markings		Swap					
55612	IHSIPX-029-1()7208-43	Authorized	Total	\$1,406,167				\$1,406,167
Iowa Department of	I 29: Pottawattamie County to Monona County		Federal Aid	\$1,265,550				\$1,265,550
Transportation	Pavement Markings		Regional					
24528			Swap					
54565	IHSIPX-080()08-78	Authorized	Total	\$1,640,000				\$1,640,000
Iowa Department of	I 80: US 6 to Cass Co Line		Federal Aid	\$1,476,000				\$1,476,000
Transportation	Pavement Markings		Regional					
24324			Swap					

Project ID	Project Number	Approval Level		2024	2025	2026	2027	Totals
Sponsor	Location	Letting Date						
STIP ID	Work Codes							
HSIP								
55613	IHSIPX-880()008-78	Authorized	Total	\$756,438				\$756,438
Iowa Department of	I 880: I-880 from I-29 to I-80		Federal Aid	\$680,794				\$680,794
Transportation	Pavement Markings		Regional					
24529			Swap					
NHPP						<u>'</u>		
48636	IMX-029-5()8502-43	Authorized	Total	\$2,555,844				\$2,555,844
Iowa Department of Transportation	I 29: Old Soldier River Ditch 4.0 mi S of IA 127 (NB/SB)		Federal Aid	\$2,300,260				\$2,300,260
24550	RCB Culvert Replacement - Twin Box, Right of Way		Regional					
			Swap					
STBG								
54622	STP-092()2C-78	Authorized	Total	\$11,770,000				\$11,770,000
Iowa Department of	IA 92: Carson to Cass Co Line		Federal Aid	\$9,416,000				\$9,416,000
Transportation	Pavement Rehab		Regional					
24350			Swap					
35291	STP-S-C065(120)5E-65	Authorized	Total	\$470,000				\$470,000
Mills County	On L-31, from Jenkins Ave. N 1.5 miles to HWY	3/19/2024	Federal Aid	\$320,000				\$320,000
24226	U.S.34		Regional	\$320,000				\$320,000
	HMA Resurfacing		Swap					



#### LIST OF LET PROJECTS - SWAP FUNDING

#### MPO 23 / CMPO

Project ID	Project Number	Approval Level		2024	2025	2026	2027	Totals
Sponsor	Location	<b>Letting Date</b>						
STIP ID	Work Codes							
SWAP-STBG								
48679	STBG-SWAP-1187(828)SG-57	Authorized	Total	\$3,252,000				\$3,252,000
	In the city of Cedar Rapids, and Marion, On Tower	10/17/2023	Federal Aid					
	Terrace Road, from E of Meadowknolls Rd to Alburnett Rd		Regional					
	Grade and Pave, Ped/Bike Grade & amp; Pave		Swap	\$2,986,000				\$2,986,000
48681	STBG-SWAP-1187(829)SG-57	Authorized	Total	\$5,612,158				\$5,612,158
Cedar Rapids	In the city of Cedar Rapids, Paving project in the City	12/19/2023	Federal Aid					
	of Cedar Rapids from C Ave to E of Meadowknolls Road		Regional	\$4,489,727				\$4,489,727
	Grade and Pave, Ped/Bike Grade & Drave		Swap	\$4,489,727				\$4,489,727

#### MPO 27 / DMATS

Project ID	Project Number		2024	2025	2026	2027	Totals	
Sponsor	Location	<b>Letting Date</b>						
STIP ID								
SWAP-STBG								
54922	STBG-SWAP-2100(698)SG-31	Authorized	Total	\$1,190,175				\$1,190,175
Dubuque	In the city of Dubuque, On University Ave, from		Federal Aid					
	Pennsylvania Avenue to Loras Boulevard		Regional	\$1,190,175				\$1,190,175
	Outside Services Planning		Swap	\$1,190,175				\$1,190,175

Project ID	Project Number	Approval Level		2024	2025	2026	2027	Totals
Sponsor	Location	Letting Date						
STIP ID	Work Codes							
SWAP-STBG								
45228	STBG-SWAP-1242(621)SG-34	Authorized	Total	\$1,200,000				\$1,200,000
Charles City	In the city of Charles City, Main St. from Gilbert St. to	3/19/2024	Federal Aid					
,	Grand Ave. and Gilbert St. from S. Jackson St. to Main St.		Regional	\$800,000				\$800,000
		-	Swap	\$800,000				\$800,000

Project ID	Project Number	Approval Level		2024	2025	2026	2027	Totals
Sponsor	Location	Letting Date						
STIP ID	Work Codes							
SWAP-STBG								
38377	STBG-SWAP-5057(601)SG-30	Authorized	Total	\$4,737,000				\$4,737,000
Milford	In the city of Milford, On 13th St., from US Highway	2/20/2024	Federal Aid					
	71 west .75 Miles to 213th Ave. Pavement Rehab/Widen		Regional	\$1,657,800				\$1,657,800
			Swap	\$1,657,800				\$1,657,800

PA Note: The City of Thor received \$170,000 from RPA5 of SWAP-STBG funding

Project ID	Project Number	Approval Level		2024	2025	2026	2027	Totals
Sponsor	Location	Letting Date						
STIP ID	Work Codes							
SWAP-STBG								
45488	STBG-SWAP-3595(610)SG-46	Authorized	Total	\$900,000				\$900,000
	In the city of Humboldt, Rehab of Sumner Ave from the intersection of 13th St SW East to the Humboldt city limits.	11/21/2023	Federal Aid					
			Regional	\$900,000				\$900,000
	Pavement Rehab		Swap	\$900,000				\$900,000
54919	STBG-SWAP-7637(601)FG-46	Authorized	Total	\$170,000				\$170,000
Humboldt County	ooldt County In the city of Thor, On DEAN ST, from P66 E 0.3 mil	9/17/2024	Federal Aid					
-	S21 T91 R27		Regional	\$170,000				\$170,000
	Culvert Replacement		Swap	\$170,000				\$170,000

Project ID	Project Number	Approval Level		2024	2025	2026	2027	Totals
Sponsor	Location	<b>Letting Date</b>						
STIP ID	Work Codes							
SWAP-HSIP								
53366	HSIP-SWAP-C019(112)FJ-19	Authorized	Total	\$90,000				\$90,000
Chickasaw County	On B16, B22, B28, B33, B44, B54, B57, T76, V56,	2/20/2024	Federal Aid					
	V64, 225th Street, Kenwood Ave. & South Linn		Regional					
	Traffic Signs		Swan	\$90,000				\$90,000

Project ID	Project Number	Approval Level	2024	2025	2026	2027	Totals
Sponsor	Location	<b>Letting Date</b>					
STIP ID	Work Codes						

#### SWAP-STBG

54748	STBG-SWAP-1147()SG-31	Authorized	Total	\$120,000	\$120,000	
Cascade	In the city of Cascade, On 6TH AVE NW, from City		Federal Aid			
	limits SE to 5th Ave SW		Regional	\$120,000	\$120,000	
	PCC Pavement - Replace		Swap	\$120,000	\$120,000	
52712	STBG-SWAP-1855(620)SG-23	Authorized	Total	\$998,460	\$998,460	
De Witt		3/19/2024	Federal Aid			
	from 11th Street to Scenic Hill Lane.		Regional	\$703,635	\$703,635	
	Pave		Swap	\$703,635	\$703,635	
52713	STBG-SWAP-4682(628)SG-28	Authorized	Total	\$1,550,000	\$1,550,000	
Manchester	In the city of Manchester, On E MAIN ST, from	1/17/2024	Federal Aid			
	approximately 50' west of Bailey Drive to 60' west of Stiles Street		Regional	\$684,283	\$684,283	
	Pave	_		Swap	\$684,283	\$684,283

Project ID	Project Number	Approval Level		2024	2025	2026	2027	Totals
Sponsor	Location	<b>Letting Date</b>						
STIP ID	Work Codes							
SWAP-HSIP				·				
53259	HSIP-SWAP-C092(124)FJ-92	Authorized	Total	\$1,584,000				\$1,584,000
Washington County	On G 36, from IA 1 E to Hwy 218	1/17/2024	Federal Aid					
	HMA Paved Shoulder - New		Regional					
			Swap	\$1,166,000				\$1,166,000
SWAP-STBG				<u>'</u>				
54741	STBG-SWAP-5555(601)SG-48	Authorized	Total	\$719,571				\$719,571
North English	In the city of North English, On Washington St from	4/16/2024	Federal Aid					
	1/4 mile west of corporate limit to east corporate limit		Regional	\$557,860				\$557,860
	Work Not Assigned		Swap	\$557,860				\$557,860
54827	STBG-SWAP-8140(615)SG-92	Authorized	Total	\$514,667				\$514,667
Washington	In the city of Washington, On IA 92 E	1/22/2025	Federal Aid					
	Traffic Signals		Regional	\$65,320				\$65,320
			Swap	\$152,320				\$152,320
54742	STBG-SWAP-8427(603)SG-48	Authorized	Total	\$712,529				\$712,529
Williamsburg	In the city of Williamsburg, On N Highland Street from	8/20/2024	Federal Aid					
	WB I-80 Interchange north to the City limits		Regional	\$570,023				\$570,023
ŀ	HMA Resurfacing with Milling		Swap	\$570,023				\$570,023

Project ID	Project Number	Approval Level		2024	2025	2026	2027	Totals
Sponsor	Location	<b>Letting Date</b>						
STIP ID	Work Codes							
SWAP-HSIP					<u> </u>			
8948	HSIP-SWAP-C025(126)FJ-25	Authorized	Total	\$2,000,000				\$2,000,000
Dallas County	On P-46, from Highway 141 N 2.0 miles to Greene	3/19/2024	Federal Aid					
	Co., Dallas Township		Regional	\$240,000				\$240,000
	Pavement Rehab/Widen		Swap	\$676,000				\$676,000
PA Note: The City	of Dawson received \$240,000 from RPA-11 of SWAP-STB	G funding	-					
53157	HSIP-SWAP-C063(148)FJ-63	Authorized	Total	\$400,000				\$400,000
Marion County	On G 28, from Hwy 14 to T15	2/20/2024	Federal Aid					
			Regional					
			Swap	\$400,000				\$400,000
SWAP-STBG								
52749	STBG-SWAP-4040(613)SG-63	Authorized	Total	\$1,512,000				\$1,512,000
Knoxville	In the city of Knoxville, on Main St from 1st St to 2nd	1/17/2024	Federal Aid					
	St and 3rd St to 5th St and on Robinson St from S 4th to S 7th		Regional	\$869,000				\$869,000
	Unknown Pavement - Grade and Replace		Swap	\$869,000				\$869,000
52770	STBG-SWAP-4865(604)SG-85	Authorized	Total	\$1,045,000				\$1,045,000
Maxwell	In the city of Maxwell, Baldwin Street from 5th St to	5/21/2024	Federal Aid					
	North St		Regional	\$240,000				\$240,000
	Unknown Pavement - Grade and Replace		Swap	\$240,000				\$240,000
39163	STBG-SWAP-5970(619)SG-25	Authorized	Total	\$950,000				\$950,000
Perry	In the city of Perry, Willis Avenue Resurfacing from W.	2/20/2024	Federal Aid					
	3rd Street to approx. 200 feet east of 17th Street		Regional	\$950,000				\$950,000
	Pavement Rehab		Swap	\$950,000				\$950,000
54743	STBG-SWAP-7430(618)SG-85	Authorized	Total	\$778,907				\$778,907
Story City	In the city of Story City, On Broad Street from Park	6/18/2024	Federal Aid					
	Avenue Garfield Avenue		Regional	\$264,880				\$264,880
	PCC Pavement - Grade and Replace		Swap	\$264,880				\$264,880

Project ID	Project Number	Approval Level		2024	2025	2026	2027	Totals
Sponsor	Location	<b>Letting Date</b>						
STIP ID	Work Codes							
SWAP-STBG								
38314	STBG-SWAP-0977(656)SG-29	Authorized	Total	\$1,598,704				\$1,598,704
Burlington	In the city of Burlington, On 9TH ST, from Angular St	4/16/2024	Federal Aid					
	S to South St, and on MADISON AVE, from South St S to Sunset Ave		Regional	\$420,469				\$420,469
	Grade and Pave, Outside Services Engineering, Ped/Bike Grade & pave	-	Swap	\$420,469				\$420,469
39155	STBG-SWAP-0977(658)SG-29	Authorized	Total	\$1,908,196				\$1,908,196
Burlington	In the city of Burlington, On AGENCY ST, from	4/16/2024	Federal Aid					
	Melrose Ct E to Curran St		Regional	\$1,544,578				\$1,544,578
	Grade and Pave, Outside Services Engineering, Ped/Bike Grade & Pave		Swap	\$1,544,578				\$1,544,578

Project ID	Project Number	Approval Level		2024	2025	2026	2027	Totals
Sponsor	Location	Letting Date						
STIP ID Work Codes								
SWAP-HSIP								
55004	HSIP-SWAP-C026(139)FJ-26	Authorized	Total	\$420,000				\$420,000
Davis County	On Ice Ave, from Hwy 63 North to 180th St & on	7/16/2024	Federal Aid					
	180th St, from Ice Ave East to Kelp Ave		Regional					
	Seal Coat		Swap	\$420,000				\$420,000

Project ID	Project Number	Approval Level	Approval Level		2025	2026	2027	Totals
Sponsor	Location Letting Date		Location Letting Date					
STIP ID Work Codes								
SWAP-STBG								
52829	STBG-SWAP-2955(611)SG-65	Authorized	Total	\$1,155,924				\$1,155,924
Glenwood	In the city of Glenwood, On Locust Street, from	11/21/2023	Federal Aid					
Sharp Street N .6 miles to Hazel Street			Regional					\$924,739
			Swap	\$924,739				\$924,739



# TRIBAL TRANSPORTATION IMPROVEMENT PROGRAM - IOWA

#### **Tribal Transportation Improvement Program**

#### 2024 Project Detail Report

(STIP Design and Construction Activities)

### lowa

TTP Transportation Improvement Program (TTPTIP)

#### 25 CFR 170.424

- (a) Each year, FHWA will compile the approved TTIPs for all of the Tribes into one document called the TTPTIP. This document will identify all expected projects and activities over a four-year period and will be organized by fiscal year, State, and Tribe.
- (b) FHWA and BIA will post the approved TTPTIP on their respective Web sites. A subset of the TTPTIP that identifies only design and construction activities will annually be provided to the pertinent FHWA Division office for further transmittal to each State Transportation Office/Department for inclusion in the STIP without further action per 23 U.S.C. 201(c)(4).

The TTPTIP is a financially constrained prioritized list of transportation projects and activities eligible for TTP funding covering a period of four years that is developed by BIA and FHWA based on each Tribe's submission of their TTIP or Tribal priority list. It is required for projects and activities to be eligible for funding under title 23 U.S.C. and title 49 U.S.C. chapter 53. The Secretary of Transportation reviews and approves the TTPTIP and distributes copies to each State for inclusion in their respective STIPs without further action.



(Any level version for CS, ECS, A, or EA)

	REPORT F	FILTERS
Single Project	No	CST
Location	A-**-***	Cuto
FFS		

CSTIP Type CS
Cutoff Date 07-OCT-24



Project Identification   Region   A - Great Plains   A08 - Yankton   A08 - Yankton   A08 - Yankton   A08 - Project ID   A03381 - Ponca Tribe   Of Nebraska	<b>Total (\$)</b> 58,197,143	<b>FY 2028 (\$)</b> 7,561,709	<b>FY 2027 (\$)</b> 10,247,631	<b>FY 2026 (\$)</b> 10,573,569		FY 2025 (\$ 11,200,0	<b>2024 (\$)</b> 3,614,165		Fribe Of Nebraska 16	CS Entity A08381 - Ponca # of CSTIPS
Region Adency Reservation Entity	Total (\$) 13,839,968	FY 2028 (\$) 845,000								Program Class
TFS PCAS Project Name Project Type Work Type Total (\$)  Description  Testing Type Total (\$)  Begin Preliminary Engineering activities to construct a Tribal parking lot/facility.  PHase Summary Start Stop FY 2024 (\$) FY 2025 (\$) FY 2026 (\$) FY 2027 (\$) FY 2028 (\$) FY 2028 (\$) FY 2027 (\$) FY 2028 (\$) FY 2028 (\$) FY 2027 (\$) FY 2028 (\$) FY 2028 (\$) FY 2027 (\$) FY 2028 (\$) FY 2027 (\$) FY 2028 (\$) FY 2028 (\$) FY 2027 (\$) FY 2028 (\$) FY 202					FY 2024 (\$	ا			A - Great Plains A08 - Yankton A08381 - Ponca Tr	Region Agency Reservation
Project Name Project Type Work Type Total (\$)  Begin Preliminary Engineering activities to construct a Tribal parking lot/facility.	0 2,903,268	0 0	0	600,000	2,303,268			mie		
construct a Tribal parking lot/facility.	(\$) Total (\$) 2,903,268	027 (\$) FY 2028 (\$)	FY 2026 (\$) FY 20			Stop	Star	Project ID ng Facility at 2" Thick or More	A0832400 Carter Lake Parking NEWCON 7 - Bituminous Mat	PCAS Project Name Project Type Work Type
								I parking lot/facility.	construct a Tribal p	
Route Summary										Davita Summanum

07-OCT-24 09:19 AM Page 516 of 1158



(Any level version for CS, ECS, A, or EA)

REP	ЮR	Τ.	FIL	TEI

Single Project	No	CSTIP Type	CS
Location	A-**-***	Cutoff Date	07-OCT-24
FFS			



CS Entity A08381 - Ponca Tribe Of Nebraska # of CSTIPS 16	FY 2024 (\$)         FY 2025 (\$)         FY 2026 (\$)         FY 2027 (\$)         FY 2028 (\$)           18,614,165         11,200,069         10,573,569         10,247,631         7,561,709	<b>Total (\$)</b> 58,197,143
CSTIP Program Class Code # of Projects 1	FY 2024 (\$)         FY 2025 (\$)         FY 2026 (\$)         FY 2027 (\$)         FY 2028 (\$)           276,361         0         0         0         0	Total (\$) 276,361

Project Identifica Region Agency Reservation Entity	A - Great Plains A08 - Yankton								
State County	19 - Iow a 155 - Pottaw attan	nie							
FFS PCAS Project Name Project Type Work Type Total (\$)	6K1 A0832400 Carter Lake Parkir NEWCON 7 - Bituminous Ma 276,361	. ,	0 32400						
Description	construct a Tribal	Engineering activitie parking lot/facility. d drain and ac pave	Project						
Remark	PE and Constructi	on FY22							

Work Item Summary						
	FY 2024 (\$)	FY 2025 (\$)   FY	2026 (\$) FY	2027 (\$) FY	2028 (\$)	Total (\$)
11 PAVEMENT	276,361	0	0	0	0	276,361
	276,361	0	0	0	0	276,361
Phase Summary Start Stop	FY 2024 (\$)	FY 2025 (\$) FY	2026 (\$) FY	2027 (\$) FY	2028 (\$)	Total (\$)
2024 2024 CONS	276,361					276,361

Route	Summa	ary									
Rou	ıte#	Start Section	End Sect	tion		Termini Fro	om		Termini To		Length (mi)
40	20	10	10								0
	Section	# Class	CN	Owner	SCI	Old Surface	C Dist	State	County	Structure #	Struc Len (ft)
	10	9	4	2		0	03	19 - low a	155 - Pottaw attamie		

07-OCT-24 09:19 AM Page 548 of 1158

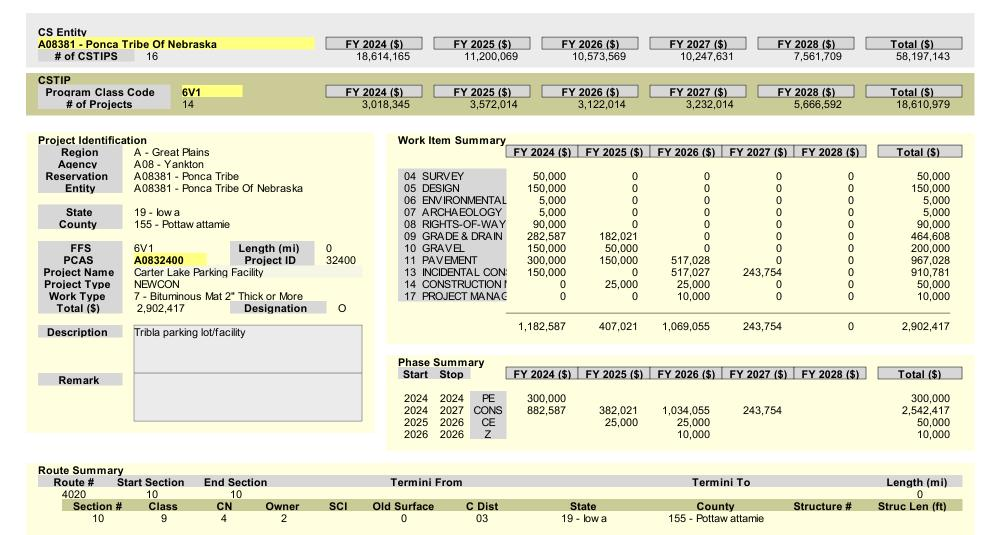


(Any level version for CS, ECS, A, or EA)

KEPUKI	FILIE

Single Project	No	CSTIP Type	CS
Location	A-**-***	Cutoff Date	07-OCT-24
FFS			





Page 552 of 1158 07-OCT-24 09:19 AM



Description

Remark

### Indian Reservation Roads Program Project Detail Report

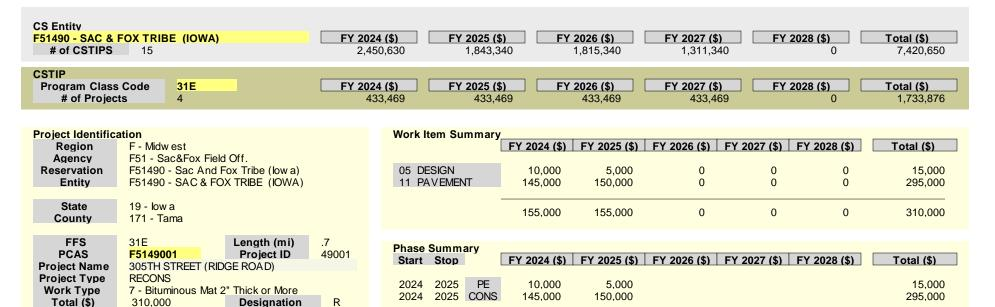
2011 & 2012 - Design/Construction of 0.7miles.

(Any level version for CS, ECS, A, or EA)

REPORT	FILIE

Single Project	No	CSTIP Type	CS
Location	F-**-***	Cutoff Date	07-OCT-24
FFS			





R	oute Summa	ary										
	Route #	Start Sec	tion	End Sect	ion	Termini From			Termini To		Length (mi)	
	1102	20		20								.7
	Section	n#Cla	SS	CN	Owner	SCI	Old Surface	C Dist	State	County	Structure #	Struc Len (ft)
	20	4	ļ	1	1	40	5	03	19 - low a	171 - Tama		

07-OCT-24 09:48 AM Page 2 of 4103



Remark

# Indian Reservation Roads Program Project Detail Report

2013 & 2014 - design/construction of next 2.5 r

(Any level version for CS, ECS, A, or EA)

Single Project	No	
Location	F_**_***	

**FFS** 

REPORT FILTERS

CSTIP Type CS
Cutoff Date 07-OCT-24



CS Entity F51490 - SAC & F # of CSTIPS	FOX TRIBE (IOWA)		•	<b>024 (\$)</b> 450,630	•	<b>025 (\$)</b> ,843,34		<b>2026 (\$)</b> 1,815,340	FY 2027 (\$		<b>2028 (\$)</b>	<b>Total (\$)</b> 7,420,650
CSTIP Program Class # of Project				<b>)24 (\$)</b> 433,469		<b>025 (\$)</b> 433,46		<b>2026 (\$)</b> 433,469	FY 2027 (\$		2028 (\$)	Total (\$) 1,733,876
Project Identifica Region Agency Reservation Entity State County	tion F - Midw est F51 - Sac&Fox Field F51490 - Sac And F F51490 - SAC & FO 19 - low a 171 - Tama	ox Tribe (low a)		05 [	Item Sum DESIGN PAVEMENT		10,000 145,000 155,000	5,000 150,000	10,000 300,000 310,000	10,000 300,000 310,000	0 0 0	35,000 895,000 930,000
FFS PCAS Project Name Project Type Work Type Total (\$)	31E F5149002 MESKWAKI ROAD ( RECONS 7 - Bituminous Mat 2 930,000		3.5 49002 D)				<b>FY 2024 (\$)</b> 10,000 145,000	5,000 150,000	10,000 300,000	10,000 300,000	FY 2028 (\$)	Total (\$) 35,000 895,000
Description	2011 & 2012 - desig	•	1.0 mile									

R	oute Summa	ary										
	Route #	Start Sec	ction	End Sect	ion	Termini From			Termini To		Length (mi)	
	1103	10		10								3.5
	Section	n#Cla	ass	CN	Owner	SCI	Old Surface	C Dist	State	County	Structure #	Struc Len (ft)
	10		4	1	1	40	3	03	19 - low a	171 - Tama		

07-OCT-24 09:48 AM Page 3 of 4103

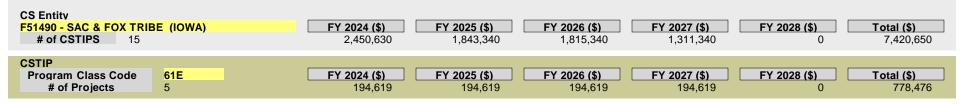


(Any level version for CS, ECS, A, or EA)

REPURI	FIL	

Single Project	No	CSTIP Type	CS
Location	F-**-***	Cutoff Date	07-OCT-24
FFS			







Work Item Summary	FY 2024 (\$)	FY 2025 (\$)	FY 2026 (\$)	FY 2027 (\$)	FY 2028 (\$)	Total (\$)
05 DESIGN 11 PAVEMENT 14 CONSTRUCTION I	1,000 1,000 1,000	1,000 1,000 1,000	1,000 1,000 1,000	1,000 1,000 1,000	0 0 0	4,000 4,000 4,000
·	3,000	3,000	3,000	3,000	0	12,000

Phase	Summ	ary						
Start	Stop	_	FY 2024 (\$)	FY 2025 (\$)	FY 2026 (\$)	FY 2027 (\$)	FY 2028 (\$)	Total (\$)
2024	2027	PE	1,000	1,000	1,000	1,000		4,000
2024	2027	CONS	1,000	1,000	1,000	1,000		4,000
2024	2027	CE	1,000	1,000	1,000	1,000		4,000

R	oute Summ	ary									
	Route #	Start Section	End Sec	tion		Termini Fro	om		Termini To		Length (mi)
	1103	10	10								3.5
	Section	n # Class	CN	Owner	SCI	Old Surface	C Dist	State	County	Structure #	Struc Len (ft)
	10	4	1	1	40	3	01	19 - low a	171 - Tama		

07-OCT-24 09:48 AM Page 7 of 4103



(Any level version for CS, ECS, A, or EA)

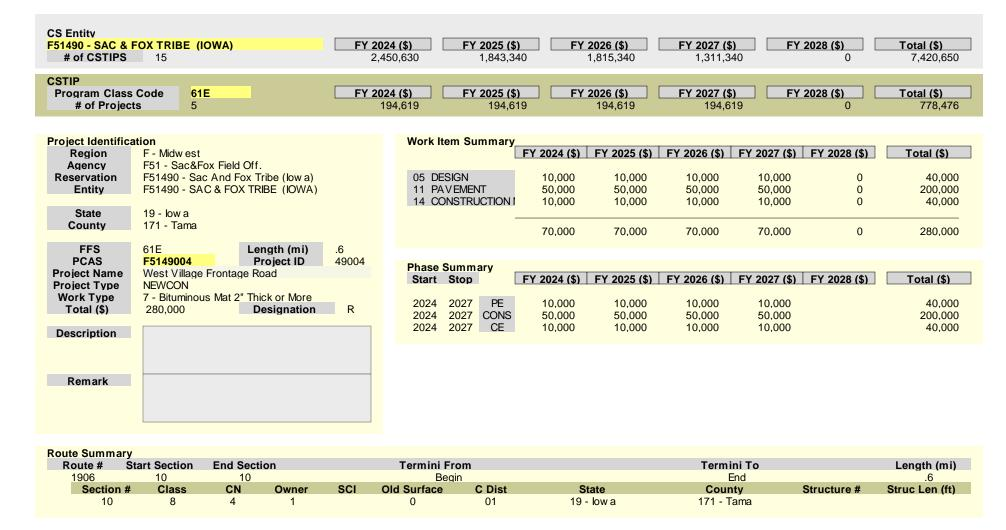
Single Project	No	CS
Location	F-**-***	Cu

FFS

REPORT FILTERS

CSTIP Type CS
Cutoff Date 07-OCT-24





07-OCT-24 09:48 AM Page 8 of 4103



Remark

# Indian Reservation Roads Program Project Detail Report

(Any level version for CS, ECS, A, or EA)

Single Project	No	
Location	F-**-**	
FFS		

REPORT FILTERS

CSTIP Type CS
Cutoff Date 07-OCT-24



CS Entity F51490 - SAC & I # of CSTIPS	FOX TRIBE (IOWA)	<b>FY 202</b> 2,45	<b>4 (\$)</b> 50,630	<b>FY 2025 (\$</b> )		<b>2026 (\$)</b> 1,815,340	<b>FY 2027 (\$)</b> 1,311,34		<b>2028 (\$)</b>	<b>Total (\$)</b> 7,420,650
CSTIP Program Class # of Project		FY 202	94,619	<b>FY 2025 (\$</b> ) 194,61		<b>2026 (\$)</b> 194,619	FY 2027 (\$) 194,61		<b>2028 (\$)</b>	Total (\$) 778,476
Project Identifica Region Agency Reservation Entity State County	F - Midw est F - Midw est F51 - Sac&Fox Field Off. F51490 - Sac And Fox Tribe (low a) F51490 - SAC & FOX TRIBE (IOWA)  19 - low a 171 - Tama		05 DESI 11 PAV		FY 2024 (\$) 10,000 50,000 10,000 70,000	10,000 50,000 10,000	10,000 50,000 10,000	10,000 50,000 10,000	O 0 0 0	40,000 200,000 40,000 280,000
FFS PCAS Project Name Project Type Work Type Total (\$)  Description	61E Length (mi) F5149005 Project ID Sac & Fox Community Pedestrian Trail WALKWY F1 - Pedestrian Path Construction 280,000 Designation  Pedestrian Trail construction	1.4 49005 Project	2024 2 2024 2		FY 2024 (\$) 10,000 50,000 10,000	10,000 50,000 10,000	10,000 50,000 10,000	FY 2027 (\$) 10,000 50,000 10,000	FY 2028 (\$)	Total (\$)  40,000 200,000 40,000

Ro	ute Summa	ary									
	Route #	Start Section	End Sec	tion		Termini Fro	om		Termini To	Length (mi)	
	1907	10	10			TBD	)		TBD	1.4	
	Section	n# Class	CN	Owner	SCI	Old Surface	C Dist	State	County	Structure #	Struc Len (ft)
	10	8	4	1	0	0	01	19 - low a	171 - Tama		

07-OCT-24 09:48 AM Page 9 of 4103



10

### Indian Reservation Roads Program Project Detail Report

1

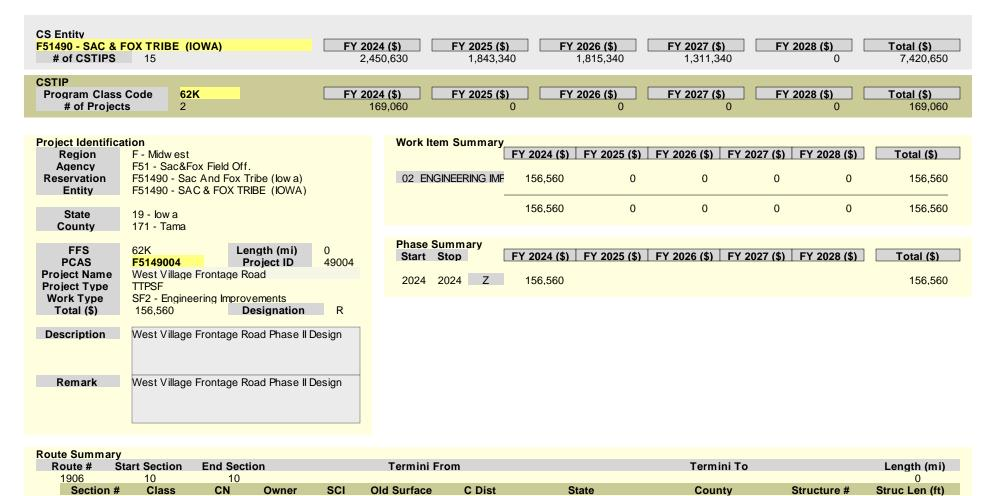
(Any level version for CS, ECS, A, or EA)

REPORT	FILIE

Single Project	No	CSTIP Type	CS
Location	F-**-***	Cutoff Date	07-OCT-24
FFS			

171 - Tama





07-OCT-24 09:48 AM

01

19 - low a



(Any level version for CS, ECS, A, or EA)

Single Project	No
Location	F-**-***
EEQ	

REPORT FILTERS

CSTIP Type CS
Cutoff Date 07-OCT-24



CS Entity F51490 - SAC & FOX TRIBE (IOWA) # of CSTIPS 15	<b>FY 2024</b> 2,450		<b>FY 2025 (</b> 3 1,843,3		<b>2026 (\$)</b> 1,815,340	<b>FY 2027 (\$</b> 1,311,34		<b>2028 (\$)</b> 0	<b>Total (\$)</b> 7,420,650
CSTIP Program Class Code # of Projects 6	<b>FY 2024</b>	<b>(\$)</b> 3,172	FY 2025 (3 206,0		<b>2026 (\$)</b> 206,000	FY 2027 (\$ 206,00		2028 (\$)	Total (\$) 806,172
Project Identification  Region F - Midw est  Agency F51 - Sac&Fox Field Off.			em Summary	FY 2024 (\$)					Total (\$)
Reservation Entity  F51490 - Sac And Fox Tribe (low a) F51490 - SAC & FOX TRIBE (IOWA)  State  19 - low a		08 RIG	SIGN /IRONMENTA SHTS-OF-WAY /EMENT	.,	1,000 1,000 1,000 10,000	1,000 1,000 1,000 5,000	1,000 1,000 1,000 5,000	0 0 0 0	4,000 4,000 4,000 21,000
County         171 - Tama           FFS         651         Length (mi)         3.8           PCAS         F5149002         Project ID         49	5 9002	14 COI	NSTRUCTION	5,000	18,000	9,000	9,000	0	41,000
Project Name Project Type Work Type Total (\$)  MESKWAKI ROAD (SETTLEMENT ROAD) RECONS 7 - Bituminous Mat 2" Thick or More 41,000 Designation	R	Phase S Start	Summary Stop	FY 2024 (\$)	FY 2025 (\$)	FY 2026 (\$)	FY 2027 (\$)	FY 2028 (\$)	Total (\$)
Description 2011 & 2012 - design/construction of 1.0 r South from 305th St. 2013 & 2014 - design/construction of next		2024	2027 PE 2027 CONS 2027 CE	3,000 1,000 1,000	3,000 10,000 5,000	3,000 5,000 1,000	3,000 5,000 1,000		12,000 21,000 8,000
Remark									

Route Sur	nmary										
Route	# Š	tart Section	End Secti	on		Termini Fro	m		Termini To		Length (mi)
1103		10	10								3.5
Sec	ction #	Class	CN	Owner	SCI	Old Surface	C Dist	State	County	Structure #	Struc Len (ft)
	10	4	1	1	40	3	01	19 - low a	171 - Tama		

07-OCT-24 09:48 AM Page 14 of 4103



**Project Name** Project Type

Work Type Total (\$)

Description

Remark

**RECONS** 

41,000

7 - Bituminous Mat 2" Thick or More

reconstruct existing road


**Designation** R

#### **Indian Reservation Roads Program Project Detail Report**

(Any level version for CS, ECS, A, or EA)

Single Project	No
Location	F-**-***
EEC	

REPORT FILTERS





CS Entity F51490 - SAC & I # of CSTIPS	FOX TRIBE (IOWA) 15	<b>FY 202</b> 2,4	<b>24 (\$)</b> FY <b>2025 (\$</b> 450,630 1,843,34		<b>2026 (\$)</b> 1,815,340	<b>FY 2027 (\$)</b> 1,311,340	FY 2	<b>028 (\$)</b>	<b>Total (\$)</b> 7,420,650
CSTIP Program Class # of Projec		FY 202	<b>24 (\$)</b> 188,172  FY 2025 (\$) 206,00		<b>2026 (\$)</b> 206,000	FY 2027 (\$) 206,000	FY 2	028 (\$)	Total (\$) 806,172
Project Identifica Region Agency	F - Midw est F51 - Sac&Fox Field Off.			• • •	FY 2025 (\$)	.,		FY 2028 (\$)	Total (\$)
Reservation Entity	F51490 - Sac And Fox Tribe (low a) F51490 - SAC & FOX TRIBE (IOWA)		05 DESIGN 06 ENVIRONMENTAL 08 RIGHTS-OF-WAY	1,000 1,000 1,000	1,000 1,000 1,000	1,000 1,000 1,000	1,000 1,000 1,000	0 0 0	4,000 4,000 4,000
State County	19 - low a 171 - Tama		11 PAVEMENT 14 CONSTRUCTION I	1,000 1,000	10,000 5,000	5,000 1,000	5,000 1,000	0	21,000 8,000
FFS PCAS Project Name	651 Length (mi) F5149003 Project ID Tribal Office Road (Tribal Center)	.2 49003		5,000	18,000	9,000	9,000	0	41,000

Phase Start	Stop	ui y	FY 2024 (\$)	FY 2025 (\$)	FY 2026 (\$)	FY 2027 (\$)	FY 2028 (\$)	Total (\$)
2024	2027	PF	3.000	3.000	3.000	3.000		12.000
2024	2027	CONS	1.000	10.000	5.000	5.000		21.000
2024	2027	CE	1,000	5,000	1,000	1,000		8,000
2024	2027	CE	1,000	5,000	1,000	1,000		8,00

Route Summ	ary									
Route #	Start Section	End Sec	tion		Termini Fro	om		Termini To	Length (mi)	
1401	10	20		Begin				End	.2	
Sectio	n # Class	CN	Owner	SCI	Old Surface	C Dist	State	County	Structure #	Struc Len (ft)
10	4	1	1	35	5	01	19 - Iow a	171 - Tama		
20	4	1	1	50	3	01	19 - low a	171 - Tama		

Page 15 of 4103 07-OCT-24 09:48 AM

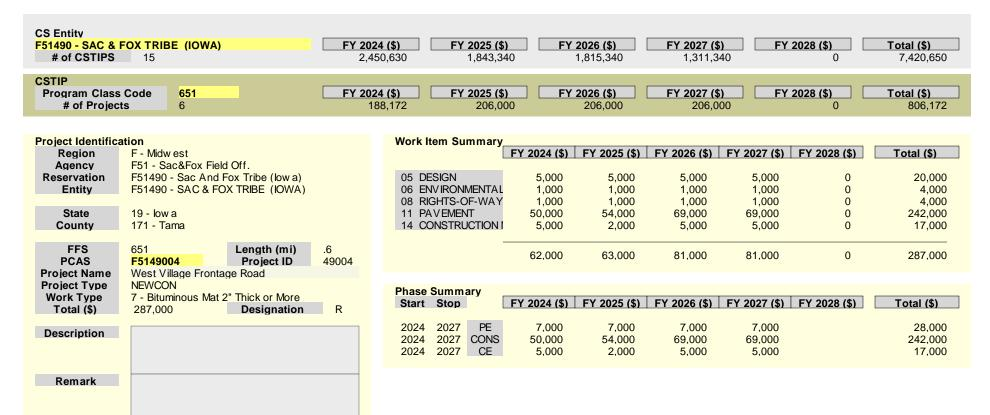


(Any level version for CS, ECS, A, or EA)

REPORT	FILIE

Single Project	No	CSTIP Type	CS
Location	F-**-***	Cutoff Date	07-OCT-24
FFS			





Route Su	ımmar	y									
Route	# :	Start Section	End Sec	tion		Termini Fro	m		Termini To		Length (mi)
1906	3	10	10		Begin			End		.6	
Se	ection	# Class	CN	Owner	SCI	Old Surface	C Dist	State	County	Structure #	Struc Len (ft)
	10	8	4	1		0	01	19 - low a	171 - Tama		

Page 16 of 4103 07-OCT-24 09:48 AM



Remark

# Indian Reservation Roads Program Project Detail Report

(Any level version for CS, ECS, A, or EA)

Single Project	No	
Location	F-**-***	
FFS		

REPORT FILTERS

CSTIP Type CS
Cutoff Date 07-OCT-24



CS Entity F51490 - SAC & FOX TRIBE (IOWA) # of CSTIPS 15	<b>FY 202</b> 2,4		<b>5 (\$)</b> FY	<b>2026 (\$)</b> 1,815,340	<b>FY 2027 (\$)</b> 1,311,34		<b>2028 (\$)</b>	<b>Total (\$)</b> 7,420,650
CSTIP Program Class Code # of Projects 651 6	FY 202		<b>5 (\$)</b> FY 06,000	<b>2026 (\$)</b> 206,000	FY 2027 (\$) 206,00		<b>2028 (\$)</b>	Total (\$) 806,172
Project Identification Region F - Midw est Agency F51 - Sac&Fox Field Off. Reservation F51490 - Sac And Fox Tribe (low a F51490 - SAC & FOX TRIBE (IOWA)  State 19 - low a 171 - Tama		Work Item Summ  05 DESIGN 06 ENVIRONMEN 08 RIGHTS-OF-W 11 PAVEMENT 14 CONSTRUCTION	FY 2024 (\$)  5,000 TAL 1,000 /AY 1,000 75,000	5,000 1,000 1,000 50,000 2,000	5,000 1,000 1,000 50,000 2,000	5,000 1,000 1,000 50,000 2,000	0 0 0 0 0	20,000 4,000 4,000 225,000 10,000
FFS PCAS Project Name Project Type Work Type Total (\$)  F5149005 Sac & Fox Community Pedestrian T WALKWY F1 - Pedestrian Path Construction 263,000 Designatio	·	Phase Summary Start Stop	86,000 FY 2024 (\$)	59,000 FY 2025 (\$)	59,000 FY 2026 (\$)	59,000 FY 2027 (\$)	0 FY 2028 (\$)	263,000 Total (\$)
<b>Description</b> Pedestrian Trail construction		2024 2027 P 2024 2027 CO 2024 2027 C	NS 75,000	7,000 50,000 2,000	7,000 50,000 2,000	7,000 50,000 2,000		28,000 225,000 10,000

Route Summ	ary									
Route #	Start Section	End Sec	tion		Termini Fro	om		Termini To		Length (mi)
1907	10	10			TBD	)		TBD		1.4
Sectio	n # Class	CN	Owner	SCI	Old Surface	C Dist	State	County	Structure #	Struc Len (ft)
10	8	4	1	0	0	01	19 - low a	171 - Tama		

07-OCT-24 09:48 AM Page 17 of 4103

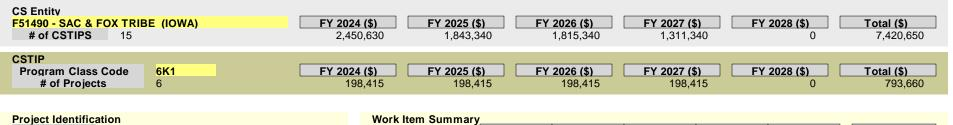


(Any level version for CS, ECS, A, or EA)

REPOR	<i>!   -</i>	IL I	Ŀŀ

Single Project	No	CSTIP Type	CS
Location	F-**-***	Cutoff Date	07-OCT-24
FFS			





Project Identifica Region Agency Reservation Entity	ation F - Midw est F51 - Sac&Fox Fie F51490 - Sac And F51490 - SAC & F	Fox Tribe (low a)
State County	19 - Iow a 171 - Tama	
FFS PCAS Project Name Project Type Work Type Total (\$)	6K1 F5149003 Casino Entrance a REHAB 7 - Bituminous Mat 134,000	Length (mi) .2 Project ID 49003 and Trading Post Road  2" Thick or More Designation R
Description	Rehab entrance to Casino and Trading	Sac&Fox Community, g Post Store
Remark		

WOLK ILEIN Sulliniary						
	FY 2024 (\$)	FY 2025 (\$)	FY 2026 (\$)	FY 2027 (\$)	FY 2028 (\$)	Total (\$)
05 DESIGN	4,000	4,000	3,000	0	0	11,000
11 PAVEMENT	50,000	50,000	20,000	0	0	120,000
14 CONSTRUCTION I	1,000	1,000	1,000	0	0	3,000
	55,000	55,000	24,000	0	0	134,000
	•	•	•			·
Phase Summary						
Start Stop	FY 2024 (\$)	FY 2025 (\$)	FY 2026 (\$)	FY 2027 (\$)	FY 2028 (\$)	Total (\$)
2024 2026 PE	4,000	4,000	3,000			11,000
2024 2026 CONS	50,000	50,000	20,000			120,000
2024 2026 CF	1.000	1.000	1.000			3.000

Route Summa	ary									
Route #	Start Section	End Sect	tion		Termini Fro	om		Termini To		Length (mi)
1101	10	10			begir	n		end		.1
Section	n# Class	CN	Owner	SCI	Old Surface	C Dist	State	County	Structure #	Struc Len (ft)
10	2	1	1	90	6	01	19 - low a	171 - Tama		
Route #	Start Section	End Sect	tion		Termini Fro	om		Termini To		Length (mi)
1201	10	10			begir	n		end		.1
Section	n# Class	CN	Owner	SCI	Old Surface	C Dist	State	County	Structure #	Struc Len (ft)
10	2	1	1	80	6	01	19 - low a	171 - Tama		

07-OCT-24 09:48 AM Page 23 of 4103



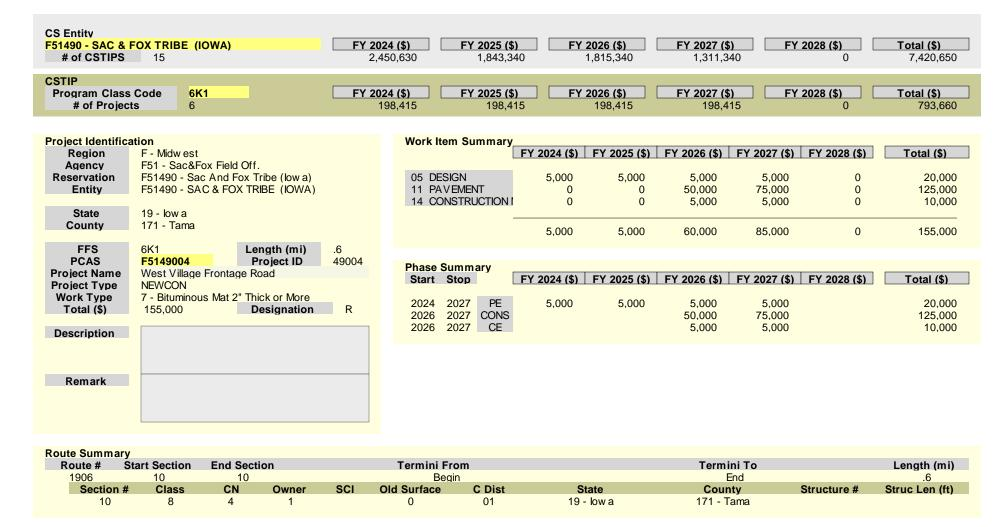
(Any level version for CS, ECS, A, or EA)

REPORT	<b>FILTERS</b>

Single Project	No	CSTIP Type	
Location	F-**-***	Cutoff Date	
FFS			



CS 07-OCT-24



07-OCT-24 09:48 AM Page 24 of 4103



1907

Section #

10

10

Class

10

Owner

1

SCI

0

CN

### Indian Reservation Roads Program Project Detail Report

(Any level version for CS, ECS, A, or EA)

REPURI	FILTERS
DEDODE	EII TEDO

Single Project	No	CSTIP Type	CS
Location	F-**-***	Cutoff Date	07-OCT-24
FFS			

end

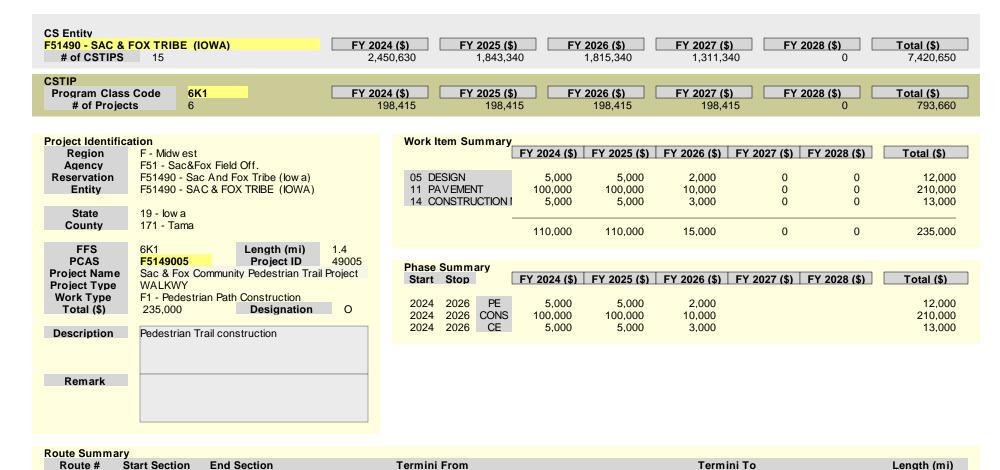
Structure #

Struc Len (ft)

County

171 - Tama





07-OCT-24 09:48 AM Page 25 of 4103

C Dist

01

State

19 - low a

beain

**Old Surface** 



(Any level version for CS, ECS, A, or EA)

<i>REPO</i>	RT F	∃LT	ERS

Single Project	No	CSTIP Type	CS
Location	F-**-***	Cutoff Date	07-OCT-24
FFS			



CS Entity F51490 - SAC & F0 # of CSTIPS	OX TRIBE (I	OWA)			<b>2024 (\$)</b> 2,450,630	FY 2025 (\$) 1,843,340	FY 2026 (\$) 1,815,340	<b>FY 2027 (\$)</b> 1,311,340	<b>FY 2028 (\$)</b>	<b>Total (\$)</b> 7,420,650
CSTIP Program Class C # of Projects		(1		FY	<b>2024 (\$)</b> 198,415	FY 2025 (\$) 198,415	FY 2026 (\$) 198,415	FY 2027 (\$) 198,415	<b>FY 2028 (\$)</b>	Total (\$) 793,660
Route # Sta 2310	rt Section 810	End Sect	ion		Termini Fro	om		Termini To		Length (mi)
Section # 810	Class 5	<b>CN</b> 2	Owner 2	<b>SCI</b> 31	Old Surface 3	C Dist 01	<b>State</b> 19 - low a	<b>County</b> 171 - Tama	Structure #	Struc Len (ft)

07-OCT-24 09:48 AM Page 27 of 4103



(Any level version for CS, ECS, A, or EA)

	REPORT FILTERS				
Single Project Location FFS	No F-**-***	CST Cuto			

CSTIP Type CS
Cutoff Date 07-OCT-24



CS Entity F51490 - SAC & F # of CSTIPS	FOX TRIBE (IOWA) 15		<b>D24 (\$)</b> 450,630  FY 2025 (\$) 1,843,34		<b>2026 (\$)</b> 1,815,340	FY 2027 (\$ 1,311,3		<b>2028 (\$)</b>	<b>Total (\$)</b> 7,420,650
CSTIP Program Class # of Project			<b>124 (\$)</b> 227,452  FY 2025 (\$) 242,49		<b>2026 (\$)</b> 242,452	FY 2027 (\$ 242,4		<b>2028 (\$)</b>	<b>Total (\$)</b> 954,808
Project Identifica Region Agency	rtion F - Midw est F51 - Sac&Fox Field Off.		Work Item Summary	FY 2024 (\$)	FY 2025 (\$)	FY 2026 (\$)	FY 2027 (\$)	FY 2028 (\$)	Total (\$)
Reservation Entity	F51490 - Sac And Fox Tribe (low a) F51490 - SAC & FOX TRIBE (IOWA)		05 DESIGN 11 PAVEMENT	10,000 0	10,000 25,000	10,000 50,000	10,000 50,000	0 0	40,000 125,000
State County	19 - low a 171 - Tama			10,000	35,000	60,000	60,000	0	165,000
FFS PCAS Project Name	6V1 Length (mi) F5149004 Project ID West Village Frontage Road	.6 49004	Phase Summary Start Stop	FY 2024 (\$)	FY 2025 (\$)	FY 2026 (\$)	FY 2027 (\$)	FY 2028 (\$)	Total (\$)
Project Type Work Type Total (\$)	NEWCON 7 - Bituminous Mat 2" Thick or More 165,000 Designation	R	2024 2027 PE 2025 2027 CONS	10,000	10,000 25,000	10,000 50,000	10,000 50,000		40,000 125,000
Description	new construction to add frontage road community housing (TTP Safety Improvements)	d to tribal							
Remark									

Route S	umma	ry									
Route	e #	Start Section	End Sect	tion		Termini Fro	om		Termini To		Length (mi)
190	)6	10	10								.6
S	ection	# Class	CN	Owner	SCI	Old Surface	C Dist	State	County	Structure #	Struc Len (ft)
	10	8	4	1		0	01	19 - low a	171 - Tama		

07-OCT-24 09:48 AM Page 31 of 4103

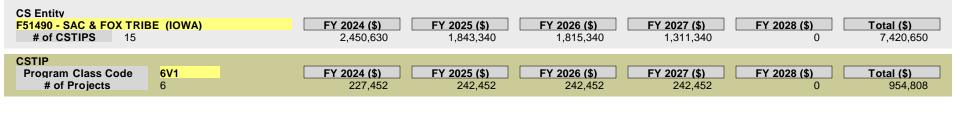


(Any level version for CS, ECS, A, or EA)

REPORT	FIL I EI

Single Project	No	CSTIP Type	CS
Location	F-**-***	Cutoff Date	07-OCT-24
FFS			





Project Identifica Region Agency Reservation Entity	Ation F - Midw est F51 - Sac&Fox Field Off. F51490 - Sac And Fox Tribe (low a) F51490 - SAC & FOX TRIBE (IOWA)						
State County	19 - Iow a 171 - Tama						
FFS PCAS Project Name Project Type Work Type Total (\$)	WALKWY	F5149005 Project ID 49005 Sac & Fox Community Pedestrian Trail Project WALKWY F1 - Pedestrian Path Construction					
Description	Pedestrian Trail co	onstruction					
Remark							

Work Item Summary						
	FY 2024 (\$)	FY 2025 (\$)	FY 2026 (\$)	FY 2027 (\$)	FY 2028 (\$)	Total (\$)
13 INCIDENTAL CON 14 CONSTRUCTION I	25,000 10,000	20,000 5,000	0	0	0 0	45,000 15,000
	35,000	25,000	0	0	0	60,000
Phase Summary Start Stop	FY 2024 (\$)	FY 2025 (\$)	FY 2026 (\$)	FY 2027 (\$)	FY 2028 (\$)	Total (\$)
2024 2025 CONS 2024 2025 CE	25,000 10,000	20,000 5,000				45,000 15,000

Route Sum	mary										
Route #	Star	t Section	End Secti	on		Termini Fro	om		Termini To		Length (mi)
1907		10	10								1.4
Sect	on #	Class	CN	Owner	SCI	Old Surface	C Dist	State	County	Structure #	Struc Len (ft)
1	0	8	4	1	0	0	01	19 - low a	171 - Tama		

07-OCT-24 09:48 AM Page 32 of 4103



Single Project
Location
FFS

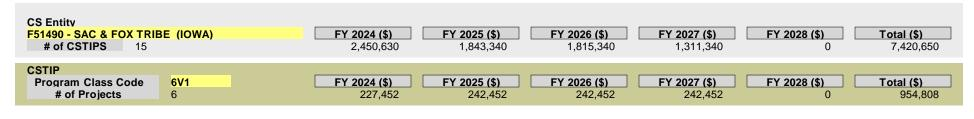
CSTIP Type CS
Cutoff Date 07-OCT-24

REPORT FILTERS

No F-\*\*-\*\*\*



(Any level version for CS, ECS, A, or EA)



Route # Start S	Section	<b>End Sectio</b>	n	Termini From			Termini To		Length (mi)	
2310 8	310	810								.2
Section #	Class	CN	Owner	SCI	Old Surface	C Dist	State	County	Structure #	Struc Len (ft)
810	5	2	2	31	3	01	19 - low a	171 - Tama		

07-OCT-24 09:48 AM Page 34 of 4103



(Any level version for CS, ECS, A, or EA)

	REPORT FILTERS						
Single Project	No	CST					
Location	F-**-***	Cuto					
FFS							

CSTIP Type CS
Cutoff Date 07-OCT-24



CS Entity F51490 - SAC & FOX TRI # of CSTIPS 15	BE (IOWA)	FY 2024 (\$) 2,450,630	<b>FY 2025 (\$)</b> 1,843,340	FY 2026 (\$) 1,815,340	FY 2027 (\$) 1,311,340	<b>FY 2028 (\$)</b>	<b>Total (\$)</b> 7,420,650
CSTIP Program Class Code # of Projects	<b>8V1</b> 1	FY 2024 (\$) 93,948	<b>FY 2025 (\$)</b>	<b>FY 2026 (\$)</b>	<b>FY 2027 (\$)</b>	FY 2028 (\$)	<b>Total (\$)</b> 93,948

Project Identifica Region Agency Reservation Entity	rtion F - Midw est F51 - Sac&Fox Field Off. F51490 - Sac And Fox Tribe (low a) F51490 - SAC & FOX TRIBE (IOWA)						
State County	19 - Iow a 171 - Tama						
FFS PCAS Project Name Project Type Work Type Total (\$)	8V1 F51490SF Sac&Fox Casino B REHAB 7 - Bituminous Mar 93,948	Length (mi) Project ID Entrance/Trading Post t 2" Thick or More Designation	.2 490SF st Road				
Description	Rehab entrance to	SUPP. FUNDS, TTP, Sac&Fox Communi and Trading Post roa	ty,				
Remark	Rehab entrance to	SUPP. FUNDS, TTP, Sac&Fox Communi and Trading Post roa	ty,				

Work Item Summary						
Work item Summary	FY 2024 (\$)	FY 2025 (\$)	FY 2026 (\$)	FY 2027 (\$)	FY 2028 (\$)	Total (\$)
11 PAVEMENT	93,948	0	0	0	0	93,948
	93,948	0	0	0	0	93,948
Phase Summary Start Stop	FY 2024 (\$)	FY 2025 (\$)	FY 2026 (\$)	FY 2027 (\$)	FY 2028 (\$)	Total (\$)
2024 2024 CONS	93,948					93,948

Route Summ	ary									
Route #	Start Section	End Sec	tion	Termini From				Termini To		Length (mi)
1101	10	10			BEGI	N		END		.1
Sectio	n # Class	CN	Owner	SCI	Old Surface	C Dist	State	County	Structure #	Struc Len (ft)
10	2	1	1	90	6	01	19 - low a	171 - Tama		
Route #	Start Section	End Sec	tion		Termini Fro	om		Termini To		Length (mi)
1201	10	10			BEGI	N		END		.1
Sectio	n # Class	CN	Owner	SCI	Old Surface	C Dist	State	County	Structure #	Struc Len (ft)
10	2	1	1	80	6	01	19 - low a	171 - Tama		

07-OCT-24 09:48 AM Page 38 of 4103



(Any level version for CS, ECS, A, or EA)

	REPORT	FILTERS
Single Project	No	CST
Location	F-**-***	Cuto
FFS		

CSTIP Type CS
Cutoff Date 07-OCT-24



S Entity 51490 - SAC & FO # of CSTIPS	<b>X TRIBE (</b> I 15	IOWA)		FY 202 2,4	<b>24 (\$)</b> 50,630	<b>FY 2025 (\$</b> 1,843,34		<b>7 2026 (\$)</b> 1,815,340	<b>FY 2027 (\$)</b> 1,311,340	FY 2028 (	<b>(\$)</b> 0	<b>Total (\$)</b> 7,420,650
CSTIP Program Class Co # of Projects	ode FE	ER		FY 202	2 <b>4 (\$)</b> 96,761	FY 2025 (\$	) FY	<b>7 2026 (\$)</b>	FY 2027 (\$)	FY 2028 (	<b>(\$)</b> 0	<b>Total (\$)</b> 396,761
Project Identification	\n				Work	tem Summary						
Region	- Midw est				WOIKI	lein Suillinary	FY 2024 (\$)	FY 2025 (\$)	FY 2026 (\$) FY 2	2027 (\$) FY 2	2028 (\$)	Total (\$)
Reservation F	51490 - Sa		: Tribe (low a) RIBE (IOWA)		04 SI 05 DI	JRVEY	5,000 66,761	0	0	0	0 0	5,00 66,76
Littly	31430 - 37	C & I OX II	(IDL (IOVA)			IV IRONMENTAL	5,000	0	0	0	0	5,00
	19 - low a					RCHA EOLOGY	5,000	0	0	0	0	5,00
County 1	171 - Tama				08 RI	GHTS-OF-WAY	10,000	0	0	0	0	10,00
PCAS F	FER F <b>51490SA</b> Meskwaki R	F	ength (mi) Project ID ettlement Road	1.1 490SA		-	91,761	0	0	0	0	91,76
Project Type F Work Type 7	REHAB	us Mat 2" Th	nick or More Designation	R		Summary Stop	FY 2024 (\$)	FY 2025 (\$)	FY 2026 (\$) FY 2	2027 (\$) FY 2	2028 (\$)	Total (\$)
Description					2024	2024 PE	91,761					91,76
Remark												
Kellidik												
Route Summary	. 0 1 -	F1.0			<b>.</b>	F			T 1. 1. T.			Law with day
Route # Star	t Section	End Sec	tion		Termini	From eain			Termini To Tribal Offic			Length (mi
Section #	Class	CN	Owner	SCI C	old Surface		;	State	County	Struct	ture #	Struc Len (ft)
10	4	1	1	40	3	03	19	- low a	171 - Tama			

07-OCT-24 09:48 AM Page 46 of 4103

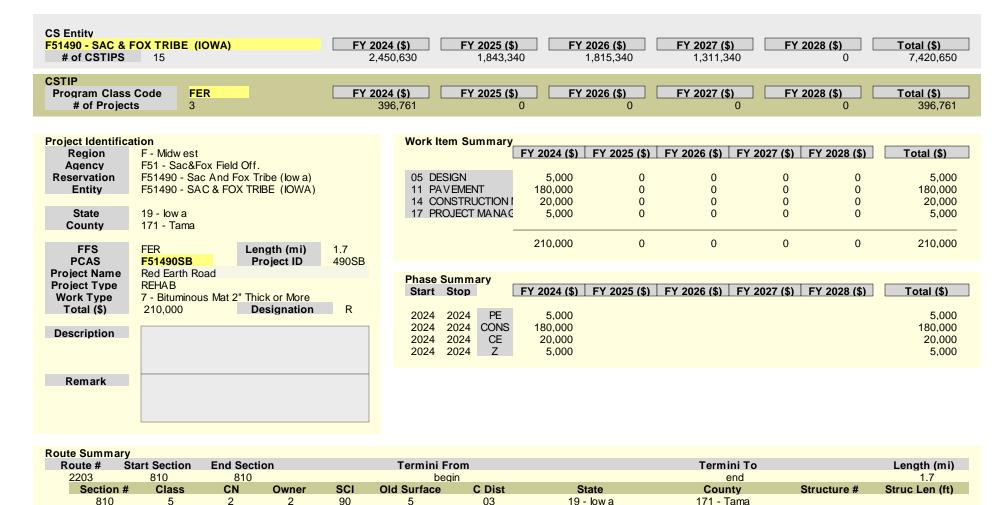


(Any level version for CS, ECS, A, or EA)

KEF	ORI	FILI	E

Single Project	No	CSTIP Type	CS
Location	F-**-***	Cutoff Date	07-OCT-24
FFS			





07-OCT-24 09:48 AM Page 47 of 4103



# EASTERN FEDERAL LANDS HIGHWAY DIVISION TRANSPORTATION IMPROVEMENT PROGRAM - IOWA



#### **FY2025-FY2028 Transportation Improvement Program**

Federal Highway Administration Eastern Federal Lands Highway Division

Last Printed: 11/21/2024

	PROGRAM							TOTAL	FUNDS				
	FISCAL			PARK, REFUGE, FOREST OR		TYPE OF	PRIMARY FUND	PROGRAMMED	FROM	DELIVERED		CONGRESSIONAL	
PROJECT	YEAR	STATE	COUNTY	OTHER PARTNER/AGENCY	DESCRIPTION	WORK	SOURCE	AMOUNT	TITLE	ВҮ	STATUS	DISTRICT	FLMA REGION
Iowa													
				Neal Smith National Wildlife	Improved Access to Neal Smith								
IA FLAP 21	2025	IA	Jasper	Refuge	National Wildlife Refuge	BR	FLAP - EFL	\$1,625,000.00	Title 23	State	Construction	IA-02	FWS-3-Gr8Lk
				DeSoto National Wildlife	Rehab Southgate Recreation Area								
IA FLTP FW DST(1)	2025	IA	Pottawattamie	Refuge	(Route 107)	3R	FLTP - FWS	\$800,000.00	Title 23	FWS	Construction	IA-03	FWS-3-Gr8Lk
				Neal Smith National Wildlife									
IA FLTP FW NLS(1)	2026	IA	Jasper	Refuge	Trail Rehab	Trail	FLTP - FWS	\$450,000.00	Title 23	FWS	Planned	IA-02	FWS-3-Gr8Lk
				Effigy Mounds National									
IA NP EFMO 224159	2026	IA	Allamakee	Monument	Rehabilitate Parking Area	3R	FLTP - NPS	\$3,700,000.00	Title 23	NPS	In Design	IA-01	NPS-MWR