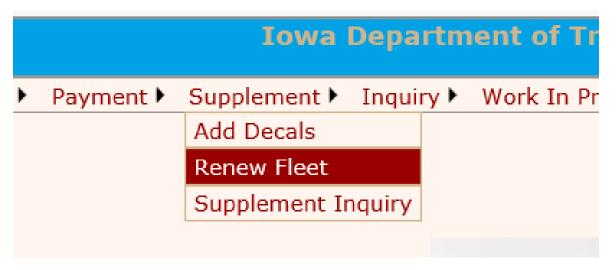
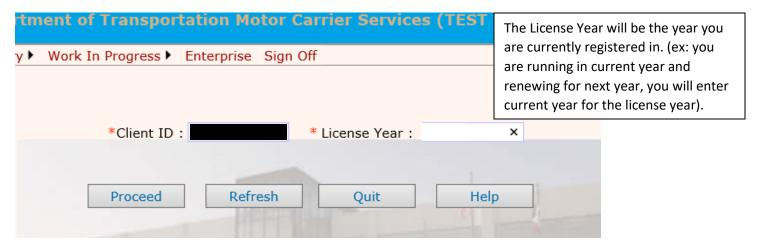
Log into your account on the IRP/IFTA System, hover over Application and select IFTA



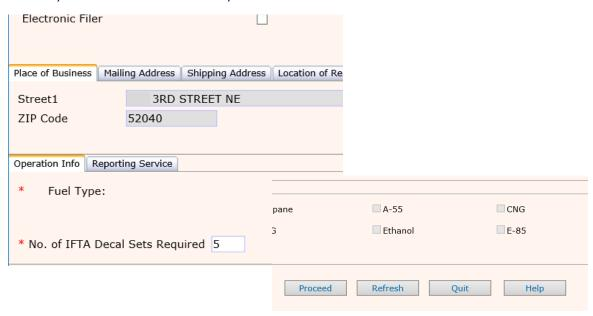
Hover over Supplement and select RENEW FLEET. DO NOT SELECT "ADD DECALS"



In "License Year" type in current year (this is the year you currently running in) then click on "Proceed".



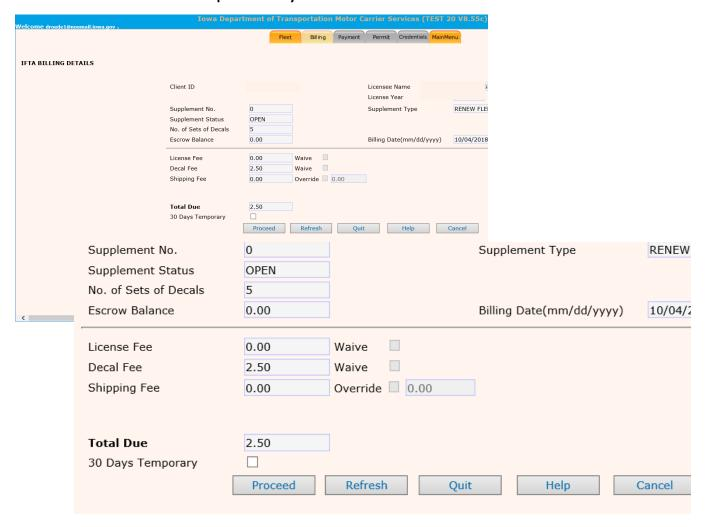
Make sure the number of IFTA Decal Sets Required is the correct number of decals you need. If it is correct, click on Proceed, if the number is not correct, enter the number of sets needed and then click "Proceed."



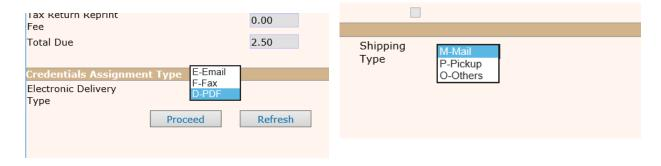
After proceeding, the next screen is for you to double check your information, if it is correct click on "Proceed", if it is not, click "Back", and correct the information that is wrong and proceed.



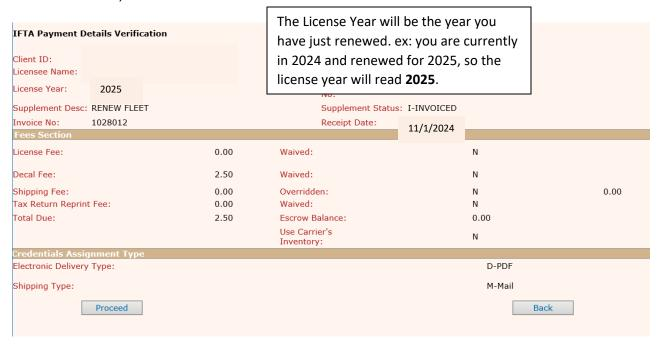
The next screen is the "Billing" screen, this screen will show you how much you owe for your decals, click on "Proceed". You cannot order temporaries on your renewal.



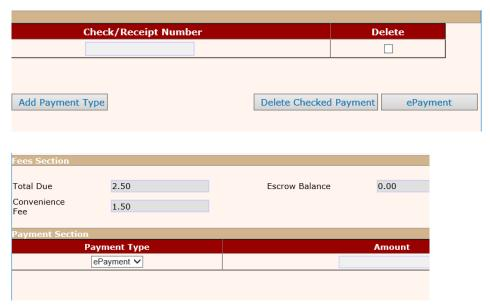
Select the electronic Delivery type and Shipping Type the click on "Proceed".



The next screen is a verification screen for you to check your information, if all is okay, click on "Proceed" if a change needs to be made, click on "Back".



To pay on line, the Payment Type defaults to ePayment, you can use a credit or debit card or a check to pay, there will be a \$1.50 convenience fee that is added to your payment. On this screen click on ePayment on the lower-right side.



Once you click on ePayment a message will display at the top of the screen telling you not to close the window, what to do if the popup does not come up and there will be a \$1.50 charge.

IRPPAY50: Do not close the window, electronic payment has been selected and the U.S. Bank system is processing your payment request.
IRPPAY51: if the pop up does not come up, please select Reload.
IRPPAY57: additionally \$1.50 will be charged as an E-payment Convenience fee to your total amount.

A "form" will pop up for you to fill in, once you have completed it, and selected your payment method, and entered that information, click on "Continue" on the bottom Right side of the form.



Electronic Payment Solutions

Make a Payment	
My Payment	
State of Iowa TEST site PWD	
Amount Due	\$4.00
Payment Information	
Frequency	One Time
Payment Amount	\$4.00
Payment Date	Pay Now
Contact Information	
First Name	
Last Name	
Company	
Address 1	
Address 2	(Optional)
City/Town	
State/Province/Region	IA
Zip/Postal Code	52040
Country	US
Phone Number	
Payment Method	
rayment riethou	

Payment Method Select Checking or Savings Credit/Debit Card

Continue

Cancel

Review your information on the next page

Description	International Fuel Tax Application IA DOT IFTA https://iftairptest.iowadot.gov/Login.aspx
Payment Amount	\$3.00
Payment Date	03/19/
Payment Method	
Payer Name	test tester
Card Number	
Expiration Date	Jan-20
Card Type	Visa
Confirmation Email	
Billing Address	
Address 1	
City/Town	WEST DES MOINES
State/Province/Region	IA
Zip/Postal Code	50265
Country	United States

Your payment will automatically process, once it is done your receipt will pop up and can be printed along with your IFTA license.

A shipping document will print at the Motor Carrier Services office and your decals will be mailed out.