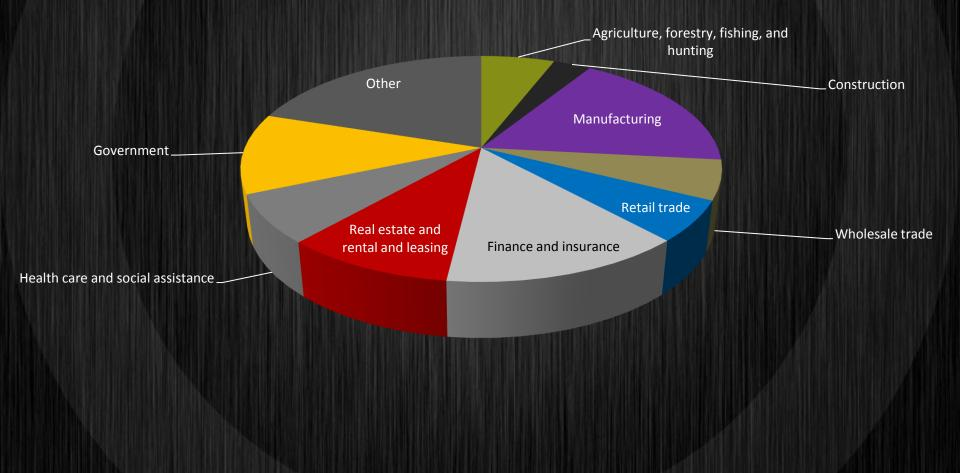


GROWING IOWA'S GLOBAL PARTNERSHIPS

Presented by: Iowa Economic Development Authority February 2013

Iowa's Economy

» Iowa's GDP in 2011 was \$149 billion



First in corn production



of the total United States Production

First in soybean production

of the total United States Production

15%

First in hog production



of the total United States Production

first in egg production

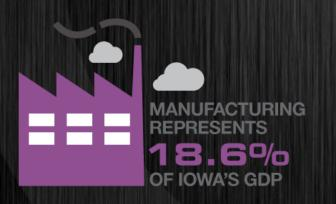


of the total United States Production

Iowa's Key Industries

- » Advanced Manufacturing
- » Renewable Energy
- » Financial services
- » Information Solutions
- » Advanced Manufacturing

- Manufacturing is largest economic sector
- » 14% percent of Iowa's workforce versus 8.9% nationally
- \$28 billion of Iowa's Gross State Product (GSP)
- » Generates 18.6% of Iowa's GSP, versus 12.3% nationally



WE CONSISTENTLY RANK AMONG THE TOP 10 STATES IN THE MANUFACTURING SECTOR.



Iowa's top performing industry divisions: Industrial metal processing, automation precision machinery, environment control systems, digital and electronic devices and power generation equipment

» Other key industries include:

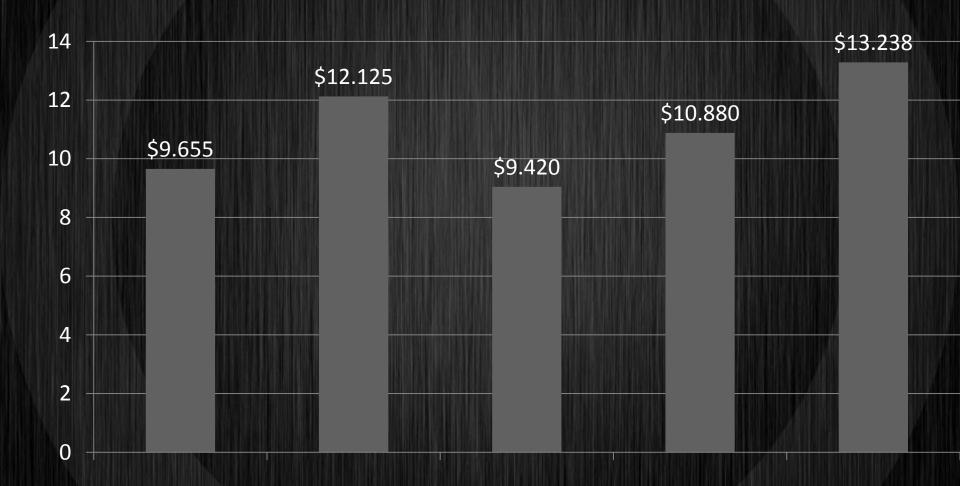
- Aerospace and defense
- Industrial chemicals
- Construction components
- Commercial and industrial motor vehicles
- Food and food ingredients
- Printing and packaging
- Medical drugs and devices

- » Siemens
- » Pella Corporation
- » Rockwell Collins
- » John Deere
- » 3M
- » ALCOA
- » Eaton Corporation
- » Bridgestone
- » HON Industries
- » Magna International
- » Sauer-Danfoss
- » Gerdau

- » Terex Corporation
- » Case New Holland
- » Lennox Manufacturing Inc.
- » Cheil Jedang
- » Vermeer Manufacturing
- » Winnebago Industries Inc.» NSK
- » Emerson Electric
- » Whirlpool
- » Goodyear
- » Sukup Manufacturing» SSAB

- » Iowa's products and services were exported to 192 countries in 2011 (Source: GTIS)
- » 2,447 companies exported goods from Iowa locations in 2009*
- » Of those companies, 82% (2,008) are small and medium size enterprise (SME) *
- » SMEs generated about 27 percent of Iowa's total exports of merchandise in 2009*



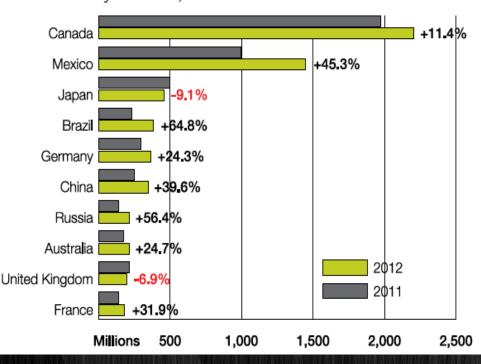


export regions and top ten export markets January to June, 2012

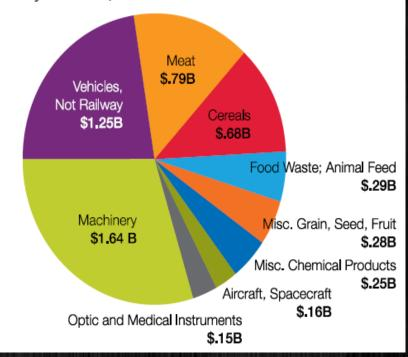


Machinery	2.838	21.3%
Vehicles	1.673	12.6%
Meat	1.574	11.8%
Cereals	.828	6.2%
Food Waste/Animal Feed	.628	4.7%
Electric Machinery	.474	3.5%
Misc Grain/Seed/Fruit	.442	3.3%
Misc Chemical Products	.347	2.6 %
Iron/Steel	.294	2.2%
Iron/Steel Products	.290	2.1%

growth rate in top export markets January to June, 2011 & 2012



top export commodities January to June, 2012



Davenport-Moline-Rock Island Council Bluffs-Omaha Sioux Land Region Des Moines & vic Cedar Rapids & vic Iowa City Ames Waterloo/Cedar Falls Dubuque

\$6.7 billion
2.7 billion
2.6 billion
.970 billion
.881 billion
.317 billion
.256 billion
.220 billion
.150 billion

Business Recruitment

»	Community Size	
	– Cities Under 10,000	45%
	 Cities 10,000 or larger 	55%
»	Company Size	
	 Small Companies 	58%
	– Medium Companies	19%
	 Large Companies 	23%
»	Project Type	
	 Recruitment 	6%
	 Expansion 	68%
	 Start-Up 	26%

Business Recruitment Tools

- » Favorable tax & regulatory climate
- » Favorable resources
 - Workforce
 - Supply chain
 - Infrastructure
- » Iowa Site Certification Process
 - Small Companies
 - Large Companies
- » Lois System
 - Recruitment
 - Expansion

Iowa's Favorable Tax Climate

» Iowa Corporate Income Tax

- Single-factor, non-unitary tax, based only on the percentage of total sales income within the state of Iowa means a lower tax rate
- Numerous lowa income tax credits are available depending upon investment and job creation
- No Sales or Use Taxes on Manufacturing Machinery Equipment and Computers
- » No Sales or Use Taxes on Energy Used in the Manufacturing Process
- » No Sales or Use Taxes on Materials Used in the Manufacturing Process

Iowa's Key Business Advantages

- » Right-to-work state
- One of only a few states in the nation to consistently offer a refundable research and development activities tax credit
- Sompetitively priced buildings and sites
- Direct financial assistance and tax benefit programs for job creation and new capital investment projects
- » Flexible job-training programs that provide customized training for new and current employees

Iowa is Less Expensive

- » Lowest Cost of Doing Business among the 50 U.S. states (CNBC 2009, 2010 & 2011)
- » Lower wages 15% less than U.S. average
- » Low electricity rates 30% less than U.S. average
- Industrial lease rates 24% below U.S. average
- Lower insurance costs health insurance costs
 5% to 10% less than U.S. averages

Iowa's Other Key Business Factors

- No Personal Property (Inventory) Tax
 - Personal property is not assessed for tax purposes
- » No Property Tax on Industrial Machinery and Equipment
- » Lower Worker's Compensation Rates
 - 16% below the U.S. average

Iowa Site Certification Program

- Site Certification is a designation that a site meets certain readiness criteria
 - Criteria are based on location needs of private sector companies
- Site Certification is a trend that is growing rapidly
 - Driven by speed-to-market pressures on companies
- Site Certification is an initiative being undertaken by various groups with a stake in economic development
 - State and regional organizations
 - Utility providers
 - Individual developers

Iowa Site Certification Benefits

- To develop a portfolio of certified sites that will make lowa more competitive in site selection projects
- » Site certification provides the following benefits:
 - Allows for effective pro-active marketing
 - Prepares you for better re-active marketing
 - Educates you on the site's strengths and weaknesses
 - Prepares you to offer development assistance as may be needed
 - Speeds up development schedule by having due diligence completed

Iowa Site Certification Overview

MINIMUM CRITERIA

- » Iowa's Certified Site Program is designed with 3 categories based on site size:
 - Large Sites: 250-499 acres
 - Super Sites: 500-999 acres
 - Mega Sites: 1,000+ acres

Iowa Site Certification Overview

MINIMUM CRITERIA

- » Iowa's Certified Site Program is designed with 3 categories based on site size:
 - Large Sites: 250-499 acres
 - Super Sites: 500-999 acres
 - Mega Sites: 1,000+ acres

LOIS online tool

- » Most widely used site selection tool in country
 - Over 1000 properties listed
 - 50 state comparison
 - Workforce programs
 - Community profiles
 - GIS layers
 - Tax comparisons
 - Incentives

Iowa's Incentive Programs

» Based on:

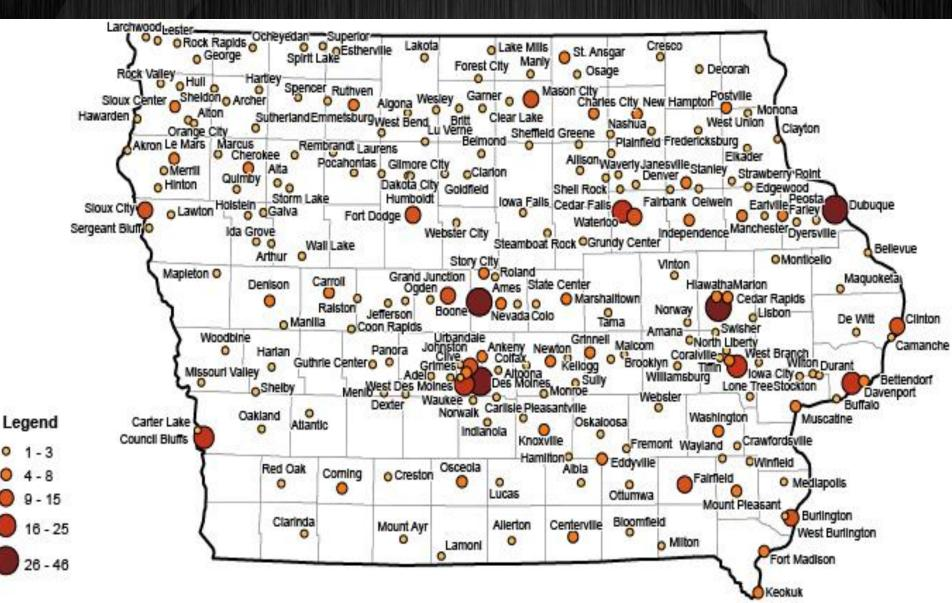
- Numbers of Jobs Created more jobs, the greater the incentives
- Wage Rates & Fringe Benefits of Jobs the higher the wages, the greater the incentives
- Capital Investment Types & Amounts
- » Assist companies through:
 - Income Tax Credits 1% to 10% of project capital expenditures
 - Job Training Funding depends on jobs/wages
 - Direct Financial Assistance average of \$5,000 \$8,000 per qualifying job

Iowa's Incentive Programs

» Based on:

- Numbers of Jobs Created more jobs, the greater the incentives
- Wage Rates & Fringe Benefits of Jobs the higher the wages, the greater the incentives
- Capital Investment Types & Amounts
- » Assist companies through:
 - Income Tax Credits 1% to 10% of project capital expenditures
 - Job Training Funding depends on jobs/wages
 - Direct Financial Assistance average of \$5,000 \$8,000 per qualifying job

Business Recruitment



Foreign Direct Investment in Iowa

- » 433 foreign-owned companies in Iowa
- » Employing over 43,000 people
- » Foreign firms account for 7.1% of Iowa's manufacturing employment
- » Foreign firms in Iowa have \$9.4 billion of capital investment











Thank you for considering lowa

Joseph Rude

Manager of International Business Development Iowa Economic Development Authority 200 East Grand Avenue Des Moines, IA 50309 USA

 Office phone:
 +1.515.725.3023

 Fax:
 +1.515.725.3010

 Email:
 joseph.rude@iowa.gov

iowaeconomicdevelopment.com







lowaeconomicdevelopment.com



iowaeconomicdevelopment



businessiowa